Light Water Reactor Sustainability Program

Materials Aging and Degradation Technical Program Plan



September 2012

U.S. Department of Energy Office of Nuclear Energy

DISCLAIMER

This information was prepared as an account of work sponsored by an agency of the U.S. Government. Neither the U.S. Government nor any agency thereof, nor any of their employees, makes any warranty, expressed or implied, or assumes any legal liability or responsibility for the accuracy, completeness, or usefulness, of any information, apparatus, product, or process disclosed, or represents that its use would not infringe privately owned rights. References herein to any specific commercial product, process, or service by trade name, trade mark, manufacturer, or otherwise, does not necessarily constitute or imply its endorsement, recommendation, or favoring by the U.S. Government or any agency thereof. The views and opinions of authors expressed herein do not necessarily state or reflect those of the U.S. Government or any agency thereof.

Light Water Reactor Sustainability

Materials Aging and Degradation Pathway Technical Program Plan

September 2012

Prepared by J.T. Busby

Fuel Cycle and Isotopes Division OAK RIDGE NATIONAL LABORATORY Oak Ridge, Tennessee 37831-6283 managed by UT-BATTELLE, LLC for the U.S. DEPARTMENT OF ENERGY under contract DE-AC05-00OR22725

EXECUTIVE SUMMARY

Components serving in a nuclear reactor plant must withstand a very harsh environment including extended time at temperature, neutron irradiation, stress, and/or corrosive media. The many modes of degradation are complex and vary depending on location and material. However, understanding and managing materials degradation is a key for the continued safe and reliable operation of nuclear power plants.

Extending reactor service to beyond 60 years will increase the demands on materials and components. Therefore, an early evaluation of the possible effects of extended lifetime is critical. The recent NUREG/CR-6923 gives a detailed assessment of many of the key issues in todayøs reactor fleet and provides a starting point for evaluating those degradation forms particularly important for consideration in extended lifetimes. While life beyond 60 will add additional time and neutron fluence, the primary impact will be increased susceptibility (although new mechanisms are possible).

For reactor pressure vessels (RPV), a number of significant issues have been identified for recommended attention in future research activities. Large uncertainties for embrittlement predictions can result from sparse or nonexistent data at high fluences, for long times, and for high embrittlement conditions. The use of test reactors at high fluxes to obtain high fluence data is problematic for representation of the low flux conditions in RPVs. Late-blooming phases, especially for high nickel welds, have been observed and additional experimental data are needed in the high fluence regime where they are expected.

For the reactor core and primary systems, several key areas have been identified. Thermo-mechanical considerations such as aging and fatigue must be examined. Irradiation-induced processes must also be considered for higher fluences, particularly the influence of radiation-induced segregation (RIS), swelling, and/or precipitation on embrittlement. Corrosion takes many forms within the reactor core, although irradiation-assisted stress corrosion cracking (IASCC) is of the highest interest in extended life scenarios. Environmentally assisted fatigue is another area where more research is needed. Research in these areas can build upon other ongoing programs in the LWR industry as well as other reactor materials programs (such as fusion and fast reactors) to help resolve these issues for extended LWR life.

In the secondary systems, corrosion is extremely complex. Understanding the various modes of corrosion and identifying mitigation strategies is an important step for long-term service. Primary water stress corrosion cracking (PWSCC) is one key form of degradation in extended service scenarios.

In the area of welding technology, two critical long-standing welding related technical challenges requiring further research and development (both fundamental and applied). The first is the need for an advanced weld simulation tool to support component life extension and reliable lifetime prediction, especially as related to the issue of residual stresses as a primary driving force for SCC. The second challenge is the development of new welding technologies for reactor repair and upgrade. Concrete structures can also suffer undesirable changes with time because of improper specifications, a violation of specifications, or adverse performance of its cement paste matrix or aggregate constituents under environmental influences (e.g., physical or chemical attack). Changes to embedded steel reinforcement as well as its interaction with concrete can also be detrimental to concreteøs service life. Research is needed in a number of areas to assure the long-term integrity of the reactor concrete structures.

Clearly, materials degradation will impact reactor reliability, availability, and, potentially, safe operation. Routine surveillance and component replacement can mitigate these factors; however, failures still occur. With reactor life extensions up to 60 years or beyond and power uprates, many components must tolerate more demanding reactor environments for even longer times. This may increase susceptibility to degradation for different components and may introduce new degradation modes. While all components (except perhaps the RPVs) can be replaced, it may not be economically favorable. Therefore, understanding, controlling, and mitigating materials degradation processes and a technical basis for long-range planning for necessary replacements are key priorities for reactor operation, power uprate considerations, and life extensions.

Many of the various degradation modes are highly dependent on a number of different variables, creating a complex scenario for evaluating lifetime extensions. In order to resolve these issues for life extension, a science-based approach is critical. Modern materials science tools (e.g., advanced characterization tools, past experience, and computational tools) must be employed. Ultimately, safe and efficient extension of reactor service life will depend on progress in several distinct areas, including mechanisms of degradation, mitigation strategies, modeling and simulations, monitoring, and management

The Materials Aging and Degradation (MAaD) within the LWRS program is charged with R&D to develop the scientific basis for understanding and predicting long-term environmental degradation behavior of materials in nuclear reactorss. The work will provide data and methods to assess performance of SSCs essential to safe and sustained reactor operations. The R&D products will be used by utilities, industry groups and regulators to affirm and define operational and regulatory requirements and limits for materials in reactor SSCs subject to long-term operation conditions, providing key input to both regulators and industry

The objectives of this report are to describe the motivation and organization of the MAaD Pathway within the Light Water Reactor Sustainability Program; to provide detail on the individual research tasks within the MAaD; to describe the outcomes and deliverables of the MAaD, and to list the requirements for performing this research.

CONTENTS

EX	ECUTI	VE SUMMARYiii	
1.	BACKGROUND1		
2.	Resear	Research and Development Purpose and goals	
3.	Materials Aging and Degradation Pathway Research and Development Areas		
	3.1	Identification and Prioritization of Research Activities	
	3.2	Management Activities	
		3.2.1Project Management	
	3.3	Reactor Metals	
		3.3.1High Fluence Effects on Reactor Pressure Vessel Steels133.3.2Material variability and Attenuation Effects on Reactor Pressure Vessel Steels153.3.3Nondestructive Evaluation of RPV Degradation173.3.4Mechanisms of Irradiation-Assisted Stress Corrosion Cracking183.3.5High Fluence Irradiation-Assisted Stress Corrosion Cracking203.3.6High Fluence Phase Transformations of Core Internal Materials203.3.7High Fluence Swelling of Core Internal Materials233.3.8Cracking-Initiation in Ni-base Alloys243.3.9Nondestructive evaluation of Cracking Precursors273.3.10Environmentally Assisted Fatigue283.3.11Nondestructive Evaluation of Environmentally-Assisted Fatigue Degradation293.3.12Thermal Aging of Cast Stainless Steels30	
	3.4	Concrete	
		 3.4.1 Concrete and Civil Structure Degradation	
	3.5	3.5 Cabling 35	
		 3.5.1 Mechanisms of Cable Insulation Aging and Degradation	
	3.6	Buried Piping	
	3.7	Mitigation Technologies	
		3.7.1Advanced Weld Repair393.7.2Advanced Replacement Alloys423.7.3Thermal Annealing42	
	3.8	Integrated Industry Activities	

4.	Research and development partnerships	46
5.	Research and Development Products and Deliverables	48
6.	REFERENCES	54

FIGURES

Figure 1. Sampling of the typical materials in a pressurized water reactor. [1]2
Figure 2. Complexity of interactions between materials, environments, and stresses in an operating nuclear power plant. [3] Note: this schematic does not attempt to capture all forms of degradation or assign relative importance or impact
Figure 3: Research tasks supported within MAaD Pathway of the Light Water Reactor Sustainability Program
Figure 4: Summary of modes of degradation that are the most likely to be problematic for long-term operation of nuclear reactor power plants
Figure 5: Atom probe tomography of a NiMnSi precipitate in an irradiated surveillance specimen from the Ringhals Unit 3 reactor. The axes units are in nm [8]
Figure 6: IASCC susceptibility observed in 304 stainless steel in recent tests in LWRS program [9] 19
Figure 7: Bright-field images showing ultrafine $M_{23}C_6$ in the 9.1 dpa irradiated stainless steel alloy [10]21
Figure 8: Atom maps from the APT reconstruction of the Alloy 600 specimen visualized from (a) the side and (b) the top of the APT reconstruction. A Cr-rich carbide, delineated by 10 at% C isoconcentration surfaces (red and blue ribbons), runs the length of the APT dataset, parallel to a grain boundary (red interface). [11]
Figure 9: Model representation of the notch shape (of length 6.35 mm) at onset of ligament rupture [12].29
Figure 10. Cut-away of a typical pressurized water reactor, illustrating large volumes of concrete and the key role of concrete performance
Figure 11: Key modes of degradation in low and medium voltage cabling [13]
Figure 12. Process flow outline of cooperative research and development efforts between the Department of Energy and the Electric Power Research Institute
Figure 13: Cutting diagram of Zion RPV that may provide key samples for LWRS and other programs.45
Figure 14. Pilot project activities and related research and development tasks in the MAaD Pathway47
Figure 15. MAaD Pathway implementation schedule

TABLES

Table 1:	Comparison of MAaD	deliverables	49
----------	--------------------	--------------	----

ACRONYMS

BAC	Boric acid corrosion
BWR	Boiling water rector
CASS	Cast austenitic stainless steel
CVN	Charpy V notch
DOE	Department of Energy
Dpa	displacements per atom
EAC	environmentally assisted cracking
EMDA	Expanded Materials degradation assessment
EPRI	Electric Power Research Institute
FAC	flow accelerator corrosion
I&C	instrumentation and control
IASCC	irradiation-assisted stress corrosion cracking
IGSCC	Intergranular stress corrosion cracking
II&C	instrumentation, information, and control
INL	Idaho National Laboratory
LTCP	low temperature crack propagation
LWR	light water reactor
LWRS	Light Water Reactor Sustainability
MAaD	materials aging and degradation
MBI	microbiologically influenced
MDM	Materials degradation matrix
NDE	nondestructive examination
NE	Office of Nuclear Energy
NRC	U.S. Nuclear Regulatory Commission
ORNL	Oak Ridge National Laboratory

PMDA	Proactive materials degradation assessment
PNNL	Pacific Northwest National Laboratory
PWR	Pressurized water reactor
PWSCC	primary water stress corrosion cracking
R&D	research and development
RCS	reactor coolant system
RPV	reactor pressure vessel
SSC	systems, structures, and components
TGSCC	transgranular stress corrosion cracking

Light Water Reactor Sustainability Program Integrated Program Plan

1. BACKGROUND

Nuclear power currently provides a significant fraction of the United Statesønon-carbon emitting power generation. In future years, nuclear power must continue to generate a significant portion of the nationøs electricity to meet the growing electricity demand, clean energy goals, and ensure energy independence. New reactors will be an essential part of the expansion of nuclear power. However, given limits on new builds imposed by economics and industrial capacity, the extended service of the existing fleet will also be required.

Ensuring public safety and environmental protection is a prerequisite to all nuclear power plant operating and licensing decisions at all stages of reactor life. This includes the original license period of 40 years, the first license extension to 60 years, and certainly for any consideration of life beyond 60 years. For extended operating periods, it must be shown that adequate aging management programs are present or planned and that appropriate safety margins exist throughout the subsequent license renewal periods. Unfortunately, nuclear reactors present a very harsh environment for components service. Materials degradation can impact reactor reliability, availability, and potentially, safe operation. Components within a reactor must tolerate the harsh environment of high temperature water, stress, vibration, and, for those components in the reactor core, an intense neutron field. Degradation of materials in this environment can lead to reduced performance, and in some cases, sudden failure. Clearly, understanding materials degradation and accounting for the effects of a reactor environment in operating and regulatory limits is essential.

Materials degradation in a nuclear power plant is extremely complex due to the various materials, environmental conditions, and stress states. Over 25 different metal alloys can be found within the primary and secondary systems (see Figure 1 below: source R. Staehle [1]); additional materials exist in concrete, the containment vessel, instrumentation and control equipment, cabling, buried piping, and other support facilities. Dominant forms of degradation may vary greatly between different systems, structures, and components (SSCs) in the reactor and can have an important role in the safe and efficient operation of a nuclear power plant. When this diverse set of materials is placed in a complex and harsh environment, coupled with load and degradation over an extended life, an accurate estimate of the changing material behaviors and lifetime is complicated. To address this issue, the Nuclear Regulatory Commission (NRC) has developed a Progressive Materials Degradation Approach (NUREG/CR-6923) [2]. The Electric Power Research Institute (EPRI) has utilized a similar approach to develop their own Materials Degradation Matrix (MDM) [3] and related Issue Management Tables (IMT) [4,5]. The PMDA and MDM have proven to be very complementary over the years. This approach is intended to develop a foundation for appropriate actions for keeping materials degradation from adversely impacting component integrity and safety and identifying materials and locations where degradation can reasonably be expected in the future.

Extending reactor service to beyond 60 years will increase the demands on materials and components. Therefore, an early evaluation of the possible effects of extended lifetime is critical. The recent NUREG/CR-6923 gives a detailed assessment of many of the key issues in todayøs reactor fleet and provides a starting point for evaluating those degradation forms particularly important for consideration in extended lifetimes. While life beyond 60 will add additional time and neutron fluence, the primary impact will be increased susceptibility (although new mechanisms are possible).

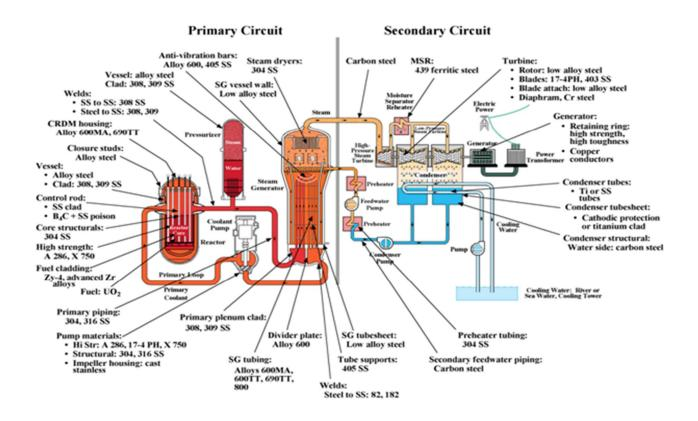


Figure 1. Sampling of the typical materials in a pressurized water reactor. [1]

For RPVs, a number of significant issues have been identified for recommended attention in future research activities. Large uncertainties may exist due to the sparse or nonexistent data at high fluences, for long times, and for high embrittlement conditions. The use of test reactors at high fluxes to obtain high fluence data is problematic for representation of the low flux conditions in RPVs. Late-blooming phases, especially for high nickel welds, have been observed and additional experimental data are needed in the high fluence regime where they are expected. Other discussed issues include specific needs regarding application of the fracture toughness master curve, data on long term thermal aging, attenuation of embrittlement through the RPV wall, and development of a embrittlement trend curve based on fracture toughness.

For the reactor core and primary systems, several key areas have been identified. Thermomechanical considerations such as aging and fatigue must be examined. Irradiation-induced processes must also be considered for higher fluences, particularly the influence of RIS, swelling, and/or precipitation on embrittlement. Environment-induced degradation takes many forms in the primary reactor system with SCC of high interest for many components and IASCC as a special case in the core region. Research in these areas can build upon other ongoing programs in the LWR industry as well as other reactor materials programs (such as fusion and fast reactors) to help resolve these issues for extended LWR life.

In the primary piping and secondary systems, corrosion is a key concern. Corrosion is a complex form of degradation that is strongly dependent on temperature, material condition, material composition, water purity, water pH, water impurities, and gas concentrations. The operating corrosion mechanism will vary from location to location within the reactor core and a number of different mechanisms may be operating at the same time. These may include general corrosion mechanisms such as uniform corrosion, boric acid corrosion (BAC) flow accelerated corrosion (FAC), and/or erosion corrosion, which will occur over a reasonably large area of material in a fairly homogenous manner. Localized corrosion modes occur over much smaller areas, but at much higher rates than general corrosion and include crevice corrosion, pitting, galvanic corrosion, and microbiologically influenced (MBI) corrosion. Finally, environmentally assisted cracking (EAC) includes other forms of degradation, which are closely related to localized or general corrosion with the added contribution of stress. In a LWR, a number of different environmentally assisted cracking mechanisms are observed: intergranular stress- corrosion cracking (IGSCC), transgranular stress corrosion cracking (TGSCC), primary water stress corrosion cracking (PWSCC), irradiation-assisted stress corrosion cracking (IASCC) and low-temperature crack propagation (LTCP). Understanding the various modes of corrosion and identifying mitigation strategies is an important step for long-term service.

Fatigue damage from mechanical and/or environmental factors is the number one cause of failure in metallic components and has affected many different systems in service experience. The effects of environment on the fatigue resistance of materials used in operating PWR and BWR plants are uncertain. There is a need to assess the current state of knowledge in environmentally assisted fatigue of materials in LWRs under extended service conditions

In the area of welding technology, two critical long-standing welding related technical challenges requiring further research and development (both fundamental and applied). The first is the need for an advanced weld simulation tool to support component life extension and reliable lifetime prediction, especially as related to the issue of residual stresses as a primary driving force for SCC. The second challenge is the development of new welding technologies for reactor repair and upgrade.

Concrete structures can also suffer undesirable changes with time because of improper specifications, a violation of specifications, or adverse performance of its cement paste matrix or aggregate constituents under environmental influences (e.g., physical or chemical attack). Changes to embedded steel reinforcement as well as its interaction with concrete can also be detrimental to concreteøs service life. Research is needed in a number of areas to assure the long-term integrity of the reactor concrete structures.

Cable insulation may undergo several forms of degradation due to extended exposure to a service environment that may include submersion in water, high humidity, elevated temperature, mechanical stress, and/or exposure to irradiation. Failure of cable insulation can lead to shorts and disconnects in important low and medium voltage cabling and signal cables.

Clearly, the demanding environments of an operating nuclear reactor may impact the ability of a broad range of materials to perform their intended function over extended service periods. Routine surveillance and repair/replacement activities can mitigate the impact of this degradation; however, failures still occur. With reactors being licensed to operate for periods up to 60 years or beyond and power uprates being planned, many of the plant SSCs will be expected to tolerate more demanding environments for longer periods. The longer plant operating lifetimes may increase the susceptibility of different SSCs to degradation and may introduce new degradation modes. For example, in the area of crack-growth mechanisms for Ni-based alloys alone, there are up to 40 variables known to have a measurable effect. Further, many variables have complex interactions (see Figure 2; source: A Jennsen [6]). In this same instance (crack-growth mechanisms for Ni-based alloys), a purely experimental

approach would require greater than a trillion experiments to address the variables and interactions. Therefore, the application of modern materials science will be required to resolve these issues.

In the past two decades, there have been great gains in techniques and methodologies that can be applied to the nuclear materials problems of today. Indeed, modern materials science tools (such as advanced characterization and computational tools) must be employed. While specific tools and the science-based approach can be described in detail for each particular degradation mode, many of the diverse technical topics and information needs in this area can be organized into a few key areas. These could include mechanisms of materials degradation, mitigation strategies, and modeling and simulation. While all components (except perhaps the RPV) can be replaced, decisions to simply replace components may not be economically favorable. Therefore, understanding, controlling, and mitigating materials degradation processes and establishing a sound technical basis for long-range planning of necessary replacements are key priorities for extended reactor operations and power uprate considerations.

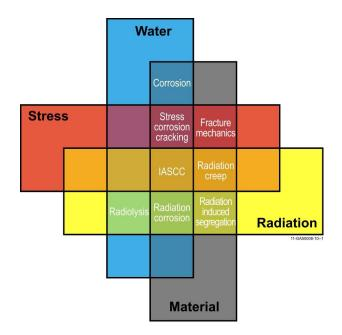


Figure 2. Complexity of interactions between materials, environments, and stresses in an operating nuclear power plant. [6] Note: this schematic does not attempt to capture all forms of degradation or assign relative importance or impact.

As noted above, there are many forms of materials degradation in a nuclear power reactor. Many of these are highly dependent upon a number of different variables, creating a complex scenario for evaluating lifetime extensions. Nonetheless, many of the diverse topics and needs described earlier can be organized into a few research thrust areas. These could include measurements and mechanisms of degradation, mitigation strategies, modeling and simulations, monitoring, and management.

Measurements of degradation: High-resolution measurements of degradation in all components and materials are essential to assess the extent of degradation under extended service conditions, support

development of mechanistic understanding, and validate predictive models. High quality data are of value to regulatory and industry interests in addition to academia.

Mechanisms of degradation: Basic research to understand the underlying mechanisms of selected degradation modes can lead to better prediction and mitigation. For example, research on IASCC and PWSCC would be very beneficial for extended lifetimes and could build on other existing programs within EPRI and NRC. Other forms of degradation such as swelling and embrittlement are better understood and mechanistic studies are not needed.

Modeling and simulation: Improved modeling and simulation efforts have great potential in reducing the experimental burden for life extension studies. These methods can help interpolate and extrapolate data trends for extended life. Simulations predicting phase transformations, radiation embrittlement, and swelling over component lifetimes would be extremely beneficial to licensing and regulation in extended service.

Monitoring: While understanding and predicting failures are extremely valuable tools for the management of reactor components, these tools must be supplements to active monitoring. Improved monitoring techniques will help characterize degradation of core components. For example, improved crack detection techniques will be invaluable. New nondestructive examination techniques may also permit new means of monitoring pressure vessel embrittlement or swelling of core internals.

Mitigation strategies: While some forms of degradation have been well researched, there are few options in mitigating their effects. Techniques such as post-irradiation annealing have been demonstrated to be very effective in reducing hardening of entire pressure vessels. Annealing may be effective in mitigating IASCC, based on initial studies. Water chemistry techniques such as NobelChem have been very effective in reducing some corrosion problems. Additional research in these areas may provide other alternatives to component replacement.

The Light Water Reactor Sustainability (LWRS) Program is designed to support the long-term operation of existing domestic nuclear power generation with targeted collaborative research programs into areas beyond current short-term optimization opportunities [7]. Within the LWRS program, four pathways have been initiated to perform research essential to informing relicensing decisions. The MAaD Pathway within the LWRS Program is charged with the development of the scientific basis for understanding and predicting long-term environmental degradation behavior of materials in reactors. The work will provide data and methods to assess performance of SSCs essential to safe and sustained reactor operations. The R&D products will be used by utilities, industry groups and regulators to affirm and define operational and regulatory requirements and limits for materials subject to long-term operation conditions, providing key input to both regulators and industry.

2. Research and Development Purpose and goals

Materials research provides an important foundation for licensing and managing the long-term, safe, and economical operation of nuclear power plants. Aging mechanisms and their influence on nuclear power plant SSCs are predictable with sufficient confidence to support planning, investment, and licensing for necessary component repair, replacement, and relicensing. Understanding, controlling, and mitigating materials degradation processes are key priorities. While our knowledge of degradation and surveillance techniques are vastly improved, unexpected degradation can still occur. Proactive management is essential to help ensure that any degradation from long-term operation of nuclear power plants does not affect the public¢s confidence in the safety and reliability of those nuclear power plants.

The strategic goals of the MAaD Pathway are to develop the scientific basis for understanding and predicting long-term environmental degradation behavior of materials in nuclear power plants and to provide data and methods to assess performance of SSCs essential to safe and sustained nuclear power plant operations.

The US DOE (through the MAaD Pathway) is involved in this R&D activity for the following reasons:

- 1. MAaD tasks provide fundamental understanding and mechanistic knowledge via science-based research. Mechanistic studies provide better foundations for prediction tool development and focused mitigation solutions. These studies also are complementary to industry efforts to gain relevant, operational data. The U.S. national laboratory and university systems are uniquely suited to provide this information given their extensive facilities, research experience, and specific expertise. Specific outcomes of these fundamental tasks include mechanistic understanding of key degradation modes, elucidating the role of composition, material history, and environment in degradation. In many of these tasks, models to predict susceptibility over a lifetime will be developed. In some tasks, understanding if a mode of degradation is a true concern is a key outcome.
- 2. While understanding and predicting failures are extremely valuable tools for the management of reactor components, active monitoring of materials degradation and alternatives to component replacement are also invaluable. Improved monitoring techniques will help characterize degradation of core components. Selected MAaD tasks are focused on the development of high-risk, high-reward technologies to understand, mitigate or overcome materials degradation. This type of alternative technology research is uniquely suited for government roles and facilities. These pursuits are also outside the area of normal interest for industry sponsors due to risk of failure. New nondestructive examination techniques may permit a means of monitoring components such as the RPV, core internals, cables, or concrete. Specific mitigation research tasks in this area include development of advanced welding techniques and annealing processes to overcome component damage. Specific outcomes of these tasks will be the transfer of advanced methodologies to industry.
- 3. MAaD tasks support collaborative research with industry and/or regulators (and meet at least one of the objectives above). The focus of these tasks is on supporting and extending industry capability by providing expertise, unique facilities, or fundamental knowledge.

Combined, these thrusts provide high quality measurements of degradation modes, improved mechanistic understanding of key degradation modes, and predictive modeling capability with sufficient experimental data to validate these tools; new methods of monitoring degradation; and development of advanced mitigation techniques to provide improved performance, reliability, and economics.

This information must be provided in a timely manner in order to support licensing decisions within the next 5-7 years. Near-term research is focused primarily on providing mechanistic understanding, predictive capabilities, and high-quality data. All three of these outputs will inform decisions and processes by both industry and regulators. Longer-term research will focus on alternative technologies to overcome or mitigate degradation. The high-priority tasks initiated in FY09-FY11 all address key issues. The diversity of the research thrusts is shown in the figure below. All areas of the plant are being addressed. Further, task outputs and products are designed to inform relicensing decisions and regulatory processes planned task outputs, products and impacts that will be discussed in detail in sections to follow.

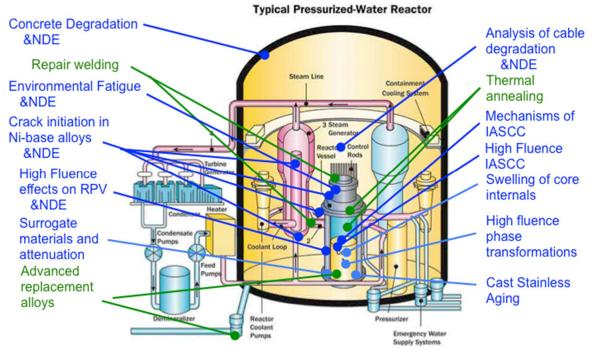


Figure 3: Research tasks supported within MAaD Pathway of the Light Water Reactor Sustainability Program.

3. Materials Aging and Degradation Pathway Research and Development Areas

As noted in Chapter 1, materials aging and degradation is complex in a modern nuclear power plant and involves many different classes of materials in very diverse environments. The goals of the MAaD Pathway are to help prioritize these diverse materials degradation issues, to develop the scientific basis for understanding and predicting long-term environmental degradation behavior of materials in nuclear power plants and to provide data and methods to assess performance of SSCs essential to safe and sustained nuclear power plant operations.

The MAaD Pathway activities have been organized into five principal areas: (1) reactor metals (which is further broken into multiple tasks), (2) concrete, (3) cables, (4) buried piping, and (5) mitigation strategies. These research areas cover material degradation in SSCs that were designed for service without replacement throughout the life of the plant. Management of long-term operation of these components can be difficult and expensive. As power plant licensees seek approval for extended operation, the way in which these materials age beyond 60 years will need to be evaluated and their capabilities reassessed to ensure that they maintain the ability to perform their intended functions in a safe and reliable manner. There are additional activities to support management of the MAaD, a systematic characterization of degradation modes, and unique integration activities with other LWRS pathways and industry.

This section will first provide a discussion on the rationale for selection of research tasks within the MAaD pathway. Each major research area will be summarized including a detailed description of all ongoing and planned research tasks. In the description for each work package, the specific workscope is given along with the expected outcomes. Key deliverables are also listed with the expected value for key stakeholders for several of the highest-level milestones.

3.1 Identification and Prioritization of Research Activities

Given the diversity of materials, environments, and histories noted above, there are many competing needs for research that must be addressed in a timely manner to support relicensing decisions. In order to meet the programmatic goals and support DOE mission requirements, research tasks within the MAaD Pathway must meet at least one of five key criteria:

- Degradation modes, which are already occurring and will grow more severe during extended lifetimes
- Degradation modes with little or no mechanistic understanding and in need of long-term research
- Degradation modes, which may be problematic for extended lifetimes with little/no supporting data
- Degradation modes where work can follow-on or complement other national or international efforts
- Areas where technical progress can be made in the near term.

Identifying, formulating, and prioritizing all of these competing needs has been done in a collaborative manner with industrial and regulatory partners. The primary objective of a workshop focusing on materials aging and degradation held at the Electric Power Research Institute (EPRI) offices in Charlotte, North Carolina on August 5 and 6, 2008 was to identify an initial list of the most pressing

research tasks. Twenty technical experts, providing broad institutional representation, attended the MAaD Pathway workshop. Three national laboratories, two universities, two nuclear reactor vendors, a nuclear power plant utility, and nine key experts from EPRI participated in the discussions. Technical backgrounds and expertise included radiation effects, corrosion and stress corrosion cracking (SCC), water chemistry effects, predictive modeling, aging, and high-temperature design methodology covering RPVs, core internals, cabling, concrete, piping, and steam generators.

Points of discussion included organization and structure of the MAaD Pathway, need and benefits of an advisory group, and identification and prioritization of research tasks to support the LWRS Research and Development Program. Workshop participants identified a total of 47 different research tasks to be considered. This number was quickly reduced to 39 tasks by combining similar needs and eliminating overlapping efforts. Each of these tasks met one of the criteria described above to ensure relevance to this pathway and the LWRS R&D Program strategic goals:

All of the 39 tasks that were identified were believed to be relevant to the LWRS program and important to life extension decisions. However, the technical need was not equal for each of the tasks. Therefore, every tasked was classified as high, medium, or low priority. When considering task prioritization, workshop participants determined that degradation modes that could influence the primary pressure boundary or core structural integrity (including the core internal structures, RPV, and primary piping) were all high priority tasks because of the negative outcomes associated with such a failure. Also, modes of degradation that were unknown or modes of degradation in components that could not be accessed or replaced (e.g., concrete structures) were designated as high priority. Of the original 39 tasks, 13 were considered high priority tasks were considered medium priority, and 4 were considered low priority. The 13 high priority tasks were considered for initiation in Fiscal Year (FY) 2009.

In a separate exercise, each participant was polled on the modes of degradation they felt were the most problematic for long-term reactor operation (see Figure 4). Almost every participant identified potential embrittlement of RPV steels and IASCC of core internals as a key concern. Also of high importance was SCC of Ni-base alloys and austenitic steels in the primary water loop. These trends match the input presented above.

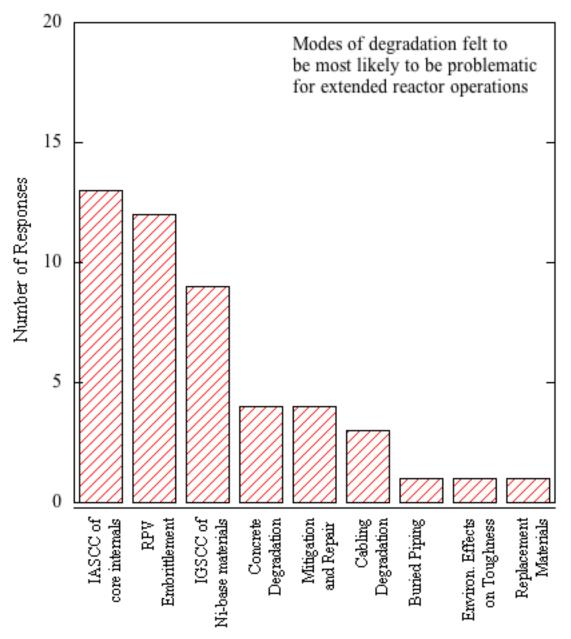


Figure 4: Summary of modes of degradation that are the most likely to be problematic for long-term operation of nuclear reactor power plants.

Since FY2009, additional tasks from this list were pursued. Research has identified additional needs and these research topics have also been considered. Continued dialogue with EPRI, NRC, vendors, utilities and other institutions around the world has helped prioritize these emerging needs into the MAaD research portfolio. All research tasks are described in more detail below.

3.2 Management Activities

There are several key activities supporting management of the MAaD Pathway. While these two tasks do not directly produce measurements, mechanisms, or models, they are essential in ensuring that research is performed in an efficient manner and in developing key partnerships and relations. In addition, efforts in this pathway area help determine and prioritize research tasks. The Project Management and Assessment and Integration tasks support these activities respectively. Both are described in more detail below.

3.2.1 Project Management

The Project Management task is designed to support routine project management activities and new program development tasks, report generation, travel, meetings, and benchmarking. A key outcome of this task is the annual development of a research plan and coordination with other stakeholders. In addition, this task is charged with support updates to the LWRS Integrated Program Plan.

Products: Coordinated research management on a continuing basis

Lead Organization: ORNL

Current Partners: NA

Project Milestones/Deliverables:

- Provide updated Plan for Materials Aging and Degradation Pathway, on annual basis
- Provide updated Materials Aging and Degradation Pathway input to LWRS Integrated Program Plan, *on annual basis*

3.2.2 Assessment and Integration

As noted above, materials issues could be life limiting under extended service. An integrated and coordinated effort will be required to successfully identify and resolve materials degradation issues. The objectives of this research tasks is provide comprehensive assessment of materials degradation, relate to consequences of SSCs and economically important components, incorporate results, guide future testing, and integrate with other pathways and programs. This task will provide an organized and updated assessment of key materials aging degradation issues and support NRC and EPRI efforts to update PMDA or MDM documents. Successful completion will provide a valuable means of task identification and prioritization within this pathway, as well as identify new needs for research.

In previous years, an expanded materials degradation analysis (EMDA) of degradation mechanisms for 60 6 80 years or beyond was identified as useful tool in further prioritizing degradation for research needs. However, expansion of the original PMDA to longer time frames and additional SSCs is a large undertaking. Therefore, via joint discussions between DOE and the NRC decided that the EMDA will consist of separate and focused documents covering the key SSCs. This would yield a series of independent assessments that, when combined, would create a comprehensive EMDA. Four separate assessments were developed:

- Core internals and primary and secondary piping (or current materials in NUREG/CR-6923),
- Reactor pressure vessels,
- Concrete civil structures, and
- Electrical power and I&C cabling and insulation.

Each separate assessment has chartered an expert group with research, regulatory, and industry perspectives. These expert panels were charged providing an analysis of key degradation modes for current and expected future service, key degradation modes expected for extended service, and suggested research needs to support extended operation in the subsequent renewal periods (i.e., 60-80 years).

Product: Greater integration with other programs, continuing assessment and prioritization of research needs to support extended service.

Lead Organization: ORNL

Current Partners: US NRC (cost-sharing and technical input)

Project Milestones/Deliverables

- Host meeting of Extended Service Materials Working Group, annually
- Complete and deliver gap analysis of key materials degradation modes via the Expanded Materials Degradation Analysis, *March 2013*
- Complete and deliver revised Expanded Materials Degradation Analysis, March 2018

Value of Key Milestones to Stakeholders: Delivery of the EMDA in 2013 is expected to have value to all stakeholders. The LWRS program will use this as a tool for identifying and prioritizing research in future years. The US NRC will be using the EMDA results as input for an upcoming revision to the Generic Aging Lessons Learned (GALL) report. The nuclear industry will use this as a complementary tool to their Materials Degradation Matrix and for planning and prioritization.

3.3 Reactor Metals

As described above, numerous types of metal alloys can be found throughout the primary and secondary systems of reactors. Some of these materials (in particular, the reactor internals) are exposed to high temperatures, water, and neutron flux. This challenging operating environment creates degradation mechanisms in the materials that are unique to reactor service. Research programs in this area will provide a technical foundation to establish the ability of those metals to support nuclear reactor operations to 60 years and beyond. The nine primary activities for this area are listed below along with key outcomes for each task.

- Mechanisms of IASCC in stainless steels: provides understanding of role of composition, history, and environment on IASCC and model capability
- High-fluence effects on RPV steels: provides evaluation of risk for high-fluence embrittlement after long-service life, mechanistic understanding of effects of fluence, flux, and composition on hardening, and model capability.

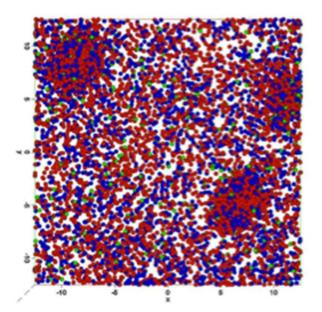
- SCC crack initiation in Ni-based alloys: provides mechanistic understanding of precursor states on crack initiation to develop strategies for mitigation.
- High-fluence effects on IASCC of stainless steels: provides evaluation of new factors at high fluence, first data for high fluence conditions, and validation of models and mechanisms.
- Evaluation of swelling effects in high-fluence core internals: provides evaluation of risk for high-fluence core internal components to swelling and development of a predictive model capability
- Evaluation of irradiation-induced phase transformations in high-fluence core internals: provides evaluation of risk for high-fluence core internal components to embrittlement due to phase transformations and development of a predictive model capability
- Material variability and attenuation effects on RPV steels: provides mechanistic information on attenuation effects through RPV wall thickness; validation of high-flux irradiations for surveillance capsules; alternative monitoring concepts; and validation of models.
- Environmental fatigue: provides mechanistic understanding of key variables in environmental fatigue to develop strategies for management.
- Techniques for NDE of degradation in key reactor metals: provides new technologies to monitor material and component performance (e.g. evaluation of RPV embrittlement, insitu assessment of swelling, or crack initiation).

3.3.1 High Fluence Effects on Reactor Pressure Vessel Steels

The last few decades have seen remarkable progress in developing a mechanistic understanding of irradiation embrittlement for the RPV. This understanding has been exploited in formulating robust, physically based and statistically calibrated models of Charpy V-notch (CVN)-indexed transition temperature shifts. However, these models and our present understanding of radiation damage are not fully quantitative, and do not treat all potentially significant variables and issues. Similarly, developments in fracture mechanics have led to a number of consensus standards and codes for determining the fracture toughness parameters needed for development of databases that are useful for statistical analysis and establishment of uncertainties. The CVN toughness is a qualitative measure that must be correlated with the fracture toughness and crack-arrest toughness properties necessary for structural integrity evaluations. Direct measurements of the fracture toughness properties are desirable to reduce the uncertainties associated with correlations.

The progress notwithstanding, however, there are still significant technical issues that need to be addressed to reduce the uncertainties in regulatory application. The issues regarding irradiation effects, briefly summarized in this section, are those identified by a cross-section of researchers in the international community. Of the many significant issues discussed, those deemed to have the most impact on the current regulatory process and life extension are listed below and include both experimental and modeling needs. Moreover, the combination of irradiation experiments with modeling and microstructural studies provides an essential element in aging evaluations of RPVs.

Sparse or nonexistent data at high fluences, for long times, and for high embrittlement create large uncertainties for embrittlement predictions. This issue is directly related to life extension with the number of plants requesting license extension to 60y and those expected to request 80y. Simply stated, extending operation from 40y to 80y will result in a doubling of the neutron exposure for the RPV. Moreover, because the recent PTS re-evaluation project has resulted in lower average failure probabilities for PWRs, many plants are increasing their operating power level which will further increase the fluence. To obtain data at the high fluences for life extension will require the use of test reactor experiments that use high neutron fluxes. Substantial research is needed to enable application of data obtained at high flux to RPV conditions of low flux and high fluence. Moreover, there is now experimental evidence that so-called õlate blooming phasesö(rich in nickel and manganese) could produce an effect that could have serious implications to RPV life extension. An example of late-blooming phases in a model RPV is shown in Figure 5 below.



Ni Mn Si Cu P

Figure 5: Atom probe tomography of a NiMnSi precipitate in an irradiated surveillance specimen from the Ringhals Unit 3 reactor. The axes units are in nm [8].

The objective of this research task is to examine and understand the influence of irradiation at high fluences on RPV embrittlement. Irradiation of RPV steels may cause embrittlement of the primary containment structure. Both industrial capsules and single variable experiments may be required to evaluate potential for embrittlement and to provide a better mechanistic understanding of this form of degradation. Acquisition of samples from past programmatic campaigns (such as US NRC programs), specimens harvested from decommissioned reactors (e.g. Zion 1 and 2), surveillance specimens from operating nuclear power plants, and materials irradiated in new test campaigns all have value in understanding high fluence effects. Testing will include impact and fracture toughness evaluations, hardness, and microstructural analysis (atom probe tomography, small angle neutron scattering, and/or positron-annihilation spectroscopy). These research tasks all support development of a predictive model for transition-temperature shifts for RPV steels under a variety of conditions. This tool can be used to predict RPV embrittlement over a variety of conditions key to irradiation-induced changes (e.g., time, temperature, composition, flux, and fluence) and extends the current tools for RPV management and regulation to extended-service conditions. This model will be delivered in 2015 in a detailed report, along

with all supporting research data. In addition, the library of assembled materials will be available for examination and testing by other stakeholders.

Product: High quality data and mechanistic understanding delivered via reports and technical papers, support for model and simulation activities

Lead Organization: ORNL with support from Univ. California-Santa Barbara

Current Partners: Constellation Energy (RPV surveillance coupons), Westinghouse (RPV sample material), Vattenfall (RPV sample material), Advanced Test Reactor National Scientific User Facility (grant for irradiation campaign via UCSB).

Project Milestones/Deliverables

- Provide report detailing testing, progress, and results for high-fluence RPV analysis, *on annual basis*
- Acquire industry relevant RPV specimens from nuclear power plant, *July 2011* COMPLETED
- Complete detailed analysis of RPV samples from nuclear power plant, November 2012
- Initiate PIE of newly irradiated RPV specimens from ATR campaign, March 2013
- Complete acquisition of experimental data on commercial and model RPV alloys, *May 2014*
- Provide validated model for transition temperature shifts in RPV steels, March 2015
- Future milestones and specific subtasks will be based on the results of the previous years testing, as well as ongoing, industry-led research.

Value of Key Milestones to Stakeholders: Both industry and regulators will use the experimental data and model tools. Completion of data acquisition to permit prediction of embrittlement in RPV steels at high fluence (2014) is a major step in informing life extension decisions and high quality data can be used to inform operational decisions for the RPV by industry. For example, data and trends will be essential in determining operating limits. The data will also allow for extension of regulatory limits and guidelines to extended service conditions. The delivery of a validated model for prediction of transition temperature shifts in RPV steels in 2015 will allow for estimation of RPV performance over a wide range of conditions. This will enable extension of current tools for RPV embrittlement (e.g. FAVOR) to extended service conditions.

3.3.2 Material variability and Attenuation Effects on Reactor Pressure Vessel Steels

The subject of material variability has experienced increasing attention in recent years as additional research programs began to focus on the development of statistically viable databases. With the development of the master curve approach for fracture toughness and the potential use of elastic-plastic fracture-toughness data for direct application to the RPV, attention has focused on the issue of material variability. Many surveillance programs contain CVN specimens of a different heat of base metal or different weld than that in the RPV. This issue has received attention within the industry and is under evaluation by the NRC. Application of the master curve methodology to RPVs is not likely to occur without resolution of this issue, including development and acceptance of the associated uncertainties.

Further, there is still some controversy over the way in which embrittlement variations through the RPV wall arising from attenuation of the neutron flux should be estimated. The current methodology is based on neutron fluence greater than 1 MeV, but the use of displacements per atom (dpa) is more technically sound. There are several types of research that are needed to better resolve both the issue of the proper dose unit and to provide a proper framework for assessing attenuation. Development of the attenuation model can be accomplished through test reactor experiments (such as that recently sponsored by the IAEA in a Russian test reactor) or through direct examination of a decommissioned RPV.

The objectives of this task involve developing new methods to generate meaningful data out of previously tested specimens. Embrittlement margins for a vessel can be accurately calculated using supplementary alloys and experiments such as higher flux test reactors. The potential for non-conservative estimates resulting from these methodologies must be evaluated to fully understand the potential influence on safety margins. Critical assessments and benchmark experiments will be conducted. Harvesting of through-thickness RPV specimens may be used to evaluate attenuation effects in a detailed and meaningful manner. As above, testing will include impact and fracture toughness evaluations, hardness, and microstructural analysis (atom probe tomography, small angle neutron scattering, and/or positron-annihilation spectroscopy). The results of these examinations can be used to assess the operational implications of high-fluence effects on RPV. Furthermore, the predictive capability developed in earlier tasks will be modified to address these effects.

Product: High quality data and mechanistic understanding delivered via reports and technical papers, support for model and simulation activities

Lead Organization: ORNL with support from Univ. California-Santa Barbara

Current Partners: Constellation Energy (RPV surveillance coupons), Westinghouse (RPV sample material), Vattenfall (RPV sample material),

Project Milestones/Deliverables

- Provide annual report detailing year testing, progress, and results, on annual basis
- Complete plan for attenuation and material variability studies evaluation, *September 2012* - *COMPLETE*
- Complete a detailed review of the NRC PTS re-evaluation project relative to the subject of material variability and identify specific remaining issues, *December 2013*
- Complete analysis of copper variations through RPV thickness and evaluate uncertainties with regard to irradiation-induced degradation and safety margins, *March 2015*
- Complete analysis of hardening and embrittlement through the RPV thickness for the Zion RPV sections, *September 2016*
- Future milestones and specific subtasks will be based on the results of the previous years testing, as well as ongoing, industry-led research.

Value of Key Milestones to Stakeholders: The analysis of hardening and variability through the thickness of an actual RPV section (2016) from service has considerable value to all stakeholders. This data will provide a first-look at embrittlement trends through the thickness of the RPV wall and inform operating limits, fracture mechanics models, and safety margins.

3.3.3 Nondestructive Evaluation of RPV Degradation

In the context of long-term operations, the RPV will see increased exposure to time-at-temperature, along with the effects of extended irradiation as described in previous sections. This expsoure expected to reduce the fracture toughness of the pressure vessel. As a result of this, and the operational stresses experienced, issues of concern in RPV will include phase transformations due to irradiation as well as embrittlement and hardening. Preexisting flaws in the RPV are also of interest for their implications on performance during accident scenarios.

Nondestructive methods may provide more certainty in RPV performance as a function of aging than surveillance specimens. However, application of NDE techniques to determine embrittlement of inservice RPVs is a very difficult problem. Work has been ongoing in this area since the 1960s with little success. However, recent research in this area has been encouraging. Several NDE techniques, including nonlinear ultrasonic, magnetic Barkhausen noise, and Seebeck coefficients, have shown promise in laboratory tests for characterizing important microstructure aspects of steel related to embrittlement. Additionally, metallurgists are beginning to develop models that relate steel microstructure characteristics obtained from destructive testing to its embrittlement. As these modeling efforts develop and are refined, there will be a need to provide nondestructive methods for microstructure characterization that can be applied to RPVs in-situ to assist in confirming their remaining useful lifetime

The development of a DOE vision for RPV NDE R&D is important because experimental evidence from the LWRS MAaD Pathway exists which indicates that the currently utilized models for RPV lifetime may not be conservative at high fluence. Development of one or more NDE techniques which can assist in the determination of current RPV fracture toughness as well as in prediction of fracture toughness with further aging of the vessel (particularly in the presence of microcracks or other stress concentrators) is essential. The NDE measurements and the corresponding models which can verify their applicability to the problem, sensitivity to embrittlement and microcracking, and accuracy in characterizing physical properties of RPV steel to establish correlations with RPV fracture toughness will provide important information to the LWRS program.

Product: new monitoring techniques and tools, complementary data to support mechanistic studies

Lead Organization: ORNL

Current Partners: partnerships are being developed for this new task

Project Milestones/Deliverables

- Complete report on testing progress for RPV NDE, on annual basis
- Complete plan for development of RPV NDE technologies, *September 2012 COMPLETE*
- Evaluate, research, and develop microstructure characterization throughout the RPV thickness to support RPV NDE development, *September 2015*
- Develop RPV NDE characterization multi-methods. September 2016
- Complete correlation of RPV NDE measurements to microstructure phenomenon, *September 2017*
- Demonstrate and deploy new or improved NDE technologies for RPV components, *September 2019*

Value of Key Milestones to Stakeholders: The development of NDE techniques (2019) to permit in-situ monitoring of the RPV could be revolutionary and allow for an assessment of RPV performance at specific locations of interest and more frequent intervals, a significant difference from todayøs surveillance coupon methodology. This would reduce uncertainty in safety margins and is clearly valuable to both industry and regulators.


3.3.4 Mechanisms of Irradiation-Assisted Stress Corrosion Cracking

Over the forty-year lifetime of a light water reactor, internal structural components may expect to see up $\sim 10^{22}$ n/cm²/s in a BWR and $\sim 10^{23}$ n/cm²/s in a PWR (E > 1 MeV), corresponding to ~ 7 dpa and 70 dpa, respectively. Extending the service life of a reactor will increase the total neutron fluence to each component. Fortunately, radiation effects in stainless steels (the most common core constituent) are also the most examined as these materials are also of interest in fast-spectrum fission and fusion reactors where higher fluences are encountered.

In addition to elevated temperatures, intense neutron fields, and stress, components must also be able to withstand a corrosive environment. Temperatures typically range from 288°C in a BWR up to 360°C in a PWR (in some locations with high gamma heating) although other water chemistry variables differ more significantly between the BWR and PWR¢s. While all forms of corrosion are important in managing a nuclear reactor, IASCC has received considerable attention over the last four decades due both to its severity and unpredictability. IASCC affects core internal structures, and sudden failures to safety components could be catastrophic. The combined effects of corrosion and irradiation create potential for increased failures due to IASCC. An example if IASCC is shown in Figure 6 for 304 SS tested as part of this program (courtesy University of Michigan).

Despite over thirty years of international study, the underlying mechanism of IASCC is still unknown. More recent work led by groups such as the Cooperative IASCC Research Group have identified other possible causes that are currently being investigated as possible drivers for IASCC.

The objective of this work is to evaluate the response and mechanisms of IASCC in austenitic stainless steels with single variable experiments. Crack growth rate tests and complementary microstructure analysis will provide a more complete understanding of IASCC by building on past EPRI-led work for the Cooperative IASCC Research Group. Experimental research will include crack-growth testing on high-fluence specimens of single-variable alloys in simulated LWR environments, tensile testing, hardness testing, microstructural and microchemical analysis, and detailed efforts to characterize localized deformation. Combined, these single variable experiments will provide mechanistic understanding that can be used to identify key operational variables to mitigate or control IASCC, optimize inspection and maintenance schedules to the most susceptible materials/locations, and, in the long-range, design IASCC-resistant materials.



AS13, 5.5 dpa 41% IG

AS17, 10.2 dpa 56% IG

AS22, 47.5 dpa 58% IG

Figure 6: IASCC susceptibility observed in 304 stainless steel in recent tests in LWRS program [9].

Product: High quality data and mechanistic understanding delivered via reports and technical papers, support for model and simulation activities

Lead Organization: University of Michigan, with support from ORNL, PNNL

Current Partners: EPRI (cost-sharing and technical input)

Project Milestones/Deliverables

- Complete report on testing progress to determine mechanisms of IASCC, on annual basis
- Procure other commercial materials of interest for testing of IASCC response, *December* 2012 COMPLETE
- Initiate IASCC-susceptibility evaluation on supplementary specimens and conditions, *March 2013*
- Complete mechanistic testing for IASCC research, *December 2014*
- Initiate predictive modeling and theoretical studies to develop predictive capability for IASCC under extended service conditions of core internal components, *March 2015*
- Initiate benchmarking testing for IASCC predictions using plant component materials, *March 2017*
- Deliver predictive model capability for IASCC susceptibility, March 2019
- Detailed testing and specific subtasks will be based on the results of the previous years testing, as well as ongoing, industry-led research.

Value of Key Milestones to Stakeholders: Completing research to identify the mechanisms of IASCC (2014) is an essential step to predicting the extent of this form of degradation under extended service conditions. Understanding the mechanism of IASCC will enable more focused material inspections, material replacements, and more detailed regulatory guidelines. In the long-term, mechanistic understanding also enables development of a predictive model (2019), which has been sought for IASCC for decades.

3.3.5 High Fluence Irradiation-Assisted Stress Corrosion Cracking

As noted above, IASCC in 304 and 316 stainless steel is expected to become more severe or to influence previously resistant alloys. Long-term service will result in very high accumulations of radiation damage. Unfortunately, very little IASCC or fracture toughness data exists for high-fluence specimens of austenitic stainless steels (wrought or cast) or weldments within the reactor core. The objectives of this task are to assess high-fluence effects on IASCC for core internals. Crack growth-rate testing is especially limited for high-fluence specimens. Intergranular fracture observed in recent experiments suggests more work is needed. Also of interest is identification of high-fluence materials available for research and testing in all tasks.

Research will involve a detailed plan to obtain high-fluence specimens for IASCC testing from irradiation of as-received material to high fluence in a test reactor, obtaining high-fluence materials for sample manufacturing, or a combination of those two factors. In addition, both tests (i.e., crack growth and tensile tests) will be performed in simulated water environments in addition to complementary post-irradiation examination of irradiation effects. Results from this task can be used to investigate the potential for IASCC under extended service conditions, extend the mechanistic studies from other tasks in the LWRS Program, and be used to validate any predictive models at high fluence.

Product: High quality data and mechanistic understanding delivered via reports and technical papers, support for model and simulation activities

Lead Organization: INL

Current Partners: partnerships are being developed for this new task

Project Milestones/Deliverables

- Complete initial assessment of key needs for high-fluence IASCC evaluations, *September* 2012 COMPLETE
- Complete detailed experimental plan, timeline, and assessment of irradiation needs for high-fluence IASCC testing, *February 2013*.
- Future milestones and specific subtasks will be based on the plan developed in March 2013.


Value of Key Milestones to Stakeholders: Completing a detailed experimental plan for high-fluence IASCC testing (2013) is an essential first step in estimating the impact of IASCC at high fluence. This plan is also critical for building support and partnerships with industry and regulators.

3.3.6 High Fluence Phase Transformations of Core Internal Materials

The neutron irradiation field can produce large property and dimensional changes in materials. This occurs primarily via one of five radiation damage processes: Radiation-induced hardening and embrittlement, phase instabilities from RIS and precipitation, irradiation creep due to unbalanced absorption of interstitials versus vacancies at dislocations, volumetric swelling from cavity formation, and

high temperature helium embrittlement due to formation of helium-filled cavities on grain boundaries. For LWR systems, high temperature embrittlement and creep are not common problems due to the lower reactor temperature. However, radiation embrittlement, phase transformation, segregation, and swelling have all been observed in reactor components.

Under irradiation, the large concentrations of radiation-induced defects will diffuse to defect sinks such as grain boundaries and free surfaces. These concentrations are in far excess of thermal-equilibrium values and can lead to coupled-diffusion with particular atoms. In engineering metals such as stainless steel, this results in RIS of elements within the steel. For example, in 316 stainless steel, chromium (important for corrosion resistance) can be depleted at areas while elements like nickel and silicon are enriched to levels well above the starting, homogenous composition. While RIS does not directly cause component failure, it can influence corrosion behavior in a water environment. Further, this form of degradation can accelerate the thermally-driven phase transformations mentioned above and also result in phase transformations that are not favorable under thermal aging (such as gamma or gamma-prime phases observed in stainless steels). Additional fluence may exacerbate radiation-induced phase transformations and should be considered. The wealth of data generated for fast- breeder reactor studies and more recently in LWR-related analysis will be beneficial in this effort. An example generated in this program is shown in Figure 7 below.





As noted above, irradiation-induced changes of alloy microstructure may lead to embrittlement. Long-term exposure of internal components will lead to high fluences and may result in irradiationinduced effects not yet observed in LWR conditions, although this form of degradation has been observed in fast reactor conditions. This task will provide detailed microstructural analysis of phase transformation in key samples and components (both model alloys and service materials), including transmission electron microscopy, magnetic measurements, and hardness examinations. Mechanical testing to quantify any impacts on embrittlement also may be performed. These results will be used to develop and validate a phenomenological model of phase transformation under LWR conditions. This will be accomplished by use of computational thermodynamics and extension of models for RIS. The generated data and mechanistic studies will be used to identify key operational limits (if any) to minimize phase transformation concerns, optimize inspection and maintenance schedules to the most susceptible materials/locations, and, if necessary, qualify radiation-tolerant materials for LWR service.

Product: High quality data and mechanistic understanding delivered via reports and technical papers, support for model and simulation activities

Lead Organization: ORNL with support from University of Tennessee and University of Wisconsin

Current Partners: EPRI (technical input)

Project Milestones/Deliverables

- Complete report on testing and modeling progress for high-fluence phase transformations, *on annual basis*
- Complete report detailing possible extent of irradiation-induced phase transformations and components of concern, *June 2011-COMPLETED*
- Complete report detailing initial experimental plan for testing irradiation-induced phase transformations, *August 2011-COMPLETED*
- Initiate modeling and simulation efforts for prediction of phase transformations in LWR components, *June 2012-COMPLETED*
- Complete basic model development for phase transformations in LWR components, *April 2014*
- Acquire plant-relevant materials for evaluation of high-fluence phase transformations for model benchmarking, *June 2014*
- Complete post-irradiation testing and examinations for irradiation-induced phase transformations, *December 2015*
- Deliver experimentally validated, physically-based thermodynamic and kinetic model of precipitate phase stability and formation in Alloy 316 under anticipated extended lifetime operation of LWRs, *August 2017*
- Future milestones and specific tasks will be based on the results of the previous years testing, as well as ongoing, industry-led research.

Value of Key Milestones to Stakeholders: The development and delivery for a validated model for phase-transformations in core internal components at high fluence (2014 and 2017, respectively) is an important step in estimating the useful life of core internal components. Understanding which components are susceptible to this form of degradation is of value to

industry and regulators, as it will permit more focused component inspections, component replacements, and more detailed regulatory guidelines.

3.3.7 High Fluence Swelling of Core Internal Materials

In addition to irradiation hardening processes and diffusion-induced phase transformations, the diffusion of radiation-induced defects can also result in the clustering of vacancies, creating voids which may be stabilized by gas atoms in the material. While swelling is typically a greater concern for fast reactor applications where it can be life-limiting, voids have recently been observed in LWR components such as baffle bolts. The motion of vacancies can also greatly accelerate creep rates, resulting in stress relaxation and deformation. Irradiation-induced swelling and creep effects can be synergistic and their combined influence must be considered. Longer reactor component lifetimes may increase the need for a more thorough evaluation of swelling as a limiting factor in LWR operation. As above, data, theory, and simulations generated for fast reactor and fusion applications can be used to help identify potentially problematic components.

Irradiation-induced swelling may be severe in core internal components at extended operation. Dimensional changes of core internal components due to irradiation-induced swelling may be life limiting. Longer reactor component lifetimes may increase the need for a more thorough evaluation of swelling as a limiting factor in LWR operation. This task will provide detailed microstructural analysis of swelling in key samples and components (both model alloys and service materials), including transmission electron microscopy and volumetric measurements. These results will be used to develop and validate a phenomenological model of swelling under LWR conditions. This will be accomplished by extension of past models developed for fast reactor conditions. The data generated and mechanistic studies will be used identify key operational limits (if any) to minimize swelling concerns, optimize inspection and maintenance schedules to the most susceptible materials/locations, and, if necessary, qualify swelling-resistant materials for LWR service.

Product: High quality data and mechanistic understanding delivered via reports and technical papers, support for model and simulation activities

Lead Organization: ORNL

Current Partners: EPRI (technical input)

Project Milestones/Deliverables

- Complete report on testing and modeling progress for high-fluence swelling, *on annual basis*
- Complete report detailing possible extent of swelling and components of concern, *June 2011-COMPLETED*
- Complete report detailing initial experimental plan for testing swelling in LWR components, *August 2011-COMPLETED*
- Initiate modeling and simulation efforts for prediction of swelling in LWR components, *June 2012-COMPLETED*
- Complete model development for swelling in LWR components, March 2014

- Acquire plant-relevant materials for evaluation of swelling for model benchmarking, *June 2014*
- Complete post-irradiation testing and examinations of swelling in LWR components and materials, *December 2015*
- Deliver predictive capability for swelling in LWR components, August 2016
- Future milestones and specific tasks will be based on the results of the previous years testing, as well as ongoing, industry-led research.

Value of Key Milestones to Stakeholders: The development and delivery for a validated model for swelling in core internal components at high fluence (2014 and 2016, respectively) is an important step in estimating the useful life of core internal components. Understanding which components are susceptible to this form of degradation is of value to industry and regulators, as it will permit more focused component inspections, component replacements, and more detailed regulatory guidelines.

3.3.8 Cracking-Initiation in Ni-base Alloys

Stress corrosion cracking of Ni-base stainless alloys, such as alloy 600 and its weld metals, began to significantly impact PWR performance in the 1980s and led to the need to replace or retire entire steam generators. In addition to primary-side and secondary-side steam generator tubing problems, service cracking of alloy 600 materials has now been documented in many other PWR components, including pressurizer heater sleeves and welds, pressurizer instrument nozzles, reactor vessel closure head nozzles and welds, reactor vessel outlet nozzle welds, and reactor vessel head instrumentation nozzle and welds. Pressurizer nozzles operating at the highest temperature were the first thick-section alloy 600 component identified to crack in service and were typically replaced with austenitic stainless steels. More serious concerns developed when through-wall SCC was found in control rod drive mechanism (CRDM) nozzles in the upper head of the PWR pressure vessels. These extensive problems have resulted in a systematic replacement of the lower Cr, alloy 600 with higher Cr, alloy 690 materials. Although service performance has been excellent for the replacement materials, SCC susceptibility has been identified in the laboratory prompting continuing question for long-term component reliability. Stress-corrosion cracking is found in several different forms and may be the limiting factor for extended service. The integrity of these components is critical for reliable power generation in extended lifetimes, and as a result, understanding and mitigating these forms of degradation is very important. Adding additional service life to these components will allow more time for corrosion to occur. The various forms of corrosion must be evaluated as in NUREG/CR-6923 with a special attention to those that may be life limiting in extended service.

Cracking in primary piping and steam generator tubing is currently a reliability and safety issue in LWRs and is expected to worsen with additional lifetime. Many forms of cracking are experienced by the Ni-base alloys used as tubing in heat exchangers for nuclear reactor applications. A key outcome of this task is the identification of underlying mechanisms of SCC in Ni-base alloys. Understanding and modeling the mechanisms of crack initiation is a key step in predicting and mitigating SCC in the primary and secondary water circuits. An examination into the influence of surface conditions on precursor states (see Figure 8 for an example of these precursor states) and crack initiation also is a key need for Ni-base alloys and austenitic stainless steels. This effort focuses on SCC crack-initiation testing on Ni-base alloys of Ni-base alloys and stainless steels in simulated LWR water chemistries, but includes direct linkages to SCC crack-growth behavior. Carefully controlled microstructure and surface states will be used to

generate single variable experiments. The experimental effort in this task will be highly complementary to efforts being initiated at the Materials Aging Institute, which are focused primarily on modeling of crack initiation. This mechanistic information could provide key operational variables to mitigate or control SCC in these materials, optimize inspection and maintenance schedules to the most susceptible materials/locations, and potentially define SCC-resistant materials.

Product: High quality data and mechanistic understanding delivered via reports and technical papers, support for model and simulation activities

Lead Organization: PNNL

Current Partners: EPRI (technical input), NRC (technical input and complementary test matrix), Rolls Royce (materials and complementary test matrix)

Project Milestones/Deliverables

- Complete report on testing progress on crack initiation in Ni-base alloys, on annual basis
- Complete detailed characterization on precursor states for crack initiation in Ni-base alloys, *March 2012-COMPLETED*
- Complete Phase 1 mechanistic testing for SCC research, *September 2014*
- Initiate predictive modeling and theoretical studies to develop predictive capability for crack initiation in Ni-base alloy piping, *March 2015*
- Complete Phase 2 mechanistic testing for SCC research, *September 2016*
- Deliver predictive model capability for Ni-base alloy SCC susceptibility, March 2017
- Detailed testing and specific subtasks will be based on the results of the previous years testing, as well as ongoing, industry-led research

Value of Key Milestones to Stakeholders: Completing research to identify the mechanisms and precursor states (2014) is an essential step to predicting the extent of this form of degradation under extended service conditions. Understanding underlying causes for crack-initiation may allow for more focused material inspections and maintenance, new SCC-resistant alloys, and development of new mitigation strategies, all of which are of high interest to the nuclear industry. This mechanistic understanding may also drive more informed regulatory guidelines and aging-management programs. In the long-term, mechanistic understanding also enables development of a predictive model (2017), which has been sought by industry and regulators for many years.

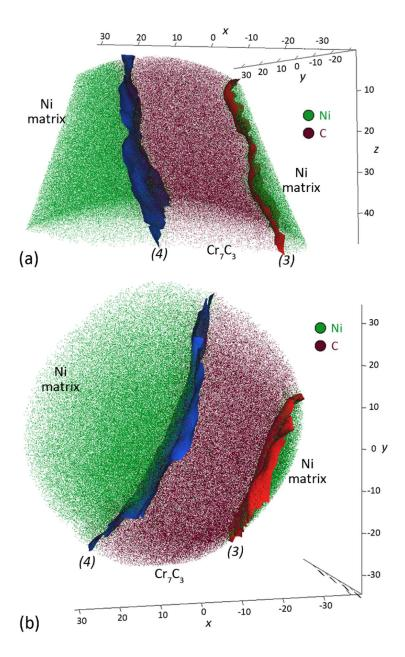


Figure 8: Atom maps from the APT reconstruction of the Alloy 600 specimen visualized from (a) the side and (b) the top of the APT reconstruction. A Cr-rich carbide, delineated by 10 at% C isoconcentration surfaces (red and blue ribbons), runs the length of the APT dataset, parallel to a grain boundary (red interface). [11]

3.3.9 Nondestructive evaluation of Cracking Precursors

Early detection of degradation in materials (prior to the formation of macro-cracks) is necessary for managing plants and implementing appropriate mitigation activities that can potentially extend the life of a component. As the United States looks at potential for operation of NPP with ages between 60 to 80 years, it is necessary to have these capabilities that can be applied to a diverse range of materials, parts, and mechanisms.

Current approaches to detecting material degradation in LWRs use nondestructive in-service inspection methods (such as ultrasonic pulse-echo and eddy current) that are performed periodically, typically during refueling outages. These techniques have been shown to be reliable for detecting large cracks or significant corrosion in the materials currently used in nuclear reactor construction. However, approaches to mitigating the growth of large cracks are limited, and for sustainable long-term operations, the need is to detect and assess degradation before the onset of large-scale cracking. Such an approach provides sufficiently early notice of potential component failure and enables proactive actions to be taken to mitigate and control the development of degradation. To meet this need, nondestructive measurement methods are needed that are suitable for continuous monitoring over extended time periods (months to years), and sensitive to the small-scale changes in material microstructure that occur as degradation accumulates.

Activities are proposed that will seek to investigate and potentially demonstrate the technical basis for, and feasibility of, advanced nondestructive evaluation (NDE) methods for this purpose. These activities will build on the current state-of-the-art in nondestructive examination, and leverage advances occurring in non-nuclear applications.

Product: new nondestructive examination techniques and tools, complementary data to support mechanistic studies

Lead Organization: PNNL

Current Partners: partnerships are being developed for this new task

Project Milestones/Deliverables

- Complete report on testing progress for crack precursor detection, on annual basis
- Complete specimen preparation with prototypical crack-size and precursor degradation for laboratory-scale testing, *September 2011 COMPLETE*
- Complete initial demonstrations of NDE for crack precursor detection of early degradation detection sensitivity, *September 2012 COMPLETE*
- Complete tabulation of crack precursor detection sensitivities for selected form of degradation (SCC in nickel base alloys), *September 2013*
- Complete report with recommendations on candidate crack precursor detection technologies for integrated testing, *December 2014*
- Deliver finalized plans for integration testing and progress update providing results of bench-scale testing of candidate crack precursor NDE systems, *September 2015*
- Complete report detailing candidate test components, technology requirements for field testing, and finalized plans for capability demonstrations of crack precursor detection, *March 2016*

- Complete capability demonstrations for crack precursor detection on prototypic materials, *March 2017*
- Complete demonstration of the technical basis and feasibility for use of crack precursor detection NDE, diagnostics, and prognostics for LWR long-term operation (60 to 80 years), *December 2019*

Value of Key Milestones to Stakeholders: The development of NDE techniques (2017 and 2019) to permit detection of crack-precursors in piping or core internal materials could be revolutionary and allow for an assessment of material performance at specific locations of interest and more frequent intervals. This would reduce uncertainty in safety margins, allow for efficient and timely component repair or replacement, and is clearly valuable to both industry and regulators.

3.3.10 Environmentally Assisted Fatigue

Fatigue (caused by mechanical, environmental, or both factors) is the number one cause of failure in metallic components. Examples of past experience with this form of degradation in reactor coolant system (RCS) include cracking at: BWR feedwater nozzle; BWR steam dryer support bracket; BWR recirculation pipe welds; PWR surge line to hot leg weld; PWR pressurizer relief valve nozzle welds; PWR cold leg drainline; PWR surge, relief, and safety nozzle-to-safe-end dissimilar metal butt welds; PWR decay heat removal drop line weld; PWR weld joins at decay heat removal system drop line to a reactor coolant system hot leg. The effects of environment on the fatigue resistance of materials used in operating PWR and BWR plants are uncertain. There is a need to assess the current state of knowledge in environmentally assisted fatigue of materials in LWRs under extended service conditions. It is also important to develop a mechanistic understanding of the role of water chemistry on the microstructural changes in the materials and on their fatigue properties.

The objective of this task is to develop a model of environmentally assisted fatigue mechanisms to predict life for this mechanism (see Figure 9 for an example of this work). This will be supported by experimental studies to provide data for identification of mechanisms and key variables and provide valuable data for model validation. The experimental data will inform regulatory and operational decisions, while the model will provide a capability to extrapolate the severity of this mode of degradation to extended-life conditions. A final report will be delivered in the 2017 to 2021 timeframe, providing both the model of fatigue mechanisms and the supporting experimental data.

Product: High quality data and mechanistic understanding delivered via reports and technical papers, support for model and simulation activities

Lead Organization: ANL

Current Partners: EPRI (technical input via Environmentally-Assisted Fatigue Working Group)

Project Milestones/Deliverables

- Complete report on testing progress on environmentally-assisted fatigue, on annual basis
- Initiate modeling and simulation efforts for prediction of environmentally-assisted fatigue in LWR components, *January 2012-COMPLETED*

- Complete base model development for environmentally-assisted fatigue in LWR components, *August 2014*
- Complete experimental validation and deliver model for environmentally-assisted fatigue in LWR components, *August 2017*
- Future milestones and specific tasks will be based on the results of the previous years testing, as well as ongoing, industry-led research.

Value of Key Milestones to Stakeholders: Completing research to identify the mechanisms of environmentally assisted fatigue to support model development (2014) is an essential step to predicting the extent of this form of degradation under extended service conditions. This issue has been identified as a key need by regulators and industry. Delivering a model for environmentally assisted fatigue (2017) will enable more focused material inspections, material replacements, and more detailed regulatory guidelines.

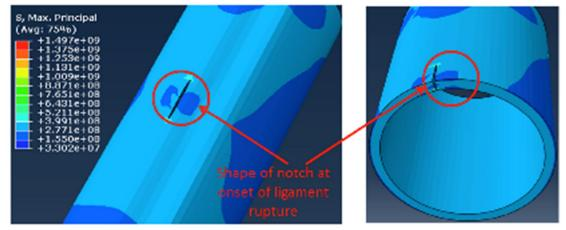


Figure 9: Model representation of the notch shape (of length 6.35 mm) at onset of ligament rupture [12].

3.3.11 Nondestructive Evaluation of Environmentally-Assisted Fatigue Degradation

Fatigue is a cumulative aging damage mechanism that will become increasingly important as reactor life is extended. Although it was recognized as a factor in the original design of plants, the problem has been aggravated by the recognition that the initial estimates of fatigue life were based on the behavior of materials in air, and fatigue lives can be significantly decreased in LWR coolant environments. Acceptable fatigue aging management programs have been developed for plants undergoing license renewal. These programs, however, could involve inspection, repair, and replacement activities that are expensive and involve significant worker exposure to radiation.

In parallel with research on long-term performance of reactor metals, techniques for NDE of key reactor metals are needed toward development of technologies to monitor material and component performance. This task will deliver an R&D plan in 2012 for sensor development to monitor reactor metal

performance. An initial step in this R&D plan is to examine the key issues including those associated with fatigue, environmental fatigue, and crack initiation, and available technologies. Expert panels will develop the R&D plan, ensuring broad input and discussion. In future years, sensor development will be performed with a demonstration of key prototypes by 2016. This ambitious date will require collaboration with other tasks within the LWRS Program and other programs and critical assessment and use of technologies from other industries. Validation and qualification of the sensors will be established and documented in the 2017 to 2021 timeframe.

Product: new monitoring techniques and tools, complementary data to support mechanistic studies

Lead Organization: ANL

Current Partners: partnerships are being developed for this new task

Project Milestones/Deliverables

- Complete report on testing progress for NDE of fatigue damage, *on annual basis*
- Complete plan for development of fatigue damage NDE technologies, *September 2012 COMPLETE*
- Complete assembly of fatigue damage sensors for laboratory-scale testing, *November* 2013
- Complete development of fatigue damage NDE sensor placement strategies, *October* 2015
- Demonstrate key prototypes of fatigue damage NDE sensors in field test, *September* 2017
- Complete validation of fatigue damage NDE sensors, March 2021

Value of Key Milestones to Stakeholders: The development of NDE techniques (2017 and 2021) to permit in-situ monitoring of fatigue damage in a variety of metallic components could be revolutionary and allow for an assessment of material performance at specific locations of interest and more frequent intervals, a significant difference from todayøs methodology and aging management practices. This would reduce uncertainty in safety margins and is clearly valuable to both industry and regulators.

3.3.12 Thermal Aging of Cast Stainless Steels

The cast stainless steels (CASSs) are highly corrosion-resistant iron-chromium-nickel alloys with austenite single phase or austenite-ferrite duplex structure and have been used for a variety of applications in nuclear power plants. The CASSs are important materials in modern LWR facilities since a massive amount of the alloy is used for the majority of the pressure-boundary components in reactor coolant systems. Relatively few critical degradation modes of concerns are expected within the current designed lifetime of 40 years given that the CASS components have been processed properly. Todayøs fleet has experienced very limited failures or material degradation concerns. In the limited number of service observations of degradation, all have been attributed to some abnormal characteristics due to high carbon content, low ferrite content, or improper processing.

Under extended service scenarios, there may be degradation modes to consider for the CASSs and components at temperatures much closer to operation temperatures. A prolonged thermal aging could lead to decomposition of key phases and formation of other deleterious phases. Such aging could result in the loss of fracture toughness (analogous to that observed in other martensitic stainless steels). Additional surveys of potential phase changes and aging effects would help reduce uncertainty of these mechanisms.

In this research task, the effects of elevated temperature service in CASS will be examined. Possible effects include phase transformations that can adversely impact mechanical properties will be explored. The final output this task is expected to provide conclusive predictions for the integrity of the CASS components of LWR power plants during the extended service life up to and beyond 60 years. Mechanical and microstructural data obtained through accelerated aging experiment and computational simulation will be the key input for the prediction of CASS behaviors and for the integrity analyses for various CASS components. While accelerated aging experiments and computational simulations will comprise the main components of the knowledge base for CASS aging, the data will also be obtained from operational experience. This data is required to validate the accelerated aging methodology. In addition to using existing database, therefore, a systematic campaign to obtain mechanical data from used materials or components will be pursued. Further, the detailed studies on aging and embrittlement mechanisms as well as on deformation and fracture mechanisms are performed to understand and predict the aging behavior over extended lifetime.

Product: High quality data and mechanistic understanding delivered via reports and technical papers, support for model and simulation activities

Lead Organization: ORNL

Current Partners: partnerships are being developed for this new task

Project Milestones/Deliverables

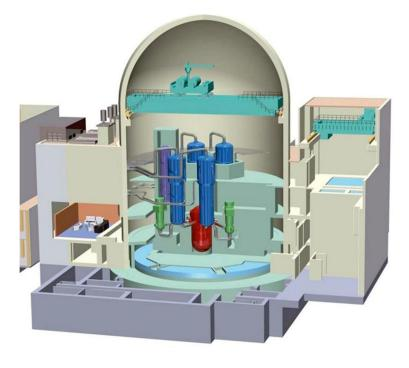
- Complete report on testing progress for cast-stainless steel aging, on annual basis
- Complete plan for development of cast stainless steel aging, *September 2012 COMPLETE*
- Complete report on testing progress for cast stainless steel components, on annual basis
- Initiate accelerated aging experiments, March 2013
- Complete development of computational tools and deliver preliminary ageing simulations for cast stainless steels, *September 2014*
- Complete analysis of cast stainless steel specimens harvested from service conditions, *March 2016*
- Complete analysis and simulations on aging of cast stainless steel components and deliver predictive capability for cast stainless steel components under extended service conditions, *September 2017*

Value of Key Milestones to Stakeholders: Completing research to identify potential thermal aging issues for cast-stainless steel components (2016 and 2017) is an essential step to identifying possibly synergistic effects of thermal aging (corrosion, mechanical, etc.) and predicting the extent of this form of degradation under extended service conditions. Understanding the mechanisms of thermal aging will enable more focused material inspections, material replacements, and more detailed regulatory guidelines. This data will also help close gaps identified in the EPRI MDM and upcoming EMDA reports.

3.4 Concrete

As concrete ages, changes in its properties will occur as a result of continuing microstructural changes (e.g., slow hydration, crystallization of amorphous constituents, and reactions between cement paste and aggregates), as well as environmental influences. These changes do not have to be detrimental to the point that the concrete will not be able to meet its functional and performance requirements. Concrete, however, can suffer undesirable changes with time because of improper specifications, a violation of specifications, or adverse performance of its cement paste matrix or aggregate constituents under environmental influences to embedded steel reinforcement as well as its interaction with concrete can also be detrimental to concrete¢s service life.

Figure 10 serves as a reminder that large areas of most reactors have been constructed using concrete. In general, the performance of reinforced concrete structures in nuclear power plants has been very good. Incidents of degradation initially reported generally occurred early in the life of the structures and primarily have been attributed to construction/design deficiencies or improper material selection. Although the vast majority of these structures will continue to meet their functional or performance requirements during the current and any future licensing periods, it is reasonable to assume that there will be isolated examples where as a result primarily of environmental effects the structures may not exhibit the desired durability (e.g., water-intake structures and freezing/thawing damage of containments) without some form of intervention.



Typical Pressurized Water Reactor

Source: U.S. Nuclear Regulatory Commission

Figure 10. Cut-away of a typical pressurized water reactor, illustrating large volumes of concrete and the key role of concrete performance.

3.4.1 Concrete and Civil Structure Degradation

Although several activities have addressed aging of nuclear power plant structures (e.g., Nuclear Regulatory Commission, Nuclear Energy Agency, and International Atomic Energy Agency) there are still several areas where additional structures-related research is desired to demonstrate that the structures will continue to meet functional and performance requirements (e.g., maintain structural margins). Structural research topics include: (1) compilation of material property data for long-term performance and trending, evaluation of environmental effects, and assessment and validation of NDE methods; (2) evaluation of long-term effects of elevated temperature and radiation; (3) improved damage models and acceptance criteria for use in assessments of the current as well as estimating the future condition of the structures: (3) improved constitutive models and analytical methods for use in determining nonlinear structural response (e.g., accident conditions); (4) non-intrusive methods for inspection of thick, heavilyreinforced concrete structures and basemats; (5) global inspection methods for metallic pressure boundary components (i.e., liners of concrete containments and steel containments) including inaccessible areas and backside of liner; (6) data on application and performance (e.g., durability) of repair materials and techniques; (7) utilization of structural reliability theory incorporating uncertainties to address timedependent changes to structures to assure minimum accepted performance requirements are exceeded and to estimate on-going component degradation to estimate end-of-life; and (8) application of probabilistic modeling of component performance to provide risk-based criteria to evaluate how aging affects structural capacity.

Activities under the LWRS Program presently are being conducted under Tasks 1, 2, 4, and 6. Complementary activities are being conducted under an NRC program at Oak Ridge National Laboratory, addressing Task 2. EPRI has activities under Tasks 2, 3, and 4. Task 5 is being addressed by the Nuclear Energy Standards Coordination Collaborative headed by the National Institute for Standards and Technology.

To support these activities, a detailed and populated database on concrete performance, with data for performance into the first life-extension period, high-temperature effects, and irradiation effects, will be delivered by 2016. Plans for research at EPRI and NRC will continue to be evaluated to confirm the complementary and cooperative nature of concrete research under the MAaD Pathway. In addition, the formation of an Extended Service Materials Working Group for concrete issues will provide a valuable resource for additional and diverse input.

Product: Development of world-wide database on concrete performance, high quality data and mechanistic understanding delivered via reports and technical papers, support for model and simulation activities

Lead Organization: ORNL

Current Partners: EPRI (technical input, irradiated concrete working group), NRC (technical input, irradiated concrete working group), Materials Aging Institute (technical input, irradiated concrete working group), Lucius-Pitkin (irradiated concrete working group)

Project Milestones/Deliverables

- Complete report on testing progress for concrete performance, on annual basis
- Initiate collaborative program with EPRI and the Materials Aging Institute on concrete degradation research, *March 2011-COMPLETED*

- Completion of concrete database framework, August 2011-COMPLETED
- Provide field data and results to Materials Aging Institute for benchmarking of the Materials Aging Institute concrete performance models, *November 2011-COMPLETED*
- Complete validation of data contained in the concrete performance database and place database in public domain, *December 2013*
- Initiate collaborative testing on third pilot project with EPRI and the Materials Aging Institute on concrete degradation research, *October 2014*.
- Initiate collaborative testing on fourth pilot project with EPRI and the Materials Aging Institute on concrete degradation research, *October 2016*
- Complete concrete and civil infrastructure toolbox development with EPRI and MAI partners, August 2018
- Future milestones and specific tasks will be based on the results of the previous years testing, as well as ongoing, industry-led research.

Value of Key Milestones to Stakeholders: Completing and publishing a database of concrete performance (2013) will yield a high-value tool accessible to all stakeholders. This will allow for more focused research on remaining knowledge gaps and enable more focused material inspections. In the long-term, completion of a concrete and civil structures toolkit may allow for more robust prediction of concrete performance over extended service conditions (2018). These tools are of high value to industry as they are partners in their development.

3.4.2 Nondestructive Evaluation of Concrete and Civil Structures

Techniques for NDE of concrete provide new technologies to monitor material and component performance. This task will deliver an R&D plan in 2012 for sensor development to monitor reactor concrete performance. An initial step in this R&D plan is to examine the key issues and available technologies. Key issues for consideration can include new or adapted techniques for concrete surveillance. Specific areas of interest may include reinforcing steel condition, chemical composition, strength, or stress-state.

Product: new monitoring techniques and tools, complementary data to support mechanistic studies

Lead Organization: ORNL

Current Partners: partnerships are being developed for this new task

Project Milestones/Deliverables

- Complete report on testing progress for concrete and civil structures, *on annual basis*
- Complete plan for development of RPV NDE technologies, *September 2012 COMPLETE*
- Produce first volumetric image of thick concrete sections as part of NDE development, *June 2014*

- Produce preliminary model for critical defects in concrete based on NDE results (leveraging current modeling approaches and using data from other LWRS projects), *December 2015*
- Complete prototype proof-of-concept system for NDE of concrete sections, *September 2016*
- Complete demonstration of NDE of concrete interfaces in laboratory setting, *September* 2016
- Complete preliminary design of deployment system for concrete NDE, September 2017
- Complete prototype of concrete NDE system, September 2018

Value of Key Milestones to Stakeholders: The development of NDE techniques (2016 and 2018) to permit monitoring of the concrete and civil structures could be revolutionary and allow for an assessment of performance that is not currently available via core drilling in operating plants. This would reduce uncertainty in safety margins and is clearly valuable to both industry and regulators.

3.5 Cabling

A variety of environmental stressors in nuclear reactors can influence the aging of low and medium- electrical power and instrumentation and control (I&C) cables and their insulation, such as temperature, radiation, moisture/humidity, vibration, chemical spray, mechanical stress, and the oxygen present in the surrounding gaseous environment (usually air). Exposure to these stressors over time can lead to degradation that, if not appropriately managed, could lead to insulation failure, which could prevent associated components from performing their intended safety function. Some examples of cable aging phenomena are shown in Figure 11 below (source: Sandia National Laboratories) [Error! Reference source not found.].

Operating experience has demonstrated failures of buried medium-voltage ac and low-voltage dc power cables due to insulation failure. NRC¢s Generic Letter (GL) 2007-01 indicates that low-voltage cables have failed in underground applications and that the cable failures were due to a variety of causes, including manufacturing defects, damage caused by shipping and installation, exposure to electrical transients, and abnormal environmental conditions during operation.

As a result, cable aging is a concern that currently faces the operators of existing reactors. The plant operators carry out periodic cable inspections using nondestructive examination techniques to measure degradation and determine when replacement is needed. Degradation of these cables is primarily caused by long-term exposure to high temperatures. Additionally, stretches of cables that have been buried underground are frequently exposed to groundwater. Wholesale replacement of cables would likely be a õshow stopperö for plant operation beyond 60 years because of the cost and difficulty in replacement.

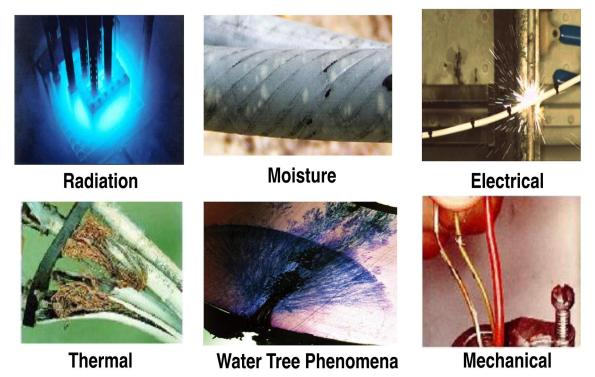


Figure 11: Key modes of degradation in low and medium voltage cabling [Error! Reference source not found.]

The two primary activities for cable aging research in LWRS are listed below along with key outcomes for each task.

- Mechanisms of cable degradation: provides understanding of role of material type (i.e., EPR, XLPO, etc.),, history, and environment on cable insulation degradation; understanding of accelerated testing limitations, support to partners in modeling activities, surveillance, and testing criteria.
- Techniques for NDE of cables: provides new technologies to monitor material and component performance

3.5.1 Mechanisms of Cable Insulation Aging and Degradation

The motivation for R&D in this area comes from the need to address the aging management of incontainment cables at nuclear reactors. With nearly 1000 km of power, control, instrumentation and other cables typically found in a nuclear reactor, it would be a significant undertaking to inspect all of the cables. Degradation of the cable jacket, electrical insulation, and other cable components are key issues for assessing the ability of the currently installed cables to operate safely and reliably for another 20 to 40 years beyond the initial operating life.

Currently, little or no data exist on long-term cable performance in nuclear power plants. In order to ensure reliable operation of sensors, controls, and monitoring systems, cable lifetimes and degradation

must be understood. This task will begin to estimate expected lifetime of medium and low voltage cabling that operate in a wetted environment, using laboratory testing and in-service components for evaluation. The first evaluation will provide a critical assessment of testing needs and proper roles for U.S. Department of Energy (DOE)-led research.

Mechanisms of cable degradation provide understanding of the role of material type, history, and the environment on cable insulation degradation; understanding of accelerated testing limitations; and support to partners in modeling activities, surveillance, and testing criteria. This task will provide experimental characterization of key forms of cable and cable insulation in a cooperative effort with NRC and EPRI. Tests will include evaluations of cable integrity following exposure to elevated temperature, humidity, and/or ionizing irradiation. This experimental data will be used to evaluate mechanisms of cable aging and determine the validity or limitations of accelerated aging protocols. The experimental data and mechanistic studies can be used to help identify key operational variables related to cable aging, optimize inspection and maintenance schedules to the most susceptible materials/locations, and, in the long-range, design tolerant materials.

Product: Assessment of accelerated testing techniques, high quality data and mechanistic understanding delivered via reports and technical papers, support for model and simulation activities

Lead Organization: SNL with support from PNL on mitigation strategies

Current Partners: EPRI (technical input), NRC (technical input, complementary research scope)

Project Milestones/Deliverables

- Complete report on testing progress for cable insulation aging and degradation, *on annual basis*
- Complete report detailing highest priority needs and concerns for future testing of cable insulation, *September 2010 COMPLETED*
- Initiate testing on key degradation issues for cabling and cable insulation, *November*, 2010 COMPLETED
- Initiate evaluation of possible mitigation techniques for cable insulation degradation, *March 2011 - COMPLETED*
- Acquire relevant plant cable insulation for additional testing, June 2012 COMPLETED
- Complete key analysis of key degradation modes of cable insulation, August 2014
- Initiate predictive modeling capability for cable degradation, *November 2014*
- Complete assessment of cable mitigation strategies, September 2015
- Begin benchmarking of cable degradation model, March 2016
- Deliver predictive model for cable degradation, *August 2017*
- Future milestones and specific tasks will be based on the results of the previous years testing, as well as ongoing, industry-led research.

Value of Key Milestones to Stakeholders: Completing research to identify and understand the degradation modes of cable insulation (2014) is an essential step to predicting the performance of cable insulation under extended service conditions. This data is clearly critical to develop and deliver a predictive model for cable insulation degradation (2017). Both will enable more

focused inspections, material replacements, and more informed regulations. The development of in-situ mitigation strategies (2015) may also allow for an alternative to cable replacement and would be of high value to industry by avoiding costly replacements.

3.5.2 Nondestructive Evaluation of Cable Insulation

The most important criteria for cable performance is its ability to withstand a design basis accident. With nearly 1000 km of power, control, instrumentation, and other cables typically found in an NPP, it would be a significant undertaking to inspect all of the cables. Degradation of the cable jacket, electrical insulation, and other cable components is a key issue that is likely to affect the ability of the currently installed cables to operate safely and reliably for another 20 to 40 years beyond the initial operating life. The development of one or more NDE techniques and models that could assist in determining the remaining life expectancy of cables or their current degradation state would be of significant interest. The ability to non-destructively determine material and electrical properties of cable jackets and insulation without disturbing the cables or connections is essential.

The objectives of this task include the development and validation of new NDE technologies for the monitoring of condition of cable insulation. This task will deliver an R&D plan in 2012 for sensor development to monitor reactor metal performance. An initial step in this R&D plan is to examine the key issues and available technologies. In future years, this research will include an assessment of key aging indicators; development of new and transformational NDE methods for cable insulation; and utilize the NDE signals and mechanistic knowledge from other areas of the LWRS program to provide predictions of remaining useful life. A key element underpinning these three thrusts will be harvesting of aged materials for validation.

Product: new monitoring techniques and tools, complementary data to support mechanistic studies

Lead Organization: PNNL

Current Partners: partnerships are being developed for this new task

Project Milestones/Deliverables

- Complete report on testing progress for cable insulation NDE, on annual basis
- Complete plan for development of cable insulation NDE technologies, *September 2012 COMPLETE*
- Complete assessment of cable insulation precursors to correlate with performance and NDE signals, *September 2015*
- Demonstrate prototype system for NDE of cable insulation in laboratory setting, *September 2016*
- Demonstrate field testing of prototype system for NDE of cable insulation, *March* 2017
- Deliver predictive capability for end of useful life for cable insulation, September 2019

Value of Key Milestones to Stakeholders: The development of NDE techniques (2015 and 2017) to permit in-situ monitoring of the cable insulation performance could be revolutionary and

allow for an assessment of cable insulation performance at specific locations of interest and more frequent intervals, a significant difference from todayø methodology. This would reduce uncertainty in safety margins and is clearly valuable to both industry and regulators.

3.6 Buried Piping

Maintaining the many miles of buried piping at a reactor is an area of concern when evaluating the feasibility of extended plant operations. While much of the buried piping is associated with either the secondary side of the plant or other non-safety-related cooling systems, some buried piping serves a direct safety function. Maintaining the integrity of the buried piping in these systems is necessary to ensure the systems can continue to perform their intended functions under extended plant service periods. Industry and regulators already are performing considerable work in this area. The LWRS program continues to evaluate this area for gaps and needs relative to extended service.

3.7 Mitigation Technologies

Mitigation technologies include weld repair, post-irradiation annealing, and water chemistry modifications. Welding is widely used for component repair. Weld-repair techniques must be resistant to long-term degradation mechanisms. Extended lifetimes and increased repair frequency welds must be resistant to corrosion, irradiation, and other forms of degradation. The purpose of this research area is to develop new welding techniques, weld analysis, and weld repair. A critical assessment of the most advanced methods and their viability for LWR repair weld applications is needed. Post-irradiation annealing may be a means of reducing irradiation-induced hardening in the RPV. Water chemistry modification is another mitigation technology that warrants evaluation.

The primary activities in LWRS supported mitigation technologies are listed below along with key outcomes for each task.

- Weld repair: provides understanding and model of He-effects under welding, validation of residual stress models currently under development; and deployment of advanced repair welding techniques.
- Thermal annealing: provides critical assessment of thermal annealing as a mitigation technology for RPV and core internal embrittlement and research to support deployment of thermal annealing technology
- Advanced replacement alloys: provides new alloys for use in LWR application that provide greater margins and performance; support to industry partners in their programs.

Each task is described in more detail in the sections to follow.

3.7.1 Advanced Weld Repair

Welding is extensively used in construction of nuclear reactor components and subsystems. The performance of weldments (including both weld metal and the adjacent heat affected zone) is critical to

the safe and efficient operation of the nuclear reactor. Weldments frequently are the most susceptible locations for corrosion, stress-corrosion, and mechanical failures. Weld repairs are a potential method for mitigating cracking or degradation instead of component replacement. With extended lifetimes and increased repair frequency, these welds must be resistant to corrosion, irradiation, and other forms of degradation. EPRIøs recent strategic plan for long-term nuclear reactor operation identifies two critical long-standing welding related technical challenges requiring further research and development.

Today, welding is widely used for repair, maintenance and upgrade of LWR components. These repair welds need to have improved resistance to SCC and to other long-term degradation. New and improved welding techniques (processes and techniques) are needed to avoid and/or reduce any deleterious effects associated with the traditional welding fabrication practices. There have been significant advances in welding technology; both process technology and knowledge of welding residual stress control, in the past decades and some are candidates for further development. Specifically, the following areas should be evaluated: (1) proactive weld residual stress control and mitigation techniques through welding process innovation and/or post-weld treatment; (2) welding technology to repair irradiated reactor internals to avoid helium induced cracking during welding repair; (3) improved weld metal development; and (4) new solid- state joining process such as friction stir welding and high-energy welding such as laser welding for microstructure and residual stress benefits. Development of new and improved welding technology for weld residual stress and microstructure control will require better understanding and predictive capability.

This task for developing and demonstrating advanced welding technology for repair applications is being performed collaboratively with EPRI (highlighted in Figure 12). Research includes mechanistic understanding of helium effects in weldments. This modeling task is supported by characterization of model alloys before and after irradiation and welding. This model can be used by stakeholders to further improve best practices for repair welding for both existing technology and advanced technology. In addition, this task will provide validation of residual stress models under development using advanced characterization techniques such as neutron scattering. Residual stress models also will improve best practices for weldments of reactors today and under extended service conditions. These tools could be expanded to include other industry practices such as peening. Finally, advanced welding techniques (such as friction-stir welding, laser welding, and hybrid techniques) will be developed and demonstrated on relevant materials (model and service alloys). Characterization of the weldments and qualification testing will be an essential step.

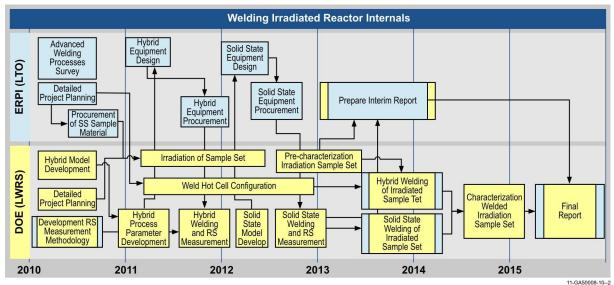


Figure 12. Process flow outline of cooperative research and development efforts between the Department of Energy and the Electric Power Research Institute.

Product: development of new welding techniques, high quality data on weld performance, mechanistic understanding of welding of irradiated materials, and model capability for residual stress management

Lead Organization: ORNL

Current Partners: EPRI (cost-sharing and technical input)

Project Milestones/Deliverables

- Complete report on testing and development progress for repair weldments on irradiated materials, *on annual basis*
- Initiate fabrication of material for irradiated weldment testing, *June 2011-COMPLETE*
- Initiate irradiation of test plates with tailored He concentrations for demonstration of weld technologies, *December 2012*
- Initiate characterization of irradiated test welds, June 2013.
- Demonstrate hybrid welding techniques on irradiated materials, August 2014
- Demonstrate initial solid-state welding on irradiated materials, March 2015
- Acquire field-relevant material for demonstration of advanced welding techniques on component, *November 2015*
- Complete characterization of repair-welds on irradiated materials, January 2016
- Complete field demonstration of weld-repair on component, March 2016
- Complete characterization of repair welds on field component, *September 2017*
- Complete transfer of weld-repair technique to industry, August 2018
- Future milestones and specific tasks will be based on the results of the previous years testing, as well as ongoing, industry-led research.

Value of Key Milestones to Stakeholders: Demonstration of advanced weldment techniques for irradiated materials (2015) is a key step in validating this mitigation strategy. Successful deployment (2018) may also allow for an alternative to core internal replacement and would be of high value to industry by avoiding costly replacements. Further, these technologies may also have utility in repair or component replacement applications in other locations within a power plant.

3.7.2 Advanced Replacement Alloys

Advanced replacement alloys provide new alloys for use in LWR applications that provide may provide greater margins and performance and support to industry partners in their programs. This task will explore and develop new alloys in collaboration with the EPRI Advanced Radiation-Resistant Materials Program. Specifically, the LWRS Program will participate in expert panel groups to develop a comprehensive R&D plan for these advanced alloys. Future work will include alloy development, alloy optimization, fabrication of new alloys, and evaluation of their performance under LWR-relevant conditions (e.g., mechanical testing, corrosion testing, and irradiation performance among others) and, ultimately, validation of these new alloys. Based on past experience in alloy development, an optimized alloy (composition and processing details) that has been demonstrated in relevant service conditions can be delivered to industry by 2020.

Product: development of new, advanced alloys for use in LWR applications and high quality data to support qualification

Lead Organization: ORNL

Current Partners: EPRI (cost sharing and partnership in Advanced Radiation Resistant Materials Effort) other partnerships are being developed for this task

Project Milestones/Deliverables

- Complete report on testing progress, on annual basis
- Complete down-selection and development plan in cooperation with EPRI, *February* 2013
- Initiate collaborative research with EPRI on advanced alloys, April 2013
- Future milestones and specific tasks will be assigned following release of EPRIøs Advanced Radiation Resistant Materials plan in early 2013.

Value of Key Milestones to Stakeholders: Completing the joint effort with EPRI on alloy down-select and development plan (2013) is an essential first step in this alloy development task. This plan will help identify future roles and responsibilities in this partnership with EPRI.

3.7.3 Thermal Annealing

Post-irradiation annealing is still an approach that is of international interest for mitigating embrittlement, especially given the potential doubling or more of neutron exposure to be experienced

with life extension to 80y. Thermal annealing of RPVs has been demonstrated 15 times around the world, but not in the United States at full reactor scale. The NRC has issued a regulatory guide on thermal annealing of RPVs, but the nuclear industry has apparently been reluctant to adopt the procedure for non-technical reasons. Given operation of some very radiation-sensitive RPVs to 80y, and considering the unknown factors discussed in this paper, it is likely that thermal annealing may be seriously considered in the future. Thus, there is a need for additional data on re-irradiation behavior of annealed RPV materials.

The thermal annealing task provides critical assessment of thermal annealing as a mitigation technology for RPV and core internal embrittlement and research to support deployment of thermal annealing technology. This task will build on other RPV tasks and extend the mechanistic understanding of irradiation effects on RPV steels to provide an alternative mitigation strategy. This task will provide experimental and theoretical support to resolving technical issues required to implement this strategy. Specifically, this task will provide experimental testing and analysis related to the effects of re-irradiation on annealed RPV materials. The same materials and test techniques used in other tasks will be applied here, extending the value of this work. Successful completion of this effort will provide the data and theoretical understanding to support implementation of this alternative mitigation technology.

Product: development of annealing techniques, high quality data to support use of thermal annealing including annealing and reirradiation data, mechanistic understanding of reirradiation effects, and model capability for annealing (coupled with RPV task in 3.3.1)

Lead Organization: ORNL

Current Partners:

Project Milestones/Deliverables

- Complete report on testing progress, on annual basis
- Complete assessment of post-irradiation annealing status, needs, and develop strategy plan for implementing post-irradiation annealing, *September 2011-COMPLETE*
- Initiate post-irradiation annealing testing and evaluations on existing RPV specimen sets, *March 2014*
- Initiate re-irradiation efforts on existing RPV specimen sets following annealing treatment, *April 2015*
- Perform demonstration of thermal annealing on RPV sections harvested from reactor, *April 2017*
- Complete re-irradiation on RPV sections following thermal annealing, September 2020
- Complete characterization of demonstration of RPV sections following annealing and reirradiation, *September 2023*
- Future milestones and specific tasks will be based on the results of the previous years testing, as well as ongoing, industry-led research.

Value of Key Milestones to Stakeholders: While a long-term effort, demonstration of annealing techniques and subsequent irradiation for RPV sections (2023) is a key step in validating this mitigation strategy. Successful deployment may also allow for recovery for

embrittlement in the RPV, which would be of high value to industry by avoiding costly replacements.

3.8 Integrated Industry Activities

Access to service materials from active or decommissioned nuclear reactors provides an invaluable access to materials for which there is limited operational data or experience to inform relicensing decisions and, in coordination with other materials tasks, an assessment of current degradation models to further develop the scientific basis for understanding and predicting long-term environmental degradation behavior. LWRS is currently engaged in two key activities that support multiple research tasks in the previous sections: Constellation Pilot Project and Zion Harvesting Project.

The Constellation Pilot Project is a joint venture between the LWRS Program, EPRI, and the Constellation Energy Nuclear Group. The project utilizes two of Constellation in nuclear stations, R. E. Ginna and Nine Mile Point 1, for research opportunities to support future licensing of nuclear power plants. Specific areas of joint research have included development of a concrete inspection guideline, installation of equipment for monitoring containment rebar and concrete strain, and additional analysis of RPV surveillance coupons. Opportunities for additional and continued collaboration will be explored in coming years. A document describing containment inspection guidelines for extended service will be developed and delivered collaboratively in 2013.

The Zion Harvesting Project, in cooperation with Zion Solutions, is coordinating the selective procurement of materials, structures, components, and other items of interest to the LWRS Program, ERPI, and NRC from the decommissioned Zion 1 and Zion 2 nuclear power plant, as well as possible access to perform limited, onsite testing of certain structures and components. Materials of high interest include low-voltage cabling, concrete core samples, and through-wall thickness sections of RPV. For example, acquisition of high value specimens from an actual RPV section (see figure 13) could potentially support numerous tasks within LWRS and in other materials aging and degradation programs around the country.

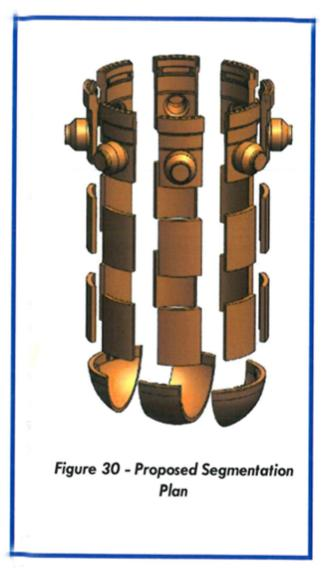


Figure 13: Cutting diagram of Zion RPV that may provide key samples for LWRS and other programs.

4. Research and development partnerships

Effective and efficient coordination will require contributions from many different institutions; including input from EPRIø parallel activities in the LTO Program strategic action plan and NRCø Life Beyond 60 activities. In addition to contributions from EPRI and NRC, participation from utilities and reactor vendors will be required. Given the breadth of the research needs and directions, all technical expertise and research facilities must be employed to establish the technical basis in this R&D area for extended operations of current reactor fleet.

The activities and results of other research efforts in the past and present must be considered on a continuous basis. Collaborations with other research efforts may provide a significant increase in cost sharing of research and may speed up research for both partners. This approach also reduces unnecessary overlap and duplicate work. Many possible avenues for collaboration exist, including the following:

- **EPRI:** Considerable research efforts on a broad spectrum of nuclear reactor materials issues that are currently under way provide a solid foundation of data, experiences, and knowledge. R&D cooperation on selected materials R&D activities is reflected in the LWRS Program/LTO Program Joint R&D Plan.
 - **Current collaborations:** IASCC, Environmentally Assisted Fatigue, Concrete Degradation, Cable Aging and Degradation, Advanced Replacement Alloys, Advanced Repair Welding, NDE technologies
 - Additional potential collaborations: Crack Initiation in Ni-base alloys, swelling and high fluence phase transformations
- NRC: Broad research efforts of NRC should be considered carefully during task selection and implementation. In addition, cooperative efforts through the conduct of the Extended Proactive Materials Degradation Assessment and the formation of an Extended Service Materials Working Group will provide a valuable resource for additional and diverse input.
 - Current collaborations: EMDA, Concrete Degradation, Cable Aging and Degradation
 - Additional potential collaborations: Crack Initiation in Ni-base alloys, high fluence effects on RPV steels, material variability and attenuation effects
- **Boiling Water Reactor and Pressurized Water Reactor Owners Groups:** These groups provide a forum for understanding key materials degradation issues for each type of reactor.
 - Current collaborations: None
 - Additional potential collaborations: IASCC, Environmentally Assisted Fatigue, Concrete Degradation, Cable Aging and Degradation, Crack Initiation in Ni-base alloys, swelling and high fluence phase transformations
- **Materials Aging Institute:** The Materials Aging Institute is dedicated to understanding and modeling materials degradation; a specific example might be the issue of environmental-assisted cracking. The collaborative interface with Materials Aging Institute is coordinated through EPRI, which is a member of the Materials Aging Institute.
 - Current collaborations: Concrete Degradation

- Additional potential collaborations: Cable Aging and Degradation, Crack Initiation in Ni-base alloys, swelling and high fluence phase transformations
- **Programs in other industries and sectors:** Research in other fields may be applicable in the LWRS Program; for example, efforts in other fields such as the Advanced Cement-Based Materials Program may provide a valuable starting point for developing a database on concrete performance for structures.
- **Nuclear facilities:** Examining materials from nuclear facilities provides a unique opportunity to evaluate degradation modes in relevant service materials. For example, the primary focus of the Constellation Pilot Project program centers on the material aging effects (Figure 14). This is a significant program commitment. However, degradation of concrete, buried piping, and cabling are not unique to nuclear reactors; other nuclear facilities (such as hot cells and reprocessing facilities) may be a key resource for understanding long-term aging of these materials and systems.
- Other nuclear materials programs: In addition, research within fast reactor and fusion reactor programs may provide key insights into high-fluence effects on materials because the mechanisms and models of degradation for fast reactor applications can be modified and provide a starting and proven framework for degradation issues in this effort. This research element includes (1) international collaboration to conduct coordinated research with international institutions (such as Materials Aging Institute) to provide more collaboration and cost sharing, (2) coordinated irradiation experiments to provide a single integrated effort for irradiation experiments, (3) advanced characterization tools to increase materials testing capability, improve quality, and develop new methods for materials testing, and (4) additional research tasks based on results and assessments of current research activities.

Constellation Pilot Project Activity	LWRS Tasks Supported
Ginna Baffle Bolts	Irradiated-assisted stress corrosion cracking, swelling, phase transformations, and repair welding
Ginna RPV Samples	Reactor pressure vessel embrittlement, thermal annealing, and representative materials
Nine Mile Point Unit 1 RPV Samples	Reactor pressure vessel embrittlement, thermal annealing, and representative materials
Nine Mile Point Unit 1 Top Guide Samples	Irradiated-assisted stress corrosion cracking and repair welding
Concrete Monitoring	Concrete degradation
	11-GA50008-10-

Figure 14. Pilot project activities and related research and development tasks in the MAaD Pathway.

Participation and collaboration with all of these partners may yield new opportunities for collaboration. Cost sharing is being pursued for each task. Cost sharing can take many forms, including direct sharing of expenses, shared materials (or rescued specimens), coordinated plans, and complementary testing.

5. Research and Development Products and Deliverables

As described above in Section 1, the Light Water Reactor Sustainability (LWRS) Program is designed to support the long-term operation (LTO) of existing domestic nuclear power generation with targeted collaborative research programs into areas beyond current short-term optimization opportunities. Understanding the complex and varied materials aging and degradation in the different reactor systems and components will be an essential part of informing extended service decisions. The MAaD Pathway with delivering that understanding of materials aging and degradation, for providing means to detect degradation and for new techniques for overcoming degradation for key components and systems.

As described above in Section 1, the outcomes of the diverse research topics within the LWRS MAaD Pathway can be organized into five broad categories:

- *Measurements of degradation:* High-resolution measurements of degradation in all components and materials are essential to assess the extent of degradation under extended service conditions, support development of mechanistic understanding, and validate predictive models. High quality data are of value to regulatory and industry interests in addition to academia.
- *Mechanisms of degradation*: Basic research to understand the underlying mechanisms of selected degradation modes can lead to better prediction and mitigation. For example, research on IASCC and PWSCC would be very beneficial for extended lifetimes and could build on other existing programs within EPRI and NRC. Other forms of degradation such as swelling and embrittlement are better understood and mechanistic studies are not needed.
- *Modeling and simulation*: Improved modeling and simulation efforts have great potential in reducing the experimental burden for life extension studies. These methods can help interpolate and extrapolate data trends for extended life. Simulations predicting phase transformations, radiation embrittlement, and swelling over component lifetimes would be extremely beneficial to licensing and regulation in extended service.
- Monitoring: While understanding and predicting failures are extremely valuable tools for the
 management of reactor components, these tools must be supplements to active monitoring.
 Improved monitoring techniques will help characterize degradation of core components. For
 example, improved crack detection techniques will be invaluable. New nondestructive
 examination techniques may also permit new means of monitoring pressure vessel embrittlement
 or swelling of core internals.
- *Mitigation strategies*: While some forms of degradation have been well-researched, there are few options in mitigating their effects. Techniques such as post-irradiation annealing have been demonstrated to be very effective in reducing hardening of entire pressure vessels. Annealing may be effective in mitigating IASCC, based on initial studies. Water chemistry techniques such as NobelChem have been very effective in reducing some corrosion problems. Additional research in these areas may provide other alternatives to component replacement.

Every research task described in Section 3 delivers results in at least one of these categories. The outcomes and deliverables are detailed for each research task in Table 1 below.

Table 1: Comparison of MAaD deliverables

Task Name	Meas.	Mech.	Model	Monit	Mitigation
Project Management	NA	NA	NA	NA	NA
Assessment and Integration (EMDA)	NA	NA	NA	NA	NA
High Fluence Effects on RPV					
Material Variability and Attenuation					
NDE of RPV					
IASCC					
High Fluence IASCC					
High Fluence Phase Transformations					
High Fluence Swelling					
Crack Initiation In Ni-base Alloys					
NDE and Crack Detection					
Environmental Fatigue					
NDE of Fatigue					
Cast Stainless Steels					
Concrete					
NDE of Concrete					
Cable Degradation					
NDE of Cable Degradation					
Advanced Weld Repair					
Advanced Replacement Alloys					
Thermal Annealing					
Constellation					
Zion					

As noted above, the strategic goals of the MAaD Pathway are to develop the scientific basis for understanding and predicting long-term environmental degradation behavior of materials in nuclear power plants and to provide data and methods to assess performance of SSCs essential to safe and sustained nuclear power plant operations. This information must be provided in a timely manner in order to support licensing decisions within the next 5-7 years. Near-term research is focused primarily on providing mechanistic understanding, predictive capabilities, and high-quality data. Longer-term research will focus on alternative technologies to overcome or mitigate degradation. The implementation schedule shown in Figure 15 below is structured to support a number of high-level milestones. The value and impact of each of these milestones was described in detail in Section 3

2013: During 2013, key milestones will be met in the EMDA task as well as two other detailed R/D plans which will be used for planning and building partnerships. Key milestones in 2013 will include:

- Complete gap analysis of materials degradation modes and deliver final EMDA product
- Complete detailed experimental plan, timeline, and assessment of irradiation needs for high-fluence IASCC testing
- Complete validation of data contained in the concrete performance database and place database in public domain
- Complete down-selection and alloy development plan in cooperation with EPRI

<u>2014</u>: During 2014, significant milestones will be met in mechanistic understanding and model development for multiple material systems and components._Key milestones in 2014 will include:

- Complete acquisition of experimental data on commercial and model RPV alloys
- Complete mechanistic testing for IASCC research
- Complete basic model development for phase transformations in LWR components
- Complete model development for swelling in LWR components
- Complete Phase 1 mechanistic testing for SCC research
- Complete base model development for environmentally-assisted fatigue in LWR components
- Complete key analysis of key degradation modes of cable insulation

<u>2015:</u> During 2015, significant milestones will be met in mechanistic understanding and several mitigation strategies._Key milestones in 2015 will include:

- Provide validated model for transition temperature shifts in RPV steels
- Complete assessment of cable mitigation strategies
- Complete assessment of cable insulation precursors to correlate with performance and NDE signals
- Demonstrate initial solid-state welding on irradiated materials

<u>2016</u>. During 2016, mechanistic understanding, key modeling milestones, and prototypes for NDE will be delivered._Key milestones in 2016 will include:

- Complete analysis of hardening and embrittlement through the RPV thickness for the Zion RPV sections
- Deliver predictive capability for swelling in LWR components
- Complete analysis of cast stainless steel specimens harvested from service conditions
- Complete prototype proof-of-concept system for NDE of concrete sections

<u>2017</u>: During 2017, there are numerous milestones for mechanistic understanding and model development for multiple material systems and components. In addition NDE sensors will meet critical milestones._Key milestones in 2017 will include:

- Deliver experimentally validated, physically-based thermodynamic and kinetic model of precipitate phase stability and formation in Alloy 316 under anticipated extended lifetime operation of LWRs
- Deliver predictive model capability for Ni-base alloy SCC susceptibility
- Complete capability demonstrations for crack precursor detection on prototypic materials
- Complete experimental validation and deliver model for environmentally-assisted fatigue in LWR components
- Demonstrate key prototypes of fatigue damage NDE sensors in field test
- Complete analysis and simulations on aging of cast stainless steel components and deliver predictive capability for cast stainless steel components under extended service conditions
- Deliver predictive model for cable degradation
- Demonstrate field testing of prototype system for NDE of cable insulation

<u>2018-2023</u>: Longer-term R/D is expected to deliver key results in the 5-10 year window. Highlights will include delivery and deployment of NDE sensors, predictive modeling tools, and mitigations strategies.

- Demonstrate and deploy new or improved NDE technologies for RPV components
- Deliver predictive model capability for IASCC susceptibility
- Complete demonstration of the technical basis and feasibility for use of crack precursor detection NDE, diagnostics, and prognostics for LWR long-term operation (60 to 80 years)
- Complete validation of fatigue damage NDE sensors

- Complete concrete and civil infrastructure toolbox development with EPRI and MAI partners
- Complete prototype of concrete NDE system
- Complete transfer of weld-repair technique to industry
- Complete characterization of demonstration of RPV sections following annealing and reirradiation

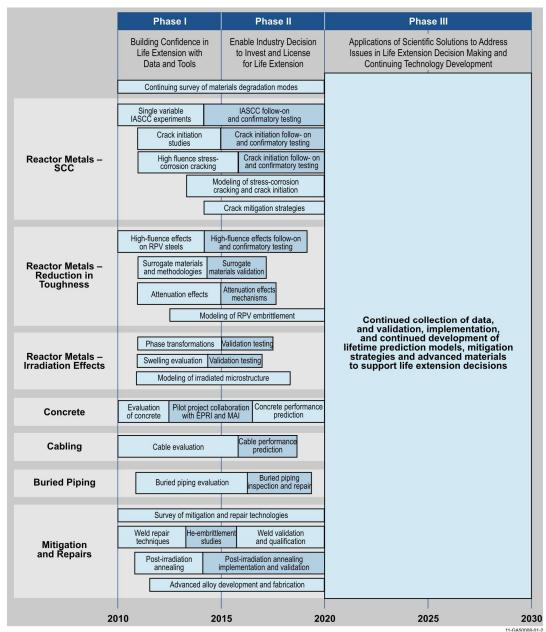


Figure 15. MAaD Pathway implementation schedule.

6. **REFERENCES**

1. R. Staehle, private communication, 2009.

2. Expert Panel Report on Proactive Materials Degradation Analysis, NUREG/CR-6923, 2008.

3. EPRI Materials Degradation Matrix, Revision 2, EPRI Doc 1020987, 2010

4. Pressurized Water Reactor Issue Management Tablesô Revision 2, EPRI Doc 1021024, 2010

5. Boiling Water Reactor Issue Management Tables-Revision 2, EPRI Doc 1020995, 2010

6. A. Jennsen, private communication, 2011.

7. Light Water Reactor Sustainability Program, Integrated Program Plan, INL/ECT-11-23452, 2012.

8. R. K. Nanstad, M. K. Miller, and W. D. Lewis, õResults of Examinations of Surveillance Specimens from Commercial Reactors,ö ORNL/TM-2012/447, 2012

9. G.S. Was, Y. Ashida, K. Stephenson, and P. Andresen, õIdentifying Mechanisms and Mitigation Strategies for Irradiation Assisted Stress Corrosion Cracking of Austenitic Steels in LWR Core Components,ö University of Michigan Semi-annual report, August 2012.

10. M. Gussev, L. Tan, and J Busby, õAnalysis of irradiation-induced phase transformations under LWR relevant conditions,ö ORNL/LTR-2012/436, 2012

11. M. J. Olszta, D. K. Schreiber, L. E. Thomas, M. B. Toloczko and S. M. Bruemmer, õGRAIN BOUNDARY ATTACK OF ALLOY 600 IN PWR PRIMARY WATER ENVIRONMENTS,ö PNNL Report, 2012

12. S. Mohanty, S. Majumdar, and K. Natesan, õAssessment of Environmentally-Assisted Fatigue for LWR Extended Service Conditions,ö ANL/LWRS/12/48, 2012.

13. G. White, private communication, 2011

ORNL/TM-2010/346

INTERNAL DISTRIBUTION

1.	J. T. Busby	2.	T. Rosseel
3.	D. Williams	4.	R. Nanstad

EXTERNAL DISTRIBUTION

- 5. K. McCarthy, Idaho National Laboratory, P.O. Box 1625, Idaho Falls, ID 83415-3860,
- 6. C. Barnard, Idaho National Laboratory, P.O. Box 1625, Idaho Falls, ID 83415-3860,
- 7. R. Reister, GTN Bldg, 1000 Independence Ave, S.W. Washington, DC 20585,