OLED Manufacturing and Integration Challenges

Jeff Spindler, OLEDWorks

2020 DOE SSL R&D Workshop, San Diego CA January 28-30, 2020



Complementary Solid-State Light Sources

LED: Extremely intense point source of light

Most efficient at cooler CCTs

OLED: Naturally diffuse area light source

Most efficient at warmer CCTs

- Fundamentally different by nature
- Greatest energy efficiency and human benefits realized when used in a complementary manner: "Lighting application efficiency"

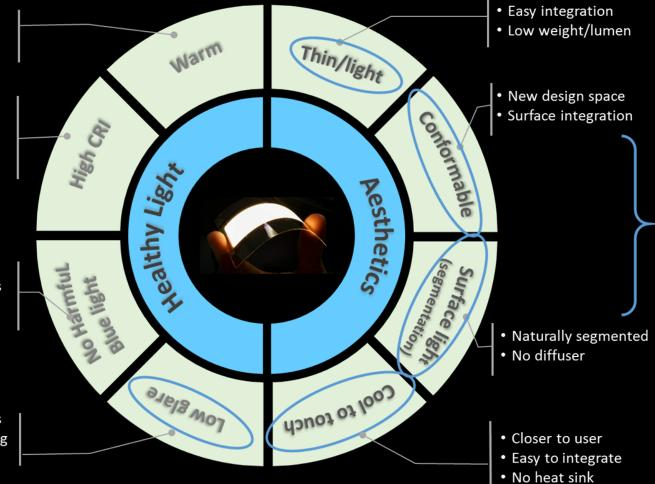


OLED Benefits


- Warm with high efficacy
- Naturally like sunlight without compromising efficacy

- Better for your eyes
- No impact on sleep


- Better for your eyes
- Comfortable lighting

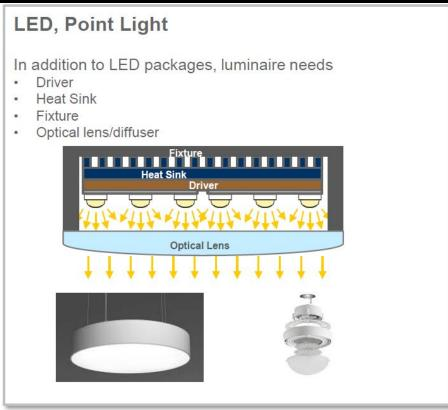


Lighting panels or tiles that are thin, lightweight, cool to the touch, both rigid and bendable forms



Luminaire Integration





- Simpler integration for OLEDs
- Hybrid LED+OLED fixtures can be very efficient, beautiful, and cost-effective
- Integrated fixture cost is similar even with higher initial cost of OLED panels





Efficacy

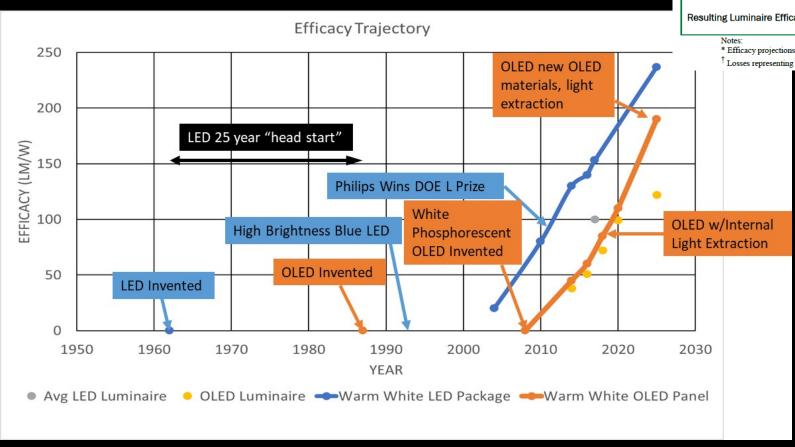


Table 3.8 Breakdown of warm-white OLED luminaire efficiency with historical and targeted performance projections.

Metric	2019	2022	2025	2035
Panel Efficacy¹ (Im/W)	85	120	155	180
Optical Efficiency of Luminaire	100%	100%	90%†	90%†
Efficiency of Driver	88%	90%	92%	95%
Total Efficiency from Device to Luminaire	88%	90%	81%	86%
Resulting Luminaire Efficacy* (Im/W)	72	108	128	154

^{*} Efficacy projections assume CRI >90, CCT 3000 K

2019 DOE SSL R&D Opportunities

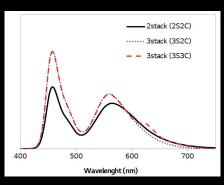
[†] Losses representing possible use of beam shaping optics

Manufacturing

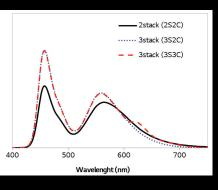
- LEDs manufactured using <u>semiconductor IC</u> processing techniques
 - 2"-6" Wafer level processing
 - MOCVD is key process
 - Dicing into individual chips or dies
 - Packaging single chips or multi-chip modules (MCM, COB, etc)
- OLEDs manufactured using <u>flat panel display</u> processing techniques
 - Gen2 (370x470mm) to Gen5 (1100x1300mm) glass substrate processing
 - Organic deposition (VTE) is key process
 - Singulation into individual panels
 - Backend finishing EEL, electrical connection

Multi-Stack White OLEDs

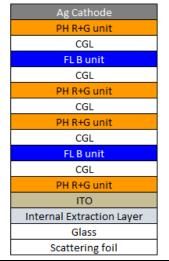
- Makes higher brightness and long lifetime possible
- Up to 6-stack OLEDs with 40+ organic layers

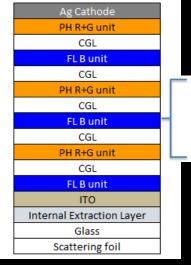



LG Display uses 3-stack white OLED for OLED TV (IDW 2018)



Warm white (3000K) **Neutral white (4000K)**







Each 'unit' or stack consists of multiple layers

ETL

HBL EML

EBL

HTL

3000K Warm White (ww)	Standard Brightness (3000 cd/m²) 100 lumens			High Brightness (8300 cd/m²) 300 lumens		
Metric	B1	B2	В3	B1	B2	В3
Efficacy (Im/W)	46	63	85	42	57	75
CRI	80	90	90	80	90	90
R9	0	70	55	0	70	55
LT70 (kh)	50	75	100	10	15	30

3000K Warm	Standard Brightness (3000 cd/m²)			High Brightness (8300 cd/m²)		
White (ww)	100 lumens		300 lumens			
Metric	B1	B2	В3	B1	B2	В3
Efficacy (Im/W)	46	63	85	42	57	75
CRI	80	90	90	80	90	90
R9	0	70	55	0	70	55
LT70 (kh)	50	75	100	10	15	30

—B3 ww

—В3 nw

Wavelength (nm)

EIL/Cathode (AI)

Blue EML

HTL

P-CGL

N-CGL

Yellow-Green EMI

Red EML HTL

> P-CGL N-CGL

> > ETL

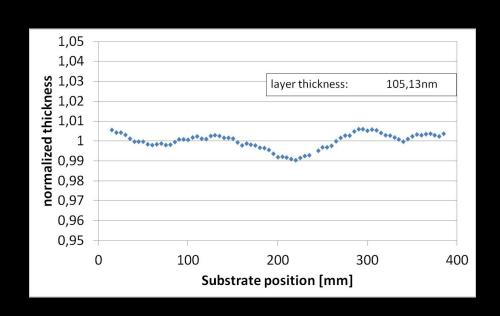
Blue EML

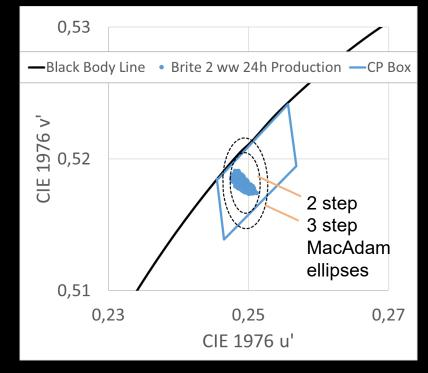
HTL

Anode/HIL

OLED Manufacturing

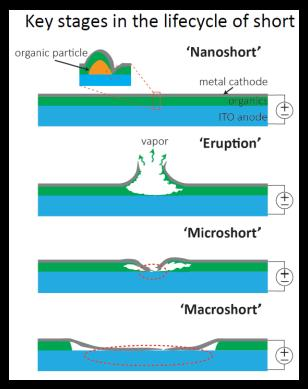
- Precise control of organic layer thickness (+/- 1%) required to maintain color and product quality
- Maintain constant deposition rates for 40+ sources over time, within batch and run-to-run





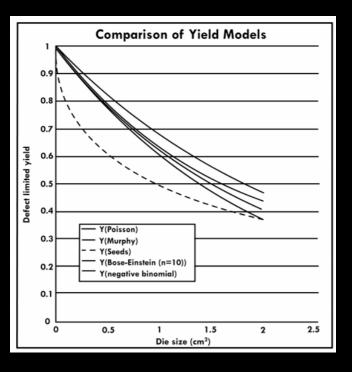
OLED Yield Considerations

- Large area device > 100cm² which is susceptible to particle defects and electrical leakage/shorts
- Need short tolerant structures and techniques for high yield
 - Smooth surfaces <5-10nm RMS, no abrupt changes in height
 - Thicker organic stacks
 - Routine cleaning of OLED deposition chamber, masks, etc.
 - Electrical short reduction techniques
 - Fuse-like layers, thin dielectric layers

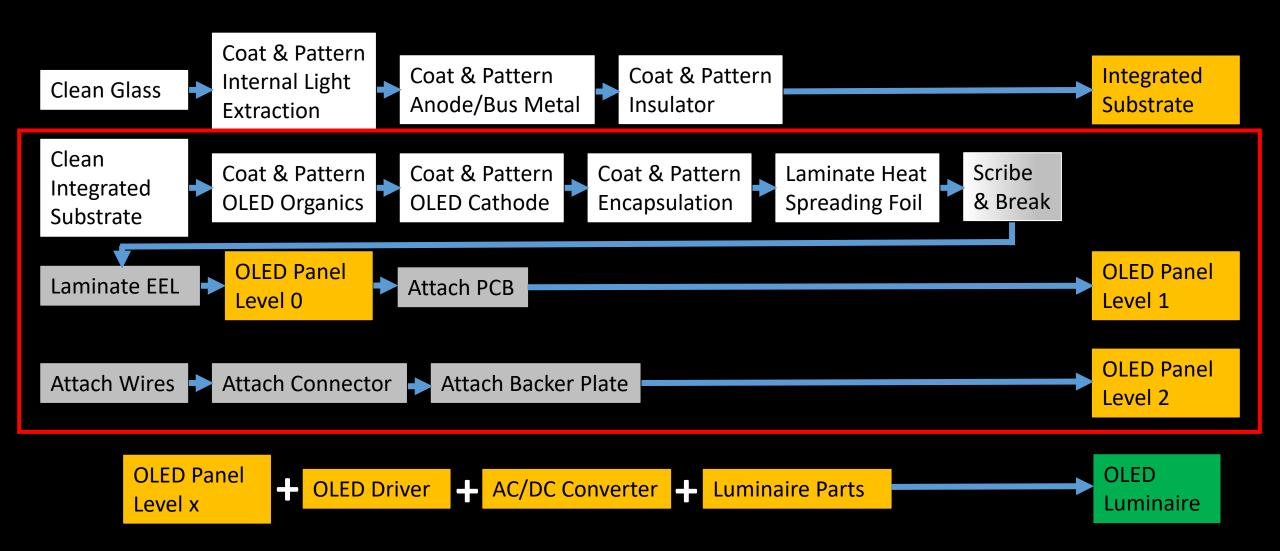


PSU DOE Project "Nature of Catastrophic Shorts in OLED Lighting", N. Giebink et al

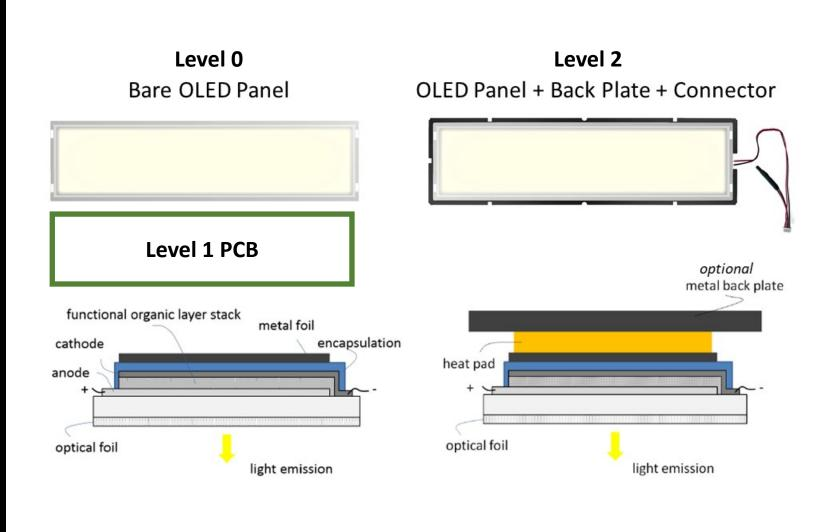
Yield models for semiconductor ICs predict OLED yield should be ZERO




OLED Process Flow



OLED Panel Integration




OLED Panel + Driver + Housing



OLED Panel Integration - Automotive





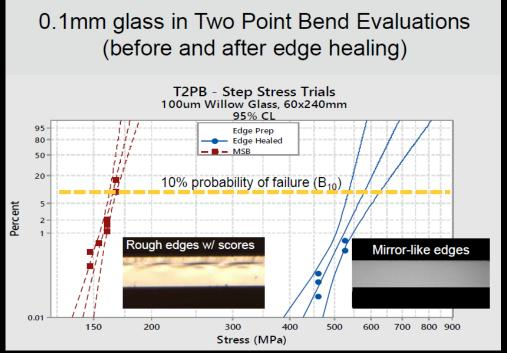


- Automotive panels include metallization on the substrate and flexible printed circuit (FPC)
- FPC connects to PCB containing driving electronics
- Control of individual lit segments, like a display
- Mirror-like 'chrome' finish no light extraction films



Bendable OLED Manufacturing







Bendable OLED Panel Integration



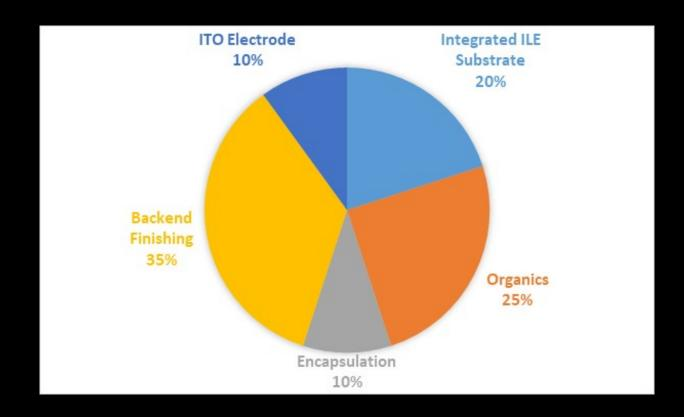








Current BOM Breakdown



Cost Reduction Needs

- Integrated Substrates
 - Higher throughput manufacturing for ILE, anode, insulator
 - Additive manufacturing printing, etc.
 - ITO alternate
 - Vertical Integration with panel manufacturer (reduce substrate shipping costs)
- OLED Deposition
 - Higher throughput to reduce TACT
 - Thermally stable organic materials
 - VTE alternate? OVPD, OVJP, solution coating/printing, etc.
 - Better organic material utilization
 - Maskless patterning/deposition
- Encapsulation
 - All inorganic? Must be low capital and high throughput
 - PECVD alternate
 - Lamination type
- Backend Finishing
 - Eliminate EEL (external extraction film)
 - Lower cost electrical connection
 - Full automation

- Need lower capital cost options for all areas
- Need to consider R2R or R2S manufacturing for the future

Future Trends

- Higher brightness / more lumens per panel
 - Automotive functions may require > 20,000 cd/m² (deep red)
 - Horticulture white or tuned spectrum
 - General lighting commercial, outdoor, warehouse, etc. reduce cost per lumen further
- Larger size OLED panels up to 1,000 cm² (0.1m²)
 - General lighting, machine vision
- Spectral tuning for health, productivity, comfort

R&D needs:

- Better extraction efficiency get the light out
- Light extraction that maintains mirror finish (no haze)
- Multi-stack OLEDs improved CGLs, lower voltage per stack
- Improved blue emitters
- More conductive TCOs ~ 1 ohm/sq
- Heat management, thermal tolerance
- Yield management strategies, defect tolerance