



2017 Project Peer Review WBS# 2.5.1.101 Analytical Development and Support

Technology Area Session: Biochemical Conversion Principal Investigator: Ed Wolfrum March 8, 2017

This presentation does not contain any proprietary, confidential, or otherwise restricted information

NREL is a national laboratory of the U.S. Department of Energy, Office of Energy Efficiency and Renewable Energy, operated by the Alliance for Sustainable Energy, LLC.

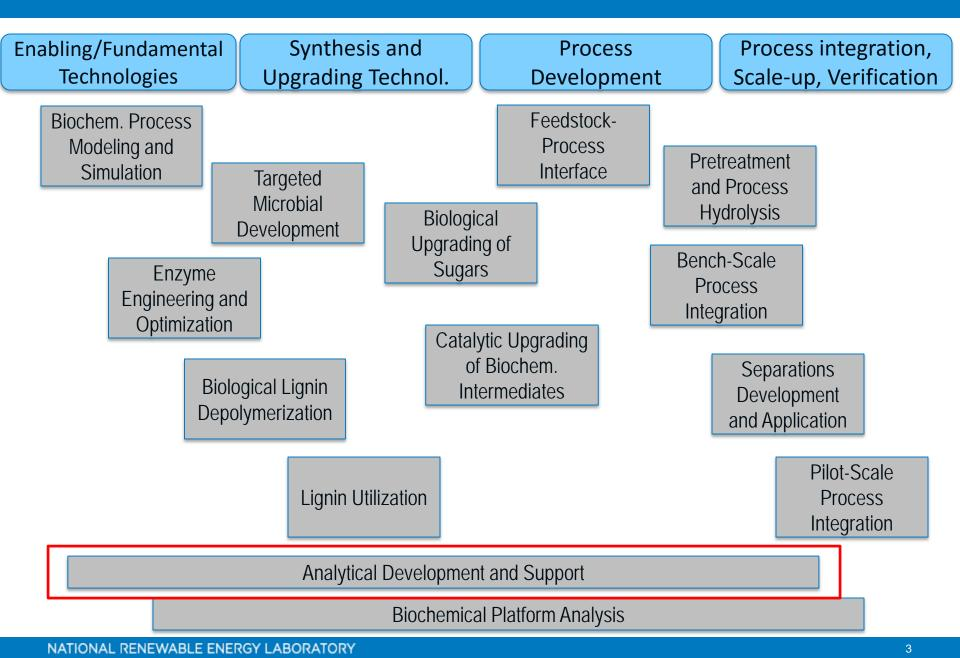
Goal Statement

Goal: The ADS Project supports and enables biofuel and bioproducts R&D by ensuring <u>high</u> <u>quality analytical data</u> and advancement of the tools available to the wider community through <u>method development</u> and <u>globally adopted</u> <u>procedures</u>

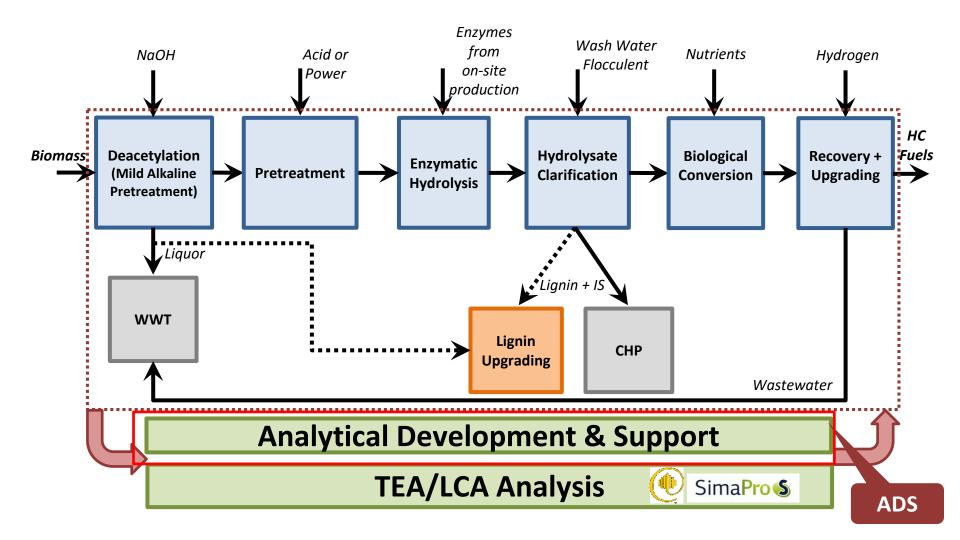


Highlight	Outcome	Relevance				
 Development of tools that enable industry and R&D 	 Published and adopted procedures 	 Broad community enablement with validated accepted methods to measure and analyze data 				
 Providing reliable actionable data 	 Measurement and evaluation of new technologies and processes 	 Advances in technology from cross team collaboration and data- technology assessments 				

Role in the Overall Platform



Role in the Overall Process



Quad Chart Overview

Timeline

- Project start date FY16
- Project end date FY18
- Percent complete 50%

Barriers

Bt-B. Biomass Variability Develop methods to assess variability **Bt-C. Biomass Recalcitrance** Measure reactivity and intermediates **Bt-D. Pretreatment Processing** Track mass balance and constituents **Partners** Analytical chemistry work and rapid prediction models facilitated partnerships with: INL Shell Toyota **Grain Millers** LONG LIST

Budget

	Total Costs FY12 –14	FY15 Costs	FY16 Costs	Total Planned Funding (FY17-18)
DOE Funds	\$ 4.2 M*	\$1.2M	\$1 .2M	\$2.4M

* This project was part of former BPI Task

NATIONAL RENEWABLE ENERGY LABORATORY

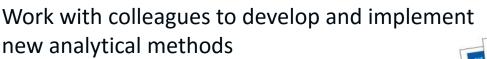
External Collaborators for previous slide

Abengoa	Dupont	Leaf Resources	Toyota
ASTM	Earth Energy	KST	UIUC
International	EcoPetrol	KiOR	UT-Austin
Ciris Energy	EdenIQ	Metabolix	Virent
Chromatin	Environmental	Nexsteppe	Waste Empowered
Cobalt	Protection Agency	Petrobras	WSU
Cornell	GrainMillers	Purdue	ZeaChem
CSU	Kellogg	Shell	
DONG Energy			
INTERNATIONAL Standards Worldwide			PURDUE NIVERSITY TOYOTA



Project Overview





Sample Coordination and QC

More than 14,600 platform analyses

Laboratory Support

Maintain four analytical laboratories Maintain existing instrumentation and identify and validate new instruments





Relationships

Cultivate relationships with industry, academia, and other laboratories Maintain NIR calibration models for licensing to partners



Determination of Molecular Weight Distribution of Lignin in Biomass Laboratory Analytical Procedure (LAP) Issue Date: September, 2015

ulter, N. Cleveland, R. Katahira, and

INREL

Approach

Analytical Development and Support (ADS) Project

Approach – Management

We conduct relevant <u>research across the conversion value chain</u> and work jointly with other projects across the platform to provide quality data to evaluate and <u>meet all technical goals</u>

Task 1: Analytical Development

Perform cross cutting research to enable technologies by providing high quality data, and recommend and develop methods

Task 2: Analytical Support

Ensure consistent data, provide functional labs, and handle sample management

Scientists

- Communicate and coordinate with PIs from program tasks
- Anticipate analytical needs based on work plans
- Recommend new methods for development
- Carry out milestones and publish work
- **Research technicians**
- Produce consistent quality data
- Maintain laboratory equipment
- Cross train on methods to have staff available to all projects



Approach – Technical

We focus on the evolving needs of our colleague's research, always a moving target. We are responsive to new analytical needs across multiple projects.

Critical Success Factors

- Provide quality data in a timely manner to allow research to proceed
- Ensure data is reliable and actionable
- Provide methods to the broad biomass conversion research, development, and commercialization community
- Go/no-go decision provides all analytical methods necessary for reliable data analysis for advanced biofuels/bioproducts processes

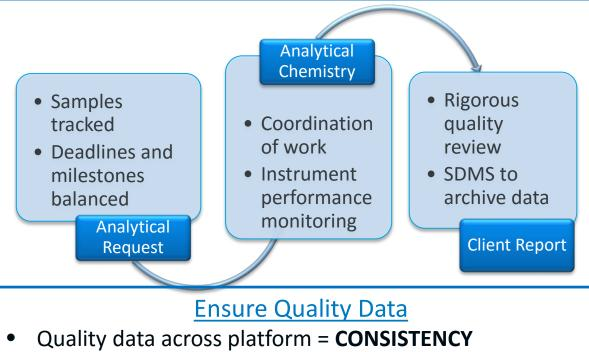
Challenges

- Keeping abreast of changing program needs
- Developing robust methods quickly
- Managing analysis for multiple platform projects
- Maintaining four laboratories and a large number of analytical instruments



Approach – Sample Management & Data Handling

Organization of thousands of samples to ensure that <u>highest quality data is</u> provided on time to projects to make decisions and meet deadlines



- QA/QC on ALL data
- High data quality maintains NREL's reputation as a leader in biofuel conversion
- Satisfied clients and successful projects
- No wasted research time
- No missed deadlines

FY16 Samples **Procedures** Acids 4400 HPLC 2000 NIR 2000 1250 Protein FAME 900 Intermediate solids 750 AFDW 550 550 Liquor FIS 400 300 Extractions **Feedstock Solids** 300 Millina 300 **ASE/APL** Pretreatment 200 Starch 200 **Total Solids** 200 Ashing 150 Washing 100 **Enzymatic Hydrolysis** 50 Gravimetric 15 Neutralization Capacity 5 TOTAL 14.600 74 tasks > 60,000 discrete analyses

Technical Accomplishments (TA)

Analytical Development and Support (ADS) Project

TA – Extending NIR Models to Predict Reactivity

- Feedstock characterization and the identification of superior feedstock candidates is a primary step in these goals.
- NREL developed a laboratory-scale pretreatment and enzymatic hydrolysis (PT/EH) assay to screen feedstock samples (FPI Project, FY14-15)
- We developed a NIR calibration model based on this assay to predict the PT/EH results from spectral data
- Predicts <u>composition</u> & <u>sugar release and yield</u>
- Contains over 200 samples, including corn stover, switchgrass, sorghum, miscanthus, and perennial cool season grasses





Using the Model

- Used to predict over 3000 samples from *Regional Feedstock Partnership (RFP)* Studies data transferred to INL Biomass
 Feedstock Library saved 1000s of hours of wet chemistry time
- Also used for rapid screening of samples for multiple internal & external clients

"Rapid analysis of composition and reactivity in cellulosic biomass feedstocks with near-infrared spectroscopy", Payne et al, Biotechnology for Biofuels, 8, 43 (2015).

TA – Improving Analysis for Industry, New Processes, and Speed

Non-structural carbohydrates and starch

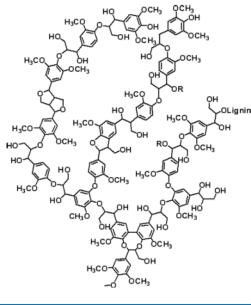
- Generation 1.5 biofuels and RIN credits require differentiation of carbohydrates
- <u>Developing standardized methods for community use</u>

Lignin

- Lignin utilization is critical to overall process economics, but characterization is still problematic
- Developing new methods required for alkaline pretreated samples








TA – Improving Analysis for Industry, New Processes, and Speed

High Throughput

- 3X increase in analytical hydrolysis throughput
- New lignin measurements 8 times faster
- Increased throughput extractions
 Investing in new analytical technology
- LCMS (Q-ToF) for identification of compounds (lignin, lipids, carbohydrates) based on molecular structure
- IC-PAD for improved carbohydrate measurement



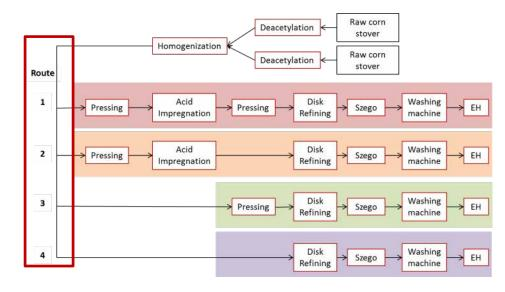




TA – Carbohydrate Tracking across DMR to Enable Process Evaluation

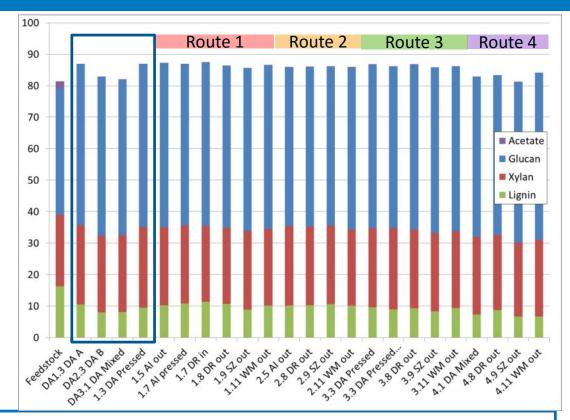
DMR (deacetylation and mechanical refining) DDMR (deacetylation, dilute acid impregnation, MR)

- Previous results indicated an increase in carbohydrate content after the deacetylation step in mechanical refining, which is contrary to our understanding of how DMR functions
- Hypothesis- the only change in the chemical composition of feedstock should take place at the deacetylation step
- This work was critical to interpreting and understanding the results of the process teams
- This project is an excellent example of close collaboration between analytical and process development tasks to design and execute experiments



TA – Carbohydrate tracking across DMR to Enable Process Evaluation

- We saw no practical differences in carbohydrate content across mechanical refining
- Materials were very difficult to sample representatively
- Lignin and acetate measurements under these conditions were problematic – working on this in FY17



This work demonstrates a collaboration between analytical and process development teams to deconvolute processes and data.

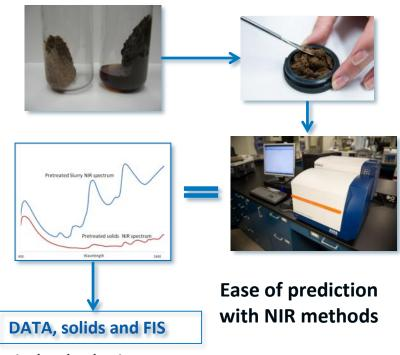
Additionally, work done in the pilot plant is very different than work done on the bench; the pilot plant is more representative of industrial environments.

TA – Developed Improved Fraction Insoluble Solids (FIS) Method for Throughput and At-line Capability

FIS is the major analytical contributor in <u>process uncertainty</u> for cellulose enzymatic hydrolysis. Traditional methods are not sufficient, so we improved them in several ways.

Improved benchtop methods

- Building on previous work on this project
- 6x throughput with increased precision
- Optimized methods based on sample type **New NIR method**
- Whole slurry used, no separation hassle
- Multiple data from one scan
 - FIS
 - Solids composition
- Fast and inexpensive
- No waiting for traditional analysis to begin enzymatic hydrolysis
- Relevant to bench and process scale experiments
- Manuscript in preparation



NATIONAL RENEWABLE ENERGY LABORATORY

[&]quot;Improved methods for the determination of drying conditions and fraction insoluble solids (FIS) in biomass pretreatment slurry", Sluiter et al, *Biomass and Bioenergy*, 91 (2016).

Relevance

Analytical Development and Support (ADS) Project

Goal: The ADS Project supports and enables biofuel and bioproducts R&D by ensuring <u>high quality analytical data</u> and advancement of the tools available to the wider community through <u>method development</u> and <u>globally</u> <u>adopted procedures</u>

Relevance – Technology Transfer

We regularly work with external partners; these relationships are based on our reputation for excellence in Biomass Compositional Analysis

- Quality data is essential for <u>TEA</u>, and an extremely effective tool for technology transfer
- Many <u>partnerships</u> begin with analytical requests
- We maintain <u>NIR</u> calibration sets and predictive models
- NREL <u>licenses</u> underlying NIR and chemical data to companies, enabling them to develop their own models



Abengoa	Dupont	Leaf Resources	Toyota
ASTM International	Earth Energy	KST	UIUC
Ciris Energy	EcoPetrol	KiOR	UT-Austin
Chromatin	EdenIQ	Metabolix	Virent
Cobalt	Environmental	Nexsteppe	Waste Empowered
Cornell	Protection Agency	Petrobras	WSU
Cornell	Protection Agency	Petrobras	I
CSU	GrainMillers	Purdue	
DONG Energy	Kellogg	Shell	

NATIONAL RENEWABLE ENERGY LABORATORY

Relevance – Laboratory Analytical Procedures (LAPs)

NREL is a leader in biofuels analysis and our methods let the world-wide community "speak the same language"

- <u>Regularly evaluated and updated</u> to meet the changing needs of program and industry
- <u>Used world-wide</u> as *de facto* standards for analysis of biomass
- Several methods have been <u>adopted by ASTM</u>
- Recently used for recertification of NIST's Biomass Reference Materials

www.nrel.gov/bioenergy/biomass-compositionalanalysis

Includes procedures, calculations, and FAQ

- Page Views (unique)
 - FY14 25,000
 - FY15 9,800
 - FY16 10,500
- Procedure Downloads
 - FY14 6,100
 - FY15 8,700
 - FY16 3,200



Determination of Structural
Carbohydrates and Lignin in
Biomass
Laboratory Analytical Procedure (LAP

Issue Date: April 2008

Revision Date: August 2012 (Version 08-03-2012)

A. Sluiter, B. Hames, R. Ruiz, C. Scarlata, J. Sluiter, D. Templeton, and D. Crocker

Frequently As	ked Questions
(+) Where can I find pa	st LAPs?
Does NREL offer tra	lining?
Does NREL perform	n compositional analysis?
(+) I have a limited qua	ntity of sample or a large number of samples for NREL analysis. What are my options?
(+) Where can I find a I	ist of compositional analyses on a variety of samples?
+ How can I analyze i	a feedstock without a coefficient for acid soluble lignin listed in the LAP?
<u> </u>	

NREL uses the system pictured here. This consists of a vacuum flask with a rubber crucible holder and a filtration crucible attached to an in-house vacuum line. The vacuum attachment consists of vacuumappropriate tubing and quick-connect coupling to an in-house vacuum line.



Vascer Ret	TRB Lignin	Sample Description	ADW Sample (mg)	OOW Sample (mg)	OOW Crackfelg	ODW Creditia + Res	DOW Residue (mg)	Ann - Cruckle VA (s	Ash (mg)	Si Auto	nse Residue (mg)	Nunsol Residue	P corrected residue	UV Absorbance	(meta (mil)	Sample volume used	Water volume used (Distor	Extention Coeffection	Hydrolyzata Volume	61 54 FG	Total Lignin's	Average Lightin
1		0		0.00			0.00		0.00	FOWOM	0.00	0.00	0.00				100	INCR. INC.			101-101	0.00	
plicate 1		0		0.00			0.00		0.00	#D(V)(0)	0.00	0.00	0.00					4DIV/01		80.73	40M/01	0.00	0.00
2		0		0.00			0.00		0.00	POWOR	0.00	0.00	0.00					#CEV/01		88.73	#DF/(01	0.00	
slicate 2		0	11000	0.00			0.00		0.00	10/001	0.00	0.00	0.00				-	aCEU/Or		80.73	#CX//01	0.00	0.00
3		0		0.00			0.00		0.00	POWON	0.00	0.00	0.00					PCFL/Or			101-101	0.00	
plicate 3		0		0.00			0.00		0.00	#D/WO!	0.00	0.00	0.00				2	406/J00			#DIVIG!	0.00	0.00
4		0		0.00			0.00		0.00	#DIVIO!	0.00	0.00	0.00	0	1.000			#DFV/01		85.73	10 MOR	0.00	
sicate 4		0		0.00		1	0.00		0.00	#0/W01	0.00	0.00	0.00					#CEV/OF			101/3Ott	0.00	0.00
5		0		0.00			0.00		0.00	#D/WOM	0.00	0.00	0.00	-	1.1			BCEUK!		8573	IDI//OI	0.00	
licate 5		0		0.00			0.00		0.00	#0/V/0#	0.00	0.00	0.00		1			4CEU/Or		8173	#CV//01	0.00	0.00
6		0		0.00			0.00		0.00	#D/V/OF	0.00	0.00	0.00		1.1.1.1			TOURGE IN COLUMN		88.73	101/101	0.00	
sicate li		0	1	0.00		1.000	0.00		0.00	#DWD#	0.00	0.00	0.00					#CF ₄ /D/			#01/101	0.00	0.03
7		0		0.00		1	0.00		0.00	#D/V/OIL	0.00	0.00	0.00					3CE.//07		86.73	101/101	0.00	
licite 7		0		0.00		1	0.00		0.00	#OWO!	0.00	0.00	0.00	-				#CEV/01		8173	#CXV/01	0.00	0.00
8		0		0.00		1	0.00	-	0.00	#DIVIO!	0.00	0.00	0.00					#DEV/01		80.73	201/01	0.00	
kcate 8		0	1000	0.00		-	0.00	-	0.00	#0/W01	0.00	0.00	0.00					aCT//OF	-	8373	#Df/01	0.00	0.00
0		0		0.00		1	0.00		0.00	#D/WO!	0.00	0.00	0.00					SCIVICI		88.73	201-10K	0.00	
licate 8		0		0.00		1	0.00		0.00	#DV/01	0.00	0.00	0.00					#CEV/01		8173	#DI//01	0.00	0.00
10		0	1.000	0.00			0.00		0.00	#DW0!	0.00	0.00	0.00	-				OUNCE 10		81.73	#DN/01	0.00	
icate 10		0	1000	0.00			0.00		0.00	#OW01	0.00	0.00	0.00					aCr./or			101401	0.00	0.03
11		0		0.00			0.00		0.00	10WOR	0.00	0.00	0.00					SCRUOP		86.73	aDfuildt	0.00	
icate 11		0	1	0.00			0.00		0.00	#DWO!	0.00	0.00	0.00					4CEV/01		88.73	105401	0.00	0.00
12		0		0.00			0.00		0.00	#DWO!	0.00	0.00	0.00					2DI//01		83.73	#DIv/Ot	0.00	
icete 12		0		0.00			0.00		0.00	#DIVIDE	0.00	0.00	0.00					#CTUO		8173	101401	0.00	0.03
13		0		0.00		-	0.00		0.00	10/V/OK	0.00	0.00	0.00					aCruio:	-	86.73	aDfuildt	0.00	
lette 13		0		0.00			0.00		0.00	FOWOF	0.00	0.00	0.00					4CEV/O			HEN/JOI-	0.00	0.03
14		0		0.00			0.00		0.00	#DIVION	0.00	0.00	6.00					4DEV/01	-	80.73	#DF//01	0.00	
loate 14		0	1.000	0.00			0.00		0.00	#DIVID!	0.00	0.00	0.00					#DIV/0			#DIV(Q)	0.00	0.00
15		0		0.00	-	1	0.00		0.00	#D/V/OI	0.00	0.00	0.00					aCrulo:	1		#DFuildt	0.00	
leate 15		0		0.00			0.00		0.00	FOWDE	0.00	0.00	0.00					4DEV/OF			PONO	0.00	0.00

Relevance – Leading Collaborative Analysis

- NREL led recertification of NIST Biomass Reference Materials
- Involved 11 academic, industrial, and government labs
- NREL coordinated analysis, contributed data, compiled results, and helped with statistical analysis
- RMs were recertified with new reference values

"Compositional Analysis of Biomass Reference Materials: Results from an Interlaboratory Study", Templeton et al., *BioEnergy Research*, 9,1 (2016).

- Large international effort with NREL and seven Brazilian laboratories
- NREL contributed analytical data, compiled results, and performed statistical analysis to determine interlaboratory uncertainties
- Large variability in performance across labs

"Evaluation of Brazilian Sugarcane Bagasse Characterization: An Interlaboratory Comparison Study", Sluiter et al., *Journal of AOAC International*, 99,3 (2016).







Relevance – Outreach to External Stakeholders



- Working with EPA on the Renewable Fuels Standard (RFS) guidelines for qualifying pathways to cellulosic ethanol
- This work is developing a better understanding on suitable analytical methods for quantification of cellulose converted to ethanol in "Gen 1.5" processes
- The ADS Project is <u>uniquely suited</u> to this role with its history of analytical methods and relationship with the ASTM methods

ASTM INTERNATIONAL

- NREL is a member of Subcommittee E48.05 on Biomass Conversion
- NREL Laboratory Analytical Procedures (LAPs) were adopted by ASTM almost 10 years ago
- NREL is leading ongoing discussions to improve lignin analysis

Relevance – Laboratory Management and Support

Safe well-run laboratories and instruments that work every time are essential to research. This takes time, diligence, training, and communication.

Laboratory Management

- This is not the most visible work we do, but it is very important to the success of the platform
- Project members are in the lab, able to provide training and oversight for shared instrumentation

Training

- Scientists well-trained on procedures and safety to support platform tasks with analysis
- Long-term training and guidance are necessary to produce fully competent analysts

Instrumentation

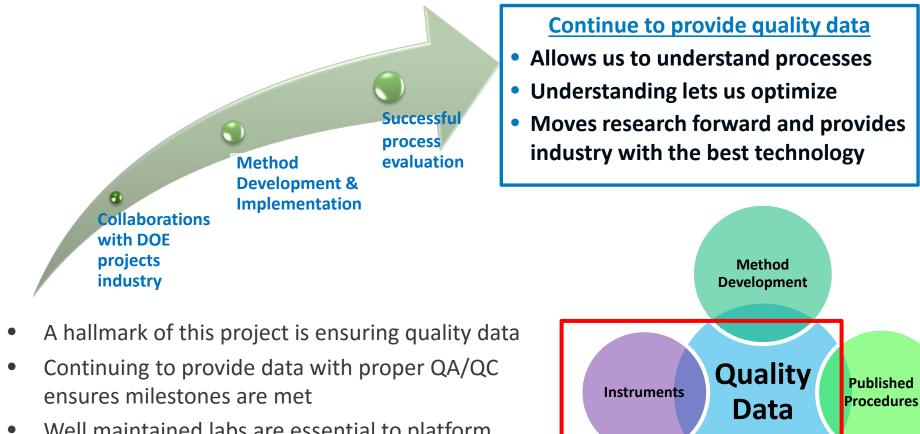
- This project has primary responsibility for instrument upkeep
- Troubleshooting, repairs, and routine maintenance
- We place and monitor subcontracts for instrumentation that supports most program tasks



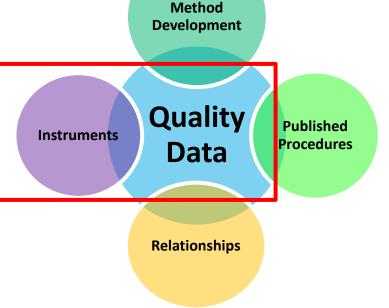
Future Work

Analytical Development and Support (ADS) Project

Future Work – Quality Data and Maintained Labs



- Well maintained labs are essential to platform function
- Organizing samples and data, and keeping labs running smoothly is a function that will always be critical to program success

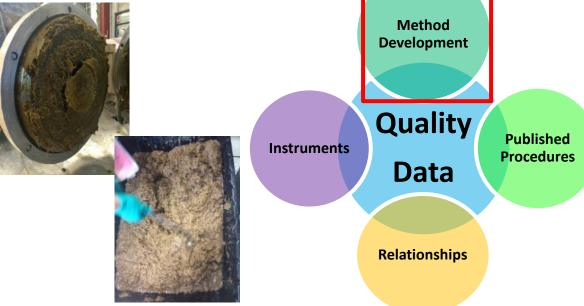


Future Work – Continue Pretreatment Tracking

DMR/Alkaline Biomass Samples

- FY17 Q4 milestone to address lignin and acetate tracking; we need improved measurement capabilities to understand these changes
- Lignin tracking and characterization is key for lignin upgrading
- Biomass appears to absorb NaOH which complicates analysis
- Lack of standardized methods for analysis of lignin in alkaline solution





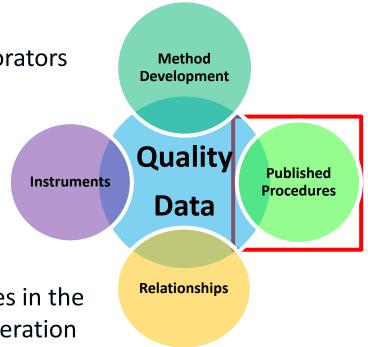
Future Work – External Engagement

Support generation 1.5 biofuels

- Engaging EPA to determine appropriate cellulosic RIN conversion
- Establishing starch standards with external collaborators
- Publishing standard starch and free carbohydrate procedures

ASTM

- Revising current ASTM methods to reflect advances in the field and changing industry needs, specifically generation 1.5 cellulosic ethanol
- Leading discussions on appropriate methods for analysis of biomass and biofuels



Future Work – Moving to more mature technologies

NIR- online monitoring

- At-line and on-line fermentation monitoring
- Very low-cost NIR spectroscopy approaches
- 2018 milestone to demonstrate in-line saccharification and fermentation monitoring at the pilot-scale using low-cost near-infrared spectroscopy

We will develop more effective online tools and methods for process

optimization, deploying these for industrial and R&D applications

Characterize fermentation coproducts

- Carbon and nitrogen mass balance around fermentation including coproduct characterization
- Develop standardized procedures for use with current and future organisms
- Provide information that will minimize EPS interference in fermentations



Summary

Goal: The ADS Project supports and enables biofuel and bioproducts R&D by ensuring <u>high</u> <u>quality analytical data</u> and advancement of the tools available to the wider community through <u>method development</u> and <u>globally adopted procedures</u>

Approach

- Method development
- Quality data
- Community support
- Published procedures
- Collaborations
- Laboratory management

Accomplishments

- Developed reactivity NIR models
- Continued improvements in industrially relevant methods
- Tracked DMR carbohydrates for process evaluation
- Developed faster fraction insoluble solids method and at-line NIR capability

Relevance

- Industry support
 - Guide standards and references
 - NIR models available for license
- LAPs
- Quality reliable data is crucial for processes
- Outreach to key external collaborators and the larger community
- Laboratory Management

Future

- Maintain quality data and labs
- DMR process characterization
- Alkaline sample methods
- Support EPA and ASTM standards and regulations
- Maintain and cultivate external relationships
- Fermentation coproduct quantification
- NIR monitoring

Acknowledgements

- Ian Rowe (BETO)
- Amie Sluiter
- Justin Sluiter
- Courtney Payne
- Deborah Hyman
- David Templeton
- Bill Michener
- Michelle Reed
- Darren Peterson
- Jeff Wolfe
- Kailee Potter
- Ryan Ness
- Brenna Black
- Kelsey Ramirez





Publications & Presentations 2015-2016

Payne CE, Wolfrum EJ. Rapid analysis of composition and reactivity in cellulosic biomass feedstocks with near-infrared spectroscopy. Biotechnol Biofuels 2015;8:1–14.

Templeton DW, Wolfrum EJ, Yen JH, Sharpless KE. Compositional Analysis of Biomass Reference Materials: Results from an Interlaboratory Study. BioEnergy Res 2015.

Sluiter JS, et al. Evaluation of Brazilian Sugarcane Bagasse Characterization: An Interlaboratory Comparison Study. Journal of AOAC International 2016;99:3.

Sluiter A, Sluiter J, Wolfrum E, Reed M, Ness R, Scarlata C, et al. Improved methods for the determination of drying conditions and fraction insoluble solids (FIS) in biomass pretreatment slurry. Biomass and Bioenergy 2016;91:234–42

Sievers DA, Kuhn EM, Stickel JJ, Tucker MP, Wolfrum EJ. Online residence time distribution measurement of thermochemical biomass pretreatment reactors. Chem Eng Sci 2016;140:330–6.

Templeton DW, Sluiter JB, Sluiter A, Payne C, Crocker DP, Tao L, et al. Long-term variability in sugarcane bagasse feedstock compositional methods: sources and magnitude of analytical variability. Biotechnol Biofuels 2016;9:223.

Wang DR, Wolfrum EJ, Virk P, Ismail A, Greenberg AJ, McCouch SR. Robust phenotyping strategies for evaluation of stem nonstructural carbohydrates (NSC) in rice. J Exp Bot 2016;67:6125–38.

Lischeske JJ, Crawford NC, Kuhn E, Nagle NJ, Schell DJ, Tucker MP, et al. Assessing pretreatment reactor scaling through empirical analysis. Biotechnol Biofuels 2016;9:213.

Turner MF, Heuberger AL, Kirkwood JS, Collins CC, Wolfrum EJ, Broeckling CD, et al. Non-targeted Metabolomics in Diverse Sorghum Breeding Lines Indicates Primary and Secondary Metabolite Profiles Are Associated with Plant Biomass Accumulation and Photosynthesis. Front Plant Sci 2016;7:953.

"Pretreatment Reactor Scaling: Comparing Conversion Performance Across Different Pretreatment Reactors " (poster), Edward Wolfrum, Daniel Schell, James D. McMillan, Nick Nagle, Melvin Tucker, Erik M. Kuhn, Nathan Crawford and James Lischeske, 38th Symposium on Biotechnology for Fuels and Chemicals, Baltimore MD, April 2016

"Effect of drought on composition and bioconversion for Miscanthus, mixed perennial grasses, and switchgrass as bioenergy feedstocks," (poster) A. Hoover, R. Emerson*, D. Stevens, A. Ray, J. Lacey, M. Cortez, C. Payne, R. Kallenbach, M. Sousek, and R. Farris. 38th Symposium on Biotechnology for Fuels and Chemicals, Baltimore MD, April 2016

"NIR/PLS Models to Predict Pretreated Corn Stover Slurry Solids, Isolated and In-situ", Sluiter, et al, oral presentation., 37th Symposium on Biotechnology for Fuels and Chemicals, May 2015

Responses to Previous Reviewers' Comments

OVERVIEW

- Excellent overview, with clear indication of where the project fits in the overall platform.
- Quality data is key.

APPROACH

- Good technical and management approach. The collaboration management approach will support many projects and have a greater impact; good to see. Technical approach of focusing on providing what the client is and will be looking for is excellent.
- Good approach, balancing supplying services when they are needed with maintenance, developing

PROGRESS

- Outstanding performance to date. Over 6000 analyses done FY14! Development of tools and methods that have direct impact on industry is terrific. Great project.
- Vast number of analysis complete. Plus QA/QC of those.
- QA/QC support and coordinate analyses of data
- Develop of software tools to make life easier is excellent. Data management is a huge undertaking.
- Consistency of data across projects/ researchers is vital
- Enhanced mass balance closure with enhanced sample measurements is outstanding and important.
- Pro active in developing analytical procedures to keep up with the focus of the researchers is good.
- Technology transfer of models is excellent.
- Speed and quality seems to be a theme.
- Publishing the analytical procedures is really beneficial to the private sector.
- Up keep of analytical instruments and training.

RELEVANCE

• This is probably one of the most relevant projects in the portfolio, supporting so many of the others and providing meaningful analytical

data. Technology transfer to industry is a major plus.

- This is so relevant that most of the other work would stop without it.
- Key enabling technology for many BETO projects and contributing to overall goals. Publication of methods has a high impact on the scientific community, enabling more effective R&D.

FUTURE WORK

- "Keep doing what you're doing" seems odd for a development project, but works perfectly here for future work. It seems that it means not just continuing to provide analytical services, but to remain agile and ahead of the industry, providing methodologies and models as needed to advance many projects.
- Directional plan in place. Much is dependent on demands from other projects.
- Keep doing what you are doing

Overall Impressions (Not Scored)

- This is one of the most important activities in the program. Consistent and reliable data is of utmost importance.
- Great project that has focused its effort on allowing other projects to progress and/or complete successfully. It sounds like the method development effort is proactive and stays ahead of industry, this is great news. Integration with paying customers has allows the project to progress with nominal funding that should continue in order to support this terrific resource.
- Absolutely the most important support task, system will come to a halt without this being done correctly.
- This activity has stepped up over the years to enable all of the NREL success as well as made pioneering inroads into the fundamental analysis and support to the industry.
- Key activity that seems to run well, responding to the needs of customers, and providing critical data and methods to the community.
- The importance of the analytical methods and procedures and the ability to deliver quality data in a timely manner is huge.

- DDMR deacetylation, dilute acid pretreatment, and mechanical refining
- DMR deacetylation and mechanical refining
- FIS fraction insoluble solids
- NIR near infrared
- PDU Process Development Unit

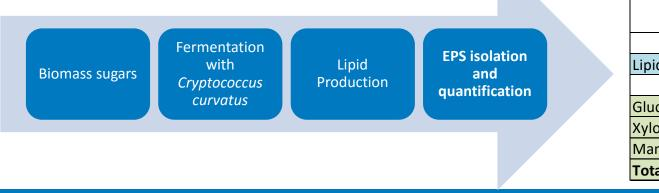
Additional Slides

Analytical Development & Support (ADS) Project

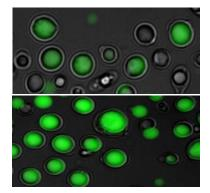
TA – EPS Characterization to Remove Fermentation Barriers

Exopolysaccharides (EPS)

- EPS were halting fermentation research
- EPS is a slime coat produced in lipid fermentation
- EPS clogs HPLC columns, preventing carbohydrate & acid analysis
- Filtering samples through molecular weight cutoff filters was successful, but expensive and time-consuming
- <u>Developed analysis</u> with IC-PAD , requiring no extra filtering
- <u>Characterized</u> EPS using analytical hydrolysis approach
- EPS carbohydrate composition the same for fermentations using glucose and xylose



C. curvatus grown on glucose



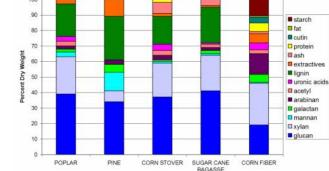
C. curvatus grown on xylose

	Glucose	Xylose							
	Fermentation	Fermentation							
	Lipid Proc	Lipid Production %							
d Yield	72	63							
	EPS Produ	EPS Production g/L							
cose	3.9	3.4							
ose	0.2	0.4							
nnose	4.3	4.1							
al EPS	9.5	8.9							

TA - Resource and Data Management


- We are past the point where a single person can keep track of everything in their head or on paper
- We use SharePoint, which can be modified and used by our team
- Essentially shared spreadsheets on a backed up server accessible anywhere at NREL
- Some of these tools have been adapted for use in other DOE-funded work (SABC, ATP3)







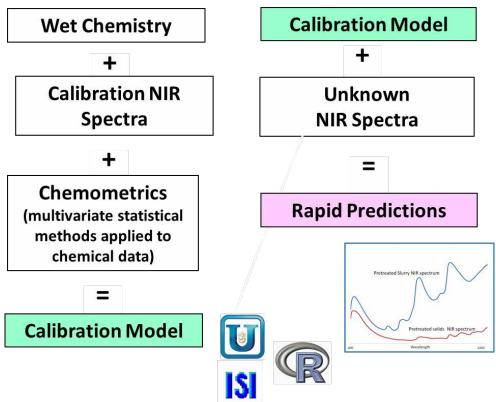





Near Infrared (NIR) Spectroscopy for Rapid Analysis

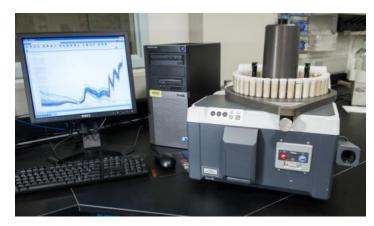
Why NIR

- Minimal sample preparation
- Adaptable instruments
- Multiple scanning options
- Bulk sample analysis





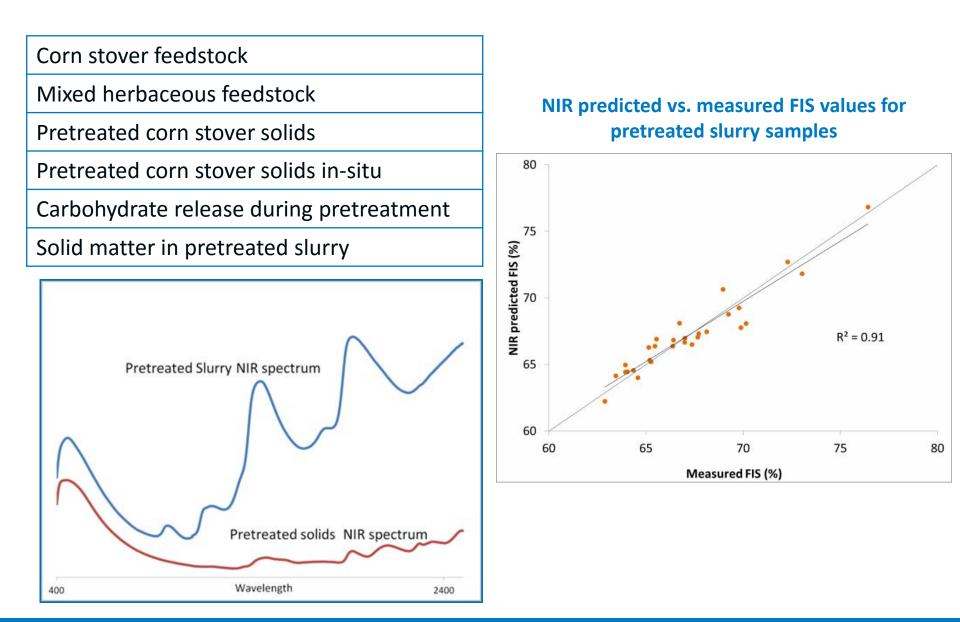
Foss Dispersive NIR



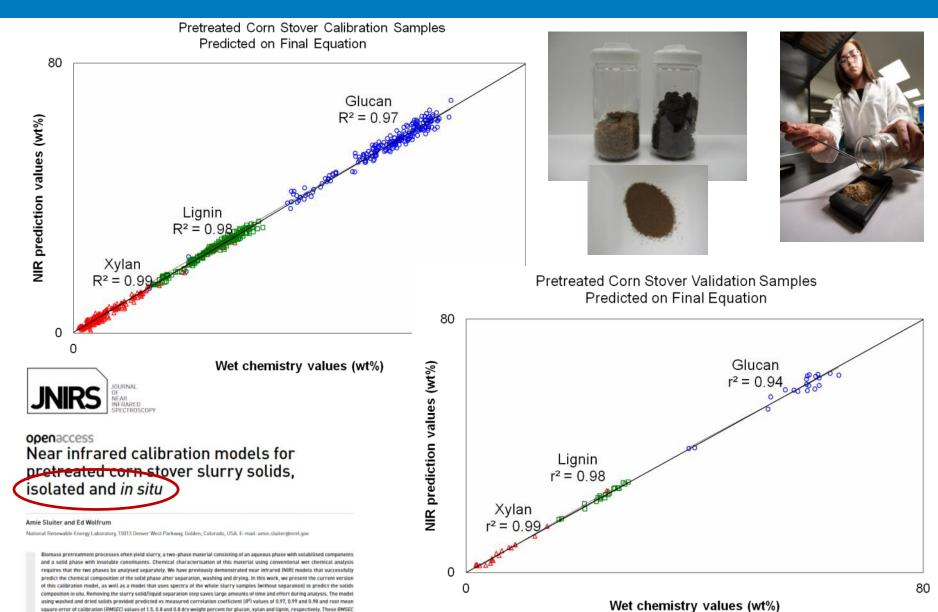
Thermo FT-NIR

Photos by Dennis Schroeder

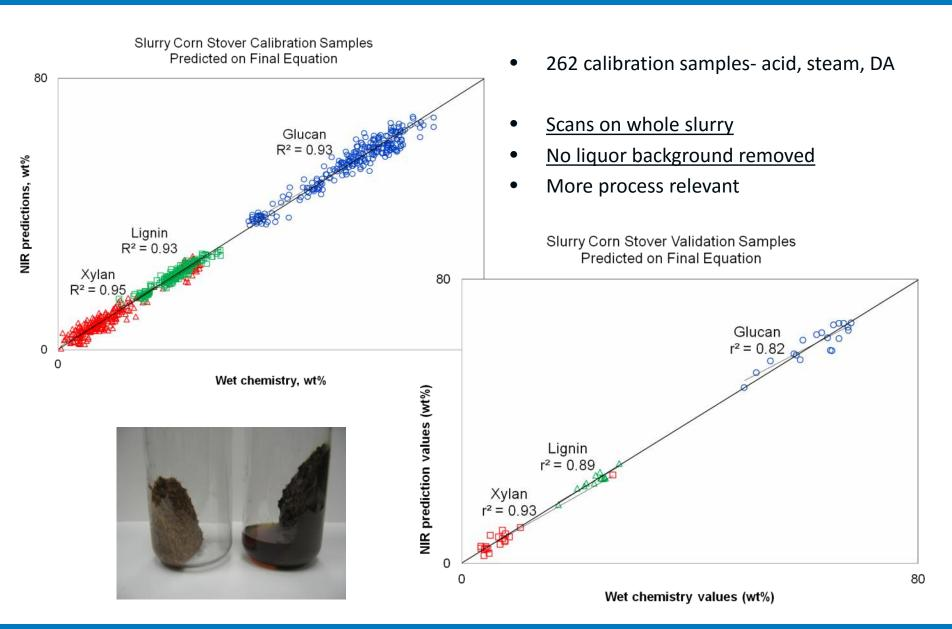
NIR Models for Rapid Compositional Analysis



Pretreated Corn Stover Solids NIR Model



Pretreated Corn Stover Slurry NIR Model



Next Generation NIR – Low Cost Instruments

- A new generation of NIR spectrometers are about to become commercially available
- A step change in technology & cost
- How well would a low-cost spectrometer work compared to the standard laboratory system for our applications?
 - Thermo Antares FT-NIR (~\$95,000)
 - NIRSCAN NANO (~\$1,000)

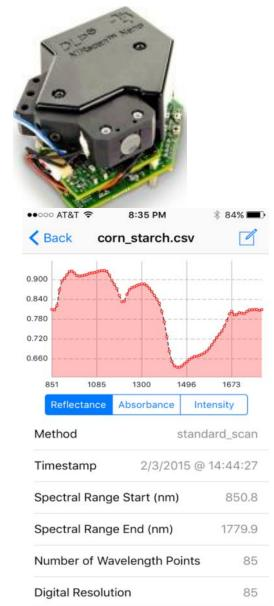
NIRSCAN NANO

- Prototype NIR spectrometer designed by Texas Instruments using a Digital Micromirror Device (DMD)
- Same technology as in LCD projectors; a 2-D array of mirrors that can be individually moved – allows replacement of the expensive array detector with a single sensor
- The DMD in this spectrometer (DLP2100NIR) has over 460,000 mirrors on 6*um* pitch
- Referred to as a "Reference Design". TI is looking for markets for their DMDs beyond LCD projectors!




NIRSCAN NANO (2)

- Built-in broadband emission lamp
- Single GaAs detector
- DMD acts as a post-dispersive monochrometer
- 900-1700nm wavelength range
- Operable in reflectance or transmittance mode
- Micro USB & Bluetooth
- Open source reference design and simple software interface
 - Windows GUI
 - Android, iPhone apps



NIRSCAN NANO (3)




Comparing Models from both Spectrometers

- 37 miscanthus samples taken from existing biomass feedstock calibration model
- Thermo-Antares spectra taken using a standard cell holder previous calibration experiment
- Milled samples poured into ¼ cup cell (used only as a holder) and smoothed
- NIRSCAN NANO spectrometer placed on top of milled material
- 3 replicate spectra taken with spectrometer rotated between samples
- Replicate spectra averaged

Pictures (~3000 words)



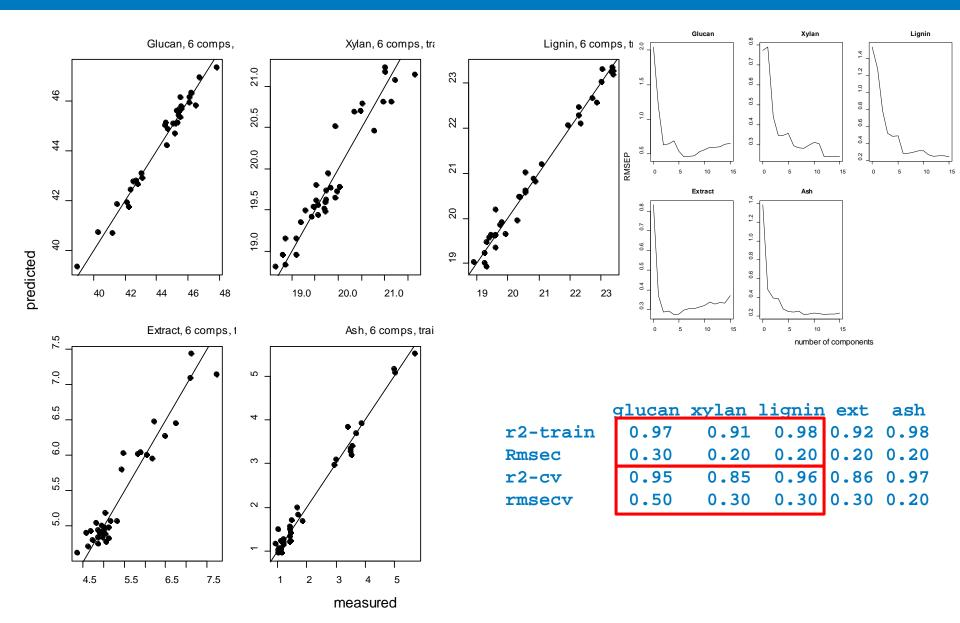




- Spectra collected with NIRSCAN NANO Windows application
- Files exported as individual text files
- Used R to process spectral files & build models
- Spectra transformed (SNV_DT_SG) prior to modeling
- Performance based on PLS2 model (calibration & cross-validation)
 - correlation coefficient (R²)
 - root mean squared error (RMSE)
 - # of Principal Components used

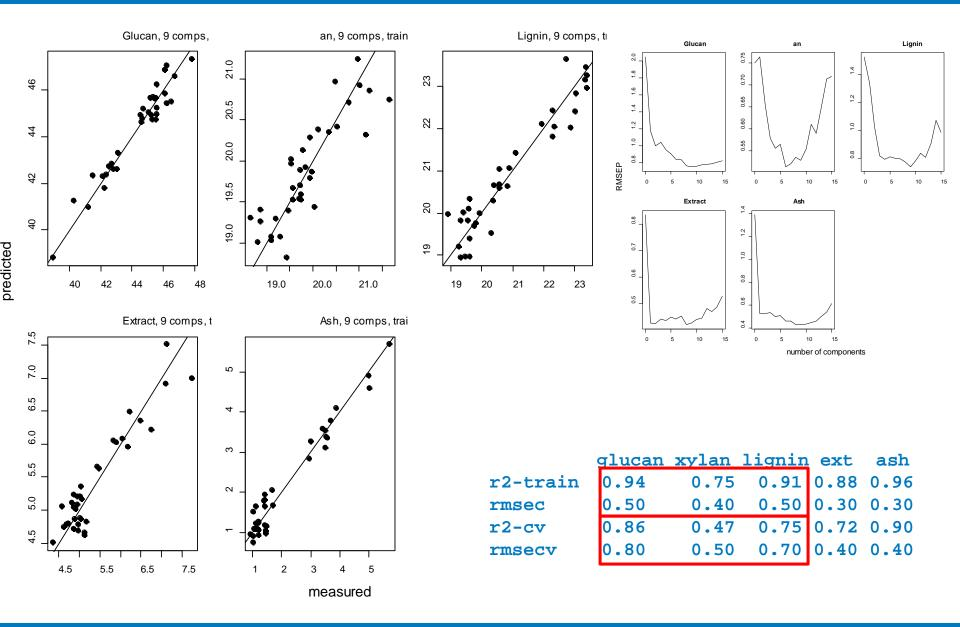


Results - Thermo-Antares Spinning Ring Cup - SRC

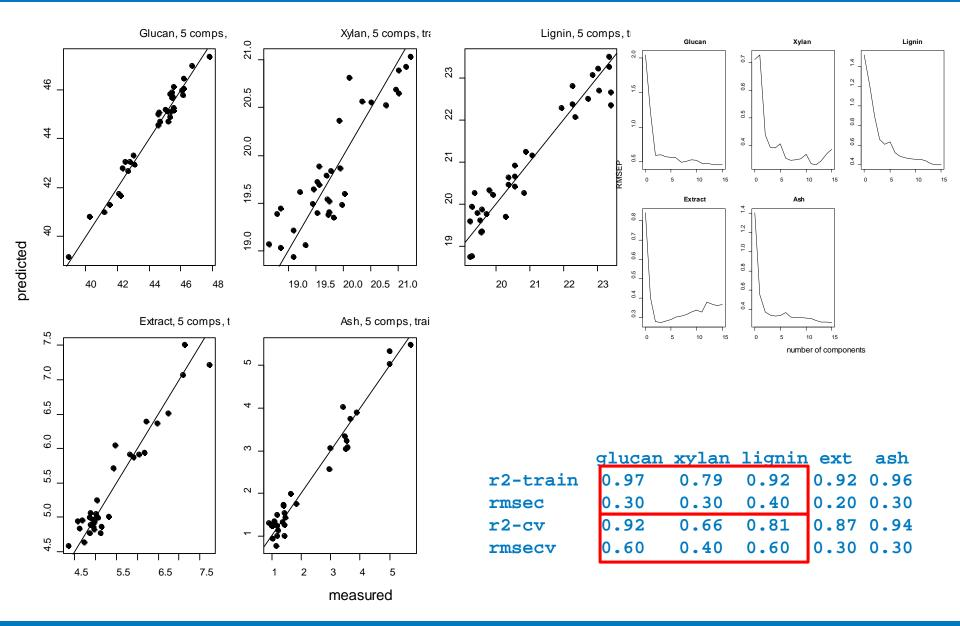


NATIONAL RENEWABLE ENERGY LABORATORY

Results - NIRSCAN NANO Spectrometer



Results - Thermo SRC – Reduced Spectral Range



Summary – Low-cost NIR Spectrometer

- Calibration model for biomass compositional analysis built with NIRSCAN NANO spectra is not quite as good as model built with Thermo Antaris spectra
 - Lower R² values
 - Approximately 2-fold larger RMSE values
 - More PCs needed to fit model
- Decreased performance of NIRSCAN NANO appears to be due to a more narrow spectral range rather than a SNR issue fixable problem in the longer term
- Model using NIRSCAN NANO spectra should be adequate for certain applications at a ~30x cost savings
- Working with an OEM manufacturer to move this work forward