Additive Manufacturing Technology Assessment

1. Contents

1

2

3

4	1. Intro	oduction to the Technology/System	2
5	1.1	Introduction to Additive Manufacturing	2
6	1.2	Additive Manufacturing Processes	2
7	1.3	Benefits of Additive Manufacturing	3
8	2. Tech	nnology Assessment and Potential	5
9	2.1	Applications of Additive Manufacturing	
10	2.1.		
11	2.1.2		
12	2.1.3	3 Electronics Industry Applications	
13	2.1.4	4 Tool and Mold Making Industry	
14	2.1.		
15	2.1.	5 Biomedical Applications	14
16	2.1.	7 Energy Applications	15
17	2.2	Challenges to Additive Manufacturing	15
18	2.3	Research and Development in Additive Manufacturing	16
19	2.3.	1 Design	17
20	2.3.2	2 Process Modeling and Control	
21	2.3.3	3 Materials, Processes and Machines	
22	2.3.4		
23	2.3.		
24	2.3.		
25	2.3.	7 National Test-bed Center:	20
26	3. Prog	gram Considerations to Support R&D	
27	3.1	Public and Private Sector Activities to Date	
28	4. Risk	and Uncertainty, and Other Considerations	21
28 29	4. RISK 4.1	Risk and Uncertainty Issues	
29 30	4.1 4.2	Technology characteristics impact policy	
50	4.2		
31	5. Side	bars and Case Studies	
32	5.1	Case Study 1 – Application of AM technology for Robotic Systems	
33	5.2	Case Study 2 - Large-Scale, Out-of-Oven Additive Manufacturing	23
34	6. Refe	erences	25
35			

1. Introduction to the Technology/System

38 **1.1 Introduction to Additive Manufacturing**

- 39 Additive manufacturing (AM) is the process of joining materials to
- 40 make objects from Computer Aided Design (CAD) model data,
- 41 usually layer upon layer, as opposed to subtractive manufacturing
- 42 methods [1]. Additive manufacturing is also called as 3D printing,
- 43 additive fabrication, or freeform fabrication. These new
- 44 techniques, while still evolving, are projected to exert a profound
- 45 impact on manufacturing. They can give industry new design
- 46 flexibility, reduce energy use, and shorten time to market [2].
- 47 The current steps in AM are developing a 3-D model using a
- 48 computer modeling software and converting the model into a
- 49 standard AM file format, changing the size, location, or other
- 50 properties of the model using AM software, then building the part
- 51 in layers using the AM device [3].
- 52 Interest in additive techniques has grown swiftly as applications
- 53 have progressed from rapid prototyping to the production of end-
- 54 use products. Additive equipment can now use metals, polymers,

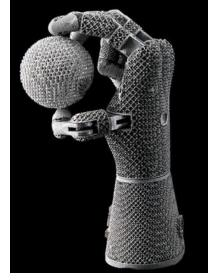


Figure 1 - Titanium prosthetic hand produced at ORNL via Additive manufacturing [2].

- 55 composites, or other powders to "print" a range of functional components, layer by layer, including
- 56 complex structures that cannot be manufactured by other means [4].

57 **1.2 Additive Manufacturing Processes**

- 58 Various AM processes have been introduced to the commercial market by industrial companies,
- 59 including the Electro Optical Systems (EOS) in Germany, Arcam in Sweden, MCP Tooling Technologies in
- 60 the UK, and Stratasys, 3D Systems, Optomec, and Z Corporation in the United States, among others [6].
- 61 There are several systems to classify the AM processes, e.g., the one proposed by the ASTM F42
- 62 Committee classifies the AM processes into seven areas [1].
- 63

Table 1 – The Seven AM Process Categories by ASTM F42 [1].

Process Type	Brief Description	Related Technologies	Companies	Materials
Powder Bed Fusion	Thermal energy selectively fuses regions of a powder bed	Electron beam melting (EBM), selective laser sintering (SLS), selective heat sintering (SHS), and direct metal laser sintering (DMLS)	EOS (Germany), 3D Systems (US), Arcam (Sweden)	Metals, Polymers
Directed Energy Deposition	Focused thermal energy is used to fuse materials by melting as the material is being deposited	Laser metal deposition (LMD)	Optomec (US), POM (US)	Metals
Material Extrusion	Material is selectively dispensed through a	Fused deposition modeling (FDM)	Stratasys (Israel), Bits from Bytes	Polymers

DRAFT - PRE-DECISIONAL - DRAFT

	nozzle or orifice		(UK)	
Vat Photopolymerization	Liquid photopolymer in a vat is selectively cured by light-activated polymerization	Stereolithography (SLA), digital light processing (DLP)	3D Systems (US), Envisiontec (Germany)	Photopolymers
Binder Jetting	A liquid bonding agent is selectively deposited to join powder materials	Powder bed and inkjet head (PBIH), plaster-based 3D printing (PP)	3D Systems (US), ExOne (US)	Polymers, Foundry Sand, Metals
Material Jetting	Droplets of build material are selectively deposited	Multi-jet modeling (MJM)	Objet (Israel), 3D Systems (US)	Polymers, Waxes
Sheet Lamination	Sheets of material are bonded to form an object	Laminated object manufacturing (LOM), ultrasonic consolidation (UC)	Fabrisonic (US), Mcor (Ireland)	Paper, Metals

64

65

66

The AM processes can also be classified based on the state of starting material used (see Table 2) [5].

Table 2 – AM Processes and working Principles [5].

State of starting material	Process	Material preparation	Layer creation technique	Phase change	Typical materials	Applications
Liquid	SLA	Liquid resin in a vat	Laser scanning/ light projection	Photopoly-merization	UV curable resin, ceramic suspension	Prototypes, casting patterns, soft tooling
	MJM	Liquid polymer in jet	Ink-jet printing	Cooling & photopoly- merization	UV curable acrylic plastic, wax	Prototypes, casting patterns
	RFP	Liquid droplet in nozzle	On-demand droplet deposition	Solidification by freezing	Water	Prototypes, casting patterns
Filament/ Paste	FDM	Filament melted in nozzle	Continuous extrusion and deposition	Solidification by cooling	Thermoplastics, waxes	Prototypes, casting patterns
	Robocasting	Paste in nozzle	Continuous extrusion	_	Ceramic paste	Functional parts
	FEF	Paste in nozzle	Continuous extrusion	Solidification by freezing	Ceramic paste	Functional parts
Powder	SLS	Powder in bed	Laser scanning	Partial melting	Thermoplastics, waxes, metal powder, ceramic powder	Prototypes, casting patterns, metal and ceramic preforms (to be sintered and infiltrated)
	SLM	Powder in bed	Laser scanning	Full melting	Metal	Tooling, functional parts
	EBM	Powder in bed	Electron beam scanning	Full melting	Metal	Tooling, functional parts
	LMD	Powder injection through nozzle	On-demand powder injection and melted by laser	Full melting	Metal	Tooling, metal part repair, functional parts
	3DP	Powder in bed	Drop-on-demand binder printing	-	Polymer, Metal, ceramic, other powders	Prototypes, casting shells, tooling
Solid sheet	LOM	Laser cutting	Feeding and binding of sheets with adhesives	-	Paper, plastic, metal	Prototypes, casting models

67

68 **1.3 Benefits of Additive Manufacturing**

Additive manufacturing and traditional manufacturing face different trade-offs, with each process likely
 to play a role in the deployment of manufacturing capabilities. AM has the potential to vastly accelerate
 innovation, compress supply chains, minimize materials and energy usage, and reduce waste [2]. Below,
 we list some benefits of AM technology:

Lower energy consumption: AM saves energy by eliminating production steps, using
 substantially less material, enabling reuse of by-products, and producing lighter products [5].

- Less Waste: Building objects up layer by layer, instead of traditional machining processes that
 cut away material can reduce material needs and costs by up to 90% [6]. AM can also reduce the
 "cradle-to-gate" environmental footprints of component manufacturing through avoidance of
 the tools, dies, and materials scrap associated with CM processes. Additionally, AM reduces
 waste by lowering human error in production [7] [8].
- Reduced time to market: Items can be fabricated as soon as the 3-D digital description of the
 part has been created, eliminating the need for expensive and time-consuming part tooling and
 prototype fabrication [5].
- Innovation: AM enables designs with novel geometries that would be difficult or impossible to achieve using CM processes, which can improve a component's engineering performance. Novel geometries enabled by AM technologies can also lead to performance and environmental benefits in a component's product application [9].
- Part Consolidation: The ability to design products with fewer, more complex parts, rather than a large number of simpler parts is the most important of these benefits. Reducing the number of parts in an assembly immediately cuts the overhead associated with documentation and production planning and control. Also, fewer parts mean less time and labor is required for assembling the product, again contributing to a reduction in overall manufacturing costs. The "footprint" of the assembly line may also become smaller, further cutting costs [2].
- Lightweighting: With the elimination of tooling and the ability to create complex shapes, AM
 enables the design of parts that can often be made to the same functional specifications as
 conventional parts, but with less material [2] [8].
- Agility to manufacturing operations: Additive techniques enable rapid response to markets and create new production options outside of factories, such as mobile units that can be placed near the source of local materials. Spare parts can be produced on demand, reducing or eliminating the need for stockpiles and complex supply chains [5].
- 100 Figure 2 lists some common attributes of AM that distinguish it from traditional manufacturing and the effect of each of these attributes on companies' existing product offerings and supply chains. 101 102 Although not obvious, some product-related attributes have a bearing on a company's supply 103 chains, and vice versa. For example, "manufacturing of complex-design products" appears to be a 104 closely product-aligned attribute, but it also has supply chain implications: Companies that are 105 designing complex parts need to ensure the fit of that complex part with other components sourced 106 from suppliers. In a similar fashion, companies need to consider the impact of each AM attribute on 107 their products and supply chain structures.

AM attributes compared to traditional manufacturing				Impact on duct offerings	Impact on supply chains
Manufacturing of cor	nplex-design products				•
New products that br	eak existing design and	d manufacturing limita	tions		¢
Customization to cust	tomer requirements				L
Ease and flexibility of	design iteration			L	
Parts simplification/sub-parts reduction					
Reduced time to market					
Waste minimization					
Weight reduction					
Production near/at point of use					
On-demand manufacturing				•	
	Very high	High	Medium	Low	
Potential impact					

Figure 2 – Impact of AM attributes on Aerospace companies' product offerings and supply chain structures [38].

109 2. Technology Assessment and Potential

110 **2.1 Applications of Additive Manufacturing**

- 111 The development of innovative, advanced AM techniques has progressed greatly in recent years,
- 112 yielding broader and broader industry applications [4]. Compared with subtractive manufacturing, AM is
- 113 particularly suitable for producing low volumes of products, especially for parts with complex
- 114 geometries [4]. AM processes also
- 115 offer great potential for
- 116 customization, such as fabricating
- 117 personalized implants for hip and
- 118 knee replacements. The AM market
- in 2013, consisting of all AM products
- 120 and services worldwide, grew 34.9%
- 121 to \$3.07 billion. This compares to
- 122 growth in 2012 of 32.7% to \$2.275
- 123 billion [2]. Wohlers Associates
- 124 conducted a survey of twenty-nine
- 125 manufacturers of professional-grade,
- 126 industrial AM systems (those that sell
- 127 for \$5k or more) and 82 service providers worldwide for their 2014 report on AM [2]. The survey asked

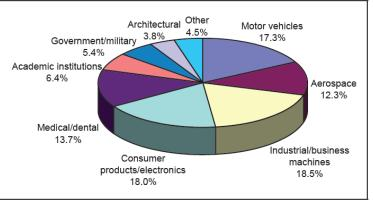


Figure 3 – Industries served by AM manufacturers and service providers [2].

DRAFT - PRE-DECISIONAL - DRAFT

- 128 each company to indicate which industries they serve and the approximate revenues (as a percentage)
- 129 that they receive from each. The
- 130 Figure 3 shows the results. The
- 131 "Other" category includes a wide
- 132 range of industries, such as oil and
- 133 gas, non-consumer sporting goods,
- 134 commercial marine products, and
- 135 various other industries that do not
- 136 fit into named categories.
- 137 The Figure 4 shows how
- 138 organizations are using industrial
- 139 additive manufacturing systems for
- 140 range of applications. The survey

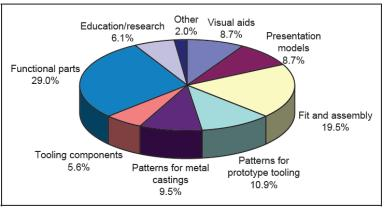


Figure 4 – How consumers use the parts built on AM systems [2].

- 141 results show that companies use AM technology to produce functional parts more than anything else
- 142 (29%) [2]. The second most popular application for AM parts is as prototypes for fit and assembly
- 143 (19.5%).
- 144 The market analysis shows that AM technologies are gaining more and more importance. An increasing
- 145 number of industries benefit from the advantages of the technologies such as the freedom of design,
- and AM is progressively pushed from Rapid Prototyping towards small series production. Today, AM is
- 147 already widely spread within known fields of application for instance within the aerospace and defense
- 148 (A&D), automotive and electronics industry, and the medical sector including dental applications,
- 149 prostheses, implants etc. [10]. Even, consumer industries such as the sports, the furniture or the jewelry
- 150 industry are becoming aware of the advantages of AM-technologies for their business. As shown below,
- 151 Figure 5 illustrates the global opportunities arising for 3D printing across many different industries [43].
- 152 However, the penetration of the industries by AM is still limited. To increase the penetration from
- today's point of view, the current, most relevant success factors across the analyzed industries are the
- 154 following:

		Target user		
		Consumer	Small to mid-sized business	Corporations
Printer readiness	In need of further R&D		• Organ Replacement, \$30B	 Furniture, \$20B Consumer electronics, \$289B
	Nearing commercial use	US Prepared food, \$23B	 Bicycles, \$6B Guns and ammo, \$11B Global apparel, \$1T 	 Life sciences R&D, \$148B Home building and improvement, \$678B Power tools, \$22B
	In use	 Craft and hobby, \$30B Animation and gaming, \$122B 	 Medical prosthetics, \$17.5B Retail hardware, \$22B US Auto parts stores, \$40B Toys, \$80B 	 Industrial R&D (for Prototyping), \$23B Aircraft and defense R&D, \$9B

Figure 5 – Global opportunities for AM across industries [43]

- 155 Design rules;
- Surface quality;
- 157 Process reliability and part reproducibility.

158 The next sub-section provides a brief review AM applications in the aerospace & defense, automotive, 159 electronics, tool and mold making, building, biomedical and energy fields.

160 **2.1.1** Aerospace & Defense (A&D) Applications

161 Today, the development and research work within the A&D industry pursues the objective of

- 162 continuously improving the efficiency of aircraft (this includes lightweighting of aircrafts) and reducing
- 163 the air and noise pollution [11]. These objectives require parts that are lightweight, strong and
- 164 electrically conductive in some cases [12]. In addition, most products are geometrically complex and
- 165 manufactured in small quantities with high unit costs. Due to these special characteristics, the A&D
- industry is particularly suitable for an early adoption of AM [12], [13]. For instance, Boeing and Airbus
- are aggressively utilizing the AM-technology to reduce production time, build lighter-weight parts and
- 168 reduce operational costs. Thanks to major progresses within several ranges, AM has already contributed
- to reduce or even to eliminate tooling, welding, inventory, and entire assembly lines [14]. The larger
- 170 OEMs, are already trying to exploit these benefits for very large products; small companies are
- 171 following.
- 172 Since 2009, the total AM-market (AM products and services) has grown by 64% [2]. The total volume in
- 173 2013 is around US\$3.1 billion [2]. About 12.3% thereof is attributed to the aerospace industry (Figure 3)
- 174 [2]. This corresponds to US\$378 million [2]. Compared to the world market volume of the A&D industry
- amounting to \$706 billion in 2013 [39], the AM-market share is still marginal. The world market size of
- the A&D industry is expected to double in size to US\$1,200 billion by 2020 [39].

	Current applications	Potential applications
Commercial aerospace and defense	 Concept modeling and prototyping Printing low-volume complex aerospace parts Printing replacements parts 	 Embedding additively manufactured electronics directly on parts Printing aircraft wings Printing complex engine parts Printing repair parts on the battlefield
Space	 Printing specialized parts for space exploration Printing structures using lightweight, high-strength materials Printing parts with minimal waste 	 Printing on-demand parts/spares in space Printing large structures directly in space, thus circumventing launch vehicles' size limitations

Figure 6 – AM applications in the Aerospace and Defense industry [38].

- 177 AM is already being used for a great variety of applications within the aerospace industry (Figure 6). In
- 178 particular, the design and manufacturing of lighter-weight parts play an important role for the
- aerospace industry. For instance, the following parts have already been manufactured additively:
- Structure parts for unmanned aircraft by SAAB Avitronics [15], [16];
- Special tools for the assembly [17];

182	 Customized interior of business jets and helicopters [15];
183	 Physical 3D mock-ups by Boeing [15];
184	Turbine blades [14];
185	 Windshield defrosters by AdvaTech Manufacturing [12];
186	• Swirler - fuel injection nozzle for gas turbine applications by Morris Technologies, Inc. (now GE)
187	In addition, AM-technologies are used for reparation and remanufacture of worn component parts, such
188	as turbine blade tips and engine seal sections e.g. by ROLLS ROYCE [18].
189	Different trends identified to be relevant for the A&D industry are listed below:
190	 Increasing usage of lightweight structures;
191	 Implementation of more organic features in designs for adding strength to components;
192	 Embedding additively manufactured electronics directly on parts [38];
193	 Increasing individualization of design and customization of the interior of aircraft;
194	• Intensified research in terms of developing new materials and differentiation features, e.g.
195	individual cabin layout;
196	 Application of AM-technologies for tooling and fixturing;
197	 High pressure on the fuel-reduction technologies, e.g. laminar flow;
198	Adaptive shapes, especially adaptive wings;

- 199 Table 3 provides an example on how AM enables weight reduction by optimizing design structure.
- 200

Table 3 – AM enables weight reduction by optimizing design structure [45].

Traditional Design	AM Optimized Design
A conventional steel buckle weights 0.34 lb (or 0	.26 lb when made of aluminum)
Titanium buckle designed with AM weighs 0.15 l	b – reduction of 55%
• For an Airbus 380 with all economy seating (853	seats), this would mean a reduction of 160 lbs
 Over the airplane's lifetime, 872 thousand US ga assuming a saving of 5,390 gallon per lb and airp 	llons of fuel or approx. US\$2.3 million could be saved, lane lifetime
 Project partners are Plunkett Associates, Crucible University of Exeter 	e Industrial Design, EOS, 3T PRD, Simpleware, Delcam,

201

202 2.1.2 Automotive Applications

- 203 Today, the automotive industry is already a major user of Rapid Prototyping equipment: AM-
- 204 technologies are being applied for manufacturing of functional prototypes and for small and complex

- 205 parts for luxury and antique cars [10]. It's mainly because new product development is critical for the
- automotive industry, but developing a new product is often a very costly and time-consuming process.
- 207 The automotive industry has been using AM technology as an important tool in the design and
- 208 development of automotive components because it can shorten the development cycle and reduce
- 209 manufacturing and product costs [4]. Especially, the motorsport sector constitutes an important field for
- 210 the application of AM-technologies, as here high performance and low weight play a central role [10].
- 211 Within the automotive industry, increasing competition reinforces the pressure for reducing the time-212 to-market. This challenges the automotive industry to secure and further expand the market share.
- Against this background, the automotive industry can derive great benefits from the application of AM-
- technologies, as this technology enables a rapid production of complex parts, including a wide range of
- 215 material properties.
- In 2013, the automotive industry contributed 17.3% to the total AM market volume (Figure 3) [2]. This
- corresponds to approximately \$531 million US dollars. Thus, the automotive industry is currently the
- 218 major user of AM, as it accounts significant market volume, compared to all examined industries [2].
- 219 However, the AM-market is still marginal, compared to the world market volume of the automotive
- industry, which amounted to \$2 trillion in 2013 [40].
- AM is already widely spread within the automotive industry: it is being used for a great variety of
- applications, such as concept modeling, functional testing, rapid manufacturing, and production
- planning across the automotive industry [19]. However, AM is currently only used for prototyping and
- direct manufacturing of small, complex and non-safety relevant components within small series, as
- process reliability and consistency of products is still limited [14]. Furthermore, the construction size
- plays a central role, as many parts are oversized for being manufactured by currently available AM-
- 227 machines.
- 228 Some examples for notable applications are named in the following:
- Testing part design to verify correctness and completeness of parts by BMW, Caterpillar,
 Mitsubishi [10], [20], [12];
- Parts for race vehicles, e.g. aerodynamic skins, cooling ducts, electrical boxes [21], [22], [15],
 [17];
- Pre-series components for luxury sport cars, e.g. intake manifolds, cylinder heads by
 Lamborghini [20], [19];
- Replacement of series parts that are defect or cannot be delivered, e.g. cover flaps by
 Lamborghini [20];
- Assembly assists for series production by BMW, Jaguar [12];
- Ducati engine by Stratasys, Inc. [41]

In the future, the automotive industry is expected to generate an immense demand for AM-equipment
(see Figure 7) [10], [40]. Further trends within the automotive industry are:

• Higher demand for lightweight structures [16];

- Increasing demand of replacement parts for antique cars [21];
- Raising desire for individual mobility [11];
- Electrification of the power train [11];
- Higher focus on sustainable mobility [11];
- Increasing importance of individual customer needs [11];
- Higher density of traffic [11].

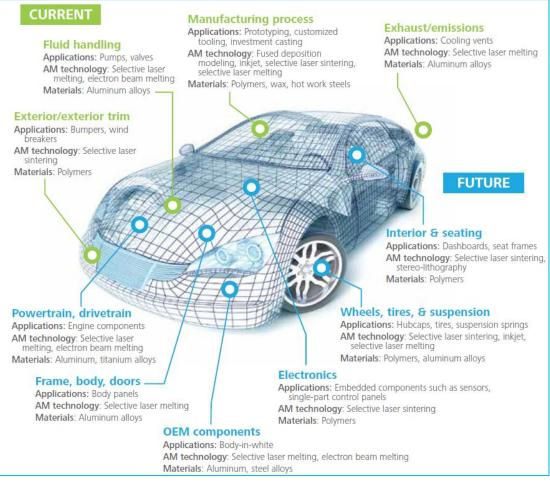


Figure 7 – Illustrative applications of AM in an automobile [40].

- 249 Delphi, a tier 1 automotive supplier, currently uses selective laser melting (SLM) instead of traditional
- 250 machining of aluminum die castings to make aluminum diesel pumps (Figure 8). Through the use of SLM,
- 251 Delphi not only was able to make the pump as a single piece—drastically reducing the part count and
- simplifying the assembly processes—it also reduced overall production costs. Producing pumps as a
- single piece also helped Delphi avoid several post-processing steps, resulting in a final product that is
- less prone to leakage [40], [49]. The pump housing shown in Figure 8 can be manufactured by
- conventional gravity casting and machining processes with a buy-to-fly ratio of 2:1. The same housing
- 256 (same geometry) can be produced by Selective Laser Melting (SLM) process with a significantly lower

DRAFT - PRE-DECISIONAL - DRAFT

buy-to-fly ratio (1.4:1). Table 4 compares the lifecycle energy consumption of a conventional production

system with that of a selective laser melting AM process for aluminum as well as steel housing. The energy savings are primarily the result of significantly reduced buy-to-fly ratio enabled by additive process.



Figure 8 – Delphi diesel engine pump housing using selective laser melting [49]

Table 4 – Mass and Energy comparison between automotive diesel engine pump housing (Delphi) manufactured by various pathways and materials [50]

Manufacturing Pathway	Gravity die casting - Al	Selective Laser Melting – Al	Selective Laser Melting – SS 316L
Material input (lb)	4.4	0.7	2.0
Final part mass (lb)	2.3	0.5	1.3
Life cycle stage			
Raw materials (kBtu)	305	64	68
Manufacture (kBtu)	5	28	87
Transportation (kBtu)	45	7	15
Use phase (kBtu)	324	73	209
End of life (kBtu)	1	0	0
TOTAL (kBtu)	681	173	379

2.1.3 Electronics Industry Applications

Electronics industry covers applications from mobile phones and computers to cars [10]. Electronics

products are often small in size, and therefore, high precision tools are required for the manufacturing

process. As technological advance is rapid, lifetimes of electronics are often short. Thus, new

manufacturing equipment is needed in short intervals. Using new and flexible manufacturing

DRAFT – PRE-DECISIONAL – DRAFT

- technologies such as AM technologies is appropriate to accelerate development processes and build
- times [10]. All in all, AM can enable manufacturing equipment that can meet the challenge of the rapid
- technological advance, and to rapidly turn the advancements into new products [19].
- 283 Furthermore, the electronics industry is characterized by product miniaturization. Against this
- 284 background, the integration of functions into structures is gaining importance. AM-technologies are
- suitable to meet these requirements though embedding electronics (circuits) into all kind of geometries[10].
- AM is already widely spread within the electronics industry. Especially, the production of manufacturing and tools equipment benefits from the deployment of AM. The production of embedded electronics represents another field of application. Furthermore, AM is already used for products such as:
- Embedding Radio Frequency Identification (RFID) devices inside solid metallic objects [10];
- Polymer based, three-dimensional micro-electromechanical systems by MEMS [10];
- Microwave circuits fabricated on paper substrates [10];
- All kind of grippers within automated production systems [10]
- The application potential for AM-technologies has been increasing significantly within the electronics production, as new polymers, and metal-based materials and inks have been emerging. Especially, inkjet
- 296 printing methods are forerunners for the application of AM technologies within the electronics industry.
- The total world market volume of electronics amounted to \$5 trillion in 2013 [44]. In 2013, the
- consumer electronics industry contributed 18% to the total AM market volume (Figure 3) [2]. This
 corresponds to approximately \$553 million US dollars [2].
- 300 Different trends identified to be relevant for the electronics industry are listed below [10]:
- Growing demand for accelerated product development requires shorter lead times of tooling;
- Focus on integration and services;
- Increasing demand for embedded electronics;
- Silicon electronics are increasingly becoming a key technology for information and communication technology;
- Miniaturization and functional integration of devices;
- Growing demand for smart microsystems;
- Emerging market for polymer electronics.
- 309 **2.1.4 Tool and Mold Making Industry**
- 310 Tooling includes moulds, dies and tools. The spectrum of tooling ranges from early-stage prototypes
- until full-scale production and is a capital and knowledge-intensive industry [16]. Aeronautics,
- 312 automotives, electronics, household equipment goods and micro-devices are some industrial products
- 313 wherein tooling contributes within the design and manufacturing process. Tooling is crucial for the

DRAFT - PRE-DECISIONAL - DRAFT

- 314 competitiveness, efficiency and robustness of the production system of final products, as it links final
- parts (products and components) and production equipment (machine-tools) [16].
- Today, the development and manufacturing of tooling is one of the most expensive and time consuming
- 317 steps within any manufacturing process. This is mainly due to complex geometries of final parts that
- require high accuracy and reliability, low surface roughness, and strong mechanical properties [19], [23].
- 319 Furthermore, tooling strongly depends on its further application, as different applications require
- 320 different materials, part volume, size etc. [16].
- 321 Within recent years, more and more companies have identified AM to be a promising technology to 322 save time and money [16]. AM can contribute in different ways within the tooling industry: On the one 323 hand, AM can be applied for the production of tooling. On the other hand, AM can function as tooling 324 substitute. Both deployment possibilities provide numerous advantages compared to conventional 325 manufacturing technologies. AM facilitates the manufacturing process, for instance regarding the 326 cooling channels within the tooling. Using traditional methods, the channels need to be drilled into the 327 tooling. Due to the notch effect, this process creates stress concentrations. This negative effect can be 328 counteracted by AM, as AM-technologies enable the production of tooling ("Rapid Tooling") with 329 integrated cooling channels in a single step, at lower costs and within a shorter time [10]. Thereby, the
- time-to-market can be reduced and the product development process can be shortened [10], [19].
- In 2006, U.S. tool, die, and mold shipments were at \$13.35 billion (\$5.5 billion worth of industrial mold
- manufacturing and \$7.85 billion worth of special die, tool, die set, jig, and fixture manufacturing). The
- U.S. tool, die, and industrial mold industry is comprised of approximately 6,300 small and medium-sized
- businesses that manufacture highly customized tools, dies, and molds for use with machine tools and
- other types of production machinery [46]. The tooling industry belongs to the secondary market of AM,
- which includes tooling produced from AM-patterns and AM-systems, as well as molded parts and
- castings. Since last few years, the AM-market for tooling has grown. In 2013, the total volume was
- around approximately \$172 million US dollars (5.6% of total AM-market, see Figure 4). Compared to the
- primary market volume, the AM-market volume of the tooling industry is considerable. Thus, the
- 340 manufacturing of tooling and molds is one of the most anticipated applications for AM [24].
- 341 Despite serious competition within the tooling industry regarding conventional technologies, AM is
- already widely spread within the tooling industry, as reflected by the positive market development [10].
- 343 Conventional manufacturing technologies can be replaced or even eliminated in many cases.
- Paradoxically, the AM-technology substitutes itself regarding this field of application, as additive
- manufacturing of final products lowers the demand for tooling within small series production [10]. An
- example for direct tooling is the Fused Deposition Modeling (FDM) process. Due to improved variety and
- 347 durability of AM-material, FDM can be applied to produce parts that require strength and durability. In
- 348 the following, further applications that have already been realized are mentioned:
- Universal tool holders with standardized casting insert pocket sizes [10] [15];
- Die casting forms [10];
- Injection molding tooling [19];

• Models for	investment casting [24];
--------------	--------------------------

- Fixtures for tooling [16];
- Tooling for prototyping of surgical devices [10].

355 The tooling industry can significantly benefit from AM, as AM can function as manufacturing technology 356 and as substitute for tooling. For instance, AM enables a considerably shorter development and 357 manufacturing process. This lowers the manufacturing costs significantly [25]. Thus, investments pay-off 358 within a shorter period. In addition, AM-technologies are already applied for the manufacturing of die-359 casting models and enable a fast creation of complex geometries and shapes with a minimum of manual 360 work [24]. Thereby, production times can be reduced and the quality of parts produced by using these 361 models can be increased significantly. Finally, the replacement and maintenance of tooling becomes 362 easier, faster and more cost-effective, especially as spare parts can be produced just-in-time.

The tooling industry is already one important industry for AM, as it can be used for manufacturing tooling as well as a substitute for expensive tooling equipment within different industries. However, within the recent years, the development of AM has been stagnating within the tooling industry, and less research on tooling applications has taken place [25]. The following trends have been identified for

- 367 the tooling industry:
- The demand for accelerated product development requires shorter lead times of tooling [10];
- Efforts are made to reduce the break-even time of tooling [10];
- Increasingly, shorter life cycles of tooling are required to increase production of low-volume
 niche products [10];
- The deployment of universal tool holders and higher use of multi-component techniques while
 manufacturing small parts are increasing [10].
- 374 **2.1.5 Building Sector Applications**

375 Currently, green homes prefabricated offsite save considerable resources over the average site-built 376 home. However, they're often shipped over long distances, upping the carbon footprint of even the 377 most environmentally friendly materials. Additive manufacturing processes potentially can remove this 378 problem. DUS Architects, a Dutch firm is aiming to use additive manufacturing to construct components 379 of a complete house on site, using equipment housed in a shipping container, and work through the 380 house room by room [26]. This building will then form the basis of a center for research into 381 architecture produced by additive manufacturing [26]. If the house is a success and the technology 382 honed, the architects hope that 3D printing could mark a new era in building houses. The cost of 383 transporting materials and waste could be cut using the technique and the final buildings could be 384 dismantled and moved in units, or completely recycled [47].

385 2.1.6 Biomedical Applications

AM is suitable to contribute within this field of application, as the technologies enable production of
items that are unique in terms of tailored to the patient's requirements. Due to these capabilities of AM,
there is great demand potential; especially equipment vendors can significantly benefit therefrom [15].

389 Research opportunities of AM technology in the biomedical field include the following: 390 Create design and modeling methods for customized implants and medical devices. 391 Develop viable Bio-AM (BAM) processes for fabrication of "smart scaffolds" and for construction • 392 of 3D biological and tissue models using living biologics. 393 Create computer-aided BAM including modeling, analysis and simulation of cell responses and 394 Medical research company Organovo makes functional human tissues using three dimensional • 395 "bio printing" technology [26]. In a press release dated 22 April 2013, they state that they "have 396 achieved excellent function in a fully cellular 3D human liver tissue." Organovo's three dimensional "bio printing" technology was selected as one of the "Best Inventions of 2010" by 397 398 TIME magazine. This is a major development in medical research and the potential impact these 399 developments may have on the health care industry is immense. cell-tissue growth behavior 400 [26].

In 2012, the market volume of the biomedical industry (implants and prosthetics) industry amounted to
\$121.6 billion, with an expected growth rate of 5.4 percent [42]. Regarding the AM-market, the medical
and dental industry, has a market share of approximately 13.7% [2]. This corresponds approximately to
\$420 million [2].

405 **2.1.7 Energy Applications**

406 Ample opportunities exist for AM technology to contribute to the area of energy, such as through the 407 rapid development and fabrication of prototypes to reduce the cost and lead-time of research and 408 development of new products, and the exploration of novel designs to improve the energy efficiency 409 and power density. AM is actively used in the manufacturing of fuel cells. For example, Bourell et al. [30] 410 [31] developed an SLS based process to fabricate the graphite composite bipolar plate, which is one of 411 the most important components in Polymer Electrolyte Membrane (PEM) fuel cells. By using SLS the 412 cost and lead-time of developing new bipolar plates can be reduced dramatically compared to 413 conventional methods such as injection molding and compression molding, in which expensive metal 414 molds have to be manufactured. AM technology also expands the design possibilities and makes it 415 easier to realize novel designs that might be able to improve energy efficiency and/or power density [4].

416 2.2 Challenges to Additive Manufacturing

To achieve a wider range of applications for AM, R&D efforts will need to overcome some key technicalchallenges, including the following:

- Process control: Feedback control systems and metrics are needed to improve the precision and
 reliability of the manufacturing process and to increase throughput while maintaining consistent
 quality [32].
- **Tolerances:** Some potential applications would require micron-scale accuracy in printing [11].
- Finish: The surface finishes of products manufactured using additive technology require further
 refinement. With improved geometric accuracy, finishes may impart corrosion and wear
 resistance or unique sets of desired properties.

- Validation and demonstration: Manufacturers, standards organizations, and others maintain
- high standards for critical structural materials, such as those used in aerospace applications.
 Providing a high level of confidence in the structural integrity of components built with additive
 technology may require extensive testing, demonstration, and data collection [11].
- Conventional Manufacturing Bias: Industry designers know the CM methods and use the
 conventional methods at a high level, so learning a new system faces resistance. Additionally
 many parts are optimized for CM, and facilities would need to slow production while installing
 AM systems [11].
- The AM processes also face an array of market level challenges [38]. Figure 9 offers a snapshot of keyAM market opportunities as well as challenges.



Figure 9 – AM opportunities and challenges [38].

445

446 **2.3 Research and Development in Additive Manufacturing**

447 Additive manufacturing continues to be a hot topic for research, driven by organizations like the

- 448 National Additive manufacturing Innovation Institute (NAMII) (also called America Makes) and
- 449 Manufacturing Demonstration Facility (MDF) at ORNL.
- 450 The following list covers the overall objectives of current R&D efforts in AM [2].
- The freedom of design for the manufacturing parts efforts to produce meso-scale features,
 such as cellular structures, optimal designs, and textiles with repeated unit cells. A line of
 research dealing with micro-scale part production is also surfacing.
- **Sustainability** Energy consumption, water use, and waste production are being studied.
- Supply chain management and logistics Many studies and reports currently underway look at
 AM from the context of the ongoing changes it is causing in the manufacturing industry and
 society in general. The effects of a disaggregated supply chain on the delivery of products and

- 458 services, and the location and nature of jobs associated with those effects, are examples that 459 are becoming increasingly prevalent.
- Qualification, validation, and verification of AM parts The increase is associated with the
 growing numbers of AM parts being used in service applications, particularly in the safety critical areas of aerospace and biomedical.

The pervasive topics for AM research covered in the 2009 Roadmap for Additive Manufacturing [15] arebriefly described below.

465 **2.3.1 Design**

The unique capabilities of AM processes, including their ability to fabricate complex shapes, tailor materials and properties, and handle functional complexities, greatly enhance the freedom of designers to explore novel applications of this technology. However, it is not easy for designers to take advantage of these capabilities. Industry has yet to improve design to the point where it covers the full range of resources manufacturing facilities require [15]. To address this issue, the following developments are needed:

- Create conceptual design methods to aid designers in defining and exploring design spaces
 enabled by AM, methods for simultaneous product-process design and multifunctional design,
 and methods by which to assess lifecycle costs and impacts of parts and products fabricated by
 AM [15].
- 476 Produce a new foundation for computer-aided design systems to overcome the limitations of
 477 existing solid modeling in representing complex geometries and multiple materials [15].
- Composable simulation capabilities for primitive shapes, materials, material compositions, etc.,
 multi-scale modeling and inverse design methodologies to assist in navigating complex process structure-property relationships, and improved finite element analysis software that can make
 use of such capabilities [15].
- Create methods to model and design with variability: shape, properties, process, etc. [15].
- 483 2.3.2 Process Modeling and Control

The ability to achieve predictable and repeatable operations is critical. Process variability must be
reduced, as must the sensitivity to process variations. To achieve this, research in the following areas is
needed:

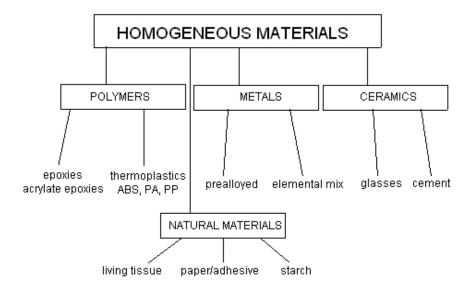
- 487 Develop predictive process-structure-property relationships integrated with CAD/CAE/CAM
 488 tools [15].
- 489 Create closed-loop and adaptive control systems with feed-forward and feedback capabilities.
 490 Control system algorithms must be based on predictive models of system response to process
 491 changes [15].
- Produce new sensors (process, shape/precision/surface finish) that can operate in build
 chamber environments and sensor fusion methods [15].

DRAFT – PRE-DECISIONAL – DRAFT

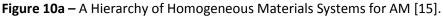
- Develop modeling systems that combine design and manufacturing. The ability to predict
 manufacturing outcomes would decrease defects and increase part quality [32].
- 496 2.3.3 Materials, Processes and Machines
- 497 Research opportunities in AM materials, processes and machines include the following:
- Develop a better understanding of the basic physics of AM processes to capture the complexity
 in the multiple interacting physical phenomena [15].
- Processes based on scalable and fast material processing methods, such as processes that can
 fabricate a line (e.g., ink-jet printing) or area (e.g., mask-projection) to greatly increase machine
 throughput [15].
- Create new, open-architecture controllers for AM machines and the development of reconfigurable, standard machine modules that could impact on the field [15].
- Exploit unique AM characteristics to produce epitaxial metallic structures, fabricate parts with
 multiple and functionally gradient materials, and embed components (e.g. sensors and
 actuators) during fabrication processes [15].
- Develop screening methodologies to answer the question as to why some materials are
 processable by AM and some are not [15].
- Develop tools for AM fabrication of structures and devices atom by atom and design for nano manufacturing [15].
- Develop and identify sustainable (green) materials including recyclable, reusable, and
 biodegradable materials [15].
- Develop a shared, standardized third-party data repository that contains AM material standards
 for data format and analysis and leads to proper choice of AM materials [32].
- Develop standards and protocol for a round-robin build and materials testing [32].

517 Materials play a key role in all AM processes. Material requirements are impacted by the need to create 518 feedstock, to be processed successfully by the fabricator coupled with post processing, and to manifest 519 acceptable service properties [15]. While individual AM processes are limited to varying degrees based 520 on these requirements, in broad terms, an impressive variety of materials may be processed using AM.

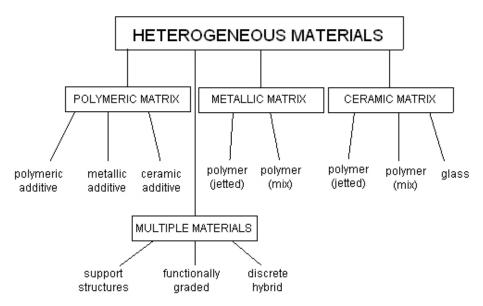
521 Figure 10a shows a hierarchy of homogeneous material systems that have been demonstrated using AM



522 [15]. Figure 10b lists heterogeneous materials [15].



523





524

- Biological composites represent an additional category to the hierarchy of materials. They have
 distinct structures on the nanometer scale that increase desirable properties such as toughness
 and strength. More R&D is needed to study rapid printing of macroscopic composites [35].
- AM has potential to improve on CM methods for complex parts made out of metal. AM can
 reduce waste by repairing worn metal (ex. Titanium) parts and by wasting less metal (ex. Steel)
 during manufacture of complex parts [36].

531 **2.3.4 Energy and Sustainability related Implications**

- 532 AM technology can save material and energy usage and lessen environmental burden compared with
- 533 conventional manufacturing processes. Research opportunities relating to energy and sustainability
- 534 include the following:
- Design energy system components to take advantage of AM capabilities [15].
- Pursue Maintenance, Repair, and Overhaul (MRO) as a potential AM application [15].
- Develop equitable indicators for measuring sustainability in AM processes and products [15].
- Develop cradle-to-grave lifecycle inventory of engineering materials for AM processes [15].
- 539 Identify sustainable engineering materials for AM
 540 processes [15].
- 541 For example, LEAP jet engine from GE and Snecma 542 incorporates fuel nozzles printed with laser sintering (see 543 Figure 11) [48]. Conventional manufacturing process welds 20 parts to produce the fuel nozzle, while AM produces a single 544 545 piece that is 25% lighter, five times more durable, and reduces 546 fuel burn by 15% [33]. R&D in AM design tools enables 547 industry to redesign parts for increased energy efficiency. With 548 more than 6,700 orders from 20 countries, adding up to nearly 549 \$96 billion (U.S. list price), the LEAP is GE Aviation's best-550 selling engine in history [48]. GE's new plant in Auburn will be 551 using direct metal laser melting (DMLM). The \$50 million plant will operate several additive manufacturing machines 552 553 simultaneously to meet demand, while employing

approximately 300 workers at full capacity [48].



Figure 11 – The 3D-printed jet engine nozzles are five times more durable than the previous model [48].

555 **2.3.5 Education**

554

556 557 558	 Develop university courses, education materials, and curricula at both the undergraduate and graduate levels, as well as at the technical college level [15]. Develop training programs for industry practitioners with certifications given by professional
559	societies or organizations [15].
560	2.3.6 Development and Community
561	• Reduce machine, material and servicing costs to ensure the affordability of AM in relation to
562	conventional manufacturing [15].
563	• Develop and adopt internationally recognized standards (such as those recently initiated by
564	ASTM Committee F42) which are useful to product, process and material certification [15].

565 **2.3.7 National Test-bed Center:**

Establish a national test-bed center with distributed AM machines and/or expert users to
 leverage equipment and human resources in future research and to exemplify the cyber enabled manufacturing research concept [14].

3. Program Considerations to Support R&D

570 **3.1 Public and Private Sector Activities to Date**

- 571 The Figure 12 shows the growth in issued
- 572 patents since 1995 and growth in patent
- applications since 2001. In 2013, the number
- of issued patents related to AM continued to
- increase linearly, while the number of patentapplications decreased by 38 (4%). The
- 576 applications decreased by 38 (4%). The
- 577 number of patent applications had been
- increasing linearly since 2009 [2].
- 579 Non-competitive collaboration has played an
- important role in the development of the
- 581 AM industry. The type of collaborations
- 582 include user groups, online forums, and
- 583 social media, industry roadmaps, industrial
- 584 consortia, and even conferences and other
- 585 events. Collaborations also occur among
- 586 educational entities and working groups

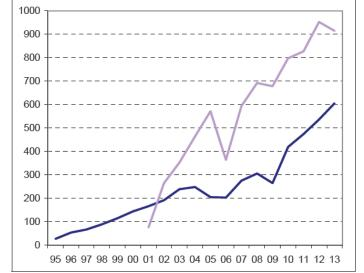


Figure 12 - AM Patents Submitted in Issued [6].

587 dedicated to establishing AM industry standards and educational curricula.

588 The following groups or organizations are playing important role in research and development of AM 589 processes and technologies.

- 590 America Makes
- U.S. Government Interagency AM Working Group
- 592 Additive Manufacturing Consortium
- Direct Manufacturing Research Center (DMRC)
- ASTM International Committee F42
- Project TEAM (Technician Education in Additive Manufacturing)
- U.S. Government Sponsored R&D
- NSF Basic Research on Existing AM Technology
- 598 Department of Defense
- U.S. National Laboratories (MDF at ORNL, LLNL)

4. Risk and Uncertainty, and Other Considerations

601 Identify and describe issues related to the following:

602 4.1 Risk and Uncertainty Issues

- AM industry may face intellectual property issues. It is likely that cheap access to additive
 manufacturing will further strengthen the power of internet distribution brands and channels at
 the expense of the originators of novel products [26]. The original data files created for the
 design of a product are difficult to protect by copyright law and dealing with misuse of these
 files could be legally difficult. Much more problematic will be the creation of "rival" data files to
 create objects very similar to the original protected product where the scope of protection for
 the same work may vary in different countries [26].
- AM industry may need to deal with product liability issues. Collaboration and cooperation will
 be needed between original manufacturer, third party manufacturer, retailer, and regulator. In a
 world where additive manufacturing becomes commonplace, it will be up to the consumer to
 check that they are buying product design software from a reputable, traceable source. In that
 way, they will have recourse should a product they produce be defective and/or cause damage
 or injury [26].
- The variety of new materials introduced to AM (epoxy resins, elastomers, etc.) need additional
 studies to determine the long-term effects on humans and the environment [5].
- R&D into the solvents to remove AM material is needed because uncertainty exists over the
 environmental hazards, toxicity, and chemical degradation of current solvents [5].
- 620 **4.2 Technology characteristics impact policy**
- The sale of digital AM intellectual property such as STL files needs new tax regulatory policies,
 and state sales tax policies will need revision [29].
- AM supply chain developments will need definitions of taxable events for supplier and buyer[29]
- Economic unbalances should be investigated due to a decreased need for labor in
 manufacturing, and a change in global manufacturing [29].
- Open source AM technology would allow further development and improvement on the
 technology, but companies often protect IP to regain investments made in AM technology [29].
- 5. Sidebars and Case Studies

629 5.1 Case Study 1 – Application of AM technology for Robotic Systems

- Army PETMAN is an anthropomorphic robot designed for testing chemical protection clothing.
 Natural agile movement is essential for PETMAN to simulate how a soldier stresses protective
 clothing under realistic conditions. Boston Dynamics teamed up with ORNL in developing fully
 anthropomorphic android for in-situ testing of chemical and biological PPE. ORNL developed
 arms and hands using additive manufacturing technology. The PETMAN system has integrated
 sensing (chemical), perspiration, thermal management and control (hydraulics) and parts have
 complexity that would not be possible with conventional machining
- 637 Summary bullets:

- All components produced by additive manufacturing
- 639 25-lbs total weight, 60" long arm
- 640 Neutrally buoyant without floatation
- Fluid passages integrated into structure
- 7 degrees of freedom with 180 degree rotation at each joint
- Custom thermal valves for energy efficiency
- 644



Robotic arm provided as backdrop in the White House as President Obama announced new two manufacturing innovation institutes.





- 5.2 Case Study 2 Large-Scale, Out-of-Oven Additive Manufacturing 646 647 Big Area Additive Manufacturing (BAAM) – The driving vision for BAAM is a system that is unbounded by a build envelope and is capable of building thermoplastic parts outside of a 648 controlled heat and atmospheric environment. The BAAM system combines melting, compounding, 649 650 and extrusion through a material head attached to a large multi-axis robotic arm or a 3-axis gantry. 651 Instead of pre-extruded filament feedstock, industry standard materials are used, such as injection-652 molding pellets, powders, fiber reinforcements, and specialty additives. An important part of the system is the inclusion of CNC milling to smooth the low-resolution surfaces. 653
- 654 Summary bullets:
- Pellet-to-Part Pelletized feed replaces filament to enable 50x reduction in material cost

- Deposition rate 100x commercially available systems
- Tooling, UAVs, and robotics applications
- Prototype system 8'x8'x8' build volume

659

Huge initial interest by aerospace and composites industry









6. References

663	1.	The ASTM International Committee F42 on Additive Manufacturing Technologies.
664		http://www.astm.org/COMMITTEE/F42.htm.
665	2.	Wohlers Report 2014 – 3D Printing and Additive Manufacturing State of the Industry, Annual
666		Worldwide Progress Report, Wohlers Associates, 2014.
667	3.	Huang, S., Liu, P., Mokasdar, A., Hou, L.,2013. Additive manufacturing and its societal impact: a
668		literature review. International Journal of Advanced Manufacturing Technology. Vol. 67. Pp.
669		1191-1203
670	4.	Additive Manufacturing: Technology, Applications and Research Needs, Nannan Guo and Ming
671		Leu, Frontiers of Mechanical Engineering, September 2013, Volume 8, Issue 3, pp 215-243.
672	5.	Additive Manufacturing: Pursuing the Promise – DOE's Advanced Manufacturing Office (AMO).
673		https://www1.eere.energy.gov/manufacturing/pdfs/additive_manufacturing.pdf
674	6.	The Economist, "The Printed World: Three-dimensional printing from digital designs," 10
675		February 2011. www.economist.com/node/18114221
676	7.	Petrovic, V., Gonzales, J., Ferrando, O., Gordillo, J., Puchades, J., Grinan, L., 2011. Additive
677		layered manufacturing: sectors of industrial applications shown through case studies.
678		International Journal of Production Research. Vol. 49, Pp. 1061-1079.
679	8.	Sachin Nimbalkar, Daryl Cox, Kelly Visconti, and Joseph Cresko, Life cycle energy assessment
680		methodology and additive manufacturing energy impacts assessment tool, Proceedings from
681		the LCA XIV International Conference, October 6-8, 2014, San Francisco, CA, pp 130-141.
682	9.	Energy and Emissions Saving Potential of Additive Manufacturing: The Case of Lightweight
683		Aircraft Components, Runze Huang, Matthew Riddle, et. al. 2014.
684	10.	DMRC 2011 – Thinking ahead the future of additive manufacturing – analysis of promising
685		industries, Dr. I. J. Gausemeier, et.al., Heinz Nixdorf Institute, by order of Direct Manufacturing
686		Research Center (DMRC), 2011.
687	11.	Bullinger, H., Technology Guide - Principles, Applications, Trends. Springer, Berlin, 2009.
688	12.	Wohlers Report 2006 – Rapid Prototyping and Manufacturing State of the Industry. Wohlers
689		Associates Inc., United Stated of America, 2006.
690	13.	World Rapid Prototyping Equipment Markets. Frost & Sullivan, 2007.
691	14.	Bourell, D.; Leu, M.; Rosen, D., Roadmap for Additive Manufacturing – Identifying the Future of
692		Freeform Processing, 2009.
693	15.	Wohlers Report 2003 – Rapid Prototyping, Tooling & Manufacturing State of the Industry,
694		Wohlers Associates Inc., United Stated of America, 2003.
695	16.	Wohlers Report 2010 – Additive Manufacturing State of the Industry. Wohlers Associates Inc.,
696		United States of America, 2010.
697	17.	Wohlers Report 2007 – State of the Industry. Wohlers Associates Inc., United Stated of America,
698		2007.
699	18.	Additive Value – Phil Reeves, Managing Director of Econolyst, reviews the 4th International
700		Additive Manufacturing Conference. MWP, September 2009, Centaur Communications, London,
701		p. 44-45.

702	19.	Frost & Sullivan: World Rapid Prototyping Equipment Markets. Frost & Sullivan, 2007.
703	20.	Cevolini, L.: Parts that go on the Final Car. International Conference on Future Industrial
704		Applications of Additive Fabrication, 2006, Euromold 2006, Frankfurt.
705	21.	Cevolini, L.: Rapid Manufacturing with carbon reinforced plastics: applications for motor sport,
706		aerospace and automotive small lot production parts. Whitepaper, 2006.
707	22.	Cevolini, L.; Testoni, G.; Davis, S.: Rapid Manufacturing application: Motorbike dash assembly
708		made of WINDFORM [®] XT and SLS Technology. 8th-Annual SPE Automotive Composites
709		Conference & Exhibition (ACCE), 16 18. September 2008, Michigan.
710	23.	CustomPart.net: Additive Fabrication. USA, 2009. Under:
711		http://www.custompartnet.com/wu/additive-fabrication, Accessed on January 15, 2015.
712	24.	Frost & Sullivan: Advances in Rapid Prototyping. Frost & Sullivan, 2008.
713	25.	Wohlers Report 2009 – State of the Industry. Wohlers Associates Inc., United Stated of America,
714		2009.
715	26.	How to explore the potential and avoid the risks of additive manufacturing, Mayer-Brown, 2013
716		Report.
717	27.	NASA's space launch system using futuristic technology to build the next generation of rockets
718		by Bill Hubscher. Available at <u>http://phys.org/news/2012-11-nasa-space-futuristic-technology-</u>
719		rockets.html.
720	28.	Wohlers Report 2000 – Rapid Prototyping, Tooling & Manufacturing State of the Industry,
721		Wohlers Associates Inc., United Stated of America, 2000.
722	29.	Cozmei, C., Caloian, F.,2012. Emerging markets queries in finance and business: Additive
723		manufacturing flickering at the beginning of existence. Procedia Economics and Finance. Pp.
724		457-462.
725	30.	Bourell D L, Leu M C, Chakravarthy K, Guo N, Alayavalli K. Graphite-based indirect laser sintered
726		fuel cell bipolar plates containing carbon fiber additions. CIRP Annals-Manufacturing
727		Technology, 2011, 60(1): 275–278
728	31.	Guo N, Leu M C. Experimental study of polymer electrolyte membrane fuel cells using a graphite
729		composite bipolar plate fabricated by selective laser sintering. In: Proceeding of the Solid
730		Freeform Fabrication Symposium. Austin, TX, 2012
731	32.	National Institute of Standard and Technology. 2013. Measurement Science Roadmap for Metal-
732		Based Additive Manufacturing.
733	33.	GE Capital Fall 2013, "Industry Research Monitor: Additive Manufacturing,"
734		http://www.americas.gecapital.com/GECA_Document/Additive_Manufacturing_Fall_2013.pdf
735	34.	Beyer, C., 2014. Strategic Implications of Current Trends in Additive Manufacturing. American
736		Society of Mechanical Engineers
737	35.	Dimas, L., Buehler, M., 2014., Modeling and additive manufacturing of bio-inspired composites
738		with tunable fracture mechanics properties. Royal Society of Chemistry
739	36.	Dey, N., Liou, F., Nedic, C., 2012. Additive Manufacturing Laser Deposition of Ti-6Al-4V for
740		Aerospace Repair Applications. International SFF Symposium.
741	37.	Hofmann, D., Kolodziejska, J., Roberts, S., Otis, R., Dillon, R., Suh, J., Liu, Z., Borgonia, J., 2014.
742		Compositionally graded metals: A new frontier of additive manufacturing. Journal of Materials
743		Research. Vol. 29, Issue 17, Pp. 1899-1910.

744 3	8. Deloitte analysis; CSC, 3D printing and the future of manufacturing, 2012.
745 3	9. 2014 Global aerospace and defense sector financial performance study, Deloitte University
746	Press, July 2014. Available at
747	https://www2.deloitte.com/content/dam/Deloitte/global/Documents/Manufacturing/gx-mfg-
748	2014aandd-global-financial-performance-study.pdf.
749 4	0. Craig A. Giffi, Bharath Gangula & Pandarinath Illinda, 3D opportunity for the automotive
750	industry, Deloitte University Press, May 2014. Available at http://dupress.com/articles/additive-
751	manufacturing-3d-opportunity-in-automotive/?id=us:2el:3dc:dup707:awa:dup.
752 4	1. Ducati – Motorcycle maker accelerates engine design with FDM prototyping, Stratasys. Available
753	at http://www.stratasys.com/resources/case-studies/automotive/ducati.
754 4	2. Glenn H. Snyder, Mark J. Cotteleer, and Ben Kotek, 3D opportunity in medical technology,
755	Deloitte University Press, April 2014. Available at <u>http://dupress.com/articles/additive-</u>
756	manufacturing-3d-opportunity-in-medtech/?top=4#sup-0.
757 4	3. Benjamin Grynol, Disruptive Manufacturing – The effects of 3D printing, Deloitte University
758	Press, 2013.
759 4	4. <u>www.statista.com</u> .
760 4	5. Additive Manufacturing – A game changer for the manufacturing industry?, Roland Burger,
761	Munich, November 2013. Available at
762	http://www.rolandberger.com/media/pdf/Roland_Berger_Additive_Manufacturing_20131129.
763	<u>pdf</u> .
764 4	6. Industrial Tools, Dies, and Molds – Industry Assessment by International Trade Administration.
765	Available at http://www.trade.gov/static/doc_Assess_ToolsDiesMolds.asp .
766 4	7. The 3D printed HOUSE: Technology is being used to construct an entire building - including the
767	furniture - in Amsterdam. Read more: http://www.dailymail.co.uk/sciencetech/article-
768	2594234/The-3D-printed-HOUSE-Technology-used-construct-entire-building-including-furniture-
769	Amsterdam.html#ixzz3QnSIr3KI.
770 4	8. World's First Plant to Print Jet Engine Nozzles in Mass Production, July 15, 2014. Available at
771	http://www.gereports.com/post/91763815095/worlds-first-plant-to-print-jet-engine-nozzles-in.
772 4	9. SLM is an additive manufacturing technique that fuses fine metallic powder using high power
773	laser to create products. For Delphi's use of SLM, see FESPA, "3D printing, additive
774	manufacturing and drivers for adoption," October 23, 2012,
775	http://www.fespa.com/news/industry-news/3d-printing-additivemanufacturing-and-drivers-for-
776	adoption-fespa.html, accessed January 17, 2015.
777 5	0. Delphi – Atkins Project. Pump Housing Environmental Report. Available at
778	http://www.enlighten-toolkit.com/App_Themes/Enlighten/Documents/PumpHousing-
779	processes.pdf.