COMPENDIUM FOR AMI IN REVIEW

(in

Supporting Reports from Analysis



Advanced Grid Research

OFFICE OF ELECTRICITY US DEPARTMENT OF ENERGY

COMPENDIUM I: Filing Document Details and Notes

As part of the analysis of regulatory filings, a database with over 250 relevant proceedings related to AMI deployment, cost recovery, commission rulemakings, smart grid reports, and other topics was developed. The following report compiles information from the more than 640 documents that were reviewed. It is organized alphabetically by state and provides links to significant documents from each proceeding along with the relevant page numbers and specific testimony presented. The following information is included in the report:

- AMI policy summary for each state
- Links to notable state-level resources
- Research category (detailed or summary)
- Annual revenue in billions of U.S. dollars (per EIA 2018 Form data)
- Regulatory structure/class
- Year of AMI proposal
- The type of benefits and cost included
- Decision status (as of December 2019): approved (app), denial (deny), settlement (sett) or decision pending (pend)
- Number of meters deployed (per EIA 2018 Form 861)
- Overview of utility-specific AMI proceedings, activity, etc.
- Proceeding details, including abbreviated titles, docket number, year of filing, and link
- Proceeding Type, organized by category
 - AMI proposal: docket with request for AMI or other AMI information
 - Rulemaking: commission investigation/rulemaking related to AMI
 - Cost recovery: AMI cost recovery or rate case information
 - Tech upgrades: related technology upgrades to meter systems and related infrastructure
 - Report: AMI or smart grid reports
 - Opt-out: dockets which address opt-out issues
 - Reference: supplementary dockets which reference AMI
- Summary of key documents filed in the proceeding with filing date, link, and page numbers for relevant information

AR

AR

In October 2008, the Arkansas PSC opened an exploratory docket to explore the expanded development of Sustainable Energy Resources (SER) in order to create a Sustainable Energy Resources Guide. This case requested utility comments and created workshops relating to smart grid, demand response, and AMI development. In 2010, the state established a docket to house utility smart grid reports.

Notable Resources: Exploratory Docket: https://e9radar.link/1kh

erg	gy Arkansas Ent	tergy				Detai
	Class		Year	ben/cost/net	app./deny/set/pend	AMI <u>Meters</u>
,	Integrated		2016	• • •		511
nm	Plan, which August 2017 agreement. Education N	included an outage 7, Entergy, commis The settlement wa	e manageme sion staff, an is approved i	ent and distribution nd the attorney ge in October 2017, a	three-phase/five-yea n management syster neral submitted a set nd Pre-Deployment (Capproved the educa	n. In tlement Customer
	Proceeding	:	Year	Туре		url
	Entergy AM 16-060-U		2016	AMI Proposal	http://e9rada	
	its territory stated that	. The plan included	l a MDMS, an minal net be	n update to its OM enefit of \$431M or	ion to deploy AMI thr S and a new DMS. En a net present value o wards.	tergy
	In Septemb its territory stated that	r. The plan includec their plan has a nc t also contains upd	l a MDMS, an minal net be	n update to its OM enefit of \$431M or ate schedule after	S and a new DMS. En a net present value o wards.	tergy f \$232M.
	In Septemb its territory stated that This docket	r. The plan included their plan has a no t also contains upd Testimony Direct Testimony	a MDMS, an ominal net be ates to the ra of Jay A. Le	n update to its OM enefit of \$431M or ate schedule after 9/19/2016	S and a new DMS. En a net present value o wards. https://e9radar t, Regulatory Policy, I	tergy f \$232M. :.link/e73ac
	In Septemb its territory stated that This docket	r. The plan included their plan has a no t also contains upd Testimony Direct Testimony Arkansas, Inc. on The Lewis test derived. p. 9 h operational be	a MDMS, an ominal net be ates to the ra behalf of En timony inclus as a summa enefits; each	a update to its OM enefit of \$431M or ate schedule after 9/19/2016 wis, Vice Presiden tergy Arkansas, In des the CBA and c ry chart of AMI be	S and a new DMS. En a net present value o wards. https://e9radar t, Regulatory Policy, I c. description of how be mefits, p. 10 describes nethodology explaine	tergy f \$232M. :.link/e73ac Entergy nefits are
	In Septemb its territory stated that This docket Document:	r. The plan included their plan has a no t also contains upd Testimony Direct Testimony Arkansas, Inc. on The Lewis test derived. p. 9 h operational be	a MDMS, an ominal net be ates to the ra behalf of En timony inclus as a summa enefits; each	a update to its OM enefit of \$431M or ate schedule after 9/19/2016 wis, Vice Presiden tergy Arkansas, In des the CBA and c ry chart of AMI be category has its n	S and a new DMS. En a net present value o wards. https://e9radar t, Regulatory Policy, I c. description of how be mefits, p. 10 describes nethodology explaine	tergy f \$232M. :.link/e73ac Entergy nefits are s ed. P. 12
	In Septemb its territory stated that This docket Document:	 The plan included their plan has a not t also contains upd Testimony Direct Testimony Arkansas, Inc. on The Lewis test derived. p. 9 h operational be notes the 90% Application Application for an 	a MDMS, an ominal net be ates to the ra behalf of En timony inclue as a summa enefits; each 6 O&M and 10 n Order Findi oe in the Pub	a update to its OM enefit of \$431M or ate schedule after 9/19/2016 wis, Vice Presiden tergy Arkansas, In des the CBA and c ry chart of AMI be category has its n 0% capital addition 9/9/2016 ing the Deploymen olic Interest and Ex	S and a new DMS. En a net present value o wards. https://e9radar t, Regulatory Policy, I c. description of how be enefits, p. 10 describes nethodology explaine ns ratio.	tergy f \$232M. :.link/e73ac Entergy nefits are sed. P. 12 ar.link/7a1af ring

1.2

AR

Document: 2019 Report

Public version of Entergy Arkansas, LLC submits 2019 Advanced Metering Infrastructure Reporting Requirements.

4/30/2019

States achieved costs and benefits so far.

Document:	Order	10/30/2017	https://e9radar.link/j84	
Order Approving Settlement Agreement				
Approval of the Joint Motion (AMI)				

Document: Testimony 9/19/2016 https://e9radar.link/2934e

> Direct Testimony Of Richard C. Riley President And Chief Executive Officer Entergy Arkansas, Inc.

The Riley testimony elaborates on why AMI should be implemented now, why it is in the public interest, and more. P. 9-11 provides context, and p. 15 on explains consumer benefits in greater detail

Document: Testimony

9/19/2016 https://e9radar.link/6281b

Direct Testimony of Oscar D. Washington, Vice President, Customer Service, Entergy Arkansas, Inc. on behalf of Entergy Arkansas, Inc.

The Washington testimony discusses customer service and operational benefits (p. 9), future benefits (like grid resiliency, p. 16), and additional expected [qualitative] benefits (p. 26-34; p. 28 elaborates how consumption and peak capacity reduction are achieved)

Document: Testimony

9/9/2016

https://e9radar.link/j4z

Direct Testimony of Rodney W. Griffith, Director, AMI Implementation, Entergy Services, Inc. on behalf of Entergy Arkansas, Inc.

Griffith technology and O&M costs. p. 9 lists 9 categories of qualitative/future benefits (CVR, dynamic pricing, etc.), switching processes (p. 36). Also includes the Preliminary Deployment Schedule in Table 1, p. 12, and AMI Deployment costs and details starting on p. 42, Table 2

Utility	/ Holding Company				Analysis
Oklah	ioma Gas & Electric Co OGE				Summary
\$B	Class	Year	ben/cost/net	app./deny/set/pend	AMI <u>Meters</u>
\$0.2	Integrated		• • •		68,732

Summary In 2009 OG&E began a demonstration project, regarded as "Phase I" of its planned systemwide deployment. In December 2010, OG&E submitted its application for Smart Grid development, which cites OG&E's 2009 award of a \$130M DOE smart grid investment grant for implementation in Arkansas and Oklahoma. OG&E committed to the DOE to spending \$357.4M over a three-year period (2010-2012). The project was approved in August 2011.

AR

Analysis

https://e9radar.link/4go

Proceeding:	Year	Туре	url
OG&E Smart Meter	2010	AMI Proposal	http://e9radar.link/8zpp
10-109-U			

OG&E notes that it deferred its need for fossil fuel generation until after 2020, and its Smart Grid projects will help reduce system capacity needs by 300-400 MW. OG&E has already approved the deployment and cost recovery for meter deployment in all of its Oklahoma territory. OG&E also notes that it won a \$130M federal grant for deployment of Smart Grid technology, and this will alleviate 36% of the capital investment and O&M expense for AK. The company notes urgency in getting approval done on a timeline so that meters are installed in time to use the federal grant. The DOE grant covered 36% of total costs of deployment. In August 2011, the commission accepted the settlement agreement and implemented several filing requirements, including details on costs, a customer education plan, and other items.

Document:	Rebuttal Testimony	5/20/2011	https://e9radar.link/6i2		
	Direct Testimony of J. Richard Hornby, Synapse Energy Economics, Inc., on behalf of The General Staff of the Arkansas Public Service Commission				
	Consultant, hired by commissio calculation of benefits on p. 11-1		e Scott testimony, esp.		
Document:	Testimony	12/17/2010	https://e9radar.link/53y		
	Direct Testimony of Bryan J. Scott Company	on behalf of Oklaho	oma Gas and Electric		
	NPV table on p. 16, Table 9. P. 1	3-17 list out AMI be	nefits and avoided costs		
Document:	Order Approving Settlement	8/3/2011	https://e9radar.link/8hd		
	Order approving settlement agree	ment			
	Lists future reporting requirement	ents and metrics in	p. 36, Attachment 2		
Document:	Application	12/17/2010	https://e9radar.link/lyz		
	Application Of Oklahoma Gas And Commission Granting Pre-approva In Arkansas And Authorization Of A	l Of Deployment Of	Smart Grid Technology		
	Describes history of AMI with C	G&E, federal grant,	and more		
Document:	Testimony	12/17/2010	https://e9radar.link/ub9		
	Direct Testimony of Jesse B. Langs Company	ton on behalf of Ok	lahoma Gas and Electric		
	Primarily discusses benefits. P. avoided truck rolls, p. 6 storm o benefits (GHG), p. 10 demand r	lamage response, p	. 9 environmental		
Document:	Testimony	12/17/2010	https://e9radar.link/i0x		
	Direct Testimony of Kenneth Grant on behalf of Oklahoma Gas and Electric Company				
	Explains some AMI costs; p. 14 s differences in meter installation				

AR

ΑZ

In 2013, a commission-requested study found that "exposure to electric meters is not likely to harm the health of the public," though some opponents cite weak associations described in the report. In 2014, over 20,000 APS customers refused smart meter installments.

Notable Resources: Removal of opt-out: https://e9radar.link/j0z3 Smart Meter Criticism: https://e9radar.link/hvov ADHS Report: https://e9radar.link/ofzx

Utility	/ Holding Company				Analysis
Arizo	na Public Service Pinnacle West				Summary
\$B	Class	Year	ben/cost/net	app./deny/set/pend	AMI <u>Meters</u>
\$3.5	Integrated	2008			1,215,804

Summary Arizona Public Service Co. (APS) began installing automated metering systems in its service territory in 2001. In 2004, the company began a formal pilot program, and in 2006 APS began a phased deployment of smart meters in specific areas of their territory. In March 2013, APS proposed an opt-out tariff which was rolled into its 2015 rate case. APS completed the deployment of 1.2M meters in March 2016.

Notable Resources: APS AMI Data in use: https://e9radar.link/psz

Proceeding:	1	Year	Туре	url
Smart Meter and Privacy <i>RU-000004</i>	Customer Information	2014	Rulemaking	http://e9radar.link/bm3k
Description:				
	2014, commission staff for smart meter inform	•		igate definitions and
Document:	Memo 1		6/24/2019	https://e9radar.link/u39
	Staff's Miscellaneous N	lemos		
	Draft rulemaking			
Document:	Memo 2		6/24/2014	https://e9radar.link/icl
	Staff's Miscellaneous			

Draft rulemaking by different commissioners

ΑZ

Proceeding:	Year	Туре	url
APSCo AMI Opt-Out	2013	Reference	https://e9radar.link/pz7h

E-01345A-13-0069

Description:

APS notes that it began installing automated metering systems in its service territory since 2001. In 2004, the Company began a formal pilot program, and in 2006 APS began phasing in automated meters in specific areas of their territory. In the proposed opt-out tariff, APS proposes a one-time \$75 set-up charge and recurring monthly meter-reading charge of \$30 ,which was later reduced to \$21. This case was recommended to be compiled with APS' next general rate case.

Document:	Application	3/25/2013	https://e9radar.link/tmf	
	Application			
	Summarizes smart meter action	s and proposing op	t-out rates	
Document:	Decision	4/13/2015	https://e9radar.link/uj3	
	Order On Rehearing Granting Interlocutory Relief and Rescinding Decision No. 74871			
Order discussing opt-out prices and recommer next rate case			deferral of case until	

Utility	/ Holding Com	pany				Analysis
Tucso	on Electric Power	r Co Fortis				Summary
\$B	Class		Year	ben/cost/net	app./deny/set/pend	AMI <u>Meters</u>
\$1.0	Integrated					0
Sumn		son Electric Power Co. P offers an opt-out tari			AMR system across its	;
		ources: s://e9radar.link/2hwt port: https://e9radar.lini	k/yu5d			
	Proceeding	:	Year	Туре		url
	Smart Meter and Privacy <i>RU-000004</i>		2014	Rulemaking	http://e9radar.l	ink/bm3k
	Description:					
	-	2014, commission staff for smart meter inform	-		estigate definitions an	d
	Document:	Memo 1		6/24/2019	https://e9rada	ar.link/u39
		Staff's Miscellaneous N	Memos			
		Draft rulemaking				
	Document:	Memo 2		6/24/2014	https://e9rad	dar.link/icl
		Staff's Miscellaneous				
		Draft rulemaking b	y differ	ent commissioner:	S	

ΑZ

CA

In June 2002, the commission opened up a rulemaking proceeding to consider policies and comments regarding demand response, AMI, and dynamic pricing. In 2006, the California Public Utilities commission approved the 2005 PG&E petition for deployment of ten million smart meters. California implemented smart meter data policies with the passage of a commission rulemaking and legislative action Senate Bill 674 in 2011. A 2011 rulemaking established standards for data access and privacy concerns (third-party and customer-initiated), and required customer consent for data sharing. These policies required that utilities submit smart grid plans and business cases by July 2011. The state also experienced backlash against smart meters from customers who cited health issues. In 2011, smart meter deployments were halted as Assembly Bill 37 (AB-37) was considered. AB-37 required utilities to provide customers with technical details of their meters and an option for meter opt-out. A requested study found no causation between health risks and smart meter radio frequencies.

Notable Resources: CPUC Smart Meters: http://bit.ly/2LCM12E AB-37: https://e9radar.link/gmjr CA Grid History: https://e9radar.link/2etr

Utilit	y / Holding Company			Analysis
Pacif	ic Gas & Electric PG&E			Summary
\$B	Class	Year	ben/cost/net app./deny/set/pend	AMI <u>Meters</u>
\$13.6	Restructured	2005		?

Summary Pacific Gas and Electric (PG&E) began to discuss the benefits of AMI and other related technologies in a June 2002 commission rulemaking docket. In November 2004, PG&E filed its first AMI business case, followed by several revisions. PG&E filed its own docket to house its AMI application in June 2005, and filed a revision that modified cost recovery mechanisms the following October. PG&E expected deployment to take five years for the installation of 5.3M meters, with total estimated costs of \$1.7B and \$2.0B of benefits. In June 2006, after several settlement procedures, the commission approved PG&E's application and permitted commencement in 2007.

Notable Resources: Report: https://e9radar.link/qjr Article : https://e9radar.link/3iwu

Proceeding:	Year	Туре	url
PG&E Costs to Deploy Advanced Metering Infrastructure <i>A.05-06-02</i> 8	2005	AMI Proposal	http://e9radar.link/dxs7

Following several business case applications in rulemaking docket no. R.02-06-001, in June 2005, Pacific Gas & Electric (PG&E) opened up a proceeding to house its independent AMI application. In October 2005, PG&E submitted a revised application which clarified several aspects of cost recovery, including the provision to recover \$1.6B without further review, incorporation into the 2006 rate case, and recovery of \$49M of pre-deployment costs. Total costs were estimated at \$1.7B with a present value revenue requirement (PVRR) of \$2.3B; calculated benefits revealed a PVRR of \$2.0B. PG&E also included a critical peak pricing tariff to utilize AMI functionality. PG&E also estimated DR benefits, discussed data access issues, and selected a 20-year meter life calculation, however, the full details of the CBA document requires purchase from the CPUC website. PG&E expected deployment to take five years, starting in 2007. In June 2006, after several settlement procedures, the commission approved PG&E's application. The approval also ordered PG&E to file public monthly reports on the status of the project.

Document: Decision	7/20/2006	http://bit.ly/2xzCtgF
--------------------	-----------	-----------------------

Decision 06-07-027

Summarizes the proceeding; P. 29-30 shows cost/benefit charts, p. 18 describes technology, p. 54 describes societal benefits

Utility	/ Holding Company				Analysis
South	ern California Edison	Edison International			Summary
\$B	Class	Year	ben/cost/net	app./deny/set/pend	AMI <u>Meters</u>
\$11.8	Restructured	2006			5,110,245

Summary Southern California Edison Co. (SCE) utilized AMR meters in the early 2000s prior to filing an AMI business case in 2004. In 2005, SCE engaged in collaborative processes with meter and communication system vendors, and in July 2007, SCE filed an application to approve its Edison SmartConnect[™] meter deployment program. The program proposed to deploy 5.3M meters to all residential and business customers under 200 kW during a five-year period, beginning in 2008. SCE noted that meters would enable TOU pricing options. SCE requested \$1.7B for its meter deployment costs (Phase III of its project), and estimated \$109M in net benefits (PVRR).

Proceeding:	Year	Туре	url
SCE Grid Resiliency Program	2018	Reference	https://e9radar.link/q06x5
A.18-09-002			

Description:

This proceeding addresses SCE's updates to its grid in response to California wildfires. Its primary proposal is for grid hardening. The grid updates do not include provisions for AMI.

Document: Application

9/10/2013

https://e9radar.link/1bsp

Application Of Southern California Edison Company (U 338-e) For Approval Of Its Grid Safety And Resiliency Program

CA

Proceeding:	Year	Туре	url
SCE AMI	2007	AMI Proposal	https://e9radar.link/ewrv
A.07-07-026			

In July 2007, Southern California Edison Company applied to deploy AMI to all residential and business customers under 200 kW during a 5-year period, beginning in 2008. SCE requested \$1.7B for Phase III costs. This proceeding was specific to Phase III of SCE's AMI deployment strategy (Phase I was dedicated to developing the functional requirements; Phase II was focused on procuring new AMI technologies; Phase III involved deployment of SCE's cost-effective AMI solution). This project was estimated to deliver \$109M in net benefits (PVRR).

Document:	Deployment Plan	7/31/2007	https://e9radar.link/yjnq
	Edison Smartconnect™ Deploymen Deployment Plan	t Funding And Cos	t Recovery Volume 2:
	P. 3 describes SCE experience v categories, p. 16 and 27 describ compares costs and benefits		-
Document:	Decision	9/22/2008	https://e9radar.link/o95
	Decision Approving Settlement On Advanced Metering Infrastructure I		a Edison Company
	AP. 22 addresses issues with the	e business case, an	d other benefits/costs
Document:	Proposed Decision	8/19/2008	https://e9radar.link/g23
	Proposed Decision		
	p. 32 contains the uncontested	business case	
Document:	Application	7/31/2007	https://e9radar.link/1py
	Southern California Edison Compar Advanced Metering Infrastructure I Mechanism		
	Provides a summary with some	e procedural intera	ctions
Document:	Cost Recovery	7/31/2007	http://bit.ly/2STHWsq
	Edison Smartconnect™ Deploymen Cost Recovery Proposal	t Funding And Cos	t Recovery Volume 5:
	Discusses AMI recovery; p. 2 ad	dresses how to pay	y for Phase I and II.

CA

Utility	/ Holding Company				Analysis
San D	iego Gas & Electric Sempra				Summary
\$B	Class	Year	ben/cost/net	app./deny/set/pend	AMI <u>Meters</u>
\$3.8	Restructured	2005			1,435,218
c					

Summary San Diego Gas & Electric Co. first filed a draft AMI business case in October 2004 in the commission's AMI investigation docket. SDG&E formally proposed its 1.4M smart meter project in March 2005. The project was approved in April 2007 for approximately through a stipulation agreement for \$572M over a five-year deployment period (2007-2011). Net benefits were estimated between \$40-51M. In September 2010, SDG&E petitioned for cost recovery and a slight delay in the implementation schedule, which were granted. In 2010, SDG&E was awarded a SGIG to upgrade its communications infrastructure to build off of its AMI.

Proceeding:	Year	Туре	url
SDG&E AMI	2005	AMI Proposal	https://e9radar.link/z23x
A.05-03-015			

Description:

In March 2005, San Diego Gas & Electric Company applied for approval of its AMI deployment schedule and rate recovery, referred to as Phase 1. Phase 2 would address AMI-related dynamic rates (case no. A.07-01-047). The AMI plan proposed to deploy 1.4M meters from 2008-2011. In May 2005, SDG&E filed supplemental testimony to revise pre-deployment costs to authorize \$3.4M for activities from September 2005-March 2006, with an additional \$5.9M to be spent in 2006. In February 2007, SDG&E filed a settlement agreement with various stakeholders which agreed upon a budget of \$572M with \$40-51M in net benefits. The commission approved the settlement in April 2007. In September 2010, SDG&E requested the modification of several accounting rules and regulatory procedures because the company would not reach full deployment by the end of 2011. In March 2011, the commission approved the extension of cost recovery mechanisms.

Document:	Brief	10/27/200	https://e9radar.link/tth
	Opening Brief of San Diego Gas &	Electric Company	
	P. 12 outlines the business case operational benefits, p. 45 desc recovery info		•
Document:	Decision 07-04-043	4/12/2007	http://bit.ly/2LsVWIa
	Decision 07-04-043		
	P. 9-11 describes SDG&E's petiti agreement,	ion, p. 13-16 summar	izes settlement
Document:	Order approving	3/15/2005	https://e9radar.link/1wa
	Order Approving Petition for Modi	fication	
	Petition to modify the decision deployment, p.5	; provides a good su	mmary, issues with

CA

СО

In August 2009, the Colorado PUC opened an investigatory docket to consider smart meter technology data and privacy issues. The commission opened a separate investigatory docket in March 2010 to inform regulatory issues, research, technology evaluation methodologies, and requirements for smart grid and AMI applications. The Colorado legislature passed SB 10-180 in June 2010 to create an interim task force to study smart grid development issues. The study called for technology and data protocols for smart meters. After a formal rulemaking procedure, data privacy and security policies were approved in January 2012.

Notable Resources: 2015 Smart Grid Report: https://e9radar.link/3vee Boulder Smart Grid City: https://e9radar.link/6yva

Utility	/ Holding Company			Analysis
Publi	c Service Company of Colorado (PS	SCo) Xcel		Detailed
\$B	Class	Year	ben/cost/net app./deny/set/pe	AMI end <u>Meters</u>
\$2.7	Integrated	2016	•••	12,374

Summary PSCo first became involved with the smart grid in 2008 through a Smart Grid City pilot. In 2016, PSCo proposed its "Our Energy Future" plan which emphasizes an intelligent, interactive grid. Later that year, PSCo filed an application for its Advanced Grid Intelligence and Security (AGIS) initiative, which included integrated Volt-VAr Optimization, Field Area Network, and the installation of 1.5M advanced meters over 2016-2021. PSCo later asked to delay AMI deployment to 2019.

Notable Resources: Press Release: https://e9radar.link/ncjf

Proceeding:	Year	Туре	url
PSCo Advanced Grid Intelligence	2016	AMI Proposal	http://e9radar.link/uwhr
16A-0588E			

Description:

In August 2016, PSCo submitted an application for VVO and AMI to support its Advanced Grid Intelligence and Security (AGIS) initiative. The total cost of AMI, integrated VVO and the associated portions of the FAN and IT is estimated to be approximately \$562M, and in the Final Order this was raised to \$612M over 5 years. In an effort to keep the Commission and interested parties up to date on project status and costs, the company proposes filing two annual reports. CPCN Capital costs for AMI 2016-2021 were estimated at \$238.1M, and for CPCN O&M Costs 2016-2021 were \$10.2M. The timeline for AMI deployment is anticipated installation of the first AMI meter in 2018, with an anticipated installation of 95% of AMI meters by the end of 2020.

Document: Testimony

8/2/2016

http://e9radar.link/k69

Direct Testimony and Attachments of Russell E. Borchardt - Hearing Exhibit 103

Discussion of benefits and costs begins on p.36, p. 46 quantitative benefits. Cites that full deployment is necessary to measure data, p. 37 cites \$2.2M benefits of distribution system management benefits 2020-21. p. 57 mentions opt-out.

1.11

СО

Document:	Attachment REB-1	8/2/2016	https://e9radar.link/u0w
	Direct Testimony and Attachments	of Russell E. Borch	ardt Attachment REB-1
	Quantifies estimated AMI benef	its	
Document:	Testimony	8/2/2016 h	ttps://e9radar.link/4167d
	Direct Testimony and Attachments Service Company of Colorado	of Samuel J. Hanco	ock on behalf of Public
	CBA Methodology explained. M (Borchardt's model). p. 23 deta testimony addresses them. p. 3	ils different capital	costs and which
Document:	Attachment SJH-2	8/2/2016	https://e9radar.link/t4l
	Attachment SJH-2, Samuel J. Hanc Benefit Summary, Includes Escalati	•	
	Compares estimated costs and testimonies describe AMI (most		BA, lists which
Document:	Final Order	7/25/2017	https://e9radar.link/nmz
	Decision Granting Joint Motion to A Settlement Agreement	Approve Unoppose	d Comprehensive
	Order approving Joint Stipulati adjusted from \$562M to \$612M	on. Estimated cost (of AGIS initiative
Document:	Application	8/2/2016	https://e9radar.link/2tm
	Verified Application For An Order Convenience And Necessity For Di Advanced Metering And Integrated	stribution Grid Enha	ancements Including
	Summary of projects		
Document:	Attachment REB-2	8/2/2016	https://e9radar.link/18v
	Direct Testimony and Attachments	of Russell E. Borch	ardt

Attachment REB-2

Quantifies estimated AMI costs

СТ

In 2007, the Energy Efficiency Act (PA 07-242) required large electric utilities to submit advanced metering deployment plans and provide TOU price options. In response, United Illuminating Co. planned to use its existing system to support net metering and other functions, while Connecticut Light & Power Co. was directed to study advanced metering further through pilot programs. While CL&P's pilot programs were under consideration, the newly-created Department of Energy and Environmental Protection (DEEP) requested suspension of all smart meter cases while Public Act No. 11-80 was considered. This 2011 legislation directed DEEP to set energy policy through two proceedings, which included smart meter policy development: the Comprehensive Energy Plan and Integrated Resource Plans. The act also required utilities to implement demand-side management programs and notification of TOU meter availability. In October 2019, the PURA approved its Framework for an Equitable Modern Grid to advance Connecticut's "green economy" and support a decarbonized future. This framework reopened several grid-related cases, including a renewed investigation into statewide AMI deployment and a modern business plan.

Notable Resources:

Grid Mod Article: https://e9radar.link/pyep AG Press Release: https://e9radar.link/79I7 Public Act 07-242: https://e9radar.link/vkc1

Utility / Holding Company

Detailed SB Class Year ben/cost/net app./deny/set/pend AMI Meters \$2.9 Restructured 2010 • • • I I I

Summary In March 2007, CL&P proposed AMI deployment in compliance with a DPUC order in their TOU rate proposal, which was also created under a DPUC directive. In July, CL&P filed a Revised AMI Plan to comply with the Energy Efficiency Act, which included several options for deployment. In December 2007, the PUC approved several pilot programs. Study results were published in 2009. In August 2010, CL&P proposed system-wide rollout in conjunction with a review of its pilot programs. A draft decision in August 2011 recommended gradual deployment of smart meters due to the low cost-benefit ratio of the proposal; additionally, the DPU found a net negative CBA from its own analysis. The decision directed CL&P to generate four reports on the latest advancements in AMI technology in 2012-2013. This case was put on hold as the newly-created Department of Energy and Environmental Protection considered statewide clean energy goals. Though a final decision was not published, AMI was effectively denied. In October 2019, PURA reopened CL&P's rate pilot case and requested the development of a statewide AMI deployment business case.

> Notable Resources: State Website: https://e9radar.link/Owt Smart Grid Summary : https://e9radar.link/Owt

СТ

Analysis

Proceeding:	Year Type	url

		51	
CL&P Rate Pilots	2007	AMI Proposal	https://e9radar.link/8m0x
05-10-03RE01			

This case was opened in response to a Commission order in Case No. 05-10-03 (CL&P's plan to implement TOU rates) for CL&P to file a net metering plan under which it could achieve the Department's TOU objective. CL&P acknowledged that AMI rollout was a necessary cornerstone to achieve Commission directives. PURA approved the AMI and TOU pilot program in December 2007, and CL&P reported the results in 2009. Order no. 4 requested a CBA for full AMI deployment, and the CBA was published in March 2010.

Document:	СВА	3/21/2010	https://e9radar.link/0dyc			
	CL&P AMI and Dynamic Pricing Dev	elopment Cost Be	enefit Analysis			
	Contains proposal, CBA starting on p. 7. P. 8-9 shows distinct costs and benefits. Appendix A details benefits further.					
Document:	Revised AMI Plan	7/2/2007	https://e9radar.link/ky35			
	CL&P Compliance with section 98 o	of Public Act 07-24	42			
	Describes deployment options; does not quantify total costs or benefits					
Document:	Order	12/19/2007	https://e9radar.link/k8d1			
	Final Decision					
	Order approving AMI pilot					
Document:	Application	4/4/2007	https://e9radar.link/63pv			
	Application of The Connecticut Light and Power Company to Implement Time- of-use, Interruptible or Load Response, and Seasonal Rates – Review of Metering Plan					
	First mention of AMI deploymer	nt plans				

Utility	/ Holding Company				Analysis
Unite	d Illuminating Avangrid				Detailed
\$B	Class	Year	ben/cost/net	app./deny/set/pend	AMI <u>Meters</u>
\$0.8	Restructured	2011			230,870

Summary In 2010, United Illuminating (UI) began deploying a hybrid AMR/AMI solution and mesh network. According to a review of 2014 Connecticut IRPs, the Department of Energy & Environmental Protection stated that as of January 2015, UI had replaced 161,000 of its 350,000 meters with AMI, with projected completion in 2020. UI's parent company at the time, UIL Holdings company, also committed to installing 210,000 AMI gas meters in its subsidiary territories by 2015. In UI's 2016 rate case, the company cited installation of grid technology that build off of AMI.

> Notable Resources: Draft IRP discussion: https://e9radar.link/s4mb Article: https://e9radar.link/c1t6 Vendor Report: https://e9radar.link/atb8 2008 IRP: https://e9radar.link/gzux

СТ

Proceeding:	Year	Туре	url
United Illuminating Rate Increase	2016	Tech Upgrades	http://e9radar.link/qbrw

16-06-04 Description:

In June 2016, United Illuminating (UI) filed an application to increase revenues of up to \$120M over three years (through 2019). Prior to the rate case, a rate freeze was in effect as part of the agreement of the UI-Iberdrola merger. Despite the agreement, UI cited increased capital improvements. In December 2016, PURA issued an order approving the rate case (for reduced amounts of \$43M, \$11.5, and \$2.9M 2017-2019) and directing UI to file annual reports on its grid modernization costs, including its DSM and grid analytics initiatives. The grid modernization projects build off of AMI investment but do not include direct AMI support. The final order also cited a petition to change the cost of service model for AMI, but the PURA denied the request.

Document:	Grid Analytics & DMS Initiatives Reporting	3/29/2018	https://e9radar.link/951b2	
	UI Annual Grid Analytics & DMS Init	tiatives Reporting	I	
	Report outlines technology that	t builds off of AM	I	
Document:	Final Order	12/14/2016	https://e9radar.link/xh7f	
	Final Order			
See ordering paragraphs for information on required grid reporting				

DC

The Washington D.C. PSC approved an initial test of smart meters and time-varying rates in 2005 through the PowerCentsDC program. In March 2007, the commission issued order 14239 to create a Smart Meter Working Group to address AMI technology. In 2009, the legislature passed D.C. Act 18-107, AMI Implementation and Cost Recovery Authorization Emergency Act of 2009, to authorize electric companies to implement and recovery costs for AMI projects for a limited time, provided that the company obtain sufficient funding through the ARRA. The legislation was extended through several additional emergency acts. In 2012, the DC Office of People's Council and a City Councilmember requested a study to determine the safety of smart meters. The results found no credible, scientific threats of radiofrequency radiation from PEPCO meters.

Notable Resources: OPC Smart Meter Page: https://e9radar.link/a4cd AMI Act: https://e9radar.link/0370

Utility / Holding Company

Analysis

Potor	nac Electric Power Co Exelon				Summary
\$B	Class	Year	ben/cost/net app./den	y/set/pend	AMI <u>Meters</u>
\$0.8	Restructured	2007			277,998

Summary In April 2007, Pepco filed an application to approve a DSM and AMI surcharge. Within this case, Pepco included its Blueprint For The Future, which laid out a long-term strategy for the company. Pepco's AMI plan included the deployment of 280,000 meters over two years, a cost estimate of \$60M, the creation of an AMI Advisory Group, and recovery through an AMI Adjustment Mechanism. Pepco emphasized the importance of integrating smart meters with smart thermostats and other DSM programs. Revenue requirement of costs over fifteen years was estimated at \$52.2M, and revenue requirement of operating benefits was estimated at \$28M. The commission responded with requests for additional information, especially initial business case components. In February 2012, the commission requested an updated installment plan to address meter deployment delays.

Document: Opening

3/10/2014

https://e9radar.link/62iz

DC Climate Action's Statement of Proposed Issues for the April 23, 2014, informal hearing that was convened through Commission Order No. 17375.

States general scope of proceeding; does not mention AMI

DC

Proceeding:	Year	Туре	url
Rulemaking: Modernizing Energy Delivery <i>FC 1130</i>	2015	Rulemaking	https://e9radar.link/cvfl

This docket was opened to house the DCPSC's investigation into technologies and policies supporting the Modernizing the Distribution Energy System for Increased Sustainability (MEDSIS) initiative. Most notes on AMI reference data privacy, usage, and integration with other technology. The MEDSIS Vision Statement calls for the optimal combination of distributed energy resources with traditional capital investment by exploring non-wires alternatives, enhanced data and communication, and more. This docket also is linked to several other rulemaking cases, ranging from cable television to natural gas license cases.

Document:	Proposal		8/2/2019	https://e9radar.link/c1uv
	MEDSIS Final WG Re	port		
		•	f grid modernization t utilities maximize 1	n in DC, "PowerPath DC." P. the use of AMI data
Document:	Vision Statement		2/14/2018	https://e9radar.link/t4hm
	MEDSIS Vision Stater	ment		
	P. 5 of pdf, Attack	nment A s	tarts MEDSIS Vision	Statement
Document:	MEDSIS Report		1/25/2017	https://e9radar.link/qb6u
	MEDSIS Staff Report			
	P. 85 discusses A	MI data		
Proceeding	:	Year	Туре	url
Denco DSM	and AMI Surchardo	2007		http://gOverlageliple/OCarC

		.) + +	
Pepco DSM and AMI Surcharge	2007	AMI Proposal	http://e9radar.link/06g6
FC 1056			

Description:

In April 2007, Pepco filed an application to approve establish a DSM surcharge and collaborative in addition to an AMI surcharge and advisory group. The rates and advisory groups described in this application were designed to support the implementation of Pepco's Blueprint For The Future, which was included as an attachment. In its application, Pepco noted that it was already involved with smart meter deployments in DC, which was the subject of the commission's Smart Meter Working Group (established by order no. 14239, March 2007, in DC 1049). In July 2010, the commission established several AMI deployment reporting requirements in order no. 15878. The order also required Pepco to file additional information regarding its AMI plan. Pepco filed its Amplification of Meter Installment Plan in September 2010, followed by monthly updates. In February 2011, the commission identified a delay in implementation of 3,282 meters, and required Pepco to file an update to its Meter Installment Plan, in addition to various metrics and performance reports.

Document: Business Case

10/1/2007

https://e9radar.link/a4da

Business Case In Support of Pepco's Blueprint For The Future Application, Workpapers and the Brattle Report

Additional information on the business case. P. 12 summarizes PVV and benefits, p. 14 starts section on energy delivery cost reduction benefits of AMI, p. 27 shows additional benefits, p. 29 shows costs to deploy.

1.17

DC

Document: Application 4/4/2007 https://e9radar.link/05ac Application Of Potomac Electric Power Company For Authorization To Establish A Demand Side Management Surcharge And An Advance Metering Infrastructure Surcharge And To Establish A DSM Collaborative And An AMI Advisory Group. Contains AMI proposal and business case components. P. 2 explains integration of other AMI groups and cases, p. 8-9 describes AMI technology. P. 20 of pdf begins a copy of the Blueprint Of The Future. P. 68 of pdf estimates costs, p. 72 of pdf discusses benefits. Document: Order 6/10/2019 https://e9radar.link/c4c0f The District of Columbia Public Service Commission, in FC 1056 and FC 1070, Order No. 15629 dated December 17, 2009 granted Pepco's Motion for an Expedited Sufficiency Determination and Approval of it. Order approves the vendor selection for AMI technology Document: AMI Plan 2/27/2012 https://e9radar.link/shtm **Revised AMI Meter Installation Plan** Addresses under-delivery of meters and new deployment timeline Document: Order 2/15/2011 https://e9radar.link/208f5 Order Denying Initial AMI Consumer Outreach Application Identifies delay in deployments, directs Pepco to file additional information about their AMI plan **Document:** Acceleration Plan 9/7/2010 https://e9radar.link/bt8h Potomac Electric Power Company's Amplification of Meter Installation Plan Details the meter exchange process and updated deployment strategy Document: Order (requesting information) 7/9/2010 https://e9radar.link/ka95 Order (requesting information) Requests additional details about the AMI deployment plan, requests

monthly progress updates

FL

In September 2012, the Florida PSC held a workshop to consider smart meter concerns and commission jurisdiction. Following the workshop, the commission published a memorandum which addressed smart meter jurisdiction, health, and data/privacy concerns. Utilities are required to use accurate metering devices and the commission "cannot mandate metering technology deployed by IOU." Additionally, the FPSC declares that energy consumption data must be encrypted, confidential except for regulated business purposes, and must omit customer identification information. Smart meter installations began in 2009, and by May, 2012 four counties passed anti smart meter resolutions. In 2012, the FPSC held an opt-out workshop and created a brief to summarize customer concerns, but no formal policy was generated.

Notable Resources:

Smart Meter Brief: https://e9radar.link/9i0il FP&L Completion: https://e9radar.link/u5yt State Website: https://e9radar.link/8f2h

Utility / Holding Company

Analysis

Florid	a Power & Light NextEra				Summary
\$B	Class	Year	ben/cost/net	app./deny/set/pend	AMI <u>Meters</u>
\$10.7	Integrated	2009			?

Summary FPL began the process of replacing electromechanical and digital meters with smart meters through two separate early deployment programs initiated in 2007 and 2008. Each of these programs involved the installation of approximately 50,000 smart meters. Thereafter, the smart meter rollout to all residential and small business customers commenced in September of 2009. FPL's smart meter project was reviewed and approved by the commission in FPL's 2009 rate case. The commission approved FPL's AMI project, and deployment began in 2009. In March 2010, the DOE awarded FPL a \$200M grant from the American Recovery and Reinvestment Act ("ARRA") stimulus funds for its Emergency Support Function (ESF) proposal, which incorporated smart meter functionality.

> Notable Resources: Article: https://e9radar.link/2ac77 2009 Rate Case Order: http://floridapsc.com/library/filings/2010/01885-2010/01885-2010. pdf DOE filing: https://e9radar.link/wu6

Proc	eeding:	Year	Туре	url
FPL 2	2009 Rate Case	2009	AMI Proposal	https://e9radar.link/cc364

080677-El Description:

In March 2009, FPL filed its 2009 rate case, which included plans to install smart meters over a 5-year period. FPL expected to retire 4.3M meters in that time. The new meters would be equipped with two-way communications, remote reading, connection, and disconnection capabilities and will be able to collect data regarding consumption at predetermined intervals. Selected meters had life expectancies of 20 years. AMI was estimated to create a capital cost of \$645M, and once fully implemented, generate cost savings of \$36.9M. Beginning in 2012, the O&M savings were anticipated to exceed initial costs. Beginning 2013, the net O&M savings were predicted to exceed \$30M annually.

Document: Order

3/17/2010 https://e9radar.link/t7an

Order Denying in Part, and Granting in Part, FP&L Co's Request for a Permanent Rate Increase and Setting Depreciation and Dismantlement Rates and Schedules

Order overviews all parts of the rate case. P. 72 notes commission reduction of removal costs; p. 96 addresses other cost issues; p. 139-140 overviews AMI costs and inclusion in rates

Document: Petition

3/18/2009

https://e9radar.link/lls

Analysis

Petition

P. 11 mentions deployment of AMI for a cost of over \$600M.

Utility / Holding Company

Duke	Energy Florida Duke				Detailed
\$B	Class	Year	ben/cost/net	app./deny/set/pend	AMI <u>Meters</u>
\$4.5	Integrated	2017			77,429

Summary In August 2017, Duke Energy Florida filed a second revised settlement agreement to address adjustments in its base rates and several new programs. The second settlement agreement included brief information about AMI deployment at a cost of \$336M. As settled, upon completion of AMI meter deployment, Duke will introduce a residential Time of Use rate. Details relating to AMI were limited.

Proceeding:	Year	Туре	url
Duke Energy AMI Opt-Out	2018	Opt-out	https://e9radar.link/00vci
20180088-El			

Description:

In April 2018, Duke Energy petitioned for the approval of an opt-out provision for its customers. This case references case no. 20170183-El, which approved Duke's smart meter installation, set for completion in 2021. Customers who use the opt-out program may pay a \$96.34 installation fee and customers who do not use the meter must pay around \$15.60 a month due to the manual labor required for non-smart meters.

Document: Application

4/4/2018

https://e9radar.link/Onb

Petition for Limited Proceeding for Approval of a Smart Meter Opt-Out Tariff

P. 2-3 describes history of smart meter workshops and deployment approval

Proceeding:	Year	Туре	url
Duke Energy Florida Revised 2017	2017	AMI Proposal	https://e9radar.link/d024c
Settlement Agreement			
20170183-El			

Description:

In August 2017, this case was opened to house a second settlement agreement with rate adjustments. The settlement agreement addressed base rate, infrastructure, nuclear cost recovery, new billing options, and clean energy matters, in addition to installation of smart meters. Much of the settlement agreement focuses on the Levy Nuclear project and associated costs. The AMI portion discusses the intention of deployment and cost recovery. There is no business case for AMI or proper proposal, just an intention of deployment and cost recovery.

Document:	Data (6th request)	9/27/2017	https://e9radar.link/xs2d
-----------	--------------------	-----------	---------------------------

Duke Energy Florida, LLC's (DEF) Response to Staff's Sixth Data Request (Nos. 17-53)

P. 12 lists a 15 yr depreciation rate for AMI and a cost of \$336M.

Document: Order

11/20/2017

https://e9radar.link/ya4ib

Final Order PSC-2017-0451-AS-EU approving Duke Energy's petition for the 2017 revised and restated settlement agreement and all matters contained in attached exhibits

Approves transfer of net book value of mobile meter reading assets to a regulatory asset, p. 41.

Document: Data (4th request) 9/26/2017 https://e9radar.link/jvi5

Duke Energy Florida, LLC's (DEF) Response to Staff's Fourth Data Request

P. 2 describes new Customer Information System which integrates with AMI.

Document: Application 8/29/2017 http://e9radar.link/7qfy

Duke Energy Florida, LLC [Duke Energy] (Triplett) - [Application] for limited proceeding to approve 2017 second revised and restated settlement agreement, including certain rate adjustments

P. 41 mentions full meter deployment.

FL

\$2.0 r			Year 2016	ben/cost/net	app./deny/set/pend	AMI <u>Meters</u>
- 11	'Y In 2003, Tan	nna Flaatsia Calim	2016			. <u> </u>
	'Y In 2003, Tan	NDO Flootric Cali-				4,885
	2017, Tampa estimated fu systems con	mpany filed a tari rt of its "Advance a Electric began to unctionality in 202 ncurrently. In Janu	iff with the Flo d Metering Pr deploy appr 21-2022. As th ary 2019, Tam	orida commission f ogram" for resider oximately 800,00 e company deploy npa Electric filed a	ross its territory. In No to provide an optional ntial owners of PV syst 0 electric AMI meters, yed AMI, it installed ba 1 petition for an opt-ou am asset depreciation.	AMI tems. In , with ack-end ut tariff,
	Proceeding:	:	Year	Туре		url
	TECO AMI D 20190107-EI	epreciation	2019	AMI Proposal	https://e9radar.	.link/n3c9
	Description:					
	meter prog Document:	ram. The project v Brief	<i>w</i> as estimated	d to cost \$235M 7/25/2019	https://e9rada	ar.link/95v
		Brief				
		Staff brief su	mmarizes the	case		
	Document:	Application Application		4/23/2019	https://e9rada	ar.link/rkh
					ome costs, poses the p 'AMR. P. 2 discusses be	-
Jtility /	Holding Comp	pany				Analys
Gulf Pov	ver NextEra					Summa
\$B C	Class		Year	ben/cost/net	app./deny/set/pend	AMI <u>Meters</u>
	ntegrated		2009			461,710
	licgiulcu					

Case Study: https://e9radar.link/3w3x

Proceeding:	Year	Туре	url
Gulf Power 2016 Depreciation Rates <i>20160170</i>	2016	Cost Recovery	

In July 2016, Gulf Power filed several adjustments to its depreciation schedules. The case includes discussion of AMI accounts and recovery, including a brief overview of company deployment. The AMI account balance in December 2016 was \$36.6M.

Document: Petition

7/14/2016

https://e9radar.link/8zwj

Petition

P. 90 discusses the AMI account and some system failures, p. 92-93 discuss the company's lack of recovery since the meters were installed, p. 113 (Exhibit A-3) and p. 120 (Exhibit B) show AMI depreciation rates; other exhibits also feature AMI information



GA

In 2011, Georgia established its Energy Assurance Plan to address cybersecurity and grid resiliency issues.

Notable Resources: PSC Page: http://bit.ly/2KhuYlx State Brief: https://e9radar.link/a7l

Utility	/ Holding Com	oany				Analysis
Georg	jia Power South	ern Company				Summary
\$B	Class		Year	ben/cost/net	app./deny/set/pend	AMI <u>Meters</u>
\$7.8	Integrated		2006			2,461,469
Summ	is marked as approved G system over company, ar	ver proposed AMI in its confidential. In Decer eorgia Power's request six years. In January 2 nnounced an agreemen n deploying at this tim	nber 200 t to repla 2008, Geo nt to purc)7, the Georgia Pu ce 2.5M mechanic orgia Power's par chase 4.3M meter	blic Service commis cal meters in its distr ent company, South s and noted that Geo	sion ibution ern orgia
		ources: ite: https://e9radar.link hern Co. announcemer		://e9radar.link/3p	dm	
	Proceeding:		Year	Туре		url
	Georgia Pow 25060	ver 2007 Rate Case	2007	AMI Proposal	https://e9rada	ar.link/3b07
	Description:					
	provisions f money and (Data Requ costs or pla	wer requested an incre for environmental com control energy throug ests STF-GDS-KM-1-12 ns can be found. The a nd allowance to collect	pliance a h Critical , -13, and approved	nd a pilot program I Peak Pricing TOU -14) are marked a I settlement increa	m for AMI customers J rate design. All AM as confidential, and r ased base rates by \$	to save II exhibits no specific 99.7M
	Document:	Order		9/17/2009	https://e9rac	lar.link/gtny
		Order Adopting Stipu	lation			
		Does not provide	any extra	a details		
	Document:	Staff Data Request		8/15/2007	https://e9ra	dar.link/qse
		Staff Data Request Se	et STF-GI	DS-KM-1		
		-	r STF-GD		sts for amortization a d -14. Notably, GP's i	

Document: Application

6/29/2007

https://e9radar.link/590

2007 Rate Case

Zipped folder of various parts of the application. In the Daiss folder, ADP Testimony, p. 27 discusses amortization of AMI meters

HI

In January 2017, after the first submission of their Smart Grid Foundation Project, the Hawaii PUC rejected HECO's initial plan. The order directed the HECO companies to develop a comprehensive and holistic grid modernization strategy. In June 2018, the HECO companies filed the first phase of their Grid Modernization Strategy implementation plan, proposing to deploy Phase 1 in a targeted manner. In September 2019, HECO filed their Phase 2 component, which consists of system-wide ADMS deployment.

Utility	/ Holding Company				Analysis
Hawa	iian Electric HEI				Detailed
\$B	Class	Year	ben/cost/net	app./deny/set/pend	AMI <u>Meters</u>
\$1.8	Integrated	2018	•		
Sumn	Foundation Project in Grid Modernization St to consider grid inves technology priority, m integration. The GMS	, which was included in th 19. The approval was pre January 2017, in which t crategy (GMS) with stake tments separately, as par ninimized risk, customer h was approved in Februar hases of technology depl	eceded by the he commission holder input. T rt of a broader benefits, and D ry 2018, and wa	denial of their Smart (required HECO to de he commission advise strategy which identi ER/renewable energy as followed by separa	Grid evelop a ed HECO ifies / te

Proceeding:	Year	Туре	url
HECO Phase 1 Grid Modernization Project 2018-0141	2018	AMI Proposal	https://e9radar.link/fc555

deployment was filed in June 2018 and included a telecommunications network and MDMS.

Description:

Phase I of the HECO joint-company grid modernization project primarily involves investments in three technologies: AMI with integrated communications, a meter data management system, and an interoperable, scalable telecommunications network. Phase I will occur over 2019-2023 and cost approximately \$86.3M. The companies highlighted the state's high penetration of customer-owned solar generation, and noted that a modern grid will enable the incorporation of more renewable energy and integration of new technologies, including DR, Distributed energy resources, TOI rates, and better insight. The application was approved in March 2019 with a request for additional information. In September 2019, HECO filed two compliance documents: its Advanced Rate Design Strategy (ARDS), and Data Access and Privacy Policy. The ARDS evaluates and outlines its plans for time-of-use rates, critical-peak pricing, peak-time rebates, multi-part time-variant rate design, and dynamic rates from 2019 to 2024 and beyond. HECO noted a robust stakeholder engagement process and provides a high-level summary of recent tariffs and a variety of current programs (DR, DER, etc.).

НΙ

Document: Application and Exhibits

6/21/2018

https://e9radar.link/qh8

Application of Hawaiian Electric Company, Inc., Hawai'i Electric Light Company, Inc., Maui Electric Company, Limited for Grid Modernization Strategy Phase 1

GMS Phase 1 Benefits are listed on page 28, and Exhibit B (p. 58 of the PDF) gives a detailed project justification with business case support. Discussions of costs begin at p. 10 of Exhibit B. Discussions of cost-effectiveness framework begins at p. 19 of Exhibit B.

Document: Decision and Order 3/25/2019 https://e9radar.link/ooy

Decision and Order No. 36230

Summary on p. 54, case history and background p. 2

Proceeding:	Year	Туре	url
Grid Modernization Strategy	2017	Rulemaking	https://e9radar.link/e149f
2017-0226			

Description:

The Commission opened this docket after rejecting HECO's Smart Grid Foundation Project Application (docket no. 2016-0087) in order to develop a statewide grid modernization strategy that is informed by stakeholder input. The strategy categorizes AMI as both a customer-facing and grid-facing technology, and notes that Hawaii utilities intend to launch full deployment. Final objectives were determined to include: 1) empowering customers' choice and provide safe, reliable and affordable services; (2) enable distributed resources to become a vital part of Hawaii's renewable portfolio; and (3) leverage the electric grid to spur economic growth in Hawaiian communities. The strategy attempts to coordinate resources between customers, the distribution system, and the transmission system.

Document:	Final Order	2/7/2018	https://e9radar.link/fd6a0
	Decision and Order No. 35268		
	P. 15 addresses particular AMI estimates for major projects,	concerns of stake	holders, P. 11 includes cost
Document:	Order	8/29/2011	https://e9radar.link/jr9

Order Opening Docket

HI

Proceeding:	Year	Туре	UI
HECO Smart Grid Foundation Proiect	2016	AMI Proposal	http://e9radar.link/stq

2016-0087 Description:

In this docket, the Hawaiian Electric Companies (HECO) submitted their five-year Smart Grid Foundation (SGF) Project application to implement the initial Smart Grid capabilities. The project was cited to serve as the platform to support immediate customer benefits and the cornerstone for additional projects that can expand customer options, such as optimizing the integration of DERs, implementing demand response, TOU rates, and realtime pricing. The SGF project consisted of ten interrelated components. Eight of those ten components would utilize proven, cost-effective technology, such as installation of AMI, creation of customer-facing solutions, conservation voltage reduction, data collection, MDMS, and expansion of the OMS. The final two components related to customer engagement and project management. The total estimated cost of the SGF Project, including on-going costs and non-AMI meter amortization was \$736M. In January 2017, the Hawaii PUC rejected the project.

In January 2017, the Hawaiian Public Service Commission denied the application, citing shortcomings in the Grid Modernization Strategy and the cost effectiveness of the application. The order stressed the Commission's commitment to grid modernization efforts and is requiring the utilities to submit a reworked the Grid Modernization Strategy by June 30th with guidance from the order and stakeholder engagement incorporated. The commission also requested a more "holistic" application which breaks out costs, implementation timelines, and priorities.

Document: Order (rejection)

1/4/2017

https://e9radar.link/ql8

ORDER NO. 34281 DISMISSING APPLICATION WITHOUT PREJUDICE AND PROVIDING GUIDANCE FOR DEVELOPING A GRID MODERNIZATION STRATEGY; Hawaiian Electric Company, Inc., Hawaii Electric Light Company, Inc., and Maui Electric Company, Limited; Docket No. 2016-0087

Describes deficiency in application and requirement to re-file

Document: Application

3/31/2016

https://e9radar.link/av5

Application of Hawaiian Electric Company, Inc., Hawai'i Electric Light Company, Inc., and Maui Electric Company, Limited; Exhibits A - I; Verification; Docket No. 2016-0087

P. 18 provides background, and p. 22 gives summary of the project. AMI information found on p. 25, the bundled business case located on p. 36-45 (costs on p. 37 and benefits p. 40)

IA

In 1999, the Iowa legislature modified its administrative code to require that utilities assess potential energy and capacity savings from available technology. In 2008 and 2012, the Iowa Utility Board's compliance reports studied AMI-enabled DR and EE programs. The reports also tracked Alliant and MidAmerican program advancements.

Notable Resources: Alliant opt-out: https://e9radar.link/9cdm Iowa Brief: https://e9radar.link/o6vc 2012 Energy/Capacity Savings Study: https://e9radar.link/nc8t

Utilit	y / Holding Company			Analysis
Inter	state Power and Light Alliant			Detailed
\$B	Class	Year	ben/cost/net app./deny/set/pend	AMI <u>Meters</u>
\$1.6	Integrated	2017	• • .	

Summary Interstate Power and Light (IPL) began evaluating AMI in 2009, and incorporated deployment into its strategic planning in 2017. IPL's initial plan was to deploy AMI from 2018-2019, but the company decided to accelerate deployment to begin in 2017 due to meter replacement needs. IPL filed full AMI deployment plans with the commission in its 2017 opt-out tariff request, and requested cost recovery for the project in its 2019 rate case. IP&L cited AMI as an enabling technology; key to addressing customer preferences and grid modernization strategy. By March 2019, IPL had installed 470,000 residential and small commercial electric meters and approximately 30,000 commercial and industrial electric meters.

Notable Resources:

Proceeding:	Year	Туре	url
IPL 2019 Rate Case	2019	Cost Recovery	http://e9radar.link/3fed
RPU-2019-0001			

Description:

In March 2019, IPL filed their 2019 rate case, which requested to increase rates through two interim phases: in April 2019 and January 2020. The rate case requested an increase of \$203.6M in electric rates. Within the 2019 rate case, IPL filed CBA tables for the AMI project to date.

Document:	Bauer Exhibits (CBA)	3/1/2019	https://e9radar.link/d2b8a
	IPL Bauer Direct Exhibit 1, 2, 4, 5 (F	-inal)(E/G)	
	See tables for CBA		
Document:	Bauer Testimony	3/1/2019	https://e9radar.link/7b2c0

IPL Bauer Direct Testimony

IA



Proceeding.	rear	туре	Un
IPL AMI Opt-Out Program	2018	Opt-Out	https://e9radar.link/1a3rv
SPU-2018-0007			

In March, 2018 Interstate Power and Light Company (IPL) filed with the Utilities Board a proposed tariff regarding non-standard meter alternatives for its electric service customers. IPL proposed to charge customers who opt out of AMI meter installation a \$15 per month charge per meter. In July, 2018 the board consolidated the AMI tariffs together with formal complaints against IPL's proposed AMI upgrade and program opt-out procedures.

Document: Order

7/30/2018 https://e9radar.link/c6kt

Order Providing Notice of Hearing, Establishing Procedural Schedule, Setting Procedures, and Granting Admission Pro Hac Vice

Order initiating the case; provides general overview of the case.

IL

In 2006, the Illinois Commerce commission amended the Illinois Customer Choice and Rate Relief Law of 1997 to require utilities to provide customers hourly-recording smart meters. The following year, the commission filed an order which required the formation of the Illinois Statewide Smart Grid Collaborative (ISGC). The report filed by the ISGC included recommendations for smart grid definitions, recovery mechanisms, technical requirements, privacy, data access, and a strategy for building the grid. In 2011, the General Assembly overrode a Governor veto to pass the Energy Infrastructure Modernization Act, which instituted regulatory reform, new ratemaking procedures, reliability performance metrics, and mandatory smart grid investment. This Act required utilities to develop AMI and energy efficiency/demand response plans and associated budgets. The commission issued its "Utility of the Future" report in 2016, directing the commission's "NextGrid" Grid Modernization Study. Following the 2016 Future Energy Jobs Act, the NextGrid project created pilot projects and working groups related to smart grid advancements. In March 2016, the commission issued an order in its data access proceeding which directed Ameren and Commonwealth Edison to provide customers with electronic access to smart meter electricity usage data.

Notable Resources: Research: https://e9radar.link/9bci EIMA News: https://e9radar.link/lizb History: https://e9radar.link/Oflm EIMA Summary: https://e9radar.link/m87r NextGrid study: https://e9radar.link/ufxe

Utility	/ Holding Company				Analysis
Comn	nonwealth Edison Exelon				Detailed
\$B	Class	Year	ben/cost/net	app./deny/set/pend	AMI <u>Meters</u>
\$5.0	Integrated	2012	• • •		3,854,111

Summary Commonwealth Edison (ComEd) first proposed its AMI plan in April 2012. The petition was approved with modifications in June 2012. In response to a commission ruling in a concurrent rate case, ComEd filed a petition in July 2012 for approval to accelerate the deployment timeline. In response, the commission reopened and consolidated two ComEd dockets. In June 2014, the commission approved the proposed AMI acceleration, maintaining the consumer education budget and modifying the level of resources for education and outreach that it had planned for its original scenario. ComEd's 4M meter rollout was completed in 2018 rather than 2021, and was part of the utility's \$2.6B grid modernization initiative.

Notable Resources: B&V Evaluation Report (2011): http://bit.ly/2MfQGYw Final Order: https://e9radar.link/vblv

Proceeding	:	Year	Туре	url
Third Party Customer A <i>17-0123</i>	Process to Access MI Data	2017	Reference	https://e9radar.link/xn7or
Description:				
•	ty access rules. The p access to customer <i>i</i>	-		on-RES third-party warrant
process for	access to customer	-		on-RES third-party warrant https://e9radar.link/p6v4
process for	access to customer	-	al meter data.	
•	Order Initiating Order This order outlin	AMI interv	al meter data. 3/15/2017 ppe of the proceedin	

Proceeding:	Year	lype	url
Complaint Regarding ComEd's AMI	2015	Reference	http://e9radar.link/cz30
Plan			
15-0284			

In April 2015, this case was opened to draw scrutiny to ComEd's overspending, as reflected in their 2015 AMI Report, addition of new pilot programs, and other issues. The 2015 report noted an increase of \$42.5M, higher-than-expected installation rates (over 1% of installed meters were replaced), and further investigative needs to determine the source of technology failures. The commission denied the claims that ComEd did not comply with commission laws, and the investigation was dismissed.

Document: Complaint		4/10/2015	https://e9radar.link/x2p
Complaint			
Proceeding:	Year	Туре	url
Access to Data Authorization	2015	Reference	http://e9radar.link/l6j2

Description:

In January 2015, the Illinois Commerce Commission initiated an investigation into thirdparty access to AMI data. The commission determined that they should establish minimum requirements for a standard authorization form, create the form, and approve it. The commission also directed Ameren and Commonwealth Edison Company to provide customers with electronic access to their usage data utilizing the Green Button Connect My Data program.

Document:	Final Order	3/23/2016	http://e9radar.link/ryj3
	Final Order		
	Summarizes case and changes		
Document:	Initiating Order	1/28/2015	http://e9radar.link/iw3s
	Initiating Order		
	Outlines data concern issues		

Proceeding:	Year	Туре	url
GHG Metric for Smart Grid AMI	2014	Rulemaking	http://e9radar.link/Onfz

Deployment Plans 14-0555

Description:

In September 2014, the Citizens Utility Board (CUB) and Environmental Defense Fund (EDF) petitioned for the Illinois commission to initiate a proceeding to adopt metrics for measuring GHG emissions associated with AMI deployment plans. CUB and EDF intervened in several AMI deployment cases to petition for better quantification of the societal and environmental benefits of smart grid investments. The commission acknowledged that their thoughts were important but should not hold up smart meter deployment. This proceeding decided that a Bottom Up Approach should be used in utility calculations.

Document:	ocument: Report		12/26/2017	https://e9radar.link/xqh		
	Report					
Ameren's equation for GHG mitigation						
Document:	Final Order		9/27/2017	https://e9radar.link/o91		
	Final Order					
	Explains two optic	ons of me	ethodology and summ	narizes the case		
Document:	Application		9/10/2014	http://e9radar.link/yhs3		
	Application					
	G emissions (Attachment A					
Proceeding:	:	Year	Туре	url		
Open Data Access Framework		2014	Reference	http://e9radar.link/isa2		
<i>14-0507</i> Description:						

The framework addresses the following issues around what should be done with the customer usage data which will be gathered by the new AMI systems: data ownership, types of data, third-party access to data, data formats, methods of delivering data, timeliness of data delivery, quality of data, data security, the use of national standards, and whether or not charges should be assessed for accessing data.

Document:	Final Order	7/26/2017	https://www.icc.illinois.
			gov/docket/P2014

Final Order

P. 4 created new requirements for an "AMI plan" to describe customer data access and protections

Proceeding:	Year	Туре	url
ComEd Acceleration of AMI	2014	Reference	http://e9radar.link/51zr
Deployment			,
14-0212			

In March 2014, ComEd filed a petition to modify its AMI project timeline. ComEd's initial plan reflected deployment of AMI meters from 2013-2021, and the accelerated plan reduced the deployment period by three years, with conclusion in 2018. ComEd estimated direct capital costs at \$936.9M, while O&M costs were estimated at \$467.8M through 2021. In June 2014, the Illinois commission issued a final order which approved the accelerated deployment and modified previous decisions.

11/2014
1

Order Approving Petition

P. 2-6 overviews ComEd's request; p. 21-22 shows commission findings

https://e9radar.link/vblv

Proceeding:	Year	Туре	url
Investigation Regarding Aggregated Data and Privacy 13-0506	2013	Reference	http://e9radar.link/uesy

Description:

In September 2013, the Illinois Commerce Commission initiated an investigation pertaining to the release of aggregated customer AMI meter data and AMI privacy issues. Issues concerned the release of aggregated, anonymous customer usage information; the release of specific information, including identification of peak time rebate and net metering customers; and electric supplier access to interval data.

Document:	Final Order	1/28/2014	https://e9radar.link/x5ql		
	Final Order				
	Outlining best practices and rec encryption, etc.	ning best practices and requirements for data access, protection, option, etc.			
Document:	Initiating Order	9/4/2013	https://e9radar.link/iq3		

Initiating Order

This order scopes several concerns with data privacy.

/					
	Proceeding:	Year	Туре		url
	Commonwealth Edison AMI	2012	AMI Proposal	https://p0	radar link/roh5

Commonwealth Edison AMI 2012 AMI Proposal https://e9radar.link/roh5 12-0298

Description:

In April 2012, ComEd filed an AMI deployment plan. The plan contained a Smart Grid AMI vision statement, 10-year all-customer deployment strategy, annual milestones, workshop details, and more. The three categories of benefits quantified were Demand Response Benefits (net benefits ranging from \$13M to \$292M), benefits from Improved Information (described quantitatively), and Benefits from New Technology. After receiving commission approval in June 2012, ComEd filed a petition for rehearing in July to incorporate an accelerated schedule. In October 2012, ComEd filed a revised CBA and implementation schedule which moved the implementation schedule up 3 years. The new CBA revealed \$4.4B in net benefits over a 20-year model.

Document:	BCA Updates	10/3/2012	https://e9radar.link/pdo4		
	Exhibit 17.01				
	changes to analysis model. CBA	Revised analysis report for ComEd AMI plan, representing new investments, changes to analysis model. CBA determined \$1B in capital and \$1B in operational costs; generate \$4.4B in benefits, NPV \$1B. P. 4-5 provides details for costs/benefits			
Document:	B&V Study	4/23/2012	https://e9radar.link/ldg		
	CBA Report (B&V Study)				
	Original CBA; p. 9 contains CBA table, p. 23 of pdf overviews benefits, p. 4 discusses sensitivities, p. 45-49 of pdf contains comprehensive cost/bene charts				
Document:	Exhibit 5.02	4/23/2012	https://e9radar.link/ppk		
	Exhibit 5.02				
	More detailed CBA				
Document:	Petition	4/23/2012	https://e9radar.link/g85		
	Verified Petition				
	Exhibit 5.0 – Direct Testimony of Dr. Steven D. Braithwait. Exhibit 5.02 also gives details and numbers.				
Document:	Exhibit 5.0	4/23/2012	https://e9radar.link/mat		
	Exhibit 5.0				
	Customer-related benefits overview				

Amer	ren Illinois Ameren				Detailed
\$B	Class	Year	ben/cost/net	app./deny/set/pend	AMI <u>Meters</u>
\$1.5	Restructured	2012	• •		702,956

result, Ameren was ordered to invest \$625M into distribution over 10 years and file a Smart Grid AMI Deployment Plan with the commission. In August 2011, Ameren filed a mandatory evaluation report on its pilot program, and in March 2012, Ameren filed a 10-year Infrastructure Investment Program to the Smart Grid Advisory Council after review by the Smart Grid Advisory Council. Ameren's CBA estimated \$153M in net benefits over a 20-year analysis period (2021-2031). In May 2012, the commission ruled that the plan could not be determined as cost effective, and Ameren filed a revised plan and CBA in June. In December 2012, the commission approved the modifications, which included an accelerated schedule, less reliance on shared benefits from gas customers, modified cost accounting, and quantification of additional operational, customer, and societal benefits. In 2016, Ameren reopened its AMI docket to amend its deployment timeline to achieve 100% AMI deployment by the end of 2019 instead of the planned 62%.

Proceeding:	Year	Туре	url
Third Party Process to Access Customer AMI Data 17-0123	2017	Reference	https://e9radar.link/xn7or

Description:

In March 2017, this docket was opened as a follow-up to docket no. 14-0507 to look deeper at third party access rules. The proceeding investigated the non-RES third-party warrant process for access to customer AMI interval meter data.

Document:	Order	3/15/2017	https://e9radar.link/p6v4

Initiating Order

This order outlines the scope of the proceeding, with the primary investigation focusing on non-RED third party warrant process for AMI data

Proceeding:	Year	Туре	url
Complaint Regarding Ameren's AMI Progress <i>16-0245</i>	2016	Reference	http://e9radar.link/o3ym

Description:

Several stakeholders filed a complaint that Ameren's AMI Report lacked sufficient detail and costs, and their recent proposal to accelerate deployment lacks adequate background. The stakeholders contended that Ameren had already accelerated AMI deployment without approval. The commission dismissed these claims.

Document: Final Order

4/12/2016

https://e9radar.link/r1g

Final Order

Order denies the EDF/CUB note and summarizes things

IL



Access to Data Authorization	2015	Reference	http://e9radar.link/l6j2
15-0073			

In January 2015, the Illinois Commerce Commission initiated an investigation into thirdparty access to AMI data. The commission determined that they should establish minimum requirements for a standard authorization form, create the form, and approve it. The commission also directed Ameren and Commonwealth Edison Company to provide customers with electronic access to their usage data utilizing the Green Button Connect My Data program.

Document:	Final Order		3/23/2016	http://e9radar.link/ryj3
	Final Order			
	Summarizes case	and char	nges	
Document:	Initiating Order		1/28/2015	http://e9radar.link/iw3s
	Initiating Order			
	Outlines data con	icern issu	es	
Proceeding:	:	Year	Туре	url
GHG Metric Deployment	for Smart Grid AMI : Plans	2014	Rulemaking	http://e9radar.link/Onfz

14-0555

Description:

In September 2014, the Citizens Utility Board (CUB) and Environmental Defense Fund (EDF) petitioned for the Illinois commission to initiate a proceeding to adopt metrics for measuring GHG emissions associated with AMI deployment plans. CUB and EDF intervened in several AMI deployment cases to petition for better quantification of the societal and environmental benefits of smart grid investments. The commission acknowledged that their thoughts were important but should not hold up smart meter deployment. This proceeding decided that a Bottom Up Approach should be used in utility calculations.

Document:	Report	12/26/2017	https://e9radar.link/xqh
	Report		
	Ameren's equation for GHG mit	igation	
Document:	Final Order	9/27/2017	https://e9radar.link/o91
	Final Order		
	Explains two options of method	lology and summar	izes the case
Document:	Application	9/10/2014	http://e9radar.link/yhs3
	Application		
	Proposal of two methodologies and B)	to calculate GHG e	missions (Attachment A

IL

Proceeding:	Year	Туре	url
Open Data Access Framework	2014	Reference	http://e9radar.link/isa2

14-0507 Description:

The framework addresses the following issues around what should be done with the customer usage data which will be gathered by the new AMI systems: data ownership, types of data, third-party access to data, data formats, methods of delivering data, timeliness of data delivery, quality of data, data security, the use of national standards, and whether or not charges should be assessed for accessing data.

Document: Final Order	7/26/2017	https://www.icc.illinois.
		aov/docket/P2014

Final Order

P. 4 created new requirements for an "AMI plan" to describe customer data access and protections

Proceeding:	Year	Туре	url
Investigation Regarding Aggregated Data and Privacy 13-0506	2013	Reference	http://e9radar.link/uesy

Description:

In September 2013, the Illinois Commerce Commission initiated an investigation pertaining to the release of aggregated customer AMI meter data and AMI privacy issues. Issues concerned the release of aggregated, anonymous customer usage information; the release of specific information, including identification of peak time rebate and net metering customers; and electric supplier access to interval data.

Document:	Final Order	1/28/2014	https://e9radar.link/x5ql
	Final Order		
	Outlining best practices and req encryption, etc.	uirements for data	access, protection,
Document:	Initiating Order	9/4/2013	https://e9radar.link/iq3

Initiating Order

This order scopes several concerns with data privacy.

Proceeding:	Year	Туре	url
Ameren AMI Deployment Plan	2012	AMI Proposal	http://e9radar.link/ywxo
12-0244			

As part of the Illinois Energy Infrastructure and Modernization Act, Ameren was ordered to invest \$265M in distribution infrastructure and \$260M in smart grid upgrades over a 10-year period. In 2012, the Commission approved Ameren's AMI plan. Projected costs included \$314M in new capital and \$236M of incremental operating expense to deploy and implement AMI over 20 years. Cumulative, quantifiable benefits are calculated to be \$859M with a NPV of \$153M. In May 2012, the commission ruled generally in favor of the AMI plan, but could not approve that it was cost effective. In June 2012, Ameren filed a revised AMI plan and CBA. The revised plan was approved in December 2012. In May 2016, Ameren requested that the Commission reopen this docket to consider an accelerated deployment schedule. The new schedule proposed to deploy AMI to 62% of its customers by 2018 as opposed to 2019; and to deploy AMI to 100% of its customers by the end of 2019.

Document:	Exhibit 2.1	3/30/2012	https://e9radar.link/3pt				
	Exhibit 2.1, AMI Cost/Benefit Analy	hibit 2.1, AMI Cost/Benefit Analysis					
	Business case; p. 11 begins cost compares costs/benefits, p. 33						
Document:	Petition	3/30/2012	https://e9radar.link/e8p				
	Petition						
	Provides overall summary of th	e long-term plan, co	ontext, etc.				
Document:	Exhibit 2.0	3/30/2012	https://e9radar.link/xzg				
	Exhibit 2.0, Testimony of Michael S. Abba						
	Provides overview of the case, summarizes CBA, p. 8 notes benefits calculation						

IN

In 2013, Indiana legislators passed SEA 560 to encourage utilities to improve aging transmission and distribution infrastructure through a multiyear cost recovery framework: Transmission, Distribution, and Storage System Improvements Charges (TDSIC). Indiana utilities began to file informational TDSIC plans as a form of resource and investment planning. In 2019, HEA 1470 updated the TDSIC rules to require the inclusion of new technology investments that support grid modernization, including smart meters.

Notable Resources: Smart Grid Paper: https://e9radar.link/bbq3 State Investments/AMI Site: https://e9radar.link/dy3n

Utility	/ Holding Company				Analysis
Duke	Energy Indiana Duke				Detailed
\$B	Class	Year	ben/cost/net	app./deny/set/pend	AMI _ <u>Meters</u>
\$2.7	Integrated	2015	• •		271,688

Summary The IURC initially denied Duke Energy Indiana's proposal for AMI deployment within its 2014 transmission, distribution and storage system plan (T&D plan), proposed in August 2014. The commission stated that the plan did not provide sufficient detail. Duke filed a second version of its T&D plan in December 2015. Duke reached a settlement agreement for its plan in March 2016, which included its commitment to deploy smart meters. The commission approved the settlement in June 2016. In July 2017, Duke filed an application for an opt-out program, which the commission approved.

Proceeding:	Year	Туре	url
Duke Indiana 2019 Rate Increase	2019	Cost Recovery	https://e9radar.link/sd9
45253			

Description:

In July 2019, Duke Energy Indiana applied for its first rate increase in 15 years. Duke asked for a 13% increase by mid-2020 and an additional 2% in 2021, generating an additional \$395M in annual revenue. Within application testimony, Duke stated that AMI technology deployment costs were projected to be \$146M, which was less than the estimated cost of \$190.58M presented in the TDISC proceeding.

Document:	Testimony (Bailey)
-----------	--------------------

7/2/2019

https://e9radar.link/7sm

Verified Direct Testimony of Jeffrey R. Bailey, on Behalf of Petitioner, Duke Energy Indiana, LLC, Petitioner's Exhibit 8

The Bailey testimony explains the pilot rates for critical price peaking, variable price peaking, and variable peak pricing with demand, p. 15-19. These pilots are exclusively for customers with AMI.

Document: Testimony (Schneider)

7/2/2019

http://e9radar.link/d6f26

Verified Direct Testimony of Donald L. Schneider, Jr., on Behalf of Petitioner, Duke Energy Indiana, LLC, Petitioner's Exhibit 28

P. 11 of pdf, AMI currently projected to be tech deployment costs: \$146 million, less than the company's estimated cost: \$190.58 million. Also presented in TDSIC proceeding

IN

Proceeding:	Year	Туре	url
Duke Indiana AMI Opt-Out	2017	Opt-Out	https://e9radar.link/3dql
44963			

In July 2017, Duke Energy Indiana filed an application which requested the implementation of an opt-out tariff. The tariff initially requested a \$105 one-time fee and a \$28.59 monthly fee to cover meter reading and other costs associated with the opt-out choice.

Document: Tes	timony	7/6/2017	https://e9radar.link/b4vl
---------------	--------	----------	---------------------------

Direct Testimony of Jefferey R. Bailey

Bailey testimony explains the opt-out tariff.

Proceeding:	Year	Туре	url
Duke Indiana Updated 7-Year TDSIC Plan 44720-NONE	2015	AMI Proposal	http://e9radar.link/1rp1

Description:

In December 2015, Duke Energy Indiana filed a revised 7-year T&D Infrastructure Improvement Plan (T&D plan) to modernize its electric grid through the Transmission and Distribution Infrastructure Improvement Charge (TDSIC) mechanism. The revision followed the commission's rejection of Duke's 2014 TDSIC plan (docket no. 44526) in May 2015. The revised plan included relief for the company's AMI project, which proposed to replace 830,000 meters and install NAN/WAN over 4.5 years. Potential AMI benefits were estimated at \$193M. In March 2016, Duke filed a settlement to reduce the project cost cap to \$1.4B. The settlement removed AMI capital costs from the 7-year plan, though it permitted Duke to defer up to \$60M in depreciation costs over a 10-year period to a future rate case. The commission approved the settlement in July 2016, authorizing Duke to recover 80% of \$1.4B through the proposed TDSIC mechanism.

Document:	Exhibit 5 (CBA)	5/2/2015	https://e9radar.link/9u5
	Direct Testimony of Donald Schneid Exhibit 5	der, Jr.	
	CBA on p. 74-83 (pdf)		
Document:	Final Order	6/29/2016	https://e9radar.link/nua
	Final Order		
	Describes case history, including summarizes the Schneider testing		cation testimony. P. 8-9
Document:	Schneider AMI Workplan	12/7/2015	https://e9radar.link/kfe
	Direct Testimony of Donald Schneid	der, Jr.	

Workplan on Petitioners Exhibit 5-A (DLS) pp.26 - 32 (pdf).

IN

Proceeding:	Year	Туре	url
Duke Indiana 2014 7-Year TDSIC Plan 44526	2014	AMI Proposal	https://e9radar.link/5a5d6

In August 2014, Duke Indiana applied for a \$1.9B, 7-year "T&D plan" for eligible transmission, distribution and storage improvements using the Transmission and Distribution Infrastructure Improvement Charge (TDSIC). The plan included the deployment of 817,000 AMI meters and associated IT/communications structure, estimated to cost \$181M over the first 4 years of the 7-year plan. The CBA described quantifiable benefits, excluding potential benefits for new offerings or services. In June 2015, the commission rejected this application due to lack of sufficient detail.

Document: AMI Application	8/29/2014	https://e9radar.link/rjr
---------------------------	-----------	--------------------------

Direct Testimony of Donald L. Schneider, Jr.

Testimony describes AMI plans; p. 3-5 describes technology and methodology, p. 15-18 summarizes the business case

Document: Order	5/8/2015	https://e9radar.link/151
-----------------	----------	--------------------------

Final Order rejecting T&D proposal

P. 8-9 summarizes Schneider testimony and AMI plans; p. 11 describes rebuttal testimony. P. 17 states lack of detail and rejection.

Utility / Holding Company					Analysis
India	na Michigan Power American Electric	Power			Detailed
\$B	Class	Year	ben/cost/net	app./deny/set/pend	AMI <u>Meters</u>
\$1.4	Integrated	2019	•		11,176

Summary In 2009, Indiana Michigan Power Co. (I&M) launched a 10,000 meter pilot project. In May 2019, I&M included a provision for AMI deployment in its 2020 rate case. I&M noted that 35% of its AMR meters would reach the end of their design life by the proposed start of AMI deployment, and that AMI will provide visibility into its distribution grid and reliability.

Notable Resources:

Proceeding:	Year	Туре	url

I&M 2020 Rate Case 2019 AMI Proposal https://e9radar.link/adge 45235

Description:

In May 2019, I&M filed for a rate increase of \$172M. The rate case included a plan to deploy AMI technology in its Indiana service territory. AMI deployment was forecasted to begin in the 2020 Test Year and continue through 2022, with the majority of I&M's expenditures taking place in 2021-22. I&M also requests approval of a new AMI Rider to track AMI deployment costs. The estimated capital cost of the total AMI Project over the 3-year period was \$93.6M.

Document:	Testimony (Isaacson)	5/14/2019	https://e9radar.link/m3y
	Pre-filed Verified Direct Testimony	of Davis S. Isaacso	on
	General CBA shown on p. 28-34 Soft benefits are shown on pdf		
Document:	Testimony (Thomas)	5/14/2019	https://e9radar.link/evlk
	Pre-filed Verified Direct Testimony	of Toby L. Thoma	S
	P. 19 shows total cost of 93.6M, grid capabilities, other benefits		P. 24 describes enhanced
Document:	Testimony (Lucas)	5/14/2019	https://e9radar.link/012g
	Pre-Filed Verified Direct Testimony	v - David A. Lucas	
	Describes customer integration AMI and the customer experien	•	
Document:	Testimony (Cooper)	5/14/2019	https://e9radar.link/kynp
	Pre-Filed Verified Direct Testimony	/ - Kurt C. Cooper	
	Addresses the opt-out provision	n	
Document:	Testimony (Williamson)	5/14/2019	https://e9radar.link/sksf
	Pre-Filed Verified Direct Testimony	v - Andrew J. Willia	amson
	P. 36 shows AMI Rider costs		

Utility / Holding Company					Analysis	
South	iern Indiana Gas & Elec Co	terpoint Energy			Detailed	
\$B	Class	Year	ben/cost/net	app./deny/set/pend	AMI <u>Meters</u>	
\$0.5	Integrated	2017	• • •			

Summary Southern Indiana Gas & Electric Co. (Vectren) proposed AMI deployment in its 2017 Transmission, Distribution, and Storage System Improvements Charges (TDSIC) plan. In September 2017, the Indiana commission approved a settlement agreement for the TDSIC which removed AMI recovery from the TDSIC plan and deferred a maximum recovery of \$39M to its next rate case. The commission and stakeholders did not oppose AMI deployment; cost recovery was the primary issue. Vectren's 2017 rate case was in process at the same time as the TDSIC, and did not include AMI recovery.

IN

Proceeding:	Year	Туре	url
Vectren South TDSIC and 7-year Electric Plan 44910-NONE	2017	AMI Proposal	http://e9radar.link/wreg

Vectren filed its seven-year Transmission, Distribution, and Storage System Improvement Charge plan (TDSIC) under Senate Bill 560, which was designed to modernize the state's distribution and transmission. Vectren included 26 programs at a cost of \$514M. Programs included system-wide AMI deployment, installation of MDMS and SCADA, and other infrastructure upgrades. In September 2017, the Indiana commission approved a settlement agreement for the TDSIC, which capped costs at \$446.5M and removed AMI, ADMS and other communications technologies from the TDSIC. Vectren removed AMI costs from the TDSIC to include in the next rate case, with a cap of \$39M; "the deferral accounting authority will allow Vectren South to go forward with its AMI plan without material earnings erosion."

Document: Testimony (Trump)

2/23/2017 https://e9radar.link/awwu

Direct Testimony of Andrew L. Trump Director, Utility Practice Black & Veatch Management Consulting, LLC on AMI Cost Benefit Evaluation

P. 15 shows cost summary table, p. 21 explains net benefits of 16.8M NPV 2017, full CBA is Petitioner's Exhibit No. 5, Attachment ALT-2, cost/benefit summary tables included on p. 110-113. P. 35 of pdf cites AMI as foundational for REV in NY

Document: Final Order 9/20/2017 http://e9radar.link/i49k

Final Order

P. 5-6 summarizes petition summary, quote on p. 13, p. 31-32 discusses commission omission of AMI

Document: Testimony (Bugher)

2/23/2017 https://

https://e9radar.link/ggz

Direct Testimony of Daniel C. Bugher, Sr. Vice-president, Customer Experience on Advanced Metering Infrastructure

Discusses qualitative benefits, customer interaction, decision to not include opt-out

KS

In August 2006, the Kansas commission opened a proceeding to investigate advanced metering in response to federal policies. One year later, the commission determined that it would not mandate smart meter installation. The 2009 legislative session implemented HR 6005-0, which established a goal to make 25% of electric meters smart grid compliant with two-way communication capabilities. This goal was reached in the cooperative utility sector in 2011. In July 2018, the commission opened a general investigation into AMI opt-out programs. The investigation was closed in March 2019 when the commission determined that utilities are not required to offer opt-out programs.

West	ar Energy Evergy					Deta
\$В	Class		Year	ben/cost/net	app./deny/set/pend	AMI <u>Meters</u>
\$1.1	Integrated		2014			318,830
Sumn	grant from the more phases of	SGIG to support a f smart meter insta	a pilot proj allments a	ect. In its 2015 rate nd requested reco	er, Westar) received e case, Westar propo very of undepreciate s approved in Septen	ed two d costs of
		rces: ://e9radar.link/bdl icle: https://e9rad		4		
	Proceeding:		Year	Туре		url
	Westar AMI Priv	5	Year 2018	Type Reference	https://e9radar.	
	Westar AMI Priv 19-WSEE-011-C Description: This docket ho	PL buses the compliar	2018 nce reports	Reference s filed by Westar a	nd Kansas City Powe	link/q4qa4 er & Light,
	Westar AMI Priv 19-WSEE-011-Co Description: This docket ho as mandated in report on any o	PL puses the compliar n Case No. 15-WSI AMI-associated fir	2018 nce report: EE-211-COI	Reference s filed by Westar a M. In particular, thi service territory.	nd Kansas City Powe s case currently hous	link/q4qa4 er & Light, ses a
	Westar AMI Priv 19-WSEE-011-Ca Description: This docket ho as mandated in report on any a Document: Re	PL puses the compliar n Case No. 15-WSI AMI-associated fir eport	2018 nce report: EE-211-COI res in their	Reference s filed by Westar a M. In particular, thi service territory. 3/1/2019	nd Kansas City Powe s case currently hous https://e9rada	link/q4qa4 er & Light, ses a ar.link/todb
	Westar AMI Priv 19-WSEE-011-Ca Description: This docket ho as mandated in report on any a Document: Re	PL puses the compliar n Case No. 15-WSI AMI-associated fir eport	2018 nce report: EE-211-COI res in their & Light Co	Reference s filed by Westar a M. In particular, thi service territory. 3/1/2019 mpany and Westa	nd Kansas City Powe s case currently hous	link/q4qa4 er & Light, ses a ar.link/todb
	Westar AMI Priv 19-WSEE-011-Ca Description: This docket ho as mandated in report on any a Document: Re	PL ouses the compliar n Case No. 15-WSI AMI-associated fir eport ansas City Power 8	2018 nce report: EE-211-COI res in their & Light Co	Reference s filed by Westar a M. In particular, thi service territory. 3/1/2019 mpany and Westa	nd Kansas City Powe s case currently hous https://e9rada	link/q4qa4 er & Light, ses a ar.link/todb
	Westar AMI Priv 19-WSEE-011-Ca Description: This docket ho as mandated in report on any a Document: Re	PL puses the compliar n Case No. 15-WSI AMI-associated fir eport ansas City Power 8 amage Claims for Report on fires	2018 nce report: EE-211-COI res in their & Light Co	Reference s filed by Westar a M. In particular, thi service territory. 3/1/2019 mpany and Westa	nd Kansas City Powe s case currently hous https://e9rada	link/q4qa4 er & Light, ses a ar.link/todb I Report of
	Westar AMI Priv 19-WSEE-011-Co Description: This docket ho as mandated in report on any A Document: Re Ka Da	PL puses the compliar n Case No. 15-WSI AMI-associated fir eport ansas City Power 8 amage Claims for Report on fires pening Order	2018 nce reports EE-211-COI res in their & Light Co Structure	Reference s filed by Westar a M. In particular, thi service territory. 3/1/2019 mpany and Westa Fires	nd Kansas City Powe s case currently hous https://e9rada r Energy, Inc. Annual https://e9rada	link/q4qa4 er & Light, ses a ar.link/todb I Report of

KS

Proceeding:	Year Type	url

Туре

Investigation Meters 19-GIME-012	n of Digital Electric ?- <i>GIE</i>	2018	Opt-Out	https://e9radar.link/c9iu3
Description:				
& Light Cor primarily co reviewed in costs, and t	npany, Westar Energy, oncerned AMI opt-out istallation costs associa he economies of scale	Inc. and policies a ated with on the c	l Kansas Gas and I and procedures. A n meter types and costs of an opt-out	ints against Kansas City Power Electric Company. Complaints dditionally, this proceeding billing strategies, operating t program. This case essary for the state of Kansas.
Document:	KCP&L Comments		1/18/2019	https://e9radar.link/gpq
	Kansas City Power &	Light Co	mpany And West	ar Energy, Inc. Initial Comments
				AMI benefits on p. 5; p. 5 also ities around 90% in 2019)
Document:	Order		3/14/2019	https://e9radar.link/p0zv
	Order Closing Genera	l Investig	gation	
				ition for installation and mments from utilities.
Document:	Order		7/24/2018	https://e9radar.link/odc2
	Order Opening Gener	al Invest	igation	
	Investigation topic	cs listed	on p. 3	
Proceeding:	:	Year	Туре	url
Westar and 15-WSEE-115	KSE 2015 Rate Case 5- <i>RTS</i>	2015	Cost Recovery	https://e9radar.link/4lz9
Description:				
of \$152M, w a grid resilio mention AN Testimony	which is largely driven the sense of the sen	by enviro ric Distril y cost es eters we	nmental compliar bution Grid Resilie stimates related to re already schedu	npany requested a rate increase nce costs. Westar also proposes ency Program, which does not o capital improvements. led for upgrade in 2015, and in this docket.

Document: Exhibit JC-1	3/2/2015	https://e9radar.link/nye
Document: Exhibit JC-1	3/2/2015	https://e9radar.link/

Direct Testimony of Jeffrey W. Cummings, Westar Energy

EDGR Summary; from Exhibit JC-1; p. 11 of pdf lists Capex plan and benefit profile, does not separate AMI out

Document: Order

9/24/2015

https://e9radar.link/dv5u

Order Approving Stipulation and Agreement

P. 15 allows establishment of regulatory asset of meters

KS

Document:	Testimony		3/2/2015	https://e9radar.link/10
	Direct Testimony of H	lal lense		
	-		unity Solar projects;	ΔMI benefits on n A
- .				
Document:	Application		3/2/2015	https://e9radar.link/dc
	Joint Application			
	General application	on; discus	sses grid resiliency b	ut does not elaborate on AM
Proceeding	:	Year	Туре	UI
Westar AMI 11-WSEE-610	Pilot Program	2011	Reference	https://e9radar.link/ned
Description:	J-ACT			
	oject would serve as a			e was partially initiated by a
that this pr settlement	agreement in docket n		SEE-616-PRE.	
that this pr settlement	agreement in docket n			
that this pr	agreement in docket n Application Application	io. 07-W	SEE-616-PRE. 3/2/2011	https://e9radar.link/8y
that this pr settlement	agreement in docket n Application Application Explanation of pro	io. 07-W ogram or	SEE-616-PRE. 3/2/2011	https://e9radar.link/8y nefits p. 2-3, costs are on p. 4
that this pr settlement Document:	agreement in docket n Application Application Explanation of pro P. 6 explains that	o. 07-W ogram or full deple	SEE-616-PRE. 3/2/2011 n p. 2, smart grid ber oyment is not in prog	https://e9radar.link/8y nefits p. 2-3, costs are on p. 4 gress.
that this pr settlement Document: Proceeding	agreement in docket n Application Application Explanation of pro P. 6 explains that i lication for Generation	io. 07-W ogram or	SEE-616-PRE. 3/2/2011 n p. 2, smart grid ber	https://e9radar.link/8y nefits p. 2-3, costs are on p. 4 gress. u
that this pr settlement Document: Proceeding Westar App Facility 07-WSEE-6 Description: In 2006, W 2007, Wes	agreement in docket n Application Application Explanation of pro P. 6 explains that Ilication for Generation I6-PRE estar filed for approval tar and parties filed a s a Real Time Pricing pil	ogram or full deple Year 2007	SEE-616-PRE. 3/2/2011 n p. 2, smart grid ber byment is not in prog Type Reference vestment in a new g nt agreement which	https://e9radar.link/8y nefits p. 2-3, costs are on p. 4 gress. ut https://e9radar.link/dgj eneration facility. In May
that this prisettlement Document: Proceeding Westar App Facility 07-WSEE-6 Description: In 2006, W 2007, Wess implement	agreement in docket n Application Application Explanation of pro P. 6 explains that Ilication for Generation I6-PRE estar filed for approval tar and parties filed a s a Real Time Pricing pil- tre. Order	ogram or full deple Year 2007	SEE-616-PRE. 3/2/2011 n p. 2, smart grid ber byment is not in prog Type Reference vestment in a new g nt agreement which case does not mentic	https://e9radar.link/8y nefits p. 2-3, costs are on p. 4 gress. un https://e9radar.link/dgj eneration facility. In May included requiring Westar to on any complementary AMI
that this prisettlement Document: Proceeding Westar App Facility 07-WSEE-6 Description: In 2006, W 2007, Wesi implement infrastructu	agreement in docket n Application Application Explanation of pro P. 6 explains that Ilication for Generation I6-PRE estar filed for approval tar and parties filed a s a Real Time Pricing pil- ire.	ogram or full deple Year 2007	SEE-616-PRE. 3/2/2011 n p. 2, smart grid ber byment is not in prog Type Reference vestment in a new g nt agreement which case does not mentic	https://e9radar.link/8y nefits p. 2-3, costs are on p. 4 gress. ur https://e9radar.link/dgj eneration facility. In May included requiring Westar to on any complementary AMI
that this prisettlement Document: Proceeding Westar App Facility 07-WSEE-6 Description: In 2006, W 2007, Wesi implement infrastructu Document:	agreement in docket n Application Application Explanation of pro P. 6 explains that Ilication for Generation I6-PRE estar filed for approval tar and parties filed a s a Real Time Pricing pil- tre. Order	ogram or full deple Year 2007	SEE-616-PRE. 3/2/2011 n p. 2, smart grid ber byment is not in prog Type Reference vestment in a new g nt agreement which case does not mentic	https://e9radar.link/8y nefits p. 2-3, costs are on p. 4 gress. ur https://e9radar.link/dgj eneration facility. In May included requiring Westar to

P. 3 lists real-time pricing pilot

Proceeding:	Year	Туре	url
Investigation into Smart Meters	2006	Reference	https://e9radar.link/npgr
07-GIME-116-GIV			

In 2006, the commission opened this investigation to explore general issues of advanced metering infrastructure, as mandated by federal policies. In 2007, the commission determined that it was not wise to mandate fully scale deployment, and that pilot programs should be implemented by utilities instead.

Document: Order

8/8/2007

https://e9radar.link/1tn

Order Adopting Report and Recommendation and Closing Docket

P. 8 cites that all parties (utilities) agree that smart meters should not be mandatory, p. 11 rejects any new standards or policies.

Utility / Holding Company

Analysis

Kansa	as Gas & Electric Co Evergy			Detailed
\$B	Class	Year	ben/cost/net app./deny/set/pend	AMI <u>Meters</u>
\$1.0	Integrated	2014		288,656

Summary See Westar Energy for details.

Proceeding:	Year	Туре	url
Investigation of Digital Electric Meters	2018	Opt-Out	https://e9radar.link/c9iu3
19-GIME-012-GIE			

Description:

This case was opened in response to several formal complaints against Kansas City Power & Light Company, Westar Energy, Inc. and Kansas Gas and Electric Company. Complaints primarily concerned AMI opt-out policies and procedures. Additionally, this proceeding reviewed installation costs associated with meter types and billing strategies, operating costs, and the economies of scale on the costs of an opt-out program. This case determined that a mandatory opt-out program was not necessary for the state of Kansas.

Document:	KCP&L Comments	1/18/2019	https://e9radar.link/gpq		
	Kansas City Power & Light Company And Westar Energy, Inc. Initial Comments				
	KCP&L/Westar AMI summary of has a summary chart of deployr				
Document:	Order	3/14/2019	https://e9radar.link/p0zv		
	Order Closing General Investigation	ı			
	P. 6 summarizes major utility's r operating costs. P. 3 lists initial i				
Document:	Order	7/24/2018	https://e9radar.link/odc2		
	Order Opening Conerel Investigation				

Order Opening General Investigation

Investigation topics listed on p. 3

KS

Utility / Holding (•				Ana
Kansas City Powe	er & Light Co Evergy				Det AM
\$B Class		Year	ben/cost/net	app./deny/set/pend	<u>Meter</u>
\$0.8 Integrated		2015	• •		236,744
In 2014 costs ir describ progran deployi <i>Notable</i>	, KCP&L included AM i its base rates. No ot ed AMI as a necessar ms. In KCP&L's Misson ment in KCP&L by 20 e Resources:	I in its 2015 rat her AMI deploy y infrastructur uri-filed 2015 IF 16 as part of its	e case, which proj yment dockets we e upgrade that en RP, the parent con s demand-side res	onstration project in posed the inclusion of ere cited. The compan lables demand-manag npany confirmed 1009 source plan.	[:] AMI y lement
SGIG: h	ion Article: https://e9 ttps://e9radar.link/a5				
Procee		Year	Туре		ur
Investig	gation of Digital Electr	ric 2018	Opt-Out	https://e9radar	link/c9iu
Meters 19-GIM	E-012-GIE				
19-GIM Descript This ca	ion: ase was opened in res			ints against Kansas Ci	
19-GIM Descript This ca & Ligh primar review costs, t	ion: ase was opened in res t Company, Westar E ily concerned AMI op ed installation costs a and the economies of	inergy, Inc. and ot-out policies a associated with f scale on the c	I Kansas Gas and I and procedures. A n meter types and costs of an opt-ou	Electric Company. Con Additionally, this proce I billing strategies, ope	mplaints eding erating
19-GIM Descript This ca & Ligh primar review costs, a determ	ion: ase was opened in res t Company, Westar E ily concerned AMI op ed installation costs a and the economies of	inergy, Inc. and ot-out policies a associated with f scale on the c ry opt-out pro	I Kansas Gas and I and procedures. A n meter types and costs of an opt-ou	Electric Company. Con Additionally, this proce I billing strategies, ope t program. This case	mplaints eeding erating f Kansas.
19-GIM Descript This ca & Ligh primar review costs, a determ	ion: ase was opened in res t Company, Westar E ily concerned AMI op ed installation costs a and the economies of nined that a mandato ent: KCP&L Comme	inergy, Inc. and ot-out policies a associated with f scale on the o ry opt-out pro	I Kansas Gas and I and procedures. A n meter types and costs of an opt-our gram was not nec 1/18/2019	Electric Company. Con additionally, this proce I billing strategies, ope t program. This case tessary for the state o	mplaints eeding erating f Kansas. ar.link/gp
19-GIM Descript This ca & Ligh primar review costs, a determ	ion: ase was opened in res t Company, Westar E ily concerned AMI op ed installation costs a and the economies of nined that a mandato ent: KCP&L Comme Kansas City Por KCP&L/Wes	inergy, Inc. and ot-out policies a associated with f scale on the o ry opt-out pro ents wer & Light Co star AMI summ	I Kansas Gas and I and procedures. A n meter types and costs of an opt-our gram was not nec 1/18/2019 mpany And West ary on p. 4. Lists A	Electric Company. Con additionally, this proce I billing strategies, ope t program. This case cessary for the state o https://e9rad	mplaints eeding erating f Kansas. ar.link/gp Comments o. 5 also
19-GIM Descript This ca & Ligh primar review costs, i determ	ion: ase was opened in res t Company, Westar E ily concerned AMI op ed installation costs a and the economies of nined that a mandato ent: KCP&L Comme Kansas City Por KCP&L/Wes	inergy, Inc. and ot-out policies a associated with f scale on the o ry opt-out pro ents wer & Light Co star AMI summ	I Kansas Gas and I and procedures. A n meter types and costs of an opt-our gram was not nec 1/18/2019 mpany And West ary on p. 4. Lists A	Electric Company. Con additionally, this proce I billing strategies, ope t program. This case cessary for the state o https://e9rad ar Energy, Inc. Initial (AMI benefits on p. 5; p	mplaints eeding erating f Kansas. ar.link/gp Comments b. 5 also D19)
19-GIM Descript This ca & Ligh primar review costs, i determ	ion: ase was opened in res t Company, Westar E ily concerned AMI op ed installation costs a and the economies of nined that a mandato ent: KCP&L Comme Kansas City Por KCP&L/Wes has a summ	inergy, Inc. and ot-out policies a associated with f scale on the o ry opt-out pro ents wer & Light Co star AMI summ hary chart of de	A Kansas Gas and H and procedures. A n meter types and costs of an opt-our gram was not nec 1/18/2019 mpany And West ary on p. 4. Lists A eployment (all utili 3/14/2019	Electric Company. Con additionally, this proce I billing strategies, ope t program. This case cessary for the state o https://e9rad ar Energy, Inc. Initial (AMI benefits on p. 5; p ities around 90% in 20	mplaints eeding erating f Kansas. ar.link/gp Comments b. 5 also D19)
19-GIM Descript This ca & Ligh primar review costs, i determ	ion: ase was opened in res t Company, Westar E ily concerned AMI op ed installation costs a and the economies of nined that a mandato ent: KCP&L Comme Kansas City Por KCP&L/Wes has a summ ent: Order Order Closing C P. 6 summa	inergy, Inc. and ot-out policies a associated with f scale on the o ry opt-out pro ents wer & Light Co star AMI summ hary chart of de General Investig rizes major uti	I Kansas Gas and I and procedures. A n meter types and costs of an opt-our gram was not nec 1/18/2019 mpany And West ary on p. 4. Lists A eployment (all utili 3/14/2019 gation lity's recommenda	Electric Company. Con additionally, this proce I billing strategies, ope t program. This case cessary for the state o https://e9rad ar Energy, Inc. Initial (AMI benefits on p. 5; p ities around 90% in 20	mplaints eeding erating f Kansas. ar.link/gp Comments o. 5 also D19) r.link/pOz
19-GIM Descript This ca & Ligh primar review costs, i detern Docum	ion: ase was opened in res t Company, Westar E ily concerned AMI op ed installation costs a and the economies of nined that a mandato ent: KCP&L Comme Kansas City Por KCP&L/Wes has a summ ent: Order Order Closing C P. 6 summa	inergy, Inc. and ot-out policies a associated with f scale on the o ry opt-out pro ents wer & Light Co star AMI summ hary chart of de General Investig rizes major uti	I Kansas Gas and I and procedures. A n meter types and costs of an opt-our gram was not nec 1/18/2019 mpany And West ary on p. 4. Lists A eployment (all utili 3/14/2019 gation lity's recommenda	Electric Company. Con additionally, this proce billing strategies, ope t program. This case cessary for the state o https://e9rad ar Energy, Inc. Initial (AMI benefits on p. 5; p ities around 90% in 20 https://e9rada	mplaints eeding erating f Kansas. ar.link/gp Comments o. 5 also D19) r.link/pOz
19-GIM Descript This ca & Ligh primar review costs, i detern Docum	ion: ase was opened in res t Company, Westar E ily concerned AMI op ed installation costs a and the economies of nined that a mandato ent: KCP&L Comme Kansas City Por KCP&L/Wes has a summ ent: Order Order Closing C P. 6 summa operating co	inergy, Inc. and ot-out policies a associated with f scale on the o ry opt-out pro ents wer & Light Co star AMI summ hary chart of de General Investion rizes major uti osts. P. 3 lists i	A Kansas Gas and H and procedures. A n meter types and costs of an opt-our gram was not nec 1/18/2019 mpany And West ary on p. 4. Lists A eployment (all utili 3/14/2019 gation lity's recommenda nitial response con 7/24/2018	Electric Company. Con additionally, this proce I billing strategies, ope t program. This case cessary for the state o https://e9rad ar Energy, Inc. Initial (AMI benefits on p. 5; p ities around 90% in 20 https://e9rada ation for installation an mments from utilities.	mplaints eeding erating f Kansas. ar.link/gp Comments o. 5 also D19) r.link/pOz

Proceeding:	Year	Туре	url
KCP&L Smart Meter Complaints 15-WSEE-211-COM	2014	Reference	https://e9radar.link/mmws
Description:			

This docket houses several AMI-related complaints against Kansas utilities. Complaints primarily concern fire and health hazards. The Commission ordered annual reports of KCP&L and Westar fires, and development of an opt-out program.

Document: Order	4/5/2018	https://e9radar.link/ych2

Order on Smart Meter Complaints

P. 17 summarizes Commission order

Proceeding:	Year	Туре	url
Investigation into Smart Meters	2006	Reference	https://e9radar.link/npgr
07-GIME-116-GIV			

Description:

In 2006, the commission opened this investigation to explore general issues of advanced metering infrastructure, as mandated by federal policies. In 2007, the commission determined that it was not wise to mandate fully scale deployment, and that pilot programs should be implemented by utilities instead.

Document: Order

8/8/2007

https://e9radar.link/1tn

Order Adopting Report and Recommendation and Closing Docket

P. 8 cites that all parties (utilities) agree that smart meters should not be mandatory, p. 11 rejects any new standards or policies.

KΥ

In 2006, the Kentucky PSC first considered whether to adopt federal standards set forth in the Energy Policy Act of 2005. The act addressed a number of issues, including whether utilities should be required to offer optional rates that varied with the time of day, as well as the necessary advanced meters. The commission again addressed AMI as part of its October 2012 proceeding to consider the implementation of smart grid technologies and dynamic pricing. Per the April 2016 final order, the commission determined it was best to allow the utilities flexibility in deciding how to deploy smart grid technologies, deciding against adopting uniform standards for smart grid investments and the types of information to be provided. Additionally, the order required the utilities to develop and maintain internal privacy and cybersecurity procedures; decided against mandating dynamic pricing for residential customers; encouraged the utilities to provide customers with detailed usage information; required utilities to develop future smart grid investment plans; and permitted the utilities to set opt-out policies for AMI. The Kentucky Public Service commission requires utilities to file for a Certificate of Public Convenience and Necessity (CPCN) before making significant investments that impact customer rates. Seventy percent of the states customers served by cooperative and municipal utilities in Kentucky are served by AMI. Duke Energy Kentucky received full AMI deployment approval in January 2019.

Notable Resources: Utility Dive: http://bit.ly/2KlsKlr SB121: https://e9radar.link/175cd

Utility / Holding Company Analysis Kentucky Utilities PPL Detailed \$B Class Year ben/cost/net app./deny/set/pend AMI Meters \$1.5 Integrated 2018 Image: Class 2,509

Summary As part of Kentucky Utilities (KU) and Louisville Gas & Electric (LG&E)'s joint 2014 DSM-EE program, each company deployed 5,000 AMS meters as a voluntary pilot program. Following the pilot, LG&E independently proposed AMS deployment as part of its November 2016 rate case. In April 2017, LG&E and KU signed a stipulation in the rate case which withdrew the AMS CPCN; established an AMS collaborative; and approved the joint DA project. Criticism of the AMS program questioned the benefit calculations, analysis periods and customer engagement projections. The stipulation was formally accepted in June 2017. In 2018, KU and LG&E jointly proposed full AMS deployment to replace 531,000 electric meters at a cost of \$146M. In August 2018, the commission denied the application, citing concerns about the existing meters obsolescence and the net benefits that might result in "wasteful duplication."

Notable Resources: Order: https://e9radar.link/86a04 Application: https://e9radar.link/a192f

KY

1.51

Proceeding:	Year	Туре	url
KU and LGE AMI	2018	AMI Proposal	https://e9radar.link/zspg
2018-00005			

In January 2018, LG&E and KU filed a request for full AMS deployment, requesting to replace 944,000 electric meters at a cost of \$383M (NPV). The companies projected that over the estimated 20-year life of the fully deployed AMS system, the companies and their customers would receive net benefits of \$483M nominal dollars (\$28.5 million NPV to 2018), with a completed deployment by January 2021. In August 2018, the commission denied the application stating that the companies did not demonstrate that the current meters were obsolete and that the benefits of the proposal did not outweigh the costs. Per the order, the commission reports that the companies failed to present sufficient evidence to demonstrate that the AMS proposal would not result in "wasteful duplication," as the remaining service lives of LG&E's and KU's electric meters were 17.4 years and 15.4 years, respectively. Accounting for \$16.7M and \$36.2M in undepreciated book value.

Document:	Application	1/10/2018	https://e9radar.link/a192f
	LG&E and KU Testimony and Exhib	oits	

P. 2 begins description of AMS benefits and other details; p.15 shows CBA summary. P. 37 of pdf, Exhibit JPM-1, includes detailed business case and communications plans

Document: Order	8/30/2018	https://e9radar.link/86a04
PSC Final Order		
Order		

Utility	/ Holding Company				Analysis
Louis	ville Gas & Electric PPL				Detailed
\$B	Class	Year	ben/cost/net	app./deny/set/pend	AMI <u>Meters</u>
\$1.1	Integrated	2018	• • •		4,493

Summary See Kentucky Utilities for details.

Notable Resources: Application: https://e9radar.link/a192f Order: https://e9radar.link/86a04

Proceeding:	Year	Туре	url
KU and LGE AMI	2018	AMI Proposal	https://e9radar.link/zspg
2018-00005			

In January 2018, LG&E and KU filed a request for full AMS deployment, requesting to replace 944,000 electric meters at a cost of \$383M (NPV). The companies projected that over the estimated 20-year life of the fully deployed AMS system, the companies and their customers would receive net benefits of \$483M nominal dollars (\$28.5 million NPV to 2018), with a completed deployment by January 2021. In August 2018, the commission denied the application stating that the companies did not demonstrate that the current meters were obsolete and that the benefits of the proposal did not outweigh the costs. Per the order, the commission reports that the companies failed to present sufficient evidence to demonstrate that the AMS proposal would not result in "wasteful duplication," as the remaining service lives of LG&E's and KU's electric meters were 17.4 years and 15.4 years, respectively. Accounting for \$16.7M and \$36.2M in undepreciated book value.

Document:	Application	1/10/2018	https://e9radar.link/a192f

LG&E and KU Testimony and Exhibits

P. 2 begins description of AMS benefits and other details; p.15 shows CBA summary. P. 37 of pdf, Exhibit JPM-1, includes detailed business case and communications plans

Document: Order		8/30/2018	https://e9radar.link/86a04
PSC Final Order			
Order			
Proceeding:	Year	Туре	url
LG&E 2016 Rate Case	2016	AMI Proposal	http://e9radar.link/9b6l

2016-00371	

Description:

Louisville Gas & Electric filed an application for full deployment of advanced metering systems as part of its 2016 rate case. LG&E proposed to replace 418,000 electric meters at the estimated capital cost of \$119.0M, also requesting that its customers pay for the unrecovered costs of existing meters. In June 2017, the commission issued an order denying the originally proposed rates and approving the stipulations as LG&E removed AMS cost recovery. In April 2017, LG&E and other stakeholders reached the first stipulation agreement, which agreed to remove the AMS CPCN from the request. This stipulation, along with the second stipulation that addressed the pole and structure tariffs, were approved in the June 2017 order.

Document: Application

11/23/2016

https://e9radar.link/twnd

Louisville Gas And Electric Company's Application For Authority To Adjust Electric And Gas Rates And For Certificates Of Public Convenience And Necessity

P. 9 describes AMS deployment

KY

Document: Testimony

11/23/2016 ht

https://e9radar.link/8oz0

LG&E Testimony and Exhibits for: Malloy, Bellar, Conroy, Seelye, Garrett, and Spanos

P. 31 includes AMS Business Case, P. 236 of pdf starts relevant Conroy testimony, p. 273 of pdf details CPCN requests

Utility	y / Holding Company				Analysis
Duke	Energy Kentucky Duke				Detailed
\$B	Class	Year	ben/cost/net	app./deny/set/pend	AMI <u>Meters</u>
\$0.3	Integrated	2016	• • •		59,059

Summary In April 2016, Duke Energy Kentucky proposed AMI through a metering upgrade program for its electric and combination customers, proposing to install electric AMI meters at an estimated cost of \$49M. Per a December 2016 stipulation, Duke committed to allowing its customers to have access to their own usage information through its web portal as part of the AMI project, as well as offering opt-out tariffs. The commission approved the stipulation and proposal in May 2017.

> Notable Resources: Order: https://e9radar.link/c54ad CBA Testimony: https://e9radar.link/33b19

Proceeding:	Year	Туре	url
Duke Kentucky AMI Modernization	2016	AMI Proposal	http://e9radar.link/3hxo
2016-00152			

Description:

In April 2016, Duke Energy Kentucky petitioned for extended AMI deployment, following lessons learned from a 2006 pilot project. Duke requested to install approximately 143,000 electric AMI meters. Duke described issues with its current electromechanical meters. Duke and the Attorney General reached a stipulation agreement in December 2016 which established an amortization period of 15 years, required Duke to track benefits and make adjustments, required the filing of a peak time rebate pilot, and create an opt-out program (for customers who request removal after installation, \$100 setup and \$25 monthly charge). Duke also agreed to deliver annual reports and develop CBAs for future grid investments.

Document:	Testimony
-----------	-----------

4/25/2016

https://e9radar.link/yopy

Exhibit 8

P. 90 of pdf contains business case summary (some details redacted, see p.
89). P. 5-6 describes AMI history and benefits, p. 12-13 lists more benefits, also has DOE and EIE 2014 smart meter reports

Document: Order

5/25/2017

https://e9radar.link/8v3m

PSC Order

Order approving stipulation

KY

Document: Application

4/25/2016 https

https://e9radar.link/jd0k

The Application of Duke Energy Kentucky, Inc., for (1) a Certificate of Public Convenience and Necessity Authorizing the Construction of an Advanced Metering Case No. 2016-00152 Infrastructure; (2) Request for Accounting Treatment; and (3) All Other Necessary Waivers, Approvals, and Relief.

P. 9-10 list number of meters and timeline, estimated costs

Document: Exhibit

4/25/2016

https://e9radar.link/pemn

Exhibit 1

P. 11 and 19 show Itron smart meter models

LA

The commission expressed support for AMI in an April 2007 rulemaking, but determined that deployment of advanced meters and demand response programs should be executed on a voluntary basis unless ordered by the commission. The ruling determined minimum technology requirements, application needs, and biannual reporting requirements.

Utility	y / Holding Company			Analysis
Enter	r gy Louisiana Entergy			Detailed
\$B	Class	Year	ben/cost/net app./deny/set/pend	AMI <u>Meters</u>
\$3.7	Integrated	2016	• • • • •	11,684

Summary Entergy Louisiana filed a petition for a full, three-year deployment of an AMS system and accompanying technology in November 2016. The application was approved in August 2017.

Proceeding:	Year	Туре	url
Entergy AMI Program	2016	AMI Proposal	https://e9radar.link/58fc2
U-34320			

Description:

Entergy Louisiana proposes an AMS system with advanced electric and gas meters, a communications network, and related supporting systems, including MDMS and a new DMS. Using a 15-year useful life, Entergy estimated \$190M in net benefits to its customers through the implementation of an AMS system. In August 2017, the Louisiana commission accepted the stipulation agreement and approved the AMS deployment.

Document:	Testimony (BCA)	11/22/2016	https://e9radar.link/kh9g			
	Direct Testimony of Jay A. Lewis or	Direct Testimony of Jay A. Lewis on behalf of Entergy Louisiana, LLC				
	Lewis testimony contains BCA s quantifying AMS	summary on p. 9,	explains other ways of			
Document:	Order Approving	8/25/2017	https://e9radar.link/mm0y			
	Utility Order for Entergy Louisiana,	LLC, ex parte				
	Confirms acceptance of an unco	ontested stipulati	on			
Document:	Stipulation	7/14/2017	https://e9radar.link/2h5t			
	Report of Proceedings and Submiss Commissioners issued by ALJ Steve	•	n for Consideration by			
	Stipulation begins p. 7, tech qua	alifications on p. 8	3-10			
Document:	Testimony	11/22/2016	https://e9radar.link/iuei			
	Direct Testimony of Dennis P. Daw	rsey on behalf of	Entergy Louisiana, LLC			
	Dawsey testimony describes AN p. 21 lists qualitative benefits	1S benefits, espe	cially for customer service.			

LA

Document: Testimony

11/22/2016

https://e9radar.link/p2r9

Analysis

Direct Testimony of Rodney W. Griffith on behalf of Entergy Louisiana, LLC

Griffith testimony gives more details into AMS deployment

Application of Entergy Louisiana, LLC for Approval to Implement a Permanent Advanced Metering System, Request for Cost Recovery and Related Relief

P. 7 explains technology included in proposal, p. 10 describes benefit categories, CBA summary p. 12

Utility / Holding Company

Enter	gy New Orleans Inc Entergy			Summary
\$B	Class	Year	ben/cost/net app./deny/set/pend	AMI <u>Meters</u>
\$0.6	Integrated	2017		3,986

Summary In 2009, Entergy New Orleans (ENO) was awarded a \$4.8M SGIG to support an AMI pilot which included 4,700 smart meters, smart devices, and a web portal. In May 2017, ENO filed an application with the New Orleans City Council to deploy gas and electric AMI, defer costs, establish regulatory treatment, approve an opt-out program, and develop other project aspects. The project was estimated to cost \$76.6M, executed in three phases from 2018-2020. In January 2018, ENO and council advisors filed a stipulated settlement and term sheet, which was approved in February 2018.

Notable Resources: Testimony: Testimony: Docket Summary: SGIG Report:

Proceeding:	Year	Туре	url
Entergy AMI Program	2016	AMI Proposal	https://e9radar.link/58fc2
U-34320			

Description:

Entergy Louisiana proposes an AMS system with advanced electric and gas meters, a communications network, and related supporting systems, including MDMS and a new DMS. Using a 15-year useful life, Entergy estimated \$190M in net benefits to its customers through the implementation of an AMS system. In August 2017, the Louisiana commission accepted the stipulation agreement and approved the AMS deployment.

Document:	Testimon	y (BCA)
-----------	----------	---------

11/22/2016 https://

https://e9radar.link/kh9g

Direct Testimony of Jay A. Lewis on behalf of Entergy Louisiana, LLC

Lewis testimony contains BCA summary on p. 9, explains other ways of quantifying AMS

Document: Order Approving 8/25/2

8/25/2017 https://e9radar.link/mm0y

Utility Order for Entergy Louisiana, LLC, ex parte

Confirms acceptance of an uncontested stipulation

1.57

LA

Document: Stipulation

7/14/2017

https://e9radar.link/2h5t

Report of Proceedings and Submission of Stipulation for Consideration by Commissioners issued by ALJ Steve Kabel.

Stipulation begins p. 7, tech qualifications on p. 8-10

Document: Testimony

11/22/2016 https://e9radar.link/iuei

Direct Testimony of Dennis P. Dawsey on behalf of Entergy Louisiana, LLC

Dawsey testimony describes AMS benefits, especially for customer service. p. 21 lists qualitative benefits

Document: Testimony 11/22/2016 https://e9radar.link/p2r9

Direct Testimony of Rodney W. Griffith on behalf of Entergy Louisiana, LLC

Griffith testimony gives more details into AMS deployment

Document: Application 11/22/2016 http://e9radar.link/yse4

Application of Entergy Louisiana, LLC for Approval to Implement a Permanent Advanced Metering System, Request for Cost Recovery and Related Relief

P. 7 explains technology included in proposal, p. 10 describes benefit categories, CBA summary p. 12

MA

The Massachusetts Department of Public Utilities (DPU) opened an investigative case on smart grid development in 2012. Through this case, the DPU ordered Massachusetts' IOUs to file grid modernization plans and budgets no later than August 2015. Analysis of the plans and stakeholder meetings continued for more than two years. In May 2018, DPU rejected the AMI portion of three mandated-grid modernization proposals, citing "weaknesses in the business case for advanced metering functionality, issues with customer data, billing limitations, and uncertainty of customer participation." The DPU refined its statewide grid modernization objectives to place additional focus on distributed energy resources and a three-year evaluation of AMI projects. DPU noted that it does not want to abandon AMI initiatives, and that current AMR technology provides adequate benefits. DPU encouraged the utilities to re-submit proposals when the business case was stronger.

Notable Resources: Utility Dive: http://bit.ly/2Kkc91j Utility Dive: http://bit.ly/2KikH8R

Utility / Holding Company Analysis NSTAR Electric Company Eversource Detailed \$B Class Year ben/cost/net app./deny/set/pend AMI Meters \$2.9 Restructured 2015 I I I

Summary In August 2015 Western Massachusetts Electric and NSTAR Electric Co. (Eversource) proposed an opt-in AMI program bundled with major technology upgrades and activation of TVR pricing. The model assumed a 5% opt-in participation rate. Grid-facing investments were approved in the May 2018 order, but the opt-in AMI program was rejected. The Eversource grid modernization plan was criticized by stakeholders and the DPU for rolling \$400M of its grid improvements into its rate case. Additionally, the commission cited concerns citing concerns with the legacy AMR system, billing system capabilities, data-sharing plans, and ability to realize dynamic rate benefits.

Proceeding:	Year	Туре	url
Eversource Grid Modernization Plan	2015	AMI Proposal	https://e9radar.link/caf03
15-122			

Description:

In August 2015, Eversource proposed its Grid Modernization Plan. The plan included an optin AMI program for customers who want time-varying rates, which it estimated might include 5% of the customers. This opt-in program was denied in May 2018 along with the denial of Unitil and National Grid's AMI plans. Grid-facing portions of the plan were approved.

Document: Proposal

8/19/2015

https://e9radar.link/v7e

Petition for Approval of a Grid Modernization Plan

P. 117-123 of app describes business case; p. 122 summarizes CBA. P. 85 details opt-in costs, p. 87 explains costs of full rollout and why it is not feasible. P. 95 elaborates on rejection of full deployment. P. 19 details project costs and is followed by specific technology project descriptions. P. 98 explains communications specs. P. 114 explains stakeholder engagement. Full Navigant CBA report in Appendix 7, analysis results on p. 229 of pdf.

MA

Document: Order

5/10/2018

https://e9radar.link/vhq

Order. By Chairman O'Connor, Commissioners Hayden and Fraser

DPU rejected the customer-facing (AMI) portions of the companies' investments but approved the grid-facing portions (voltage reduction, distribution automation).

Utility	/ Holding Company			Analysis
Mass	achusetts Electric National Grid			Detailed
\$B	Class	Year	ben/cost/net app./deny/set/pend	AMI <u>Meters</u>
\$2.3	Restructured	2015	• • •	15,467

Summary In compliance with Section 85 of the Green Communities Act, Massachusetts Electric (dba National Grid) filed for a smart grid pilot program in December 2011 which contained smart meters. In August 2015, National Grid filed their Grid Modernization Plan (GMP), which included investments in AMI, SCADA, advanced distribution automation, and voltage management. In May 2018, the DPU issued an order denying the AMI portion of National Grid, Unitil, and Eversource's plans, though grid-facing improvements were approved. DPU cited concerns with unrealistic benefit predictions, but expressed openness to AMI with further study. Other stakeholders noted that Massachusetts EDCs already have automated meter reading devices, which eliminated meter-reading benefits (typically a large portion of AMI benefits), in addition to concerns about TVR benefits and billing capabilities.

Proceeding:	Year	Туре	url
National Grid Grid Modernization Plan <i>15-120</i>	2015	AMI Proposal	https://e9radar.link/9f3af

Description:

In August 2015, National Grid (NG) filed their Grid Modernization Plan, which includes investments in AMI (1.3M customers), communications, distribution control systems and SCADA, advanced distribution automation, voltage management, feeder monitors, and other associated infrastructure (e.g. load control switches, smart thermostats, etc.). NG proposed four scenarios for their grid modernization, with costs ranging from \$74M to \$369M. The NG application and methodology was very detailed. In May 2018, the DPU issued an order denying the AMI portion of NG, Unitil, and Eversource's plans, though grid-facing improvements were approved.

Document: Order

5/10/2018

https://e9radar.link/h73

Order. By Chairman O'Connor, Commissioners Hayden and Fraser

Denies AMI deployment but approves grid-facing investments for 3 MA utilities; refines MA grid law; NG case summarized p. 14; discussion of NG's case as a foundational case p. 50, arguing AMR already provides benefits

Document: Application

8/19/2015

https://e9radar.link/vkm

Grid Modernization Plan

Initial application with business case; p. 11 and 12 cost and benefits, p. 114 summary, AMI benefits p. 40-43, short term benefits p.99-113, CBA methodology p. 107

Document:	Report	5/1/2019	https://e9radar.link/jss
	Grid Modernization Plan Annual Re	port 2018	
	2018 Report on Grid Modernizat	ion implementation	
Document:	Business Case (2 of 4)	8/19/2015	https://e9radar.link/3kh
	Business Case Summary Template	(for AMI-focused pla	an)
	Cost/benefit calculations in Bus AMI-focused deployment plan	iness Case Template	e, in Excel format, for the
Document:	Business Case (1 of 4)	8/19/2015	https://e9radar.link/j3k
	Business Case Summary Template	(for Balanced plan)	
	Cost/bonofit calculations in Rus	inoss Caso Tomplat	n in Excel format for the

Cost/benefit calculations in Business Case Template, in Excel format, for the Balanced deployment plan

Utility / Holding Company

Analysis

Western Massachusetts Electric Eversource					
\$B	Class	Year	ben/cost/net	app./deny/set/pend	AMI _ <u>Meters</u>
	Restructured	2015			

Summary See NSTAR Electric company for details.

Proceeding:	Year	Туре	url
Eversource Grid Modernization Plan <i>15-122</i>	2015	AMI Proposal	https://e9radar.link/caf03

Description:

In August 2015, Eversource proposed its Grid Modernization Plan. The plan included an optin AMI program for customers who want time-varying rates, which it estimated might include 5% of the customers. This opt-in program was denied in May 2018 along with the denial of Unitil and National Grid's AMI plans. Grid-facing portions of the plan were approved.

Document: Proposal

8/19/2015

https://e9radar.link/v7e

Petition for Approval of a Grid Modernization Plan

P. 117-123 of app describes business case; p. 122 summarizes CBA. P. 85 details opt-in costs, p. 87 explains costs of full rollout and why it is not feasible. P. 95 elaborates on rejection of full deployment. P. 19 details project costs and is followed by specific technology project descriptions. P. 98 explains communications specs. P. 114 explains stakeholder engagement. Full Navigant CBA report in Appendix 7, analysis results on p. 229 of pdf.

Document: Order

5/10/2018 https://e9radar.link/vhq

Order. By Chairman O'Connor, Commissioners Hayden and Fraser

DPU rejected the customer-facing (AMI) portions of the companies' investments but approved the grid-facing portions (voltage reduction, distribution automation).

MA

MD

In 2008, Maryland passed the EmPOWER Maryland Energy Efficiency Act, which set a target reduction of 15% in per capita energy consumption and demand by 2015 and provided \$290M to efficiency and conservation projects over the 2009-2015 period. In 2015, this initiative was renewed to 25% reduction by 2020. This policy provided incentive to utilities to manage demand through AMI. Though there are no other AMI-specific requirements, a September 2007 order in an investigative case established minimum requirements for any proposal to implement an AMI system, including the utilization of four cost-effective methodologies. The Maryland PSC requested customer engagement and communications plans, incorporation of in-home devices into costs, further analysis of rate cases in all AMI proposals. The PSC also approved mandatory opt-out policies in 2013, setting a standard of a \$77 one-time fee and \$11-17 monthly fee, depending on the utility. In September 2016, the PSC initiated a public conference to review distribution system planning, including AMI, rate design, renewable energy, DER, and other topics.

Notable Resources:

State AMI Website: https://e9radar.link/qx3v EmPOWER Initiative: https://e9radar.link/pjkz

Utility	/ Holding Company				Analysis
Baltin	nore Gas & Electric Exelon				Summary
\$B	Class	Year	ben/cost/net	app./deny/set/pend	AMI <u>Meters</u>
\$2.1	Restructured	2009	• •		1,272,169

Summary In January 2007, Baltimore Gas & Electric (BG&E) filed their Smart Energy Savers Program (SESP), which included AMI and smart energy pricing pilots. In July 2009, BG&E filed an application to deploy AMI and other smart gird initiatives as a follow-up to the SESP. As the case was in process, BG&E received a \$200M grant from the DOE for the Smart Grid Initiative. In June 2010, the commission rejected BGE's proposal and outlined four conditions for a revised proposal, noting concerns with smart grid technology, calculated benefits and missing costs. BG&E's application for rehearing the following month modified cost recovery, additional costs, projected benefits, meter lifetime, and more. The case was approved in August 2010.

Proceeding:	Year	Туре	url
BG&E Smart Grid Initiative and Cost Recovery <i>9208</i>	2009	AMI Proposal	http://e9radar.link/2rw6

Description:

This case follows up on BGE's initial Smart Energy Savers Program, started in January 2007, which included two AMI pilots. In July 2009, BGE filed a proposal in this docket for AMI deployment and Smart Energy Pricing (SEP). BGE also received a \$200M SGIG in 2009. In August 2010, BGE filed a revised application in response to commission requests, which included a customer communication plan. After getting the project approved, BGE filed a metrics reporting plan, which required quarterly updates to be filed in this proceeding. Opt-out procedures were also filed in this case following project approval.

Document: Testimony

7/19/2010 https://e9radar.link/eund

Baltimore Gas and Electric Company - Testimony of Mark D. Case in Support of Application for Rehearing. Case No. 9208. (ML 124245)

Testimony of Mark Case summarizes application and business case changes, including adjustment of benefits, TOU rates, etc. P. 28 shows update BCA summary table, p. 22-23 explains customer benefits, p. 15 begins to discuss technology

Document: Application (Initial) 7/13/2009 https://e9radar.link/3a5s

Baltimore Gas and Electric Company - an Application for Authorization to Deploy a Smart Grid Initiative and to Establish a Surcharge Mechanism for the Recovery of Costs as well as the testimonies of Company Witnesses Mark D. Case, Michael B. Butts, David M. Vahos, Jason M.B. Manuel and the testimony of Dr. Ahmad Faruqui of the Brattle Group.

Testimony of David Vahos, p. 103 of pdf, describes the business case and benefits; p. 109 shows a summary table of benefits/costs. P. 134 of pdf (Exhibit DMV-1) contains "The Smart Grid Initiative Business Case" and associated costs, benefits, deployment time, etc. Benefits described on p. 141 of pdf.

Document:	Dynamic Pricing	3/15/2012	https://e9radar.link/xbdc				
	Dynamic Pricing Working Group Report						
	Working Group report file analyses	s on dynamic pricing;	useful for cost recovery				
Document:	Order	8/13/2010	https://e9radar.link/art				
	The Commission- Order No. 8	33531 (ML 124808)					
	Approving BGE AMI. P. 8	details cost recovery i	mechanism				
Document:	Application (Revised)	7/12/2010	https://e9radar.link/rjo5				
	Baltimore Gas and Electric Co 9208. (ML 124140)	ompany - its Applicati	on for Rehearing. Case No.				
	P. 2 discusses criticism of	the business case					
Document:	Order	6/22/2010	https://e9radar.link/sq2q				
	The Commission- Order No. 8	33410 (ML 123835)					
	Initially denving BGE prop	osal					

Utility	y / Holding Company				Analysis
Poto	mac Electric Power Exelon				Summary
\$B	Class	Year	ben/cost/net	app./deny/set/pend	AMI <u>Meters</u>
\$1.3	Restructured	2007	• •		555,443

Summary Potomac Electric Power Co. (Pepco) filed its AMI plan jointly with Delmarva in Maryland, together as Pepco Holdings Inc. (PHI) companies. Pepco's 2007 Blueprint for the Future plan proposed a demand response, advanced metering and energy efficiency plan, though this case did not include an AMI timeline or business case. Pepco requested an expedited ruling to aid its application for the DOE Smart Grid Investment Grant program. DOE later awarded Pepco \$104.8M, \$68.3M of which was allocated to AMI. A subsequent case was opened to consider establishment of a regulatory asset, which was initially rejected. The commission approved the AMI deployment and future cost recovery, pending a re-filing of the business case with a ten-year post-deployment life.

Proceeding:	Year	Туре	url
Pepco 2017 Rate Case	2017	Cost Recovery	https://goo.gl/jzZ1MK
9443			

Description:

In Pepco's 2017 rate case, Pepco requests an increase of \$68.6M in its distribution rates. Pepco cites major distribution infrastructure upgrades as the primary driver of this rate case. Within this rate increase, it allocates \$3.3M to deferred AMI costs not recovered in the last base rate case.

Document: Application

3/24/2017

https://e9radar.link/77hk

Potomac Electric Power Company - an Application for Adjustments to its Retail Rates for the Distribution of Electric Energy and supporting testimony and schedules. Case No. 9443. (ML 214171)

P. 30 of Vol. I discusses the AMI program

Proceeding:	Year	Туре	url
Pepco 2016 Rate Case	2016	Cost Recovery	http://e9radar.link/2a2b
9418			

Description:

In April 2016, Potomac Electric Power Company (Pepco) filed for a \$126M general rate increase (\$15.80 per month for the average residential customer) and a 10.6% return on equity (ROE). A key part of the rate request was the recovery of their AMI deployment, which was deferred until they could demonstrate that AMI was cost-effective.

Document: Decision

11/15/2016

https://e9radar.link/4c18f

Order No. 87884 Case No. 9418.

P. 11 describes AMI proposal and other involved cases, business case listed on p. 16

Document: Application 4/19/2016

https://e9radar.link/c7au

2016 Pepco MD Rate Case Application Direct Testimony and Exhibits Vol I of II

Witness McGowen provides insight into AMI plan/costs, esp. on p. 16 of pdf, Witness Lefkowitz provides cost effectiveness starting on p. 76 of pdf

MD

Proceeding:	Year	Туре	url
Pepco & Delmarva AMI Deployment <i>9207</i>	2009	AMI Proposal	http://e9radar.link/fzsb

This case was opened to request a regulatory asset for Pepco and Delmarva (together filing as Pepco Holdings Inc. or PHI)'s Blueprints for the Future. PHI requested regulatory assets as a prerequisite to their application for the DOE Smart Grid Investment Grant program. The Commission asked PHI to file a more comprehensive, detailed description of its AMI system in June 2009, and companies filed more-detailed plans. In August 2009, the Commission denied PHI's request. In September 2010, the Commission approved the companies' joint proposal to deploy AMI, establish regulatory assets, and develop dynamic pricing tariffs in principle. Delmarva's deployment, which had a lower cost-benefit ratio, was deferred while Pepco's was approved. This order also required the submission of an updated business case with fifteen-year and Commission-ordered ten year postdeployment project lives. Delmarva's case was conditionally approved in May 2012.

Document: Order (Delmarva)

5/8/2012

https://e9radar.link/gigw

The Commission- Order No. 84890 (ML 139145)

Approves Delmarva AMI, regulatory asset, development of critical peak rebate pricing. P. 18-20 summarizes Order, p. 7-10 describe the amended business case

Document: Order (Delmarva) 5/8/2012 https://e9radar.link/gigw

The Commission- Order No. 84890 (ML 139145)

Approves Delmarva AMI, regulatory asset, development of critical peak rebate pricing. P. 18-20 summarizes Order, p. 7-10 describe the amended business case

Document: Business Case (Del) 12/14/2010

https://e9radar.link/6xnk

Delmarva Power & Light Company - Advanced Metering Infrastructure Business Case and Associated Benefits to Costs Analysis for Maryland in Compliance with Order No. 83571. Case No. 9207 (ML 127365)

Updated business case as required by Commission Order No. 83571. P. 1-2 describes updates as ordered by the Commission, p. 3 provides updated business case

Document: Business Case (Del)

12/14/2010 http

https://e9radar.link/6xnk

Delmarva Power & Light Company - Advanced Metering Infrastructure Business Case and Associated Benefits to Costs Analysis for Maryland in Compliance with Order No. 83571. Case No. 9207 (ML 127365)

Updated business case as required by Commission Order No. 83571. P. 1-2 describes updates as ordered by the Commission, p. 3 provides updated business case

Document: Business Case (Pepco)

12/13/2010

https://e9radar.link/to1g

Potomac Electric Power Company - its Advanced Metering Infrastructure Business Case and Associated Benefits to Costs Analysis for Maryland in compliance with Commission Order No. 83571. Case No. 9207. (ML 127336)

Updated business case in response to Commission order 83571. P. 3 shows updated costs and benefits, including post-project costs and Smart Grid Investment Grant.

Document: Business Case (Pepco) 12/13/2010 https://e9radar.link/to1g

Potomac Electric Power Company - its Advanced Metering Infrastructure Business Case and Associated Benefits to Costs Analysis for Maryland in compliance with Commission Order No. 83571. Case No. 9207. (ML 127336)

Updated business case in response to Commission order 83571. P. 3 shows updated costs and benefits, including post-project costs and Smart Grid Investment Grant.

Document: Presentation 6/30/2009 https://e9radar.link/yuvh

Potomac Electric Power Company and Delmarva Power & Light Company - its Proprietary and Non-Proprietary versions of its supplemental information on the Deployment of AMI. Case No. 9207. (ML 117523)

Updated summary presentation of AMI benefits and costs, p. 14 (Delmarva) and 15 (Pepco), p. 30 describes technology

Document: Presentation

6/30/2009 https://e9radar.link/vuvh

Potomac Electric Power Company and Delmarva Power & Light Company - its Proprietary and Non-Proprietary versions of its supplemental information on the Deployment of AMI. Case No. 9207. (ML 117523)

Updated summary presentation of AMI benefits and costs, p. 14 (Delmarva) and 15 (Pepco), p. 30 describes technology

Document: Application Part II 3/26/2009 https://e9radar.link/b87q

Part II Pepco Business Case in Support of Blueprint

Pepco's initial AMI Business case lists energy delivery benefits on p. 11, customer savings from reduction benefits on p. 11, additional benefits on p. 22, costs to deploy on p. 25, and business case summaries from other utilities on p. 32. NPV tables shown on p. 64-69, though they are difficult to read.

Document: Application Part III 3/26/2009 https://e9radar.link/c8ya

Part III Delmarva Business Case in Support of Blueprint for the Future Application

Delmarva's initial AMI business case features the original business case on p. 10, p. 6 lists initial benefit categories, p. 12-17 details benefits, p. 24 describes 'additional' [qualitative] benefits, p. 27 explains costs

Document: Application Part II

3/26/2009

https://e9radar.link/b87q

Part II Pepco Business Case in Support of Blueprint

Pepco's initial AMI Business case lists energy delivery benefits on p. 11, customer savings from reduction benefits on p. 11, additional benefits on p. 22, costs to deploy on p. 25, and business case summaries from other utilities on p. 32. NPV tables shown on p. 64-69, though they are difficult to read.

Document: Application Part III 3/26/2009 https://e9radar.link/c8ya

Part III Delmarva Business Case in Support of Blueprint for the Future Application

Delmarva's initial AMI business case features the original business case on p. 10, p. 6 lists initial benefit categories, p. 12-17 details benefits, p. 24 describes 'additional' [qualitative] benefits, p. 27 explains costs

Document: AMI Order 9/2/2010 https://e9radar.link/qkh0

The Commission - Order No. 83571 (ML 125236)

This order approves, in principle, AMI deployment but defers approval of Delmarva case. Shows the best summary of the line-item BCAs, p. 25 and 31, and the Commission Staff's own calculation of BCA ratio. P. 56 summarizes Order.

Document: AMI Order	9/2/2010	https://e9radar.link/qkh0
---------------------	----------	---------------------------

The Commission - Order No. 83571 (ML 125236)

This order approves, in principle, AMI deployment but defers approval of Delmarva case. Shows the best summary of the line-item BCAs, p. 25 and 31, and the Commission Staff's own calculation of BCA ratio. P. 56 summarizes Order.

Document: Order (denial)	8/5/2009	https://e9radar.link/lz69
--------------------------	----------	---------------------------

The Commission- Order No. 82824 (ML 118190)

Order denying the establishment of a regulatory asset

Document: Order (denial)	8/5/2009	https://e9radar.link/lz69
--------------------------	----------	---------------------------

The Commission- Order No. 82824 (ML 118190)

Order denying the establishment of a regulatory asset

Document: Application Part I 3/26/2009 https://e9radar.link/quyq

Part I Pepco Business Case in Support of Blueprint

This section of the application explains the procedural history of the AMI proposal so far, esp. with regards to Case No. 9111

Document:	Application Part I	3/26/2009	https://e9radar.link/quyq
-----------	--------------------	-----------	---------------------------

Part I Pepco Business Case in Support of Blueprint

This section of the application explains the procedural history of the AMI proposal so far, esp. with regards to Case No. 9111

1.67

MD



-	/ Holding Com	pany FirstEnergy				Summar
		Jany Firstenergy				AMI
\$B 	Class		Year	ben/cost/net	app./deny/set/pend	Meters
\$0.5	Restructured					
Sumn	Ownership F		n for custo	mers which have a	l a proposal for a Mete a demand greater thar	
	Proceeding:	:	Year	Туре		url
	Potomac 20 <i>9490</i>	18 Rate Case	2018	Cost Recovery	https://e9rada	ar.link/uroi
	Description:					
	Rider which	ate case requested \$	619.2M for v o purchase	various programs, Advanced Meteri	first base rate increas including a Meter Ow ng from the company	nership
	Rider which meter vend	ate case requested \$ n allows customers to lor. The opt-in progra	619.2M for v o purchase	various programs, Advanced Meteri proved.	including a Meter Ow ng from the company	nership or the
	Rider which meter vend	ate case requested \$ n allows customers to	519.2M for v o purchase am was ap	various programs, e Advanced Meteri proved. 8/24/2019	including a Meter Ow	nership or the
	Rider which meter vend	ate case requested \$ n allows customers to lor. The opt-in progra Application Part I Direct Testimony a	519.2M for v o purchase am was ap nd Exhibits	various programs, e Advanced Meteri proved. 8/24/2019 s, Volume I	including a Meter Ow ng from the company	nership or the ar.link/3yz
	Rider which meter vend Document:	ate case requested \$ n allows customers to lor. The opt-in progra Application Part I Direct Testimony a	519.2M for v o purchase am was ap nd Exhibits	various programs, e Advanced Meteri proved. 8/24/2019 s, Volume I	including a Meter Owing from the company https://e9rad	nership or the ar.link/3yz r rates
	Rider which meter vend Document:	ate case requested \$ n allows customers to lor. The opt-in progra Application Part I Direct Testimony an Generally explai	519.2M for No o purchase am was ap nd Exhibits ins rate cas	various programs, Advanced Meteri proved. 8/24/2019 s, Volume I se, p. 269 details c 8/24/2018	including a Meter Own ng from the company https://e9rad opt-in advanced meter	nership or the ar.link/3yz r rates
	Rider which meter vend Document:	ate case requested \$ n allows customers to lor. The opt-in progra Application Part I Direct Testimony an Generally explai Application Part II Direct Testimony an	519.2M for v o purchase am was ap nd Exhibits ins rate cas nd Exhibits	various programs, Advanced Meteri proved. 8/24/2019 s, Volume I se, p. 269 details c 8/24/2018	including a Meter Own ng from the company https://e9rad opt-in advanced meter https://e9rac	nership or the ar.link/3yz r rates
Jtility	Rider which meter vend Document:	ate case requested \$ a allows customers to for. The opt-in progra Application Part I Direct Testimony at Generally explai Application Part II Direct Testimony at Contains a seco	519.2M for v o purchase am was ap nd Exhibits ins rate cas nd Exhibits	various programs, Advanced Meteri proved. 8/24/2019 s, Volume I se, p. 269 details c 8/24/2018 s, Volume I	including a Meter Own ng from the company https://e9rad opt-in advanced meter https://e9rac	nership or the ar.link/3yz r rates dar.link/fxs
-	Rider which meter vend Document: Document:	ate case requested \$ n allows customers to lor. The opt-in progra Application Part I Direct Testimony at Generally explai Application Part II Direct Testimony at Contains a seco	519.2M for v o purchase am was ap nd Exhibits ins rate cas nd Exhibits	various programs, Advanced Meteri proved. 8/24/2019 s, Volume I se, p. 269 details c 8/24/2018 s, Volume I	including a Meter Own ng from the company https://e9rad opt-in advanced meter https://e9rac	nership or the ar.link/3yz r rates dar.link/fxs Analys Summa
-	Rider which meter vend Document: Document: / Holding Com	ate case requested \$ n allows customers to lor. The opt-in progra Application Part I Direct Testimony at Generally explai Application Part II Direct Testimony at Contains a seco	519.2M for v o purchase am was ap nd Exhibits ins rate cas nd Exhibits	various programs, e Advanced Meteri proved. 8/24/2019 s, Volume I se, p. 269 details c 8/24/2018 s, Volume I estimony, additior	including a Meter Own ng from the company https://e9rad opt-in advanced meter https://e9rac	nership or the ar.link/3yz r rates dar.link/fxs Analys

Summary Delmarva Power filed its AMI requests alongside Pepco, another Pepco Holdings Inc. (PHI) company. Delmarva's 2007 Blueprint for the Future plan proposed a demand response, advanced metering and energy efficiency plan, though this case did not include an AMI timeline or business case. In 2009, the PHI companies filed separate AMI proposals and business plans in a joint case. The commission's initial review of the Delmarva BCA determined that, without the federal grant Pepco received, operational savings did not offset the costs of deploying AMI. The commission also criticizes the lack of a customer education and communications program, and required an updated business case with a ten-year project life. In order to balance Delmarva's proposal and concerns of the low costbenefit ratio, Delmarva was permitted to recover start-up costs, but that all other recovery must be presented in a rate case after demonstration of AMI cost-effectiveness.

Proceeding:	Year	Туре	url
Pepco & Delmarva AMI Deployment <i>9207</i>	2009	AMI Proposal	http://e9radar.link/fzsb

This case was opened to request a regulatory asset for Pepco and Delmarva (together filing as Pepco Holdings Inc. or PHI)'s Blueprints for the Future. PHI requested regulatory assets as a prerequisite to their application for the DOE Smart Grid Investment Grant program. The Commission asked PHI to file a more comprehensive, detailed description of its AMI system in June 2009, and companies filed more-detailed plans. In August 2009, the Commission denied PHI's request. In September 2010, the Commission approved the companies' joint proposal to deploy AMI, establish regulatory assets, and develop dynamic pricing tariffs in principle. Delmarva's deployment, which had a lower cost-benefit ratio, was deferred while Pepco's was approved. This order also required the submission of an updated business case with fifteen-year and Commission-ordered ten year post-deployment project lives. Delmarva's case was conditionally approved in May 2012.

Document: Order (Delmarva)

5/8/2012

https://e9radar.link/gigw

The Commission- Order No. 84890 (ML 139145)

Approves Delmarva AMI, regulatory asset, development of critical peak rebate pricing. P. 18-20 summarizes Order, p. 7-10 describe the amended business case

Document: Business Case (Del) 12/14/2010 https://e9radar.link/6xnk

Delmarva Power & Light Company - Advanced Metering Infrastructure Business Case and Associated Benefits to Costs Analysis for Maryland in Compliance with Order No. 83571. Case No. 9207 (ML 127365)

Updated business case as required by Commission Order No. 83571. P. 1-2 describes updates as ordered by the Commission, p. 3 provides updated business case

Document: Business Case (Pepco) 12/13/2010 https://e9radar.link/to1g

Potomac Electric Power Company - its Advanced Metering Infrastructure Business Case and Associated Benefits to Costs Analysis for Maryland in compliance with Commission Order No. 83571. Case No. 9207. (ML 127336)

Updated business case in response to Commission order 83571. P. 3 shows updated costs and benefits, including post-project costs and Smart Grid Investment Grant.

Document: Presentation

6/30/2009

https://e9radar.link/yuvh

Potomac Electric Power Company and Delmarva Power & Light Company - its Proprietary and Non-Proprietary versions of its supplemental information on the Deployment of AMI. Case No. 9207. (ML 117523)

Updated summary presentation of AMI benefits and costs, p. 14 (Delmarva) and 15 (Pepco), p. 30 describes technology

MD

Document: Application Part II

3/26/2009

https://e9radar.link/b87q

Part II Pepco Business Case in Support of Blueprint

Pepco's initial AMI Business case lists energy delivery benefits on p. 11, customer savings from reduction benefits on p. 11, additional benefits on p. 22, costs to deploy on p. 25, and business case summaries from other utilities on p. 32. NPV tables shown on p. 64-69, though they are difficult to read.

Document:Application Part III3/26/2009https://e9radar.link/c8ya

Part III Delmarva Business Case in Support of Blueprint for the Future Application

Delmarva's initial AMI business case features the original business case on p. 10, p. 6 lists initial benefit categories, p. 12-17 details benefits, p. 24 describes 'additional' [qualitative] benefits, p. 27 explains costs

Document: AMI Order 9/2/2010 https://e9radar.link/qkh0

The Commission - Order No. 83571 (ML 125236)

This order approves, in principle, AMI deployment but defers approval of Delmarva case. Shows the best summary of the line-item BCAs, p. 25 and 31, and the Commission Staff's own calculation of BCA ratio. P. 56 summarizes Order.

Document: Order (denial)	8/5/2009	https://e9radar.link/lz69
--------------------------	----------	---------------------------

The Commission- Order No. 82824 (ML 118190)

Order denying the establishment of a regulatory asset

Document: Application Part I

3/26/2009 https:/

https://e9radar.link/quyq

Part I Pepco Business Case in Support of Blueprint

This section of the application explains the procedural history of the AMI proposal so far, esp. with regards to Case No. 9111

ME

Maine's 2010 Smart Grid Policy Act declared that the state government is responsible for the development, implementation, availability and use of smart grid functions, including electronic metering. The act also directed the Maine PUC to open a proceeding to determine if Maine should have more smart grid coordinators. This case examined eligibility, functions, exemptions, data access/collection, and the relationship of a smart grid coordinator to transmission and distribution utilities. Maine legislators addressed cybersecurity concerns through Legislative Decision 756 in 2011, which required the commission to address regulatory gaps between federal and state smart meter laws. In January 2012, the commission issued a report which recommended clearer utility proposals for the management of customer information through dynamic pricing programs. The independent organization Efficiency Maine was given statutory authority to use meter data for energy efficiency program analysis. Additionally, the commission mandated through a Central Maine Power Co. case that utilities provide opt-out options for customers.

Notable Resources:

Cybersecurity: https://e9radar.link/k7ix State Brief: https://e9radar.link/spv9 Commission Report: https://e9radar.link/c73y ME Energy Assurance Plan: https://e9radar.link/d6ko

 Central Maine Power Co Iberdrola
 Summary

 \$B
 Class
 Year
 ben/cost/net
 app./deny/set/pend
 AMI Meters

 \$0.9
 Restructured
 2007
 Image: Class
 627,734

Summary In April 2007, Central Maine Power proposed a \$190M smart meter deployment project within its alternative rate plan revision case. The PUC issued a conditional order in July 2009 which approved AMI installation, contingent on recipient of a DOE grant. After the grant was finalized, CMP's business case was reconsidered, and in February 2010 the PUC approved deployment. Two cases were opened to house and address several smart meter complaints against CMP. In December 2014, the commission determined that smart meters are safe and consistent with federal and state policies. After several appeals, the Maine Supreme Court affirmed this decision. CMP completed its installment of 632,000 meters in 2012.

Notable Resources: Audit Article: https://e9radar.link/swlx AMI Report: https://e9radar.link/6qxw

Proceeding:	Year	Туре	url
CMP AMI Opt-Out Update	2019	Opt-out	https://e9radar.link/32ffb
2019-00044			

Description:

This docket was opened for CMP to negotiate AMI opt-out options for interested customers. The revision will allow CMP to install a solid state meter rather than an electromechanical meter, ranging from \$20-\$40 for the initial meter charge.

Document: Revision

2/28/2019

https://e9radar.link/bz41

CMP T&C Section 12 Filing

ME

Analysis

Proceeding:	Year Type	url

CMP Alternative Rate Plan Revision 2007 AMI Proposal 2007-00215

Description:

In this case, Central Maine Power petitioned to update its alternative rate plan, which was set to expire in December 2007. Its modifications included transmission and distribution upgrades and adjustments, which included a proposal for AMI deployment.

Document:	Order (2nd Approval)	2/25/2010	https://e9radar.link/qd3e
-----------	----------------------	-----------	---------------------------

Order Approving Installation of AMI Technology

Contains a summary of overall case, costs, and general benefits

Document: Presentation on AMI 5/23/2007 https://e9radar.link/ztd4

Powerpoint Presentation on AMI; Business Name: Central Maine Power

Powerpoint presentation to the MPUC to explain AMI. High-level benefits on p. 3 and 28 $\,$

MI

The Michigan Public Service commission formed a Smart Grid Collaborative in 2007 to consider standards for smart grid development, including AMI, dynamic pricing, and distribution automation pilot projects. In 2012, the MPSC opened up a docket to consider public and local government concerns about smart meters. The filing required the utilities to submit AMI plans with accompanying business cases, and a September 2012 order required opt-out policies and deferment of cybersecurity/data plans to general rate cases. In 2018, the MPSC required the state's two largest utilities, Consumers Energy and DTE Electric company, to file five-year distribution plans which address grid modernization, including solar, storage, and EV integration. The MPSC followed review of these plans with a report which outlines distribution grid issues and six objectives, including utilization of Green Button Connect standards for AMI.

Notable Resources:

2018 Report and Recommendations: https://e9radar.link/wxga State Brief: https://e9radar.link/t0ja

Utility / Holding Company

Analysis

DTE E	lectric Company DTE				Detailed
\$B	Class	Year	ben/cost/net	app./deny/set/pend	AMI _ <u>Meters</u>
\$5.1	Integrated	2012	• •		?

Summary Following a 2008 AMI pilot project, in 2010, Detroit Edison Electric Co (DTE) was awarded \$84M in SGIG funds (\$168M total project value) to deploy a network of 660,000 smart meters. DTE continued to expand its pilot program in its 2010 rate case, which approved AMI spending and requested a business case in future proceedings. In April 2012, the Court of Appeals ruled in favor of parties that filed appeals against the final order, ruling that inadequate AMI benefit evidence was presented. The commission reopened the case in September 2012, and after presentation of additional evidence, cost recovery for the pilot program was awarded in October 2013. DTE thereafter pursued AMI gradually; by late 2015, DTE had installed over 2.2M electric meters (approximately 50% of its territory), and in its 2016 rate case requested the final replacement of 938,000 meters over two years. The rate case was approved in December 2015. DTE filed an additional request in February 2016 to upgrade technology prior to AMI deployment, and in its 2019 rate case requested a provision to upgrade AMI communications from 3G to 4G.

Notable Resources: EEI: https://e9radar.link/j6z \$83.8M grant: https://e9radar.link/5hv

Proceeding:	Year	Туре	url
DTE 2019 Rate Case	2019	Tech Upgrades	https://e9radar.link/zz06
U-20561			

Description:

In June 2019, DTE filed for a rate increase of \$351M for a variety of programs, including ADMS deployment. Included in the rate case is a brief background on AMI deployment and benefits, which was mostly complete in early 2019. The rate case also includes a provision to upgrade AMI communications from 3G to 4G (for a cost of \$30M), an AMI Industrial 4G communication upgrade, and AMI leveraged tools (PI, Analytics). As of April 2019, the company had installed over 2.6M electric meters, noting they were nearly 100% complete with AMI installation.

Document: Testimo	ny	7/8/2019	https://e9radar.link/347
Testimo	ny		
	nson testimony, p. 707 of pdf provides details		plans, costs, and benefits, p. ent

Document: Exhibits	7/8/2019	https://e9radar.link/usy

Exhibits

Exhibit A-19, p. 568 of pdf, shows a chart of AMI benefits

Proceeding:	Year	Туре	url
DTE 2016 Rate Case	2016	Tech Upgrades	https://e9radar.link/e3wld
18014			

Description:

In February 2016, DTE filed for a rate increase that included upgrades to parts of its system which were necessary prior to deployment of AMI. In its application, DTE cites commission orders in other dockets that approved the company's AMI programs, and noted the provision of a full CBA for AMI deployment in this docket according to commission directive. DTE requested a total of \$344M to recover costs associated with generation and electric distribution system, O&M of electric distribution system and generation plants, inflation, and compliance.

Document:	Testimony	2/1/2016	https://e9radar.link/x41
	Testimony		
	Sitkauskas testimony focuses o benefits on p. 244-247 of pdf, s	-	• • •
Document:	Exhibit A-18	2/1/2016	https://e9radar.link/yza
	Exhibit A-18		
	AMI cost/benefit financials		
Document:	Order	10/11/2017	https://e9radar.link/1ge
	Order		
	Overviews the development of	DTE's distribution p	blan
Document:	Application	2/1/2016	https://e9radar.link/zph
	Application		

Document: Exhibit A-10

2/1/2016

https://e9radar.link/p10

Exhibit A-10

Projected O&M Expenses

Proceeding:	Year	Туре	url
DTE Rate Increase 2009	2015	Reference	https://e9radar.link/pvz7
U-15768			

Description:

In December 2008, in case no. U-14244, the commission approved capital expenditures related to the installation of a combined total of approximately 10,000 gas and electric meters on Grosse IIe as a pilot program. In January 2009, DTE filed its 2009 rate case, which expanded upon that program and discussed necessary costs. Upon approving the rate case and expanded pilot program in January 2011, the commission required the submission of an updated business case in the next rate case. The decision of the commission was later appealed by several groups, and the Court of Appeals declared that DTE submitted insufficient AMI benefit information in April 2012. After reopening the case and several rounds of evidence and testimony, the commission formally re-approved AMI pilot program cost recovery in October 2013.

Document: Testimony	1/9/2009	https://e9radar.link/o5m

Testimony

Dow testimony, p. 398 of pdf, discusses review of AMI from other companies and other costs

Utility	/ Holding Company				Analysis
Consu	umers Energy CMS				Detailed
\$B	Class	Year	ben/cost/net	app./deny/set/pend	AMI <u>Meters</u>
\$4.4	Integrated	2011	• • •		1,823,628

Summary In 2007, Consumers Energy began creating the Balanced Energy Initiative as a 20-year energy planning vision. AMI was cited as a foundational technology for other smart grid applications and technologies. The company conducted its design phase from 2007-2008, followed by two early deployment programs in 2008-2009. The company's Smart Grid/AMI program was first proposed in a January 2010 rate case. In November 2010, the Michigan commission denied full AMI deployment, adopted eleven policy recommendations by staff, and encouraged Consumers to reapply in their next rate case. The policy recommendations included issues with cost recovery, pilot programs, and cost/benefit analyses. In June 2011, Consumers filed a new rate case which included implementation of Phase 2 of the Smart Grid/AMI project: full replacement of the company's 1.8M gas and electric meters and communication modules between from 2012-2019. The business case estimated \$38M in net benefits. The commission approved the request in June 2012. In June 2013, the Michigan PSC approved a separate Consumer Energy rate case which contained an opt-out program.

> Notable Resources: Article: https://e9radar.link/ofyc

Proceeding:	Year Type	url

Consumers Energy 2014 Rate Case 2012 Opt-Out https://e9radar.link/ea46d *U-17087*

Description:

In February 2012, Consumers Energy requested a rate increase of \$82.6M to cover a revenue deficiency. The rate case included recovery of AMI deployments and the provision of an opt-out option. In June 2012, the rate case and opt-out program were approved.

9/12/2012

https://e9radar.link/9w95

Testimony of Consumers Energy Company's Witnesses

Youngdahl testimony describes AMI program and benefits, starting on p. 483 of pdf

Proceeding:	Year	Туре	url
Consumers Energy 2011 Rate Case	2011	AMI Proposal	https://e9radar.link/5f2e2
U-16794			

Description:

In June 2011, Consumers Energy filed a rate case to increase its revenue by \$195M. Many elements of this rate case mirror case no. U-16191 from 2010, which first proposed the Smart Grid/AMI program. The company noted that the deployment plan was updated, and that the new business case followed commission policy guidelines. The company described plans to invest over \$6B in Michigan in the next five year to maintain and improve grid infrastructure, which included a request for approval of its Smart Grid/AMI investment. The installment of AMI and communications infrastructure was described as Phase 2 of the Smart Grid/AMI program, and included the installment of 1.8M meters from 2012-2019. AMI was described as an enabling technology for modernization of the grid and addition of distribution system controls and devices. Consumers provided details on the AMI pilots and future plans. Net benefits over 15 years was estimated at \$38M NPVV 2011 for electric and gas meter replacement. In June 2012, the commission acknowledged several adjustments to cost calculations and approved the program.

Document: Testimony

6/10/2011

https://e9radar.link/knnk

Testimony of Consumers Energy Company Witnesses

Trumble testimony addresses various parts of AMI. P. 333 describes business case, which is also contained in exhibit A-45 (MKT-3). P. 322 overviews the AMI program, p. 325-328 describes plan modifications. P. 87 -88 of pdf describe cost recovery considerations

Document: Exhibits 6/10/2011 https://e9radar.link/qhia

Exhibits of Consumers Energy Company Witnesses

Contains AMI program descriptions and business cases in MKT exhibits. P. 415 of pdf (MKT-3) summarizes the business case. P. 408 of pdf describes Phase 1 and pilots.

Document: Final Order

6/7/2012 https:

https://e9radar.link/2b2h

Approves rate increase

Order approving increase and AMI. P. 26 begins section on AMI debate.

Proceeding:	Year	Туре	url
Consumers Energy 2010 Rate Case	2010	AMI Proposal	https://e9radar.link/cdac8

U-16191 Description:

In January 2010, Consumers Energy applied for a \$178M rate increase. Consumers cited plans to spend \$6B within five years to maintain and improve utility infrastructure, which included its Smart Grid/AMI project. This case provided an overview of plans to deploy 1.8M meters in a phased approach, including an overview of benefits. In November 2010, the Michigan PSC approved the request for up to \$145M and noted that while Consumers should continue Smart Grid and AMI pilot activities, the commission would not approve full deployment in this case. In this order, the commission also adopted eleven policy recommendations made by staff which address cost recovery, pilot programs, and cost/benefit analyses. The commission allowed some cost recovery and suggested reevaluation of the plan in the next rate case. In June 2012, Consumers filed case no. U -16794 with updated, further-detailed analyses of the Smart Grid/AMI project and costs/benefits.

Document: Testimony 1/22/2010 https://e9radar.link/l7gv

Testimony of Consumers Energy Company's Witnesses

Trumble testimony addresses AMI. P. 396 overviews smart grid program, benefit overview on p. 300-303 of pdf, p. 310 of pdf begins to discuss cost calculation

Document: Order denying 11/4/2010 https://e9radar.link/sx8w

Authorizes rate increase

Order denies full implementation of AMI. P. 16-17 contains eleven policy recommendations adopted by the commission for AMI, p. 19 issues decision of denying AMI

Document: Exhibits 1/22/2010 https://e9radar.link/btv8

Exhibits of Consumers Energy Company's Witnesses

Contains in-depth AMI program descriptions and business cases in MKT exhibits, starting on p. 327 of pdf.

Utility	/ Holding Company				Analysis
India	na Michigan Power Co American	Electric Power			Detailed
\$B	Class	Year	ben/cost/net	app./deny/set/pend	AMI <u>Meters</u>
\$0.3	Integrated	2019	•		

Summary In Indiana Michigan Power Co. (I&M)'s 2020 rate case, I&M applied to deploy AMI across its Michigan service territory over a two-year period from 2019 through 2020. I&M cited AMI as a foundational technology to enable the incorporation of DERS at scale, and noted that the application was filed at a time of declining cost and enhanced functionality of AMI technology.

Notable Resources:

Proceeding:	Year	Туре	url
I&M 2020 Rate Case	2019	AMI Proposal	https://e9radar.link/hlbw
<i>U-20359</i>			· · · · · · · · · · · · · · · · · · ·

Description:

In May 2019, I&M filed a rate case to cover an increase in its Open Access Distribution Service, AMI deployment, and several other company programs. I&M requested \$58.5M in additional revenue with an ROE of 10.5% and ROR of 6.34%. I&M planned to invest \$24.9M in AMI, using lessons learned from a 10,000 meter pilot program from 2009 as a basis for planning. AMI installation was cited throughout the rate case as part of I&M's attempt to respond to changing customer expectations and the need for capital improvements.

Document:	Testimony		6/24/2019	https://rebrand.ly/dcc13
	I&M's Testimony of To	by Thon	าลร	
	-213 discusses ben	efits. P. 2	215 of pdf shows cost	sion of AMI benefits. p. 211 table for AMI for two yrs. P. 116 of pdf explains customer
Document:	Exhibits		6/24/2019	https://rebrand.ly/16491
	Exhibit 1: A-12 B5.3 p1			
	P. 49 of pdf shows	capital	spending on AMI in IN	l and MI
Document:	Case Summary		6/20/2019	https://e9radar.link/dc184
	I&M Michigan Rate Cas	se Sumn	hary	
	Compliance with M of rate case.	1ichigan	order to provide sum	mary; high-level overview
Proceeding	:	Year	Туре	url
I&M AMI Opt <i>U-20137</i>	t-Out	2018	Opt-out	https://e9radar.link/z9125
Description:				
per meter, charge per	when the request is rec	eived be ner requ	fore the AMI is install lest is received after t	he AMI meter is installed.
Document:	Application		3/23/2018	https://e9radar.link/78f

Application

AMI details found on p. 10

мо

In June 2018, Missouri passed Senate Bill 564 to modernize Missouri energy policies. The legislation enabled utilities to defer certain investment costs, mandated five-year capital investment plan filings for IOUs, required that no more than 6% of plan budget be allocated to smart meter deployment, and required at least 25% allocation to smart grid modernization projects. Ameren's Smart Energy Plan, proposed in August 2018, was designed to implement the new policies.

Notable Resources: PSC Report: http://e9radar.link/ck7f Missouri Data : https://e9radar.link/0ei7 Fulton Grid Rights: https://e9radar.link/t18i

Utility	/ Holding Company				Analysis
Unior	Electric Company Ameren				Detailed
\$B	Class	Year	ben/cost/net	app./deny/set/pend	AMI <u>Meters</u>
\$3.2	Integrated	2019	•		0

Summary In its February 2019 rate case, Union Electric company (Ameren) filed its five-year capital investment plan; the Smart Energy Plan, the largest infrastructure plan in the history of the company. The plan included a system-wide 1.3M smart meter deployment through 2020 -2025. In August 2019, Ameren requested an exemption from meter testing requirements in order to conserve resources for anticipated early 2020 AMI deployment.

Notable Resources: Smart Energy Plan: https://e9radar.link/tbx

Proceeding:	Year	Туре	url
Ameren Missouri 2019 Rate Case	2019	AMI Proposal	https://e9radar.link/qsu4
ER-2019-0335			

Description:

In July 2019, Union Electric Co. (Ameren) proposed a 6% rate decrease in its 2019 rate case. The decrease was primarily attributed to investment in their Smart Energy Plan, which included a deployment of AMI to replace legacy AMR meters. IT infrastructure development was scheduled from 2019-2020, with the first meter deployed in July 2020. 1.3M electric meters were petitioned to be deployed from 2020-2025.

Document: Testimony	7/9/2019	https://e9radar.link/e2e9b
---------------------	----------	----------------------------

Direct Testimony of Steven M. Wills.

The Willis testimony primarily describes the rate mechanism, but it also elaborates the timeline/plan for AMI. P. 23 explains AMR tech, p. 11 AMI functionality/benefits, p. 12 explains timeline. P. 48 shows how TOU rates save dist/transmission

Direct Testimony of Ahmad Faruqui, Ph.D. Faruqui testimony discusses rate designs which may interact with AMIDocument:Testimony7/2/2019https://e9radar.link/5ke Direct Testimony of Warren Wood Smart Energy PlanDocument:Testimony7/2/2019https://e9radar.link/vil Direct Testimony of Ahmad Faruqui, Ph.D. Faruqui testimony discusses rate designs which may interact with AMIProceeding:YearTypeurlAmeren Smart Energy Plan2018Tech Upgradeshttps://e9radar.link/5kdo EO-2019-0044Description:This docket was opened up to house Ameren's five-year capital investment plan, as required by the Commission. In addition to this filing, Ameren filed their Smart Energy Plan lays out a long-term plan for investments in the electric system. The Smart Energy Plan lays out a long-term plan for investments into an integrated smart grid. Notably, this docket does not describe any outright timelines or business case for AMI deployment, though it explains that AMI is an important technology to enable other initiatives.Document:Capital Investment Plan livestments.2/14/2019https://rebrand.ly/e429c livestments.Document:Capital Investment Plan livestments.2/14/2019https://rebrand.ly/e429c livestments.Document:Capital Investment Plan livestments.2/14/2019https://rebrand.ly/e429c livestments.Document:Capital Investment Plan livestments.2/14/2019https://rebrand.ly/e429c livestments.					
Direct Testimony of Steven M. Wills.The Willis testimony primarily describes the rate mechanism, but it also elaborates the timeline/plan for AMI. P. 23 explains AMR tech, p. 11 AMI functionality/benefits, p. 12 explains timeline. P. 48 shows how TOU rates save dist/transmissionDocument:Testimony7/2/2019https://e9radar.link/Ske Direct Testimony of Warren Wood Smart Energy PlanDocument:Testimony7/2/2019https://e9radar.link/vil Direct Testimony of Ahmad Faruqui, Ph.D. Faruqui testimony discusses rate designs which may interact with AMIDocument:Testimony7/2/2019https://e9radar.link/Ske Direct Testimony of Warren Wood Smart Energy PlanDocument:Testimony7/2/2019https://e9radar.link/Ske Direct Testimony of Ahmad Faruqui, Ph.D. Faruqui testimony discusses rate designs which may interact with AMIProceeding:YearTypeurlAmeren Smart Energy Plan2018Tech Upgradeshttps://e9radar.link/Skdo E0-2019-0044Description:This docket was opened up to house Ameren's five-year Capital investment plan, as required by the Commission. In addition to this filling, Ameren filed their Smart Energy Plan value and undition to this filling. Ameren filed their Smart Energy Plan, which cited \$5.3B in upcoming investments in the electric system. The Smart Energy Plan, upoing investments in the electric system. The Smart Energy Plan, upoing investments in the electric system. The Smart Energy Plan, which cited \$5.3B in upcoming investment in the electric system.https://rebrand.ly/e429cDocument:Capital Investment Plan upoing investment in the electric system.https://rebrand.ly/e429cI go 21					
The Willis testimony primarily describes the rate mechanism, but it also elaborates the timeline/plan for AMI, P. 23 explains AMR tech, p. 11 AMI functionality/benefits , p. 12 explains timeline. P. 48 shows how TOU rates save dist/transmissionDocument:Testimony7/2/2019https://e9radar.link/Ske Direct Testimony of Warren Wood Smart Energy PlanDocument:Testimony7/2/2019https://e9radar.link/vil Direct Testimony of Ahmad Faruqui, Ph.D. Faruqui testimony discusses rate designs which may interact with AMIDocument:Testimony7/2/2019https://e9radar.link/Ske Direct Testimony of Warren Wood Smart Energy PlanDocument:Testimony7/2/2019https://e9radar.link/Ske Direct Testimony of Warren Wood Smart Energy PlanDocument:Testimony7/2/2019https://e9radar.link/Ske Direct Testimony of Ahmad Faruqui, Ph.D. Faruqui testimony discusses rate designs which may interact with AMIPoceeding:YearTypeurlAmeren Smart Energy Plan2018Tech Upgradeshttps://e9radar.link/Skdo E0-2019-0044Description:This docket was opened up to house Ameren's five-year capital investment plan, as required by the Commission. In addition to this filing, Ameren filed their Smart Energy Plan lays out a long-term plan for investments into an integrated smart grid. Notably, this docket does not describe any outright timelines or business case for AMI deployment, though it explains that AMI is an important technology to enable other initiatives.Document:Capital Investment Plan investments.2/14/2019https://rebrand.ly/e429c 19 0214 exhibit 1 Shows expected capital expenditures. P. 1 an	Document:	Testimony		7/9/2019	https://e9radar.link/e2e9b
elaborates the timeline/plan for AML P. 23 explains AMR tech, p. 11 AMI functionality/benefits , p. 12 explains timeline. P. 48 shows how TOU rates save dist/transmission Document: Testimony of Warren Wood Smart Energy Plan Document: Testimony of Ahmad Faruqui, Ph.D. Faruqui testimony of Ahmad Faruqui, Ph.D. Faruqui testimony of Warren Wood Smart Energy Plan Direct Testimony of Ahmad Faruqui, Ph.D. Faruqui testimony of Warren Wood Smart Energy Plan Document: Testimony of Varren Wood Smart Energy Plan Document: Testimony of Varren Wood Smart Energy Plan Document: Testimony of Ahmad Faruqui, Ph.D. Faruqui testimony of J2/2019 https://e9radar.link/vil Direct Testimony of Ahmad Faruqui, Ph.D. Faruqui testimony discusses rate designs which may interact with AMI Proceeding: Year Type url Ameren Smart Energy Plan 2018 Tech Upgrades https://e9radar.link/Skdo EO-2019-0044 Description: This docket was opened up to house Ameren's five-year capital investment plan, as required by the Commission. In addition to this filing, Ameren filed their Smart Energy Plan lays out a long-term plan for investments into an integrated smart grid. Notably, this docket does not describe any outright timelines or business case for AMI deployment, though it explains that AMI is an important technology to enable other initiatives. Document: Capital Investment Plan 2/14/2019 https://rebrand.ly/e429c 19 02 14 exhibit 1 Shows expected capital expenditures. P. 1 and 10 show some meter investments. Document: Smart Energy Plan 2/14/2019 https://rebrand.ly/e429c 19 02 14 exhibit 1 Shows expected capital expenditures. P. 1 and 10 show some meter investments. Document: Smart Energy Plan 2/14/2019 https://rebrand.ly/e429c 19 02 14 exhibit 1 Shows expected capital expenditures. P. 1 and 10 show some meter investments.		Direct Testimony of S	Steven N	1. Wills.	
Direct Testimony of Warren Wood Smart Energy Plan 7/2/2019 https://e9radar.link/vil Document: Testimony 7/2/2019 https://e9radar.link/vil Direct Testimony of Ahmad Faruqui, Ph.D. Faruqui testimony discusses rate designs which may interact with AMI Document: Testimony 7/2/2019 https://e9radar.link/5ke Direct Testimony of Warren Wood Smart Energy Plan 7/2/2019 https://e9radar.link/5ke Direct Testimony of Ahmad Faruqui, Ph.D. Faruqui testimony discusses rate designs which may interact with AMI Proceeding: Year Type url Ameren Smart Energy Plan 2018 Tech Upgrades https://e9radar.link/5kdo Co-2019-0044 Description: This docket was opened up to house Ameren's five-year capital investment plan, as required by the Commission. In addition to this filing, Ameren filed their Smart Energy Plan, which cited \$5.3B in upcoming investments in the electric system. The Smart Energy Plan lays out a long-term plan for investments or business case for AMI deployment, though it explains that AMI is an important technology to enable other initiatives. Document: Capital Investment Plan 2/14/2019 https://rebrand.ly/e429c 19 02 14 exhibit 1 Shows expected capital expenditures. P. 1 and 10 show some meter investments. Document: Document: Capital Investment P		elaborates the tim functionality/bene	eline/pl fits , p.	an for AMI. P. 23 exp	lains AMR tech, p. 11 AMI
Smart Energy Plan7/2/2019https://e9radar.link/vilDocument:Testimony7/2/2019https://e9radar.link/vilDocument:Testimony7/2/2019https://e9radar.link/SkeDocument:Testimony7/2/2019https://e9radar.link/SkeDocument:Testimony7/2/2019https://e9radar.link/VilDocument:Testimony7/2/2019https://e9radar.link/VilDocument:Testimony7/2/2019https://e9radar.link/VilDirect Testimony of Ahmad Faruqui, Ph.D. Faruqui testimony discusses rate designs which may interact with AMIProceeding:YearTypeurlAmeren Smart Energy Plan2018Tech Upgradeshttps://e9radar.link/SkdoEO-2019-0044Description:This docket was opened up to house Ameren's five-year capital investment plan, as required by the Commission. In addition to this filing, Ameren filed their Smart Energy Plan, which cited \$5.3B in upcoming investments in the electric system. The Smart Energy Plan, which cited \$5.3B in upcoming investments in the electric system. The Smart Energy Plan lays out a long-term plan for investments into an integrated smart grid. Notably, this docket does not descript thimelines or business case for AMI deployment, though it explains that AMI is an important technology to enable other initiatives.Document:Capital Investment Plan investments.2/14/2019https://rebrand.ly/e429c 19 02 14 exhibit 1 Shows expected capital expenditures. P. 1 and 10 show some meter investments.https://e9radar.link/kv5x 19 02 14 exhibit 2Document:Smart Energy Plan 2/14/20192/14/2019https://	Document:	Testimony		7/2/2019	https://e9radar.link/5ke
Document: Testimony 7/2/2019 https://e9radar.link/vill Direct Testimony of Ahmad Faruqui, Ph.D. Faruqui testimony discusses rate designs which may interact with AMI Document: Testimony 7/2/2019 https://e9radar.link/5ke Direct Testimony of Warren Wood Smart Energy Plan 7/2/2019 https://e9radar.link/vill Direct Testimony of Ahmad Faruqui, Ph.D. Faruqui testimony discusses rate designs which may interact with AMI Proceeding: Year Type url Ameren Smart Energy Plan 2018 Tech Upgrades https://e9radar.link/Skdo Eco-2019-0044 Description: This docket was opened up to house Ameren's five-year capital investment plan, as required by the Commission. In addition to this filing, Ameren filed their Smart Energy Plan, which cited \$5.38 in upcoming investments in the electric system. The Smart Energy Plan, as required by the Commission. In addition to this filing. Ameren filed their Smart Energy Plan, as required by the Commission. In addition to an integrated smart grid. Notably, this docket does not describe any outright timelines or business case for AMI deployment, though it explains that AMI is an important technology to enable other initiatives. Document: Capital Investment Plan 2/14/2019 https://rebrand.ly/e429c 19 02 14 exhibit 1 Shows expected capital expenditures. P. 1 and 10 show some meter investments. Pooumetinvestiments.		Direct Testimony of W	/arren V	Vood	
Direct Testimony of Ahmad Faruqui, Ph.D. Faruqui testimony discusses rate designs which may interact with AMI Document: Testimony 7/2/2019 https://e9radar.link/Ske Direct Testimony of Warren Wood Smart Energy Plan Document: Testimony 7/2/2019 https://e9radar.link/Vil Direct Testimony of Ahmad Faruqui, Ph.D. Faruqui testimony discusses rate designs which may interact with AMI Proceeding: Year Type url Ameren Smart Energy Plan 2018 Tech Upgrades https://e9radar.link/5kdo E0-2019-0044 Description: This docket was opened up to house Ameren's five-year capital investment plan, as required by the Commission. In addition to this filing, Ameren filed their Smart Energy Plan lays out a long-term plan for investments in the electric system. The Smart Energy Plan lays out a long-term plan for investments into an integrated smart grid. Notably, this docket does not describe any outright timelines or business case for AMI deployment, though it explains that AMI is an important technology to enable other initiatives. Document: Capital Investment Plan 2/14/2019 https://rebrand.ly/e429c 19 02 14 exhibit 1 Shows expected capital expenditures. P. 1 and 10 show some meter investments. p02 14 exhibit 1 Document: Shows expected capital expenditures. P. 1 and 10 show some meter investments. p19 02		Smart Energy Plan	l		
Faruqui testimony discusses rate designs which may interact with AMIDocument:Testimony7/2/2019https://e9radar.link/5keDocument:Testimony7/2/2019https://e9radar.link/vilDocument:Testimony of Ahmad Faruqui, Ph.D. Faruqui testimony discusses rate designs which may interact with AMIProceeding:YearTypeurlAmeren Smart Energy Plan2018Tech Upgradeshttps://e9radar.link/5kdoDescription:This docket was opened up to house Ameren's five-year capital investment plan, as required by the Commission. In addition to this filing, Ameren filed their Smart Energy Plan lays out a long-term plan for investments in the electric system. The Smart Energy Plan lays out a long-term plan for investments in the electric system. The Smart Energy Plan lays out a long-term plan for investments in the electric system. The Smart Energy Plan lays out a long-term plan for investments in the electric system. The Smart Energy Plan lays out a long-term plan for investments in the electric system. The Smart Energy Plan lays out a long-term plan for investments into an integrated smart grid. Notably, this docket does not describe any outright timelines or business case for AMI deployment, though it explains that AMI is an important technology to enable other initiatives.Document:Capital Investment Plan investments.2/14/2019https://rebrand.ly/e429c19 02 14 exhibit 1 Shows expected capital expenditures. P. 1 and 10 show some meter investments.https://e9radar.link/kv5xDocument:Smart Energy Plan 2/14/20192/14/2019https://e9radar.link/kv5x19 02 14 exhibit 1 Shows expected capital expenditures. P. 1 and 10 sho	Document:	Testimony		7/2/2019	https://e9radar.link/vil
Document:Testimony7/2/2019https://e9radar.link/SkeDirect Testimony of Warren Wood Smart Energy Plan7/2/2019https://e9radar.link/vilDocument:Testimony7/2/2019https://e9radar.link/vilDirect Testimony of Ahmad Faruqui, Ph.D. Faruqui testimony discusses rate designs which may interact with AMIProceeding:YearTypeurlAmeren Smart Energy Plan2018Tech Upgradeshttps://e9radar.link/SkdoC0-2019-0044Description:This docket was opened up to house Ameren's five-year capital investment plan, as required by the Commission. In addition to this filing, Ameren filed their Smart Energy Plan lays out a long-term plan for investments into an integrated smart grid. Notably, this docket does not describe any outright timelines or business case for AMI deployment, though it explains that AMI is an important technology to enable other initiatives.Document:Capital Investment Plan investments.2/14/2019https://rebrand.ly/e429c19 02 14 exhibit 1 Shows expected capital expenditures. P. 1 and 10 show some meter investments.19 02 14 exhibit 1 Shows expected capital expenditures. P. 1 and 10 show some meter investments.Document:Smart Energy Plan 2/14/20192/14/2019https://rebrand.ly/e429c19 02 14 exhibit 1 Shows expected capital expenditures. P. 1 and 10 show some meter investments.19 02 14 exhibit 1 Shows expected capital expenditures. P. 1 and 10 show some meter investments.Document:Smart Energy Plan 2/14/20192/14/2019https://rebrand.ly/e429c19 02 14 exhibit 1 Shows expected capital expenditures. P. 1 and 10		Direct Testimony of A	hmad F	aruqui, Ph.D.	
Direct Testimony of Warren Wood Smart Energy Plan Smart Energy Plan Document: Testimony 7/2/2019 https://e9radar.link/vil Direct Testimony of Ahmad Faruqui, Ph.D. Faruqui testimony discusses rate designs which may interact with AMI Proceeding: Year Type url Ameren Smart Energy Plan 2018 Tech Upgrades https://e9radar.link/5kdo E0-2019-0044 Description: This docket was opened up to house Ameren's five-year capital investment plan, as required by the Commission. In addition to this filing, Ameren filed their Smart Energy Plan, which cited \$5.3B in upcoming investments into an integrated smart grid. Notably, this docket does not describe any outright timelines or business case for AMI deployment, though it explains that AMI is an important technology to enable other initiatives. Document: Capital Investment Plan 2/14/2019 https://rebrand.ly/e429c 19 02 14 exhibit 1 Shows expected capital expenditures. P. 1 and 10 show some meter investments. pocument: Document: Smart Energy Plan 2/14/2019 https://rebrand.ly/e429c 19 02 14 exhibit 1 Shows expected capital expenditures. P. 1 and 10 show some meter investments. Document: Smart Energy Plan 2/14/2019 https://rebrand.ly/e429c 19 02 14 exhibit 1 Shows expected capital expenditures. P. 1 and 1		Faruqui testimony	discuss	es rate designs whic	h may interact with AMI
Smart Energy Plan 7/2/2019 https://e9radar.link/vil Document: Testimony 7/2/2019 https://e9radar.link/vil Direct Testimony of Ahmad Faruqui, Ph.D. Faruqui testimony discusses rate designs which may interact with AMI Proceeding: Year Type url Ameren Smart Energy Plan 2018 Tech Upgrades https://e9radar.link/5kdo Description: This docket was opened up to house Ameren's five-year capital investment plan, as required by the Commission. In addition to this filing, Ameren filed their Smart Energy Plan, which cited \$5.3B in upcoming investments in the electric system. The Smart Energy Plan lays out a long-term plan for investments into an integrated smart grid. Notably, this docket does not describe any outright timelines or business case for AMI deployment, though it explains that AMI is an important technology to enable other initiatives. Document: Capital Investment Plan 2/14/2019 https://rebrand.ly/e429c 19 02 14 exhibit 1 Shows expected capital expenditures. P. 1 and 10 show some meter investments. Pocument: Smart Energy Plan 2/14/2019 https://e9radar.link/kv5x Document: Smart Energy Plan 2/14/2019 https://rebrand.ly/e429c 19 02 14 exhibit 1 Shows expected capital expenditures. P. 1 and 10 show some meter investments. Pocument investments. Pocument investments.	Document:	Testimony		7/2/2019	https://e9radar.link/5ke
Document: Testimony 7/2/2019 https://e9radar.link/vil Direct Testimony of Ahmad Faruqui, Ph.D. Faruqui testimony discusses rate designs which may interact with AMI Proceeding: Year Type url Ameren Smart Energy Plan 2018 Tech Upgrades https://e9radar.link/Skdo E0-2019-0044 Description: This docket was opened up to house Ameren's five-year capital investment plan, as required by the Commission. In addition to this filing, Ameren filed their Smart Energy Plan lays out a long-term plan for investments in the electric system. The Smart Energy Plan lays out a long-term plan for investments into an integrated smart grid. Notably, this docket does not describe any outright timelines or business case for AMI deployment, though it explains that AMI is an important technology to enable other initiatives. Document: Capital Investment Plan 2/14/2019 https://rebrand.ly/e429c 19 02 14 exhibit 1 Shows expected capital expenditures. P. 1 and 10 show some meter investments. 9 02 14 exhibit 1 Document: Smart Energy Plan 2/14/2019 https://rebrand.ly/e429c 19 02 14 exhibit 1 Shows expected capital expenditures. P. 1 and 10 show some meter investments. Document: Smart Energy Plan 2/14/2019 https://re9radar.link/kv5x 19 02 14 exhibit 1 Shows expected capital expenditures. P. 1 and 10 show some meter in		Direct Testimony of W	/arren V	Vood	
Direct Testimony of Ahmad Faruqui, Ph.D. Faruqui testimony discusses rate designs which may interact with AMI Proceeding: Year Type url Ameren Smart Energy Plan 2018 Tech Upgrades https://e9radar.link/5kdo E0-2019-0044 Description: This docket was opened up to house Ameren's five-year capital investment plan, as required by the Commission. In addition to this filing, Ameren filed their Smart Energy Plan lays out a long-term plan for investments in the electric system. The Smart Energy Plan lays out a long-term plan for investments into an integrated smart grid. Notably, this docket does not describe any outright timelines or business case for AMI deployment, though it explains that AMI is an important technology to enable other initiatives. Document: Capital Investment Plan 2/14/2019 https://rebrand.ly/e429c 19 02 14 exhibit 1 Shows expected capital expenditures. P. 1 and 10 show some meter investments. Pocument: Document: Capital Investment Plan 2/14/2019 https://rebrand.ly/e429c 19 02 14 exhibit 1 Shows expected capital expenditures. P. 1 and 10 show some meter investments. Pocument: Document: Smart Energy Plan 2/14/2019 https://rebrand.ly/e429c 19 02 14 exhibit 1 Shows expected capital expenditures. P. 1 and 10 show some meter investments. Document: Smart Energy Plan		Smart Energy Plan	1		
Faruqui testimony discusses rate designs which may interact with AMIProceeding:YearTypeurlAmeren Smart Energy Plan2018Tech Upgradeshttps://e9radar.link/5kdoEO-2019-0044Description:This docket was opened up to house Ameren's five-year capital investment plan, as required by the Commission. In addition to this filing, Ameren filed their Smart Energy Plan lays out a long-term plan for investments in the electric system. The Smart Energy Plan lays out a long-term plan for investments into an integrated smart grid. Notably, this docket does not describe any outright timelines or business case for AMI deployment, though it explains that AMI is an important technology to enable other initiatives.Document:Capital Investment Plan investments.2/14/2019https://rebrand.ly/e429cDocument:Capital Investment Plan investments.2/14/2019https://rebrand.ly/e429cDocument:Capital Investment Plan investments.2/14/2019https://rebrand.ly/e429cDocument:Capital Investment Plan investments.2/14/2019https://rebrand.ly/e429cDocument:Capital Investment Plan investments.2/14/2019https://rebrand.ly/e429cDocument:Smart Energy Plan investments.2/14/2019https://rebrand.ly/e429cDocument:Smart Energy Plan investments.2/14/2019https://rebrand.ly/e429cDocument:Smart Energy Plan investments.2/14/2019https://rebrand.ly/e429cDocument:Smart Energy Plan 	Document:	Testimony		7/2/2019	https://e9radar.link/vil
Proceeding: Year Type url Ameren Smart Energy Plan 2018 Tech Upgrades https://e9radar.link/5kdo EO-2019-0044 Description: This docket was opened up to house Ameren's five-year capital investment plan, as required by the Commission. In addition to this filing, Ameren filed their Smart Energy Plan, which cited \$5.3B in upcoming investments in the electric system. The Smart Energy Plan lays out a long-term plan for investments into an integrated smart grid. Notably, this docket does not describe any outright timelines or business case for AMI deployment, though it explains that AMI is an important technology to enable other initiatives. Document: Capital Investment Plan 2/14/2019 https://rebrand.ly/e429c 19 02 14 exhibit 1 Shows expected capital expenditures. P. 1 and 10 show some meter investments. 19 02 14 exhibit 1 Shows expected capital expenditures. P. 1 and 10 show some meter investments. 19 02 14 exhibit 1 Shows expected capital expenditures. P. 1 and 10 show some meter investments. Document: Smart Energy Plan 2/14/2019 https://rebrand.ly/e429c 19 02 14 exhibit 1 Shows expected capital expenditures. P. 1 and 10 show some meter investments. Document: Smart Energy Plan 2/14/2019 https://e9radar.link/kv5x 19 02 14 exhibit 1 Shows expected capital expenditures. P. 1 and 10 show some meter investments. 19 02 14 exhibit 2		Direct Testimony of A	hmad F	aruqui, Ph.D.	
Ameren Smart Energy Plan2018Tech Upgradeshttps://e9radar.link/5kdoEO-2019-0044Description:This docket was opened up to house Ameren's five-year capital investment plan, as required by the Commission. In addition to this filing, Ameren filed their Smart Energy Plan, which cited \$5.3B in upcoming investments in the electric system. The Smart Energy Plan lays out a long-term plan for investments into an integrated smart grid. Notably, this docket does not describe any outright timelines or business case for AMI deployment, though it explains that AMI is an important technology to enable other initiatives.Document:Capital Investment Plan investments.2/14/2019https://rebrand.ly/e429c 19 02 14 exhibit 1 Shows expected capital expenditures. P. 1 and 10 show some meter investments.Document:Capital Investment Plan investments.2/14/2019https://rebrand.ly/e429cDocument:Capital Investment Plan investments.2/14/2019https://rebrand.ly/e429cDocument:Capital Investment Plan investments.2/14/2019https://rebrand.ly/e429cDocument:Capital Investment Plan investments.2/14/2019https://rebrand.ly/e429cDocument:Smart Energy Plan investments.2/14/2019https://e9radar.link/kv5x investments.Document:Smart Energy Plan investments.2/14/2019https://e9radar.link/kv5x investments.Document:Smart Energy Plan investments.2/14/2019https://e9radar.link/kv5x investments.		Faruqui testimony	discuss	es rate designs whic	h may interact with AMI
Ameren Smart Energy Plan2018Tech Upgradeshttps://e9radar.link/5kdoEO-2019-0044Description:This docket was opened up to house Ameren's five-year capital investment plan, as required by the Commission. In addition to this filing, Ameren filed their Smart Energy Plan lays out a long-term plan for investments in the electric system. The Smart Energy Plan lays out a long-term plan for investments into an integrated smart grid. Notably, this docket does not describe any outright timelines or business case for AMI deployment, though it explains that AMI is an important technology to enable other initiatives.Document:Capital Investment Plan investments.2/14/2019https://rebrand.ly/e429c 19 02 14 exhibit 1 Shows expected capital expenditures. P. 1 and 10 show some meter investments.Document:Capital Investment Plan investments.2/14/2019https://rebrand.ly/e429c https://rebrand.ly/e429cDocument:Capital Investment Plan investments.2/14/2019https://rebrand.ly/e429c https://rebrand.ly/e429cDocument:Capital Investment Plan investments.2/14/2019https://rebrand.ly/e429c https://rebrand.ly/e429cDocument:Capital Investment Plan investments.2/14/2019https://rebrand.ly/e429c https://rebrand.ly/e429cDocument:Smart Energy Plan investments.2/14/2019https://e9radar.link/kv5x https://e9radar.link/kv5x https://e9radar.link/kv5x https://e9radar.link/kv5x	Proceeding:	:	Year	Туре	url
Description: This docket was opened up to house Ameren's five-year capital investment plan, as required by the Commission. In addition to this filing, Ameren filed their Smart Energy Plan, which cited \$5.3B in upcoming investments in the electric system. The Smart Energy Plan lays out a long-term plan for investments into an integrated smart grid. Notably, this docket does not describe any outright timelines or business case for AMI deployment, though it explains that AMI is an important technology to enable other initiatives. Document: Capital Investment Plan 2/14/2019 https://rebrand.ly/e429c 19 02 14 exhibit 1 Shows expected capital expenditures. P. 1 and 10 show some meter investments. bttps://rebrand.ly/e429c Document: Capital Investment Plan 2/14/2019 https://rebrand.ly/e429c 19 02 14 exhibit 1 Shows expected capital expenditures. P. 1 and 10 show some meter investments. bttps://rebrand.ly/e429c Document: Capital Investment Plan 2/14/2019 https://rebrand.ly/e429c 19 02 14 exhibit 1 Shows expected capital expenditures. P. 1 and 10 show some meter investments. bttps://rebrand.ly/e429c Document: Smart Energy Plan 2/14/2019 https://rebrand.ly/e429c 19 02 14 exhibit 1 Shows expected capital expenditures. P. 1 and 10 show some meter investments. bttps://e9radar.link/kv5x Document: Smart Energy Plan 2/14/2019			2018	Tech Upgrades	https://e9radar.link/5kdo
This docket was opened up to house Ameren's five-year capital investment plan, as required by the Commission. In addition to this filing, Ameren filed their Smart Energy Plan, which cited \$5.3B in upcoming investments in the electric system. The Smart Energy Plan lays out a long-term plan for investments into an integrated smart grid. Notably, this docket does not describe any outright timelines or business case for AMI deployment, though it explains that AMI is an important technology to enable other initiatives.Document:Capital Investment Plan 19 02 14 exhibit 1 Shows expected capital expenditures. P. 1 and 10 show some meter investments.Attps://rebrand.ly/e429c 19 02 14 exhibit 1 Shows expected capital expenditures. P. 1 and 10 show some meter investments.Document:Capital Investment Plan shows expected capital expenditures. P. 1 and 10 show some meter investments.Document:Capital Investment Plan shows expected capital expenditures. P. 1 and 10 show some meter investments.Document:Smart Energy Plan 19 02 14 exhibit 1 Shows expected capital expenditures. P. 1 and 10 show some meter investments.Document:Smart Energy Plan 19 02 14 exhibit 1 Shows expected capital expenditures. P. 1 and 10 show some meter investments.Document:Smart Energy Plan 19 02 14 exhibit 1 Shows expected capital expenditures. P. 1 and 10 show some meter investments.Document:Smart Energy Plan 19 02 14 exhibit 2)44			
19 02 14 exhibit 1 Shows expected capital expenditures. P. 1 and 10 show some meter investments. Document: Capital Investment Plan 2/14/2019 https://rebrand.ly/e429c 19 02 14 exhibit 1 Shows expected capital expenditures. P. 1 and 10 show some meter investments. Document: Shows expected capital expenditures. P. 1 and 10 show some meter investments. Document: Smart Energy Plan 2/14/2019 https://e9radar.link/kv5x 19 02 14 exhibit 2 19 02 14 exhibit 2 19 02 14 exhibit 2	required by which cited lays out a lo docket doe	r the Commission. In ad \$5.3B in upcoming inv ong-term plan for inves s not describe any outr	dition to estmen tments right tim	o this filing, Ameren ts in the electric syst into an integrated s aelines or business ca	filed their Smart Energy Plan, em. The Smart Energy Plan mart grid. Notably, this ase for AMI deployment,
Shows expected capital expenditures. P. 1 and 10 show some meter investments.Document:Capital Investment Plan 19 02 14 exhibit 1 Shows expected capital expenditures. P. 1 and 10 show some meter investments.Document:Smart Energy Plan 19 02 14 exhibit 2	Document:	Capital Investment Pl	an	2/14/2019	https://rebrand.ly/e429c
investments. Document: Capital Investment Plan 2/14/2019 https://rebrand.ly/e429c 19 02 14 exhibit 1 Shows expected capital expenditures. P. 1 and 10 show some meter investments. Document: Smart Energy Plan 2/14/2019 https://e9radar.link/kv5x 19 02 14 exhibit 2		19 02 14 exhibit 1			
19 02 14 exhibit 1 Shows expected capital expenditures. P. 1 and 10 show some meter investments. Document: Smart Energy Plan 2/14/2019 https://e9radar.link/kv5x 19 02 14 exhibit 2		•	apital ex	xpenditures. P. 1 and	10 show some meter
Shows expected capital expenditures. P. 1 and 10 show some meter investments.Document:Smart Energy Plan2/14/2019https://e9radar.link/kv5x19 02 14 exhibit 2	Document:	Capital Investment Pl	an	2/14/2019	https://rebrand.ly/e429c
investments. Document: Smart Energy Plan 2/14/2019 https://e9radar.link/kv5x 19 02 14 exhibit 2		19 02 14 exhibit 1			
19 02 14 exhibit 2			apital e:	xpenditures. P. 1 and	10 show some meter
	Document:	Smart Energy Plan		2/14/2019	https://e9radar.link/kv5x
P. 7-8 explain how the functionality of AMI interacts with other goals		19 02 14 exhibit 2			
		P. 7-8 explain how	the fun	ctionality of AMI inte	eracts with other goals

МО

Document: Smart Energy Plan

2/14/2019

https://e9radar.link/kv5x

19 02 14 exhibit 2

P. 7-8 explain how the functionality of AMI interacts with other goals

Utility	/ Holding Company				Analysis
Empi	re District Electric Co Liberty Utilities				Detailed
\$В	Class	Year	ben/cost/net	app./deny/set/pend	AMI <u>Meters</u>
\$0.5	Integrated	2019			
Summ	hary In 2019, Liberty-Empire wrote in i begin to deploy smart meters in 2 year capital plan and is coordinat	2020. The	e AMI initiative is p	art of Liberty-Empire's	five-
	Notable Resources: Report: https://e9radar.link/f05				
	Proceeding:	Year	Туре		url
	Empire 2019 Triennial IRP <i>EO-2019-0049</i>	2019	AMI Proposal	https://e9rada	ar.link/jl2r
	Description:				
	In August 2018, Empire Electric E stakeholder meetings to precede addition to a variety of new reso deployment of AMI in its system, deployment was estimated to co	e its Trien ource acqu , which cl	nial IRP. In June 20 uisitions, Liberty-E osely supports its	019, the IRP was releas mpire announced its fu	ed. In ıll-scale

Document: Application (Special Sections) 6/28/2019 https://e9radar.link/7xm6

Vol. 6, Integrated Resource Plan and Risk Analysis, The Empire District Electric Company - A Liberty Utilities Company (Liberty-Empire)

Vol. 6, p. 158 describes economic analysis of AMI implementation (no dollars given), p. 162 describes activities/milestones, p. 165 estimates costs

Document: Application (T&D)

6/28/2019 https://e9radar.link/4znq

7 Volumes of The Empire District Electric Company - Integrated Resource Plan

Vol. 1, p. 41, summarizes IRP. Vol. 4.5 describes AMI as an enabling technology upgrade that enables other programs. P. 36 of vol. 4.5 notes that market conditions are good for AMI, p. 39 describes AMI timeline/rationale/combination with Customer First Initiative

MS

In 2016, Entergy Mississippi proposed AMI in their territory, which was approved through a stipulation in 2019. Also in 2016, a dormant 2009 Mississippi Power application for AMI was resubmitted, which was approved via a stipulation in 2018. Prior to these developments, in 2009, the Mississippi Development Authority Energy Division (MDA-ED) received an allocation of DOE grant funds to address resiliency and energy assurance planning - one of the approved projects was the replacement of 1,500 meters across its government buildings.

Notable Resources: Smart Grid RFP: https://e9radar.link/7f81 Government meters: https://e9radar.link/uixa

Utility	/ Holding Company				Analysis
Enter	r gy Mississippi Entergy				Detailed
\$B	Class	Year	ben/cost/net	app./deny/set/pend	AMI <u>Meters</u>
\$1.3	Integrated	2016	• • •		68

Summary In November 2016, Entergy Mississippi proposed system-wide AMI deployment. In May 2017, the commission approved Entergy's application. The commission's order accepted and adopted a May 2017 Joint stipulation between the company and commission Staff, holding the company responsible for updating its Formula Rate Plan through September 2019.

Proceeding:	Year	Туре	url
Entergy Mississippi AMI Program	2016	AMI Proposal	http://e9radar.link/3byq
2016-UA-261			

Description:

In November 2016, Entergy Mississippi requested to deploy AMI, a communications network, MDMS, an OMS, and a distribution management system. Entergy proposed a 15-year deployment period. Benefits were divided into operational benefits and other benefits, and then other benefits to customers (i.e. increased billing accuracy) were not included in the CBA.

Document:	Testimony	,
-----------	-----------	---

11/30/2016 ht

https://e9radar.link/8pcu

Direct Testimony of J. Robbin Jeter, Vice President, Customer Service, Entergy Mississippi, Inc.

The Jeter testimony explains operational and customer benefits of AMI. P. 9 lists pre-deployment efforts, p. 14 explains customer benefits, p. 20 explains operational improvements, p. 31 explains non-quantified benefits. P. 40 of pdf has Customer Engagement Plan.

Document: Testimony

11/30/2016

https://e9radar.link/8pcu

Direct Testimony of Rodney W. Griffith, Director, AMI Implementation, on behalf of Entergy Mississippi, Inc.

The Griffith testimony explains the implementation plan in detail. P. 5 explains AMI, p. 10 explains the deployment schedule, p. 23 explains the communications infrastructure, p. 37 explains cybersecurity and data concerns. Griffith exhibits are confidential.

MS

Documen	: Order	5/4/2017	https://e9radar.link/oiy6
	Order Approving Application	I	
Documen	: Application	11/30/2016	https://e9radar.link/8pcu
	Application for Approval of A Modernization Improvements	-	astructure and Related
	P. 3 notes \$496M in bene	fits	
Documen	: Testimony	11/30/2016	https://e9radar.link/8pcu
	Direct Testimony of Jay A. Le Services, Inc. on behalf of Ent		egulatory Policy, Entergy
	The Lewis testimony desc Some key, detailed testim		
Documen	: Testimony	11/30/2016	https://e9radar.link/b1j1
	Direct Testimony of Dorman Entergy Mississippi, Inc.	J. Davis, Manager, Reg	ulatory Affairs, on behalf of
	The Davis testimony explain incorporated into the rate		
Utility / Holding Co	npany		Analysis
Mississippi Power Co	Southern Company		Detailed
\$B Class	Year	ben/cost/net app	AMI p./deny/set/pend <u>Meters</u>

\$0.9 Integrated	2016	• •	20
Summary In 2009, Mississippi Power s approximately 189,000 meters		•	 -

years. In April 2016, Mississippi Power filed a supplemental petition to replace its AMR with AMI. The updated analysis revealed \$3.6B in net savings over a seventeen-year period. In May 2018, the commission issued an order approving the supplemental petition as modified by a stipulation.

Proceeding:	Year	Туре	url
Mississippi Power Company AMI Application 2009-UA-398	2016	AMI Proposal	http://e9radar.link/dmpr

Description:

In September 2009, Mississippi Power Co. (MPC) filed an application to deploy AMI in its territory. Capital costs were estimated at \$19.7M over a 2-year implementation period. The application cited a small 2007 project which installed 2,000 meters in a multi-family premise. The 2009 application was neither approved nor denied by the commission, and MPC continued to evaluate AMI. In November 2016, MPC filed a supplemental petition to replace its AMR technology with AMI. MPC included a seventeen-year revenue requirement analysis using a 15-year useful meter life. Savings were estimated at \$3.6B over the 17-year phase. In April 2018, MPC and commission staff entered into a stipulation, which was approved the same month.

MS

Document: Testimony 9/24/2009 https://e9radar.link/mnpo Direct Testimony of David E. Buckner on behalf of Mississippi Power Company Provides a narrative form of CBA; P. 8 provides narrative of AMI benefits and p. 27 summarized AMI benefits, p. 29 shows meter models, p. 31 shows costs over implementation period, p. 14 lists technology specs, p. 16 explains evaluation/methodology **Document: Stipulation and Approval** https://e9radar.link/gqqx 4/10/2010 Supplemental CPCN/Stipulation Stipulation created and approval of the project. **Document: Petition** 9/24/2009 https://e9radar.link/zu09

Petition for a Facilities Certificate

P. 3 explains AMI benefits, p. 3-4 explains general costs and implementation schedule



NC

In 2013, the North Carolina Utilities commission mandated that utilities file Smart Grid Technology Plans as part of their biennial IRPs. These plans contain descriptions of smart grid and pilot projects, accompanying business cases, and privacy policies, but are not considered as official proposals. The commission initiated a rulemaking regarding AMI cybersecurity in 2017.

Notable Resources: SGTP Article: https://e9radar.link/7bj6

Utility	/ Holding Company				Analysis
Duke	Energy Carolinas Duke				Detailed
\$B	Class	Year	ben/cost/net	app./deny/set/pend	AMI <u>Meters</u>
\$4.9	Integrated	2016	•		1,028,611
Sumn	hary In its 2014 Smart Grid Te build off of its 2013 SGIG meters were installed an year period or annual de proposal with conditions analysis, and subsequen deployment began prior filing, DEC requested a r company, released its te which includes full smart included in its 2020 rate programs, such as rate c	6 AMI project. In its 20 ad that the company we ployment of 150,000 s for information on fu t filing of rate design p to the submission of a regulatory asset for AN en-year Power / Forwa t meter deployment. D c case, cites AMI as "a f	16 SGTP, DEC vas evaluating meters. The co II deployment, bilots. The com a CBA. Subseq 4I. In April 2013 ard Carolinas g DEC's 2020-20 foundational ir	claimed that 252,000 full deployment over ommission approved a 20-year cost-bene mission later noted t uently, in a 2017 rate 7, Duke Energy, DEC' rid modernization ini 22 Grid Improvement) AMI a five- the fit that case s holding tiative, t Plan,
	Proceeding:	Year Tv	vpe		url

Proceeding:	Year	Туре	url
Rulemaking for Electric Meters (AMI) <i>E-100 Sub 153</i>	2017	Rulemaking	https://e9radar.link/m9t2x

Description:

In August 2017, the commission opened this docket to seek comments on protecting modern grid technology from cyber attacks. The commission also requested input on the use of a third-party to audit utility AMI communications.

Document: Order init	tiating proceeding	8/21/2017	https://e9radar.link/ksf4o
----------------------	--------------------	-----------	----------------------------

Order initiating proceeding

Order establishing the rulemaking, scope, and discussing state history with AMI and data.

Proceeding:	Year	Туре	url
Duke Energy Carolinas 2017	2017	Cost Recovery	https://e9radar.link/edcac
General Rate Case			

E-7 Sub 1146 Description:

Document: Order

In August 2017, Duke Energy Carolinas applied for a \$611M (12.8%) increase in its annual revenues in addition to establishment of a regulatory asset for its AMI deployment program. This case was lengthy and driven by conversation around nuclear recovery. This rate case also resulted in a revenue decrease for DEC, but recovery of AMI was approved, pending a submission of alternative rate designs within six months. In January 2019, the commission rejected the proposed rate structures, and determined that full deployment was not necessary to achieve benefits from rate designs. The commission ordered DEC to file two rate design pilots by July 2019. The effectiveness of these rate designs would inform the commission on authorized cost recovery. By November 2017, Duke Energy had already replaced over 1M conventional meters with AMI.

1/30/2019

https://e9radar.link/oor9

		., ,				
	Order Declining to Accept Rate Design Plan, Requiring Compliance Filing, Scheduling Hearing, and Requiring Coordination with Public Staff					
	Explains the rejection of full dep designs	ployment and ord	ers DEC to create new rate			
Document:	Order	1/16/2018	https://e9radar.link/4isb			
	Order Accepting Stipulation, Decid Revenue Reduction	ing Contested Iss	ues, and Requiring			
	Order that denies request for ra details on the AMI portion of th		des a lot of contextual			
Document:	Testimony	8/25/2017	https://e9radar.link/a17i			
	Direct Testimony of Donald L. Schr	neider, Jr for Duke	Energy Carolinas, LLC			
	The Schneider testimony explai customer benefits on p. 7, and I					
Document:	Work plan	4/1/2019	https://e9radar.link/op0m			
	DEC's Revised AMI Rate Design Wo Pilots	ork Plan and Prop	osed Dynamic Pricing			
	DEC's work plan to investigate	and implement ne	ew rate designs for AMI			
Document:	Order	6/22/2018	https://e9radar.link/6laf			
	Order Accepting Stipulation, Decid Revenue Reduction	ing Contested Iss	ues, and Requiring			
	Notes Commission view of AMI					
Document:	Application	8/25/2017	https://e9radar.link/5w23			
	Duke Energy Carolinas, LLC's Application to Adjust Retail Rates and Charges, Request for an Accounting Order and to Consolidate Docket No. E-7, Sub 1146					
	Generally notes rate case desig of AMI upgrades	n, smart grid inve	stments, and the inclusion			

Document: Testimony

8/25/2017

https://e9radar.link/38g3

Direct Testimony of Robert B. Hervert for Duke Energy Carolinas, LLC

P. 4-8 lists the topics of the other testimonies; not listed anywhere else

Proceeding:	Year	Туре	url
2016 IRP and RES Plan	2016	AMI Proposal	http://e9radar.link/xc1z
E-100 Sub 147			

Description:

This docket contains 2016 IRP and Smart Grid Technology Plans (SGTP) for various North Carolina IOUs. The SGTPs in this docket are meant to be informational, but show the planning, calculation, and timeline for various smart grid plans. The commission required SGTPs from major North Carolina utilities, and the plans follow a strict outline of program and technology descriptions.

Document:	DEP CBA	6/4/2018	https://e9radar.link/710u		
	DEP SGTP AMI Cost-Benefit Analys	sis			
	DEP responds to Commission in deployment. CBA does not incl	•			
Document:	DEC CBA (updated)	12/15/2017	https://e9radar.link/zu4v		
	DEC's Verified Response to Order l version)	Requiring Addition	al Information (public		
	Contains the updated business end-of-life meter replacement)		ssion-ordered inclusion of		
Document:	DEC CBA (original) DEP note	5/5/2017	https://e9radar.link/n7ay		
	Supplemental Information - 2016 S	mart Grid Technol	ogy Plans of		
	Duke Energy Carolinas, LLC and Duke Energy Progress, LLC				
	Docket No. E-100, Sub 147				
	Exhibit A, p. 6 of pdf, shows the Commission accepted its SGTP		-		
Document:	Order	3/29/2017	https://e9radar.link/9lfr		
	Order Accepting Smart Grid Technology Plans				
	Provides great overview of utili	ties' smart grid pla	ins and accepts the plans		
Document:	DEC SGTP 2016	10/3/2016	https://e9radar.link/z46g		
	Duke Energy Carolinas 2016 Smart Grid Technology Plan				
	P. 35 explains the AMI project, priority	p. 3 explains that A	MI replacement is a top		
Document:	DEP SGTP 2016	10/3/2016	https://e9radar.link/loqt		
	Duke Energy Progress 2016 Smart	Grid Technology P	lan		
	P. 29 summarizes AMI deploym 3 explains that AMI replacemer		o than the DEC version), p.		

1.87

	y / Holding Company Energy Progress - (NC)	Duke			Detailed
\$B	Class	Year	ben/cost/net	app./deny/set/pend	AMI <u>Meters</u>
\$3.6	Integrated	2017	• • •		

Proceeding:	Year	Туре	url
Rulemaking for Electric Meters (AMI) <i>E-100 Sub 153</i>	2017	Rulemaking	https://e9radar.link/m9t2x

the replacement of AMR meters with AMI. DEP filed an updated CBA in the SGTP case in

Description:

June 2018.

In August 2017, the commission opened this docket to seek comments on protecting modern grid technology from cyber attacks. The commission also requested input on the use of a third-party to audit utility AMI communications.

Document:	Order initiating proceeding	8/21/2017	https://e9radar.link/ksf4o
-----------	-----------------------------	-----------	----------------------------

Order initiating proceeding

Order establishing the rulemaking, scope, and discussing state history with AMI and data.

Proceeding:	Year	Туре	url
2016 IRP and RES Plan	2016	AMI Proposal	http://e9radar.link/xc1z
E-100 Sub 147			

Description:

This docket contains 2016 IRP and Smart Grid Technology Plans (SGTP) for various North Carolina IOUs. The SGTPs in this docket are meant to be informational, but show the planning, calculation, and timeline for various smart grid plans. The commission required SGTPs from major North Carolina utilities, and the plans follow a strict outline of program and technology descriptions.

Document: DEP CBA

6/4/2018

https://e9radar.link/710u

DEP SGTP AMI Cost-Benefit Analysis

DEP responds to Commission information request and filed CBA for full deployment. CBA does not include end-of-life replacement as requested

Document: DEC CBA (updated)

12/15/2017 https://e9ra

https://e9radar.link/zu4v

DEC's Verified Response to Order Requiring Additional Information (public version)

Contains the updated business case (with Commission-ordered inclusion of end-of-life meter replacement) p. 11

Document:	DEC CBA (original) DEP note	5/5/2017	https://e9radar.link/n7ay			
	Supplemental Information - 2016 S	mart Grid Technol	ogy Plans of			
	Duke Energy Carolinas, LLC and Du	uke Energy Progre	ss, LLC			
	Docket No. E-100, Sub 147					
	Exhibit A, p. 6 of pdf, shows the original CBA proposed by DEC after the Commission accepted its SGTP. P. 10 lists DEP's initial costs/benefits of A					
Document:	Order	3/29/2017	https://e9radar.link/9lfr			
	Order Accepting Smart Grid Techn	ology Plans				
	Provides great overview of utili	ities' smart grid pla	ans and accepts the plans			
Document:	DEC SGTP 2016	10/3/2016	https://e9radar.link/z46g			
	Duke Energy Carolinas 2016 Smart	Grid Technology F	Plan			
	P. 35 explains the AMI project, p. 3 explains that AMI replacement is a priority					
Document:	DEP SGTP 2016	10/3/2016	https://e9radar.link/loqt			
	Duke Energy Progress 2016 Smart	Grid Technology P	lan			
	P. 29 summarizes AMI deploym 3 explains that AMI replacemen		o than the DEC version), p.			
y / Holding Com	oany		Analysis			

Utility	/ Holding Company				Analysis
Virgin	ia Electric & Power Dominion				Summary
\$B	Class	Year	ben/cost/net	app./deny/set/pend	AMI <u>Meters</u>
\$0.4	Integrated				4,951

Summary In October 2014, in compliance with commission rules, Dominion North Carolina Power filed its Smart Grid Technology Plan. Dominion noted that it installed 260,000 smart meters by 2009 and would install up to 2% of its North Carolina territory by 2019. Dominion did not make a formal business proposal to fully deploy AMI.

Notable Resources: SGTP approval: https://e9radar.link/pbrw

Proceeding:	Year	Туре	url
Rulemaking for Electric Meters (AMI)	2017	Rulemaking	https://e9radar.link/m9t2x
E-100 Sub 153			

Description:

In August 2017, the commission opened this docket to seek comments on protecting modern grid technology from cyber attacks. The commission also requested input on the use of a third-party to audit utility AMI communications.

Document: Order initiating proceeding

8/21/2017

https://e9radar.link/ksf4o

Order initiating proceeding

Order establishing the rulemaking, scope, and discussing state history with AMI and data.

NH

In 2012, the New Hampshire legislature passed a smart meter opt-in rule, SB-266-FN, that mandates utilities obtain written consent of the person or person who owns the home/business before installing a smart meter. In July 2015, HB 614 was enacted to implement goals of New Hampshire's 10-year energy strategy. This bill required the commission to open a docket on grid modernization, which included AMI-specific analysis, before August 2015. In April 2016, the PUC directed a working group to consider advanced meter technology and functionalities. The 2019 staff recommendation concluded that utilities may offer opt-in interval metering services and conduct a cost/benefit analyses of AMI. This proceeding determined that AMR was sufficient to realize other smart grid capabilities. SB 284, signed into law in July 2019, mandated the creation of a multi-use, online data platform for New Hampshire opt-in customers to view their energy usage. The state's three IOUs were directed to develop the database: Eversource, Liberty, and Unitil.

Notable Resources: SB 284: https://e9radar.link/hyi

Utility	/ Holding Company				Analysis
Public	c Service Company of New Hampshire	Eversource			Detailed
\$B	Class	Year	ben/cost/net	app./deny/set/pend	AMI <u>Meters</u>
\$1.0	Restructured	2015			

Summary In response to legislation directing an investigation of grid modernization, Public Service Co. of New Hampshire (Eversource) filed plans which included a petition for AMI deployment. In September 2019, after several years of commission-run stakeholder processes, commission staff issued a recommendation for an AMI opt-in policy. Staff noted that they do not see the need for full AMI as a foundational technology for the state's grid modernization goals.

Proceeding:	Year	Туре	url
New Hampshire Grid Modernization <i>IR 15-296</i>	2015	Rulemaking	http://e9radar.link/2qvd

Description:

This docket was opened in response to HB 614 to house the staff-run investigation into grid modernization. In addition to hosting working groups and publishing a Report in 2018, Staff researched other grid modernization dockets. In April 2016, a working group was established to investigate advanced metering technology. In January 2019, staff issued a recommendation that each utility submit Integrated Distribution Plans with 10-year roadmaps and 5-year implementation plans. Staff noted that in the short-term, AMI does not appear to be cost effective, and opt-in interval metering and behind-the-meter technologies should meet current needs. Staff recommended that a cost/benefit analysis be conducted to determine the appropriate level of AMF before the deployment of any new meters.

NH

Document: January Staff Recommendation 1/31/2019 https://e9radar.link/n9o

Staff Recommendation or

on Grid Modernization

P. 42 addresses AMF and the conclusion to support an opt-in approach, p. 45 describes the recommended Distribution Implementation Plan costeffectiveness framework (including quantitative and qualitative analyses), p. 53-55 lists metering options and associated technology, objectives of grid mod listed on p. 10

Document:Initial Report3/20/2017http://e9radar.link/r5xn

Grid Modernization in New Hampshire Report to the New Hampshire Public Utilities Commission From the Grid Modernization Working Group

Initial findings from NH working groups. P. 13 discusses rate design recommendations.

Utility / Holding Company

Analysis

Unitil	Energy Systems Unitil				AMI
\$B	Class	Year	ben/cost/net	app./deny/set/pend	Meters
\$0.2	Restructured				

Proceeding:	Year	Туре	url
New Hampshire Grid Modernization <i>IR 15-296</i>	2015	Rulemaking	http://e9radar.link/2qvd

Description:

This docket was opened in response to HB 614 to house the staff-run investigation into grid modernization. In addition to hosting working groups and publishing a Report in 2018, Staff researched other grid modernization dockets. In April 2016, a working group was established to investigate advanced metering technology. In January 2019, staff issued a recommendation that each utility submit Integrated Distribution Plans with 10-year roadmaps and 5-year implementation plans. Staff noted that in the short-term, AMI does not appear to be cost effective, and opt-in interval metering and behind-the-meter technologies should meet current needs. Staff recommended that a cost/benefit analysis be conducted to determine the appropriate level of AMF before the deployment of any new meters.

Document: January Staff Recommendation 1/31/2019 https:/

https://e9radar.link/n9o

Staff Recommendation on Grid Modernization

P. 42 addresses AMF and the conclusion to support an opt-in approach, p. 45 describes the recommended Distribution Implementation Plan costeffectiveness framework (including quantitative and qualitative analyses), p. 53-55 lists metering options and associated technology, objectives of grid mod listed on p. 10

NH

Document: Initial Report

3/20/2017

http://e9radar.link/r5xn

Grid Modernization in New Hampshire Report to the New Hampshire Public Utilities Commission From the Grid Modernization Working Group

Initial findings from NH working groups. P. 13 discusses rate design recommendations.

NJ

The New Jersey Board of Public Utilities (BPU) created a Master Plan goal in 2011 to expand smart meters and time variant pricing, and in 2015 the board called for a re-evaluation of smart meter specifications, standards, security, and cost/benefit analyses. The BPU also recommended that distribution automation and smart grid technologies complement smart meter deployments. In 2017, the BPU called for a moratorium on AMI deployment until the results of the Rockland Electric pilot project were analyzed. In July 2018, BPU staff directed Jersey Central Power & Light, Public Service Electric & Gas and Atlantic City Electric to file AMI CBAs in order to address storm response issues. New Jersey's stakeholder-led draft 2019 Energy Master Plan, published in June 2019, reaffirmed state support for AMI deployment in order to achieve clean energy goals. In February 2020, the BPU lifted the moratrium on AMI and ordered the state's largest IOUs (PSE&G, ACE, and JCP&L) to file or update AMI plans by August 2020.

Notable Resources: 2015 Plan: https://e9radar.link/sr9e Staff Report (winter storms): https://e9radar.link/sccl GE Report for BPU: https://e9radar.link/v4li Order lifting mortatorium: https://e9radar.link/8923f Order Lifting Moratorium: https://e9radar.link/bebd5

Utility / Holding Company

Public Service Electric & Gas (PSEG) PSEG					Detailed
\$B	Class	Year	ben/cost/net	app./deny/set/pend	AMI <u>Meters</u>
\$3.7	Restructured	2018	• • •		15,062

Summary In September 2018, PSE&G submitted its six-year, \$4B Clean Energy Future plan, which included an "Energy Cloud" program to install 2.2M smart meters. The Energy Cloud tranche estimated \$800M for the smart meter investment, and \$1.7B in benefits (net benefits of \$937M) over 20 years. PSE&G submitted its application despite the moratorium on AMI development set by the BPU in August 2017, and the company stated several reasons the moratorium should be lifted. The Energy Cloud program was described as a foundational component of the company's transition towards a smart utility.

Notable Resources: News Release: https://e9radar.link/k11u

Proceeding:	Year	Туре	url
PSE&G Clean Energy Future Cloud	2018	AMI Proposal	https://e9radar.link/3wq6
Program <i>E018101115</i>			

Description:

In September 2018, Public Service Gas and Electric Company (PSE&G) filed its Clean Energy Future plan (CEF). The comprehensive proposal requested a total of \$2.8B for efficiency initiatives. At the request of the BPU, PSE&G separated the three primary programs of the CEF into different cases (EE, EV and storage, and the Energy Cloud). The Energy Cloud portion contained a 5-year, \$800B program designed to implement AMI. Primary benefits included visibility into the distribution system, outage management, and restoration improvements. \$1.73B total benefits were estimated from this tranche of the CEF.

NJ

Analysis

Document: Verified Petition

10/11/2018

https://e9radar.link/ugfi

Verified Petition of Public Service Electric and Gas Company

Petition which explains CEF and the Energy Cloud. P.7-11 overviews the AMI portion of the plan, p. 56 of pdf overviews business case; full business case in schedule GD-CEF-EC-2, p.142-147 of pdf

Utility	/ Holding Compan	У	Analysis
Rockl	and Electric Co		AMI Meters
\$B	Class	Year ben/cost/net app./deny/set/pend	Meters
\$0.2	Restructured		

Proceeding:	Year	Туре	url
Rockland Electric AMI Program	2016	AMI Proposal	http://e9radar.link/k4fs
E016060524			

Description:

In May 2016, Rockland Electric Co. filed a rate case (case no. ER16050428) which included a request to deploy AMI. Following a BPU order, Rockland Electric Co. opened up a docket to address its AMI portion. The request sought pre-approval to remove and replace 74,000 existing meters with AMI over a 3-year period (2017-2019). Rockland Electric did not request cost recovery or file an estimated cost cap, though costs were estimated at \$32.2M. The majority of cost savings were from meter reading elimination (\$22.3M), and cumulative benefits valued at \$82M. Net benefits were estimated at \$49.9M. The request included allowance of \$8.9M of stranded costs for retired meters in a future rate case.

Document: Brief

https://e9radar.link/vkfz

Initial Brief on Behalf of Division of Rate Counsel

Overviews the case; p. 4-6 provides case background and facts

NM

In 2006, the Public Regulation commission required all New Mexico utilities to file AMI reports. In utility AMI proposals, the commission cited customer health concerns as a reason for smart meter rejection, as the technology, "does not promote the public interest."

Utility	/ Holding Company				Analysis
Publi	c Service Company of Ne	w Mexico PNM Resources			Detailed
\$B	Class	Year	ben/cost/net	app./deny/set/pend	AMI <u>Meters</u>
\$1.0	Integrated	2016			0
•					

Summary In February 2016, PNM proposed an AMI installation project. PNM described manual meter deficiencies and a series of failed tests. In March 2018, the application was recommended for denial, citing a lack of several components: energy efficiency considerations, public participation process, public benefit (esp. financial savings), evaluation of alternatives, options for health-concerned customers, proximity to other rate-increases, and other categories. In May 2017, PNM filed a request in the same docket for allowance to issue a new RFP to update its cost-benefit analysis, which updated the cost of the project to \$95.1M.

Proceeding:	Year	Туре	url
PNM AMI Program	2015	AMI Proposal	http://e9radar.link/tepc
15-00312-UT			

Description:

PNM proposed a project to retire all of its existing electricity consumption and demand meters and replace with AMI meters and equipment. The case cited a mandated PNM White Paper from 2006 which investigated AMI rollout. The presented CBA was did not contain quantified benefits. PNM's application was denied 2 years later due to lack of several components: energy efficiency considerations, public participation process, public benefit (esp. financial savings), evaluation of alternatives, options for health-concerned customers, and other categories.

Document: Recommended Decision

3/19/2018

https://e9radar.link/uid

Recommended Decision

Recommends denial of application. Reasons for denial are organized by headers.

Document: Application

2/26/2016

https://e9radar.link/2z1

PNM Application for Approval of Advanced Metering Infrastructure Project, Advice Notice No. 521, Ninth Revised Rate No. 16 and Requests for Variance, with Supporting Testimony and Exhibits, to be filed in Docket No. 15-00312-UT

CBA on p. 206-210 of pdf (Exhibit HEM-2). P. 9-11 of pdf summarizes technology, rate recovery, operational benefits, etc. P. 111 of pdf, Teague Testimony, explains costs; P. 116 of pdf begins benefits. Testimony of Henry Monroy, p. 183 of pdf, describes the CBA. Ortiz Testimony, p. 42 of pdf, summarizes benefits and qualitative benefits

NM



	/ Holding Com					Analys
South	western Public S	Service Xcel				Summa
B	Class		Year	ben/cost/net	app./deny/set/pend	AMI <u>Meters</u>
\$0.4	Integrated					2
Summ	interest in ci would conti	reating pilot projec nue evaluation of t rn Public Service C	ts or initiati heir previou	ng full deployment s project. In 2019,	PS cited the commissions, but SPS determined the parent company o goal of full AMI deploy	l they f
	Notable Res Testimony: ł	ources: https://e9radar.link,	/hao			
	Proceeding:	:	Year	Туре		url
	Southwester 15-00139-07		2015	Reference	http://e9rada	r.link/xgfl
	Description:					
	In May 2014				sideration of and defer	
	In May 2014 AMI deploy further test and more fi	ment. The commis ing, especially due nite cost/benefits	sion and tes to its select	timony alike agree ed meter variety. I were suggested.	e that SPS needed to c Larger pilot projects, si	onduct tudies,
	In May 2014 AMI deploy further test and more fi	ment. The commis ing, especially due inite cost/benefits AMI Testimony	sion and tes to its select calculations	timony alike agree ed meter variety. I were suggested. 11/9/2015	e that SPS needed to c	onduct tudies,
	In May 2014 AMI deploy further test and more fi	ment. The commis ing, especially due nite cost/benefits	sion and tes to its select calculations	timony alike agree ed meter variety. I were suggested. 11/9/2015	e that SPS needed to c Larger pilot projects, si	onduct tudies,
	In May 2014 AMI deploy further test and more fi	ment. The commis ing, especially due inite cost/benefits AMI Testimony Direct Testimony P. 75 cites nee	sion and tes to its select calculations of Evan D. E ed for testing	timony alike agree ed meter variety. I were suggested. 11/9/2015 Evans	e that SPS needed to ca Larger pilot projects, si https://e9rada roject; also cites costs a	onduct tudies, ır.link/hao
	In May 2014 AMI deploy further test and more fi	ment. The commis ing, especially due inite cost/benefits AMI Testimony Direct Testimony P. 75 cites nee -55M. P. 77 no	sion and tes to its select calculations of Evan D. E ed for testing	timony alike agree ed meter variety. I were suggested. 11/9/2015 Evans g of current AMI pr	e that SPS needed to ca Larger pilot projects, si https://e9rada roject; also cites costs a	onduct tudies, nr.link/hao at \$35
	In May 2014 AMI deploy further test and more fi Document:	ment. The commis ing, especially due inite cost/benefits AMI Testimony Direct Testimony P. 75 cites nee -55M. P. 77 no Report	sion and tes to its select calculations of Evan D. E ed for testing tes Commis	timony alike agree ed meter variety. I were suggested. 11/9/2015 Evans g of current AMI pr sion request for la	e that SPS needed to ca Larger pilot projects, si https://e9rada roject; also cites costs a rger pilot project. https://e9rada	onduct tudies, ır.link/hao at \$35
	In May 2014 AMI deploy further test and more fi Document:	ment. The commis ing, especially due inite cost/benefits AMI Testimony Direct Testimony P. 75 cites nee -55M. P. 77 no Report	sion and tes to its select calculations of Evan D. E ed for testing tes Commis 510.12 Comp	timony alike agree ed meter variety. I were suggested. 11/9/2015 Evans g of current AMI pr sion request for la 4/30/2018 bliance PNM's Annu	e that SPS needed to ca Larger pilot projects, si https://e9rada roject; also cites costs a rger pilot project. https://e9rada	onduct tudies, nr.link/hao at \$35
	In May 2014 AMI deploy further test and more fi Document:	ment. The commis ing, especially due inite cost/benefits AMI Testimony Direct Testimony P. 75 cites nee -55M. P. 77 no Report NMPRC Rule 17.3.	sion and tes to its select calculations of Evan D. E ed for testing tes Commis 510.12 Comp	timony alike agree ed meter variety. I were suggested. 11/9/2015 Evans g of current AMI pr sion request for la 4/30/2018 bliance PNM's Annu	e that SPS needed to ca Larger pilot projects, si https://e9rada roject; also cites costs a rger pilot project. https://e9rada	onduct tudies, nr.link/hao at \$35
	In May 2014 AMI deploy further test and more fi Document:	ment. The commis ing, especially due inite cost/benefits AMI Testimony Direct Testimony P. 75 cites nee -55M. P. 77 no Report NMPRC Rule 17.3.	sion and tes to its select calculations of Evan D. E ed for testing tes Commis 510.12 Comp	timony alike agree ed meter variety. I were suggested. 11/9/2015 Evans g of current AMI pr sion request for la 4/30/2018 bliance PNM's Annu	e that SPS needed to ca Larger pilot projects, si https://e9rada roject; also cites costs a rger pilot project. https://e9rada	onduct tudies, r.link/hao at \$35
	In May 2014 AMI deploy further test and more fi Document:	ment. The commis ing, especially due inite cost/benefits AMI Testimony Direct Testimony P. 75 cites nee -55M. P. 77 no Report NMPRC Rule 17.3.	sion and tes to its select calculations of Evan D. E ed for testing tes Commis 510.12 Comp	timony alike agree ed meter variety. I were suggested. 11/9/2015 Evans g of current AMI pr sion request for la 4/30/2018 bliance PNM's Annu	e that SPS needed to ca Larger pilot projects, si https://e9rada roject; also cites costs a rger pilot project. https://e9rada	onduct tudies, ır.link/hao at \$35



NV

In 2006, the Nevada commission directed Nevada Energy to study the costs and benefits of smart meter deployment from the neighboring utility Southern California Edison. Three years later, the commission continued to request smart meter deployment from Nevada Energy sister companies in the review of their SGIG application.

Notable Resources: PUC Website: https://e9radar.link/ad5

	y / Holding Com da Power MidAn	-				Anal
		herican				Deta AMI
3 -	Class		Year	ben/cost/net	app./deny/set/pend	<u>Meters</u>
2.1	Integrated		2010	• •		918,964
mr	Southern Ca smart meter SGIG applica Sierra Pacifi Triennial IRF included AM	alifornia Edison re rs into its service ation in 2009, wl c Power compar P for 2010-2029. 11 rollout, initiall	esidential smart territory. The c hich included pr y (sister compa Within the IRP, y estimated to c	metering progra commission also e rovisions for both anies of NVE). In l the Advanced Se cost \$301M for bo	study costs and bene ims in order to impler expressed support for Nevada Power comp March 2010, NVE filec ervice Delivery initiati ith companies. Nevad 8M SGIG grant given	ment NVE's bany and d its ve la Power's
		ources: e: https://e9rada Summary: https:/		8e		
	Proceeding:	:	Year	Туре		url
	-			51		un
	NV Energy A 14-09015	AMI	2014	Reference	http://e9rada	
	NV Energy A 14-09015 Description:					r.link/g8vn
	NV Energy A 14-09015 Description: This docket Departmen on-site. New other metri	t was opened up t following a rep vada Energy was cs to ensure the	in response to orted fire that r directed to file	concerns from th nay have been ca extensive report	e Reno and Sparks Fi aused by the advance is on meter failures, fi	r.link/g8vn ire ed meter ires, and
	NV Energy A 14-09015 Description: This docket Departmen on-site. New	t was opened up t following a rep vada Energy was cs to ensure the Response	in response to orted fire that r directed to file safety of AMI.	concerns from th may have been ca extensive report 12/22/2014	e Reno and Sparks Fi aused by the advance is on meter failures, fi https://e9rad	r.link/g8vn re ed meter ires, and lar.link/jnfn
	NV Energy A 14-09015 Description: This docket Departmen on-site. New other metri	t was opened up t following a rep vada Energy was cs to ensure the Response	in response to orted fire that r directed to file safety of AMI. filed replaceme	concerns from th nay have been ca extensive report 12/22/2014 ent Volume 2 of th	e Reno and Sparks Fi aused by the advance is on meter failures, fi	r.link/g8vn re ed meter ires, and lar.link/jnfn
	NV Energy A 14-09015 Description: This docket Departmen on-site. New other metri	t was opened up t following a rep vada Energy was cs to ensure the Response NPC and SPPC compliance wit	in response to orted fire that r directed to file safety of AMI. filed replaceme h the Order issu	concerns from th nay have been ca extensive report 12/22/2014 ent Volume 2 of th	e Reno and Sparks Fi aused by the advance is on meter failures, fi https://e9rad ne information filed ir	r.link/g8vn re ed meter ires, and lar.link/jnfn
	NV Energy A 14-09015 Description: This docket Departmen on-site. New other metri	t was opened up t following a rep vada Energy was cs to ensure the Response NPC and SPPC compliance wit NVE's respo	in response to orted fire that r directed to file safety of AMI. filed replaceme h the Order issu	concerns from th nay have been ca e extensive report 12/22/2014 ent Volume 2 of th ied.	e Reno and Sparks Fi aused by the advance is on meter failures, fi https://e9rad ne information filed ir	r.link/g8vn ed meter ires, and lar.link/jnfn
	NV Energy A 14-09015 Description: This docket Departmen on-site. New other metri Document:	t was opened up t following a rep vada Energy was cs to ensure the Response NPC and SPPC compliance wit NVE's respo	in response to orted fire that r directed to file safety of AMI. filed replaceme h the Order issu	concerns from th may have been ca e extensive report 12/22/2014 ant Volume 2 of th red. -related failure an	e Reno and Sparks Fi aused by the advance is on meter failures, fi https://e9rad ne information filed in nd fire data	r.link/g8vn ed meter ires, and lar.link/jnfn

1.97

NV

Proceeding:	Year Type	url

Proceeding:	Year	lype	url
NV Energy Smart Meter	2011	Reference	http://e9radar.link/b512
Complaints			
11-10007			

Description:

This docket was opened to investigate a number of complaints against Nevada Energy's Smart Meter program. Complaints and concerns surround safety, invasion of privacy and data privacy, billing, and other topics. Several customers filed complaints within this docket, and in response NV Energy re-stated the benefits and merits of AMI.

NPC and SPPC filed Reply Comments.

P. 5 describes NVE cyber security plan, p. 6 gives a factual and procedural background, p. 10 explains other security measures,

Notice of Investigation and Notice of Request for Comments and Notice of Workshop set for 12/6/11 issued

Notice of investigation describing general public/Commission concerns

tility	/ Holding Com	oany				Analy
Sierra	Pacific Power C	o MidAmerican				Deta
\$B	Class		Year	ben/cost/net	app./deny/set/pend	AMI <u>Meters</u>
\$0.7	Integrated		2010			343,053
Summ	ary See Nevada	Power for details.				
	Proceeding:		Year	Туре		url
	NV Energy A 14-09015	AMI	2014	Reference	http://e9rada	ar.link/g8vn
	14-09015					
	Description: This docket Departmen on-site. New	t following a reporte /ada Energy was dir	ed fire that ected to fil	may have been ca	e Reno and Sparks F aused by the advance is on meter failures, f	ed meter
	Description: This docket Departmen on-site. New	t following a reporte vada Energy was dir cs to ensure the safe	ed fire that ected to fil	may have been ca	aused by the advance ts on meter failures, f	ed meter ïres, and
	Description: This docket Departmen on-site. New other metri	t following a reporte vada Energy was dir cs to ensure the safe Response	ed fire that ected to fil ety of AMI. d replacem	may have been ca e extensive report 12/22/2014 ent Volume 2 of tl	aused by the advance ts on meter failures, f	ed meter ires, and dar.link/jnfn
	Description: This docket Departmen on-site. New other metri	t following a reporter vada Energy was direct cs to ensure the safe Response NPC and SPPC filect compliance with th	ed fire that ected to fil ety of AMI. d replacem e Order iss	may have been ca e extensive report 12/22/2014 ent Volume 2 of tl	aused by the advance ts on meter failures, f https://e9rac ne information filed in	ed meter ires, and dar.link/jnfn
	Description: This docket Departmen on-site. New other metri	t following a reporter vada Energy was direct cs to ensure the safe Response NPC and SPPC filect compliance with th NVE's response	ed fire that ected to fil ety of AMI. d replacem e Order iss	may have been ca e extensive report 12/22/2014 ent Volume 2 of th sued.	aused by the advance ts on meter failures, f https://e9rac ne information filed in	ed meter ires, and dar.link/jnfn n
	Description: This docket Departmen on-site. New other metri	t following a reporter vada Energy was direct cs to ensure the safe Response NPC and SPPC filect compliance with th NVE's response	ed fire that ected to fil ety of AMI. d replacem e Order iss	may have been ca e extensive report 12/22/2014 ent Volume 2 of tl sued. er-related failure a	aused by the advance ts on meter failures, f https://e9rac ne information filed in nd fire data	ed meter ires, and dar.link/jnfn n

NV

NY

New York utilities typically propose AMI in rate cases. The Reforming the Energy Vision (REV) strategy encourages clean energy innovation and challenges utilities with a variety of objectives, especially the goal to reduce carbon emissions by 80% in 2050. In the REV proceeding, the PSC determined that AMI "encourages" demand response, energy efficiency, DER, and also enables some of the Distributed System Platform functionalities. In July 2016, the PSC issued an order creating a Distributed System Implementation Plan (DSIP) framework which required utilities to disclose information about AMI deployment over the next five years. Subsequent utility DSIP filings contain summaries of AMI deployment status and other integrated technologies. All New York AMI proposals are required to follow a strict BCA template and procedure, which was finalized in the REV proceeding.

Notable Resources:

NY REV Website: https://e9radar.link/ssoj REV Docket : https://e9radar.link/465s DSIP Docket: https://e9radar.link/amxk

Utility	Utility / Holding Company				
Conso	olidated Edison ConEd				Detailed
\$B	Class	Year	ben/cost/net	app./deny/set/pend	AMI <u>Meters</u>
\$8.0	Restructured	2015	• • •		

Summary Consolidated Edison (ConEd) began an AMI pilot project in 2010. ConEd proposed a system-wide rollout of 3.6M advanced electric meters, in addition to 1.2M gas meters, in their 2015 rate case. In June 2015, the commission approved the rate case with the stipulation that ConEd form an AMI collaborative and write an AMI business case. Once the business case was produced in October 2015, the commission further requested a customer engagement plan in addition to an updated CBA which reflects a new statewide template. An updated BCA framework was filed in August 2016.

Notable Resources: AMI Business Plan: https://e9radar.link/70g

Proceeding:	Year	Туре	url
ConEd 2017 Rate Case	2016	Cost Recovery	http://e9radar.link/ix0j
16-E-0060			

Description:

In January 2016, Consolidated Edison petitioned the PSC for a 5.8% increase in electricity rates, citing the AMI rollout as a driver. This case was initiated as the AMI business plan and other elements of the 2015 rate case (docket no. 15-E-0050) were still being deliberated. Many of the cited benefits, charts, and plans were previously listed in the 2015 rate case.

Document: Testimony

1/29/2016

https://e9radar.link/7hv

10 - AMI Testimony

Program overview, CBA, etc. p. 13 describes the system-wide deployment of AMI, p. 27 lists customer benefits, p. 32 lists environmental benefits, p. 33 cites energy usage reduction

Document: Report

4/30/2019

https://e9radar.link/0zm

AMI Metrics Report

Summarizes the implementation of AMI deployment

Proceeding:	Year	Туре	url
ConEd 2015 Rate Case	2015	AMI Proposal	http://e9radar.link/eut7
15-E-0050			

Description:

In January 2015, ConEd filed amendments to its tariff schedules, requesting \$368M for the rate year ending in 2016. \$68M of projected capital expenditures in 2016 were be dedicated to its AMI program. The plan calls for deploying AMI in 3 phases: 1) Planning including RFPs and Vendor selection in 2015, 2) Communications and IT Work in 2016, 3) Implementation 2017-2022. The joint proposal recommended that the commission approve capital expenditures in addition to the development of an AMI Business Plan, informed by an AMI Collaborative. After this rate case was approved in 2015, the AMI Business Plan was presented and approved in March, 2016. In the March 2016 Order, the commission also approved the ConEd AMI deployment with a spending cap of \$1.28B.

Document: Updated BCA short	8/1/2016	https://e9radar.link/raf
-----------------------------	----------	--------------------------

BCA Framework Summary

More concise version of the Matrix. Filed by itself without explanation of categories. Reference AMI Business Plan for details.

Document: Order

3/17/2016 ht

https://e9radar.link/741

Order Approving Advanced Metering Infrastructure Business Plan Subject To Conditions

P. 55 of pdf shows current BCA. P. 50 summaries approval of business plan with stipulations, esp. to update its CBA using a new Commission Framework, testimony related to follow-up metrics, to create a Customer Engagement Plan, file privacy assessment and data privacy policies, pilot projects, and further tariff amendments for opt-out customers

Document: AMI Business Plan

10/15/2015

https://e9radar.link/70g

Advanced Metering Infrastructure Business Plan

P. 40 features CBA summary, p. 43 describes methodology, p. 51
summarizes benefits, p. 52 summarizes costs. P. 4 lists customer benefits, p. 14 lists statewide REV benefits, p. 42 lists additional benefits, p. 38 explains research of six other utilities. P. 76 of pdf starts the TVP Analysis

Document: Updated BCA 8/1/2016 https://e9radar.link/m3q

BCA Framework Matrix

The Commission required that ConEd use the template they approved in Case No. 14-M-0101; this document shows societal cost test. Filed by itself without explanation of categories.

Document: Engagement Plan

7/29/2016

https://e9radar.link/vzx

AMI Customer Engagement Plan

D		/ /	
Document:	Comments	12/21/2015	https://e9radar.link/c
	City Of New York Comments C Inc.'s Advanced Metering Infra		
	City of New York comment	s; provide a good su	Immary of AMI proposal
Document:	Order	6/19/2015	https://e9radar.link/
	Order Accepting Terms to Exte	end Electric Rate Pla	in
	P. 38-40 discuss the creation	on of the AMI Collab	orative
Document:	Testimony	1/30/2015	https://e9radar.link/
	Electric Infrastructure and Ope	rations Panel- Electi	ric
	P. 324 explains AMI initiativi implementation plan, and r		o develop more analyses, a
Proceeding:	Year	Туре	
Reforming tl <i>14-M-0101</i>	he Energy Vision (REV) 2014	Rulemaking	http://e9radar.link/e4
Description:			
Energy Visi major NY u	on. AMI deployment supports s tilities filed comments or report o System Implementation Plans	everal of the initiativ s in this proceeding.	New York utilities also file
Energy Visi major NY u Distributior	on. AMI deployment supports s tilities filed comments or report	everal of the initiativ s in this proceeding.	res listed in REV, and all New York utilities also file of which included AMI pla
Energy Visi major NY u Distributior	on. AMI deployment supports s tilities filed comments or report System Implementation Plans	everal of the initiativ s in this proceeding. in this docket, some 9/22/2014	res listed in REV, and all New York utilities also file of which included AMI pla
Energy Visi major NY u Distributior	on. AMI deployment supports s tilities filed comments or report System Implementation Plans Comments New York State Electric & Gas	everal of the initiativ s in this proceeding. in this docket, some 9/22/2014 Corporation and	ves listed in REV, and all New York utilities also file of which included AMI pla https://e9radar.link/p
Energy Visi major NY u Distributior	on. AMI deployment supports s tilities filed comments or report o System Implementation Plans Comments New York State Electric & Gas Rochester Gas and Electric Co	everal of the initiativ s in this proceeding. in this docket, some 9/22/2014 Corporation and rporation Track One	res listed in REV, and all New York utilities also file of which included AMI pla https://e9radar.link/p Comments on AMI
Energy Visi major NY u Distributior	on. AMI deployment supports s tilities filed comments or report System Implementation Plans Comments New York State Electric & Gas	everal of the initiativ s in this proceeding. in this docket, some 9/22/2014 Corporation and rporation Track One	ves listed in REV, and all New York utilities also file of which included AMI pla https://e9radar.link/p
Energy Visi major NY u Distributior	on. AMI deployment supports s tilities filed comments or report System Implementation Plans Comments New York State Electric & Gas Rochester Gas and Electric Co NYSEG summarizes AMI be One Comments	everal of the initiativ s in this proceeding. in this docket, some 9/22/2014 Corporation and rporation Track One	res listed in REV, and all New York utilities also file of which included AMI pla https://e9radar.link/p Comments on AMI licability to the Staff Track
Energy Visi major NY u Distribution Document:	on. AMI deployment supports s tilities filed comments or report System Implementation Plans Comments New York State Electric & Gas Rochester Gas and Electric Co NYSEG summarizes AMI be One Comments	everal of the initiativ s in this proceeding. in this docket, some 9/22/2014 Corporation and rporation Track One enefits and their appl 7/29/2016	res listed in REV, and all New York utilities also file of which included AMI pla https://e9radar.link/p Comments on AMI licability to the Staff Track https://e9radar.link/k
Energy Visi major NY u Distribution Document:	on. AMI deployment supports s tilities filed comments or report o System Implementation Plans Comments New York State Electric & Gas Rochester Gas and Electric Co NYSEG summarizes AMI be One Comments Proposal	everal of the initiativ s in this proceeding. in this docket, some 9/22/2014 Corporation and rporation Track One enefits and their appl 7/29/2016 r of New York, Inc. ar	res listed in REV, and all New York utilities also file of which included AMI pla https://e9radar.link/p Comments on AMI licability to the Staff Track https://e9radar.link/k nd Orange and Rockland
Energy Visi major NY u Distribution Document:	on. AMI deployment supports s tilities filed comments or report System Implementation Plans Comments New York State Electric & Gas Rochester Gas and Electric Col NYSEG summarizes AMI be One Comments Proposal Consolidated Edison Company Utilities, Inc. submit their Adva	everal of the initiativ s in this proceeding. in this docket, some 9/22/2014 Corporation and rporation Track One enefits and their appl 7/29/2016 r of New York, Inc. an nced Metering Infras	res listed in REV, and all New York utilities also file of which included AMI pla https://e9radar.link/p Comments on AMI licability to the Staff Track https://e9radar.link/k nd Orange and Rockland
Energy Visi major NY u Distribution Document:	on. AMI deployment supports s tilities filed comments or report System Implementation Plans Comments New York State Electric & Gas Rochester Gas and Electric Col NYSEG summarizes AMI be One Comments Proposal Consolidated Edison Company Utilities, Inc. submit their Adva Engagement Plan	everal of the initiativ s in this proceeding. in this docket, some 9/22/2014 Corporation and rporation Track One enefits and their appl 7/29/2016 r of New York, Inc. an nced Metering Infras	res listed in REV, and all New York utilities also file of which included AMI pla https://e9radar.link/p Comments on AMI licability to the Staff Track https://e9radar.link/k nd Orange and Rockland structure Customer
Energy Visi major NY u Distribution Document:	on. AMI deployment supports s tilities filed comments or report o System Implementation Plans Comments New York State Electric & Gas Rochester Gas and Electric Con NYSEG summarizes AMI be One Comments Proposal Consolidated Edison Company Utilities, Inc. submit their Adva Engagement Plan ConEd AMI Customer Enga	everal of the initiativ s in this proceeding. in this docket, some 9/22/2014 Corporation and rporation Track One enefits and their appl 7/29/2016 r of New York, Inc. an nced Metering Infras gement Plan 1/21/2016	res listed in REV, and all New York utilities also file of which included AMI pla https://e9radar.link/p Comments on AMI licability to the Staff Track https://e9radar.link/k nd Orange and Rockland structure Customer
Energy Visi major NY u Distribution Document:	on. AMI deployment supports s tilities filed comments or report o System Implementation Plans Comments New York State Electric & Gas Rochester Gas and Electric Col NYSEG summarizes AMI be One Comments Proposal Consolidated Edison Company Utilities, Inc. submit their Adva Engagement Plan ConEd AMI Customer Enga	everal of the initiativ s in this proceeding. in this docket, some 9/22/2014 Corporation and rporation Track One enefits and their appl 7/29/2016 f of New York, Inc. an nced Metering Infras gement Plan 1/21/2016 Cost Framework	res listed in REV, and all New York utilities also file of which included AMI pla https://e9radar.link/p Comments on AMI licability to the Staff Track https://e9radar.link/k nd Orange and Rockland structure Customer https://e9radar.link/nd
Energy Visi major NY u Distribution Document: Document:	on. AMI deployment supports s tilities filed comments or report o System Implementation Plans Comments New York State Electric & Gas Rochester Gas and Electric Col NYSEG summarizes AMI be One Comments Proposal Consolidated Edison Company Utilities, Inc. submit their Adva Engagement Plan ConEd AMI Customer Enga BCA Order Order Establishing the Benefit This order established a BC	everal of the initiativ s in this proceeding. in this docket, some 9/22/2014 Corporation and rporation Track One enefits and their appl 7/29/2016 f of New York, Inc. an nced Metering Infras gement Plan 1/21/2016 Cost Framework	res listed in REV, and all New York utilities also file of which included AMI pla https://e9radar.link/p Comments on AMI licability to the Staff Track https://e9radar.link/k nd Orange and Rockland structure Customer https://e9radar.link/nd quently required for major
Energy Visi major NY u Distribution Document: Document:	on. AMI deployment supports s tilities filed comments or report o System Implementation Plans Comments New York State Electric & Gas Rochester Gas and Electric Col NYSEG summarizes AMI be One Comments Proposal Consolidated Edison Company Utilities, Inc. submit their Adva Engagement Plan ConEd AMI Customer Enga BCA Order Order Establishing the Benefit This order established a BC REV-related initiatives	everal of the initiativ s in this proceeding. in this docket, some 9/22/2014 Corporation and rporation Track One enefits and their appl 7/29/2016 of New York, Inc. ar nced Metering Infras gement Plan 1/21/2016 Cost Framework A framework subsect	res listed in REV, and all New York utilities also file of which included AMI pla https://e9radar.link/p Comments on AMI licability to the Staff Track https://e9radar.link/k nd Orange and Rockland structure Customer https://e9radar.link/nd quently required for major https://e9radar.link/o

\$8 Year ben/cost/net_app./deny/set/pend AM \$3.6 Other 2016 • • • • • • • • • • • • • • • • • • • • • • • • •	-	u Power Aut					Deta
 \$3.6 Other 2016 • • • • 2016 • • • • • 2016 • • • • • 2016 • • • • • 2016 • • • • • 2016 • • • • • 2016 • • • • • 2016 • • • • • 2016 • • • • • 2016 • • • • • 2016 • • • • • 2016 • • • • • 2016 • • • • • 2016 • • • • • 2016 • • • • • 2016 • • • • • 2016 • • • • • 2016 • • • • • • 2016 • • • • • • • • • • • • • • • • • • •			nonty F3EG	Voor	bon/cost/pot	ann /danu/cat/nand	AMI
Summary In 2010, Long Island Power Authority (LIPA) began installing a Smart Energy Corridor which was funded in part through a SGIG. The corridor project included smart meters, monitoring equipment, and DA. In 2014, LIPA proposed to deploy 25,000 AMI meters in its annual Utility 2.0 filing. In its 2017 Utility 2.0 Update, LIPA instituted a formal, long-term phased approach to AMI. CBAs were proposed in both the 2017 and 2018 cases. In its 2019 Update, LIPA instituted a formal, long-term phased approach to AMI. CBAs were proposed in both the 2017 and 2018 cases. In its 2019 Update, LIPA instituted a formal, long-term phased approach to AMI. CBAs were proposed in both the 2017 and 2018 cases. In its 2019 Update, LIPA proposed to replace 250,000 meters per year through 2022. Notable Resources: Priot: https://e9radar.link/Yojr SGIG: https://e9radar.link/Yojr SGIG: https://e9radar.link/Yojr Sold Discrete: Notable Resources: Proceeding: Year UPA/PSE&G 2015 Rate Case 2015 Reference http://e9radar.link/yir 15-00262 Description: In January 2015, LIPA (and its service provider, PSE&G) filed for a three-year, \$221M rate increase. In its application, LIPA proposed to deploy 25,000 meters to large industrial customers in addition to a phased, full deployment of AMI to the rest of its service territory. The DPS recommended a subsequent AMI filing through LIPA's Utility 2.0 plans. Document: Defer 9/3/2015 https://e9radar.link/ubit Rebuttal Testimony 6/4/2015	\$76				ben/cost/net	app./deny/set/pend	Meters
 which was funded in part through a SGIG. The corridor project included smart meters, monitoring equipment, and DA. In 2014, LIPA proposed to deploy 25,000 AMI meters in its annual Utility 2.0 filing. In its 2017 Utility 2.0 Update, LIPA instituted a formal, long-term phased approach to AMI. CBAs were proposed in both the 2017 and 2018 cases. In its 2019 Update, LIPA instituted a formal, long-term phased approach to AMI. CBAs were proposed in both the 2017 and 2018 cases. In its 2019 Update, LIPA instituted a formal, long-term phased approach to AMI. CBAs were proposed in both the 2017 and 2018 cases. In its 2019 Update, LIPA instituted a formal, long-term phased approach to AMI. CBAs were proposed in both the 2017 and 2018 cases. In its 2019 Update, LIPA instituted a formal, long-term phased approach to AMI. CBAs were proposed to the 2017 and 2018 cases. In its 2019 Update, 2015 Rate Case 2015 Reference http://e9radar.link/ylrg 15-00262 Description: In January 2015, LIPA (and its service provider, PSE&G) filed for a three-year, \$221M rate increase. In its application, LIPA proposed to deploy 25,000 meters to large industrial customers in addition to a phased, full deployment of AMI to the rest of its service territory The DPS recommended a subsequent AMI filing through LIPA's Utility 2.0 plans. Document: Defer 9/3/2015 https://e9radar.link/joi. Brief on Exceptions on Behalf of The Long Island Power Authority P. 10 cites LIPA's agreement to defer AMI plans until 2015 Utility 2.0 filing Costs, etc.), p. 23 details the implementation plan. P. 26 lists quantitative benefits, p. 28 lists REV benefits, p. 32 has technology details Proceeding: Year Type wr Type wr LIPA/PSE&G Utility 2.0 Zo14 AMI Proposal http://e9radar.link/4mu 14-01299 Description: This docket contains LIPA's annual "Long Range/Utility 2.0" filings, which include the evolution of their AMI plans. LIPA filed its first full deployment plan and CBA in September 20	00				• • •		
SGIG: https://e9radar.link/10jf Proceeding: Year Type ut/ LIPA/PSE&G 2015 Rate Case 2015 Reference http://e9radar.link/ylry Jo-0262 Description: In January 2015, LIPA (and its service provider, PSE&G) filed for a three-year, \$221M rate increase. In its application, LIPA proposed to deploy 25,000 meters to large industrial customers in addition to a phased, full deployment of AMI to the rest of its service territory. The DPS recommended a subsequent AMI filing through LIPA's Utility 2.0 plans. Document: Defer 9/3/2015 https://e9radar.link/joc Brief on Exceptions on Behalf of The Long Island Power Authority P. 10 cites LIPA's agreement to defer AMI plans until 2015 Utility 2.0 filing Document: Testimony 6/4/2015 https://e9radar.link/dot Rebuttal Testimony of Customer Services Panel P. 19 lists AMI benefits, P. 22 shows financial summary (savings, capital costs, etc.), p. 23 details the implementation plan. P. 26 lists quantitative benefits, p. 28 lists REV benefits, p. 32 has technology details Proceeding: Year Type url UPA/PSE&& Utility 2.0 2014 AMI Proposal http://e9radar.link/dot IPA/PSE&B Utility 2.0 2014 AMI Proposal http://e9radar.link/dot IPA/PSE&B Utility 2.0 2014 AMI Proposal http://e9radar.link		which was fu monitoring e annual Utility phased appr Update, LIPA	unded in part throug equipment, and DA. y 2.0 filing. In its 20 oach to AMI. CBAs A proposed to repla	gh a SGIG. In 2014, LII 17 Utility 2. were propo	The corridor proje PA proposed to de O Update, LIPA ins osed in both the 20	ct included smart mete eploy 25,000 AMI mete stituted a formal, long-t 017 and 2018 cases. In it	rs, rs in its ærm
LIPA/PSE&G 2015 Rate Case 2015 Reference http://e9radar.link/ylry <i>15-00262</i> Description: In January 2015, LIPA (and its service provider, PSE&G) filed for a three-year, \$221M rate increase. In its application, LIPA proposed to deploy 25,000 meters to large industrial customers in addition to a phased, full deployment of AMI to the rest of its service territory. The DPS recommended a subsequent AMI filling through LIPA's Utility 2.0 plans. Document: Defer 9/3/2015 https://e9radar.link/jox Brief on Exceptions on Behalf of The Long Island Power Authority P. 10 cites LIPA's agreement to defer AMI plans until 2015 Utility 2.0 filing Document: Testimony 6/4/2015 https://e9radar.link/util Rebuttal Testimony of Customer Services Panel P. 19 lists AMI benefits, P. 22 shows financial summary (savings, capital costs, etc.), p. 23 details the implementation plan. P. 26 lists quantitative benefits, p. 28 lists REV benefits, p. 32 has technology details Proceeding: Year Type url LIPA/PSE&G Utility 2.0 2014 AMI Proposal http://e9radar.link/4mu/14-01299 Description: This docket contains LIPA's annual "Long Range/Utility 2.0" filings, which include the evolution of their AMI plans. LIPA filed its first full deployment plan and CEA in September 2017. Cost recovery details are debated in LIPA rate cases, esp. Case No. 15-00262. Document: 2018 Update 6/29/2018							
LIPA/PSE&G 2015 Rate Case 2015 Reference http://e9radar.link/ylry <i>15-00262</i> Description: In January 2015, LIPA (and its service provider, PSE&G) filed for a three-year, \$221M rate increase. In its application, LIPA proposed to deploy 25,000 meters to large industrial customers in addition to a phased, full deployment of AMI to the rest of its service territory. The DPS recommended a subsequent AMI filling through LIPA's Utility 2.0 plans. Document: Defer 9/3/2015 https://e9radar.link/jox Brief on Exceptions on Behalf of The Long Island Power Authority P. 10 cites LIPA's agreement to defer AMI plans until 2015 Utility 2.0 filing Document: Testimony 6/4/2015 https://e9radar.link/util Rebuttal Testimony of Customer Services Panel P. 19 lists AMI benefits, P. 22 shows financial summary (savings, capital costs, etc.), p. 23 details the implementation plan. P. 26 lists quantitative benefits, p. 28 lists REV benefits, p. 32 has technology details Proceeding: Year Type url LIPA/PSE&G Utility 2.0 2014 AMI Proposal http://e9radar.link/4mu/14-01299 Description: This docket contains LIPA's annual "Long Range/Utility 2.0" filings, which include the evolution of their AMI plans. LIPA filed its first full deployment plan and CEA in September 2017. Cost recovery details are debated in LIPA rate cases, esp. Case No. 15-00262. Document: 2018 Update 6/29/2018		Proceeding:		Year	Type		url
In January 2015, LIPA (and its service provider, PSE&G) filed for a three-year, \$221M rate increase. In its application, LIPA proposed to deploy 25,000 meters to large industrial customers in addition to a phased, full deployment of AMI to the rest of its service territory The DPS recommended a subsequent AMI filing through LIPA's Utility 2.0 plans. Document: Defer 9/3/2015 https://e9radar.link/joc Brief on Exceptions on Behalf of The Long Island Power Authority P. 10 cites LIPA's agreement to defer AMI plans until 2015 Utility 2.0 filing Document: Testimony 6/4/2015 https://e9radar.link/ubd Rebuttal Testimony of Customer Services Panel P. 19 lists AMI benefits, P. 22 shows financial summary (savings, capital costs, etc.), p. 23 details the implementation plan. P. 26 lists quantitative benefits, p. 28 lists REV benefits, p. 32 has technology details Proceeding: Year Type url LIPA/PSE&G Utility 2.0 2014 AMI Proposal http://e9radar.link/4mu [*] 14-01299 Description: This docket contains LIPA's annual "Long Range/Utility 2.0" filings, which include the evolution of their AMI plans. LIPA filed its first full deployment plan and CBA in September 2017. Cost recovery details are debated in LIPA rate cases, esp. Case No. 15-00262. Document: 2018 Update 6/29/2018 https://e9radar.link/efe	-	-	2015 Rate Case	2015		http://e9radar.	.link/y1ry
increase. In its application, LIPA proposed to deploy 25,000 meters to large industrial customers in addition to a phased, full deployment of AMI to the rest of its service territory The DPS recommended a subsequent AMI filing through LIPA's Utility 2.0 plans. Document: Defer 9/3/2015 https://e9radar.link/joz Brief on Exceptions on Behalf of The Long Island Power Authority P. 10 cites LIPA's agreement to defer AMI plans until 2015 Utility 2.0 filing Document: Testimony 6/4/2015 https://e9radar.link/utility Rebuttal Testimony of Customer Services Panel P. 19 lists AMI benefits, P. 22 shows financial summary (savings, capital costs, etc.), p. 23 details the implementation plan. P. 26 lists quantitative benefits, p. 28 lists REV benefits, p. 32 has technology details Proceeding: Year Type url LIPA/PSE&G Utility 2.0 2014 AMI Proposal http://e9radar.link/4mu 14-01299 Description: This docket contains LIPA's annual "Long Range/Utility 2.0" filings, which include the evolution of their AMI plans. LIPA filed its first full deployment plan and CBA in September 2017. Cost recovery details are debated in LIPA rate cases, esp. Case No. 15-00262.		Description:					
Brief on Exceptions on Behalf of The Long Island Power Authority P. 10 cites LIPA's agreement to defer AMI plans until 2015 Utility 2.0 filing Document: Testimony 6/4/2015 https://e9radar.link/uble Rebuttal Testimony of Customer Services Panel P. 19 lists AMI benefits, P. 22 shows financial summary (savings, capital costs, etc.), p. 23 details the implementation plan. P. 26 lists quantitative benefits, p. 28 lists REV benefits, p. 32 has technology details Proceeding: Year Type LIPA/PSE&G Utility 2.0 2014 AMI Proposal http://e9radar.link/4mui 14-01299 Description: This docket contains LIPA's annual "Long Range/Utility 2.0" filings, which include the evolution of their AMI plans. LIPA filed its first full deployment plan and CBA in September 2017. Cost recovery details are debated in LIPA rate cases, esp. Case No. 15-00262. Document: 2018 Update 6/29/2018 https://e9radar.link/e14-							r link /io-
P. 10 cites LIPA's agreement to defer AMI plans until 2015 Utility 2.0 filing Document: Testimony 6/4/2015 https://e9radar.link/uh4 Rebuttal Testimony of Customer Services Panel P. 19 lists AMI benefits, P. 22 shows financial summary (savings, capital costs, etc.), p. 23 details the implementation plan. P. 26 lists quantitative benefits, p. 28 lists REV benefits, p. 32 has technology details Proceeding: Year Type url LIPA/PSE&G Utility 2.0 2014 AMI Proposal http://e9radar.link/4mu 14-01299 Description: This docket contains LIPA's annual "Long Range/Utility 2.0" filings, which include the evolution of their AMI plans. LIPA filed its first full deployment plan and CBA in September 2017. Cost recovery details are debated in LIPA rate cases, esp. Case No. 15-00262. Document: 2018 Update 6/29/2018 https://e9radar.link/el4		Document		s on Behalf			II .III IK/ JO2
Document:Testimony6/4/2015https://e9radar.link/uklRebuttal Testimony of Customer Services PanelP. 19 lists AMI benefits, P. 22 shows financial summary (savings, capital costs, etc.), p. 23 details the implementation plan. P. 26 lists quantitative benefits, p. 28 lists REV benefits, p. 32 has technology detailsProceeding:YearTypeurlLIPA/PSE&G Utility 2.02014AMI Proposalhttp://e9radar.link/4mu14-01299Description:This docket contains LIPA's annual "Long Range/Utility 2.0" filings, which include the evolution of their AMI plans. LIPA filed its first full deployment plan and CBA in September 2017. Cost recovery details are debated in LIPA rate cases, esp. Case No. 15-00262.Document:2018 Update6/29/2018https://e9radar.link/ef4			-		_	-) filina
Rebuttal Testimony of Customer Services Panel P. 19 lists AMI benefits, P. 22 shows financial summary (savings, capital costs, etc.), p. 23 details the implementation plan. P. 26 lists quantitative benefits, p. 28 lists REV benefits, p. 32 has technology details Proceeding: Year Type LIPA/PSE&G Utility 2.0 2014 AMI Proposal http://e9radar.link/4mu 14-01299 Description: This docket contains LIPA's annual "Long Range/Utility 2.0" filings, which include the evolution of their AMI plans. LIPA filed its first full deployment plan and CBA in September 2017. Cost recovery details are debated in LIPA rate cases, esp. Case No. 15-00262. Document: 2018 Update 6/29/2018 https://e9radar.link/e14		Document:					
P. 19 lists AMI benefits, P. 22 shows financial summary (savings, capital costs, etc.), p. 23 details the implementation plan. P. 26 lists quantitative benefits, p. 28 lists REV benefits, p. 32 has technology details Proceeding: Year Type url LIPA/PSE&G Utility 2.0 2014 AMI Proposal http://e9radar.link/4mu 14-01299 Description: This docket contains LIPA's annual "Long Range/Utility 2.0" filings, which include the evolution of their AMI plans. LIPA filed its first full deployment plan and CBA in September 2017. Cost recovery details are debated in LIPA rate cases, esp. Case No. 15-00262. Document: 2018 Update 6/29/2018 https://e9radar.link/e14			-	v of Custor			inny and
LIPA/PSE&G Utility 2.02014AMI Proposalhttp://e9radar.link/4mu14-01299Description:This docket contains LIPA's annual "Long Range/Utility 2.0" filings, which include the evolution of their AMI plans. LIPA filed its first full deployment plan and CBA in September 2017. Cost recovery details are debated in LIPA rate cases, esp. Case No. 15-00262.Document:2018 Update6/29/2018https://e9radar.link/e14			P. 19 lists AMI b costs, etc.), p. 2	enefits, P. 2 23 details th	22 shows financial ne implementation	summary (savings, cap plan. P. 26 lists quantit	
14-01299 Description: This docket contains LIPA's annual "Long Range/Utility 2.0" filings, which include the evolution of their AMI plans. LIPA filed its first full deployment plan and CBA in September 2017. Cost recovery details are debated in LIPA rate cases, esp. Case No. 15-00262. Document: 2018 Update 6/29/2018 https://e9radar.link/e14		-		Year	Туре		url
This docket contains LIPA's annual "Long Range/Utility 2.0" filings, which include the evolution of their AMI plans. LIPA filed its first full deployment plan and CBA in September 2017. Cost recovery details are debated in LIPA rate cases, esp. Case No. 15-00262.Document:2018 Update6/29/2018https://e9radar.link/e14			Utility 2.0	2014	AMI Proposal	http://e9radar.li	nk/4mu1
evolution of their AMI plans. LIPA filed its first full deployment plan and CBA in September 2017. Cost recovery details are debated in LIPA rate cases, esp. Case No. 15-00262. Document: 2018 Update 6/29/2018 https://e9radar.link/e14		Description:					
		evolution of	their AMI plans. LIF	PA filed its	first full deployme	ent plan and CBA in Sep	tember
		Document:	2018 Undate		6/29/2018	https://e9rada	r link/01/

down CBA

1.102

Document:	AMI Deployment Plan	9/8/2017	https://e9radar.link/gh1
	2017 Annual Update Appendix 1 - 3	Smart Meter Full De	ployment Business Plan
	P. 28 explains CBA, p. 19 explai benefits	ns Implementation	Plan, p. 21 explains
Document:	2014 Proposal	7/1/2014	https://e9radar.link/xiv
	Utility 2.0 Long Range Proposal		
	P. 3-36 describes current and f 25,000 meters	uture AMI deploym	ent, beginning with
Document:	2019 Update	6/28/2019	https://e9radar.link/qhc
	Utility 2.0 Long Range Plan 2019 A	Annual Update	
	p. 12 describes AMI deploymen yr 2019-2022, p. 17 notes that l		
Document:	2017 Update	9/8/2017	https://e9radar.link/vof
	Utility 2.0 Long Range Plan 2017 A	Innual Update	
	Includes the AMI Deployment F	Plan as a separate A	ttachment
Document:	2016 Update	12/29/2016	http://e9radar.link/fazg
	Utility 2.0 Long Range Plan 2016 A	Annual Update	
	P. 18 lists a plan to deploy 50,0	000 more meters in	2017
Document:	2015 Update	12/31/2015	https://e9radar.link/sn0
	Utility 2.0 Long Range Plan 2015 A	nnual Update	
	P. 5 provides updates on AMI i	mplementation, incl	uding approval of \$3.9M
Document:	Defer	9/3/2015	https://e9radar.link/i48
	Brief on Exceptions on Behalf of T	he Long Island Pow	er Authority
	P. 10 cites LIPA's agreement to	defer AMI plans un	til 2015 Utility 2.0 filing
Document:	2014 Proposal	7/1/2014	https://e9radar.link/z4x
	Proposal concerning Utility 2.0 Inv The Operating Services Agreemen		ciated Amendments To
	P. 6 describes deployment to 2	5,000 large industr	ial customers
Document:	2014 Staff Comments	4/15/2014	https://e9radar.link/ho7
	DPS Recommendations of PSEG's	First Annual Long R	ange Plan
	P. 6 notes the Staff's recomme rate case in order to better and		

NY 1.103

Utility	y / Holding Company			Analysis
Niaga	ara Mohawk Power National Grid			Detailed
\$B	Class	Year	ben/cost/net app./deny/set/pend	AMI <u>Meters</u>
\$2.2	Restructured	2019	••	3,337

Summary Niagara Mohawk (dba National Grid) first described plans to deploy AMI in its 2016 Distribution Implementation System Platform plan. In 2017, National Grid deployed limited AMI as part of a REV demonstration project, and in its 2017 rate case, National Grid filed an updated AMI business case with a proposal for full deployment of 1.7M meters. After a lengthy stipulation process, National Grid agreed with staff that its AMI plan was not ready for consideration and agreed to resubmit its business plan. The commission approved this notion in March 2018 and required more stakeholder engagement. In September 2019, National Grid filed a supplemental filing which updated its AMI cost and benefit projections, lowering cost and adding new benefit categories.

Proceeding:	Year	Туре	url
National Grid 2017 Rate Case	2017	AMI Proposal	http://e9radar.link/6drs
17-E-0238			

Description:

In April 2017, National Grid requested a rate increase of \$326M in the 12 months ending March, 2019. This case includes significant distribution system upgrades, including a major AMI project. National Grid proposed to install 1.7M electric AMI meters and 0.6M gas ERTs over a 4-year period. In March 2018, the commission approved a joint proposal which excluded AMI in order to create a new business case and stakeholder engagement. In a September 2019 supplemental filing, National Grid noted that AMI costs are projected to decrease by \$16M over 20-year NPV basis, and recognized that two benefit categories should be added to the CBA: societal outage notification and reduced investments for Distributed System Platform provider responsibilities. Adjustments resulted in \$641M decrease in costs and \$873.6M in benefits for the opt-out scenario (a BCA ratio of 1.36). The Supplement also included an evaluation of how deployment in the National Grid Rhode Island and Massachusetts jurisdictions would change the BCA ratio.

Document: Testimony

4/28/2017

https://e9radar.link/m9t

Testimony and Exhibits of: Advanced Metering Infrastructure Panel (Redacted) Outdoor Lighting Panel Book 9

P. 105 of pdf begins 2017 updated CBA, p. 155 of pdf shows BCA summary chart, p. 16, 113 and 138 of pdf describe customer benefits, p. 122 of pdf AMI costs, p. 142 of pdf societal benefits

Document: Supplement

9/4/2019

https://e9radar.link/1y2p

NMPC Supplemental AMI Implementation Report

P. 4 discusses cost reduction, p. 5-6 discusses newly-identified benefits

Design	. .	11 /15 /0010	
Document:	-	11/15/2018	https://e9radar.link/xgp
	Report of Niagara Mohawk Po Proposed Implementation of		
	P. 8 provides a good case stakeholder involvement	summary and metho	odology, p. 10 explains
Document:	Order (denying)	3/15/2018	https://e9radar.link/7xv
	Order Adopting Terms of Joir Rate Plans	nt Proposal and Estat	olishing Electric and Gas
	P. 60-62 explains rejection	n of AMI	
Document:	Joint Proposal	1/19/2018	https://e9radar.link/3kqv
	Joint Proposal		
	P. 112-115 discuss AMI agre	ements	
Proceeding:	Year	Туре	url
Reforming tl 14-M-0101	he Energy Vision (REV) 2014	Rulemaking	http://e9radar.link/e4kn
Description:			
Document:	Comments	9/22/2014	https://o9radar.link/pc6
Document:		9/22/2014	https://e9radar.link/pc6
Document:	New York State Electric & Gas	s Corporation and	
Document:	New York State Electric & Gas Rochester Gas and Electric Co	s Corporation and prporation Track One	Comments on AMI
Document:	New York State Electric & Gas Rochester Gas and Electric Co	s Corporation and prporation Track One	
Document: Document:	New York State Electric & Gas Rochester Gas and Electric Co NYSEG summarizes AMI b One Comments	s Corporation and prporation Track One	Comments on AMI licability to the Staff Track
	New York State Electric & Gas Rochester Gas and Electric Co NYSEG summarizes AMI b One Comments	s Corporation and prporation Track One penefits and their app 7/29/2016	e Comments on AMI Nicability to the Staff Track https://e9radar.link/kpl
	New York State Electric & Gas Rochester Gas and Electric Co NYSEG summarizes AMI b One Comments Proposal	s Corporation and orporation Track One benefits and their app 7/29/2016 by of New York, Inc. a	e Comments on AMI dicability to the Staff Track https://e9radar.link/kpl nd Orange and Rockland
	New York State Electric & Gas Rochester Gas and Electric Co NYSEG summarizes AMI b One Comments Proposal Consolidated Edison Compan Utilities, Inc. submit their Adv	s Corporation and orporation Track One penefits and their app 7/29/2016 by of New York, Inc. a canced Metering Infra	e Comments on AMI dicability to the Staff Track https://e9radar.link/kpl nd Orange and Rockland
	New York State Electric & Gas Rochester Gas and Electric Co NYSEG summarizes AMI b One Comments Proposal Consolidated Edison Compan Utilities, Inc. submit their Adv Engagement Plan ConEd AMI Customer Eng	s Corporation and orporation Track One penefits and their app 7/29/2016 by of New York, Inc. a canced Metering Infra	e Comments on AMI Dicability to the Staff Track https://e9radar.link/kpl nd Orange and Rockland structure Customer
Document:	New York State Electric & Gas Rochester Gas and Electric Co NYSEG summarizes AMI b One Comments Proposal Consolidated Edison Compan Utilities, Inc. submit their Adv Engagement Plan ConEd AMI Customer Eng	s Corporation and orporation Track One penefits and their app 7/29/2016 by of New York, Inc. a anced Metering Infra agement Plan 1/21/2016	e Comments on AMI Dicability to the Staff Track https://e9radar.link/kpl nd Orange and Rockland structure Customer
Document:	New York State Electric & Gas Rochester Gas and Electric Co NYSEG summarizes AMI b One Comments Proposal Consolidated Edison Compan Utilities, Inc. submit their Adv Engagement Plan ConEd AMI Customer Eng BCA Order Order Establishing the Benefit	s Corporation and prporation Track One benefits and their app 7/29/2016 by of New York, Inc. a anced Metering Infra agement Plan 1/21/2016 t Cost Framework	e Comments on AMI Dicability to the Staff Track https://e9radar.link/kpl nd Orange and Rockland structure Customer
Document: Document:	New York State Electric & Gas Rochester Gas and Electric Co NYSEG summarizes AMI b One Comments Proposal Consolidated Edison Compan Utilities, Inc. submit their Adv Engagement Plan ConEd AMI Customer Eng BCA Order Order Establishing the Benefi This order established a B	s Corporation and prporation Track One benefits and their app 7/29/2016 by of New York, Inc. a anced Metering Infra agement Plan 1/21/2016 t Cost Framework	e Comments on AMI blicability to the Staff Track https://e9radar.link/kpl nd Orange and Rockland structure Customer https://e9radar.link/ndnp
Document: Document:	New York State Electric & Gas Rochester Gas and Electric Co NYSEG summarizes AMI b One Comments Proposal Consolidated Edison Compan Utilities, Inc. submit their Adv Engagement Plan ConEd AMI Customer Eng BCA Order Order Establishing the Benefi This order established a B REV-related initiatives	s Corporation and prporation Track One penefits and their app 7/29/2016 by of New York, Inc. a anced Metering Infra agement Plan 1/21/2016 t Cost Framework CA framework subse 8/22/2014	licability to the Staff Track https://e9radar.link/kpf nd Orange and Rockland structure Customer https://e9radar.link/ndnp equently required for major https://e9radar.link/o0o

I.105

Jtility	/ Holding Com	pany				Analys
New \	York State Electr	ic & Gas Iberdrola				Detaile AMI
\$B	Class		Year	ben/cost/net ap	pp./deny/set/pend	<u>Meters</u>
\$1.2	Restructured		2019	• • •		
	and Electric 1.8M meters demonstrati in order to a opened a joi in addition t docket was proposal. Fo	Corporation (RG&E deployed over four on project. In March address severe weat int 2020 rate case t o an updated busin duplicative, and clo	jointly pro- years (201 n 2017, the of ther impact: hat include ess case. Th sed the cas s (gas and e s (gas and e)	pposed an AMI deplo 8-2021), including me commission put a ten s in the state. In May d recovery of its elec ne commission detern e in order to conside electric for NYSEG an	NYSEG) and Rochest yment plan, petitionir eter deployment in a l nporary hold on case 2019, the companies tric and gas AMI inves mined that the 2016 A r the updated rate ca ad RG&E), the compar	ng for REV action stment MI se
	Proceeding:		Year	Туре		url
	NYSEG 2020		2019	AMI Proposal	https://e9radar.li	
	-				https://e9radar.li	
	NYSEG 2020 <i>19-E-0380</i> Description: This rate ca) Rate Case se, among other ini	2019 tiatives, see	AMI Proposal	by and recover AMI to	nk/lk7b all of
	NYSEG 2020 19-E-0380 Description: This rate ca NYSEG and meters, retr other updat included in better align	D Rate Case se, among other ini R&E electric and ga rofit/replace 600,00 tes. Testimony note the societal BCA ca ment of costs of se	2019 tiatives, see as custome 20 gas mete 20 gas mete 20 gas mete 20 gas meter 20 g	AMI Proposal eks approval to deplo rs. The proposal seek ers, update the custo ecs benefits," quanti ecause they represen ustomer bills.	by and recover AMI to as to replace 1.3M elector omer information system fied at \$156.8M, were t income transfers the	nk/lk7b all of tric em, and not rough
	NYSEG 2020 19-E-0380 Description: This rate ca NYSEG and meters, retr other updat included in	D Rate Case se, among other ini R&E electric and ga rofit/replace 600,00 tes. Testimony note the societal BCA ca ment of costs of se	2019 tiatives, see as custome 20 gas mete 20 gas mete 20 gas mete 20 gas meter 20 g	AMI Proposal eks approval to deplo rs. The proposal seek ers, update the custo ness benefits," quanti ecause they represen	by and recover AMI to to replace 1.3M elect omer information syste fied at \$156.8M, were	nk/lk7b all of tric em, and not rough
	NYSEG 2020 19-E-0380 Description: This rate ca NYSEG and meters, retr other updat included in better align	D Rate Case se, among other ini R&E electric and ga rofit/replace 600,00 tes. Testimony note the societal BCA ca ment of costs of se Exhibits	2019 tiatives, see as custome 20 gas meto 20 gas meto 20 gas meto 20 gas meto 20 gas meto 20 gas 20	AMI Proposal eks approval to deplo rs. The proposal seek ers, update the custo ecs benefits," quanti ecause they represen ustomer bills.	by and recover AMI to as to replace 1.3M elector omer information system fied at \$156.8M, were t income transfers the	nk/lk7b all of tric em, and not rough
	NYSEG 2020 19-E-0380 Description: This rate ca NYSEG and meters, retr other updat included in better align	D Rate Case se, among other ini R&E electric and ga ofit/replace 600,00 tes. Testimony note the societal BCA ca ment of costs of se Exhibits Advanced Meterin Exhibit 2, p. 13	2019 tiatives, see as custome 20 gas meto s that "fairr alculation be rvice and cu g Infrastruc of pdf, expl efits, p. 35 o	AMI Proposal eks approval to deplo rs. The proposal seek ers, update the custo bess benefits," quanti ecause they represen ustomer bills. 5/20/2019 ture Panel Exhibits ains 2019 BCA, p. 21	by and recover AMI to as to replace 1.3M elector omer information system fied at \$156.8M, were t income transfers the	nk/lk7b all of ttric em, and rough ink/4wu
	NYSEG 2020 19-E-0380 Description: This rate ca NYSEG and meters, retr other updat included in better align	D Rate Case se, among other ini R&E electric and ga rofit/replace 600,00 tes. Testimony note the societal BCA ca ment of costs of se Exhibits Advanced Meterin Exhibit 2, p. 13 costs and bene	2019 tiatives, see as custome 20 gas meto s that "fairr alculation be rvice and cu g Infrastruc of pdf, expl efits, p. 35 o	AMI Proposal eks approval to deplo rs. The proposal seek ers, update the custo bess benefits," quanti ecause they represen ustomer bills. 5/20/2019 ture Panel Exhibits ains 2019 BCA, p. 21	by and recover AMI to to replace 1.3M electors omer information syste fied at \$156.8M, were it income transfers the https://e9radar.li	nk/lk7b all of tric em, and not rough ink/4wu ison of
	NYSEG 2020 19-E-0380 Description: This rate ca NYSEG and meters, retr other updat included in better align	D Rate Case se, among other ini R&E electric and ga rofit/replace 600,00 tes. Testimony note the societal BCA ca ment of costs of se Exhibits Advanced Meterin Exhibit 2, p. 13 costs and bene qualitative ben	2019 tiatives, see as custome 20 gas meto 20 gas meto	AMI Proposal eks approval to deplo rs. The proposal seek ers, update the custo hess benefits," quanti ecause they represen ustomer bills. 5/20/2019 ture Panel Exhibits ains 2019 BCA, p. 21 f pdf explains saving 6/25/2019	by and recover AMI to the second replace 1.3M electronic omer information system fied at \$156.8M, were it income transfers the https://e9radar.li of pdf shows comparies, p. 44 of pdf include	nk/lk7b all of tric em, and not rough ink/4wu ison of
	NYSEG 2020 19-E-0380 Description: This rate ca NYSEG and meters, retr other updat included in better align	o Rate Case se, among other ini R&E electric and ge rofit/replace 600,00 tes. Testimony note the societal BCA ca ment of costs of se Exhibits Advanced Meterin Exhibit 2, p. 13 costs and bene qualitative ben Conference 2019 NYSEG and F	2019 tiatives, see as custome OO gas meto s that "fairr alculation be rvice and cu g Infrastruc of pdf, expl efits, p. 35 o efits	AMI Proposal eks approval to deplo rs. The proposal seek ers, update the custo hess benefits," quanti ecause they represen ustomer bills. 5/20/2019 ture Panel Exhibits ains 2019 BCA, p. 21 f pdf explains saving 6/25/2019	by and recover AMI to somer information syste fied at \$156.8M, were it income transfers the https://e9radar.li of pdf shows comparis, p. 44 of pdf include https://e9radar.li	nk/lk7b all of tric em, and not rough ink/4wu ison of
	NYSEG 2020 19-E-0380 Description: This rate ca NYSEG and meters, retr other updat included in better align	o Rate Case se, among other ini R&E electric and ge rofit/replace 600,00 tes. Testimony note the societal BCA ca ment of costs of se Exhibits Advanced Meterin Exhibit 2, p. 13 costs and bene qualitative ben Conference 2019 NYSEG and F Technical Conf	2019 tiatives, see as custome OO gas meto s that "fairr alculation be rvice and cu g Infrastruc of pdf, expl efits, p. 35 o efits	AMI Proposal eks approval to deplo rs. The proposal seek ers, update the custo bess benefits," quanti ecause they represen ustomer bills. 5/20/2019 ture Panel Exhibits ains 2019 BCA, p. 21 f pdf explains saving 6/25/2019 Case Filings	by and recover AMI to somer information syste fied at \$156.8M, were it income transfers the https://e9radar.li of pdf shows comparis, p. 44 of pdf include https://e9radar.li	nk/lk7b all of tric em, and not rough ink/4wu ison of es ink/004

NY I.106

Proceeding:	Year	Туре	url
NYSEG AMI Program	2017	AMI Proposal	http://e9radar.link/h7q6
17-E-0058			

Description:

In December 2016, NYSEG and RG&E requested authorization for full-scale deployment of AMI (1.8M meters) and establishment of a surcharge to recover associated costs. The Companies note that full deployment is necessary to realize REV goals, especially the implementation of DER. The AMI roll-out was proposed to begin in 2018 and end in 2021, which will include the installation of 12,000 smart meters in the Ithaca Energy Smart Community REV Demonstration project. In March 2017, Department of Public Service (DPS) staff postponed the AMI case indefinitely as a result of the 2017 windstorm, outages, and restoration efforts. In February 2018, the case resumed, and NYSEG and RG&E filed updates to the financial portion of their petition. Following the initiation of NYSEG and RG&E's 2020 rate case, which included a provision for AMI deployment, the DPS closed this case due to its duplicative nature.

Document: Testimony

12/20/2016

https://e9radar.link/flp

NYSEG and RG&E Direct Testimony of AMI Business Plan Panel

P. 6 and 34 list benefits, p. 9 describes the ESC project, p. 18 describes capital investments, p. 28 capital cost benefits, p. 35 details quantified AMI benefits

Document: AMI Exhibits

12/20/2016

https://e9radar.link/an7

Combined AMI Business Panel Exhibits

Links: P. 142 of pdf starts AMI Business Plan, p. 159 of pdf has deployment costs/benefits, p. 147 of pdf includes cost chart (over 5 yrs, 20 yr costs included in bigger chart), p. 158 of pdf has benefit chart. P. 195 of pdf (Appendix G) includes in-depth AMI CBA, p. 161 of pdf explains qualitative benefits, p. 168 of pdf (Appendix A) is Stakeholder Engagement

Document: Petition

12/20/2016 https:/

https://e9radar.link/22w

NYSEG and RGE AMI Petition

(Revised Petition) Summary of the AMI Program/Implementation Plan. Benefits listed on p. 2 and 3; the business plan is summarized on p. 4 and included in Section VII of the DSIP.

Proceeding:	Year	Туре	url
Reforming the Energy Vision (REV)	2014	Rulemaking	http://e9radar.link/e4kn
14-M-0101			

Description:

This proceeding contains over 1,700 filings for the formation of the NY Reforming the Energy Vision. AMI deployment supports several of the initiatives listed in REV, and all major NY utilities filed comments or reports in this proceeding. New York utilities also filed Distribution System Implementation Plans in this docket, some of which included AMI plans.

	Document:	Comments		9/22/2014	https://e9radar.link/pc	:6
		New York State Ele	ctric & Gas	Corporation and		
		Rochester Gas and	Electric Co	prporation Track Or	ne Comments on AMI	
		NYSEG summar One Comments		enefits and their ar	pplicability to the Staff Track	
	Document:	Proposal		7/29/2016	https://e9radar.link/kp	bh
		Consolidated Ediso	n Compan	y of New York, Inc.	and Orange and Rockland	
		Utilities, Inc. submit Engagement Plan	their Adva	anced Metering Inf	rastructure Customer	
		ConEd AMI Cust	tomer Enga	agement Plan		
	Document:	BCA Order		1/21/2016	https://e9radar.link/ndr	ıp
		Order Establishing	the Benefit	: Cost Framework		
		This order estat REV-related init		CA framework sub	sequently required for major	
	Document:	Staff Proposal		8/22/2014	https://e9radar.link/oC)d
		Developing The Re One Issues	v Market In	New York: DPS St	aff Straw Proposal On Track	
		Appendix A, p. : alternatives	2, discusse	s the system-wide	benefits of AMI and	
ltilitv	/ Holding Com	oanv			Ana	alysi
-		ric Corp Iberdrola				taile
\$B	Class	-	Year	ben/cost/net	A۱ app./deny/set/pend <u>Mete</u>	
\$0.6	Restructured		2016			12
Summ	ary See NYSEG	for details				
	Notable Res		r.link/nya			
	Proceeding:	1	Year	Туре	u	rl
		he Energy Vision (RE		Rulemaking	http://e9radar.link/e4k	
	14 14 0101					•

14-M-0101 Description:

> This proceeding contains over 1,700 filings for the formation of the NY Reforming the Energy Vision. AMI deployment supports several of the initiatives listed in REV, and all major NY utilities filed comments or reports in this proceeding. New York utilities also filed Distribution System Implementation Plans in this docket, some of which included AMI plans.

Document:	Comments	9/22/2014	https://e9radar.link/pc6			
	New York State Electric & Gas Corp	poration and				
	Rochester Gas and Electric Corpor	ation Track One Co	omments on AMI			
	NYSEG summarizes AMI benefi One Comments	ts and their applica	ability to the Staff Track			
Document:	Proposal	7/29/2016	https://e9radar.link/kph			
	Consolidated Edison Company of N	New York, Inc. and	Orange and Rockland			
	Utilities, Inc. submit their Advanced Metering Infrastructure Customer Engagement Plan					
	ConEd AMI Customer Engagement Plan					
Document:	BCA Order	1/21/2016	https://e9radar.link/ndnp			
	Order Establishing the Benefit Cost Framework					
	This order established a BCA fr REV-related initiatives	amework subsequ	ently required for major			
Document:	Staff Proposal	8/22/2014	https://e9radar.link/o0d			
	Developing The Rev Market In New York: DPS Staff Straw Proposal On Track One Issues					
	Appendix A, p. 2, discusses the alternatives	system-wide bene	fits of AMI and			
/ Holding Com) on w		Analysis			

Utility / Holding Company Analysis Central Hudson Gas & Elec Corp Fortis Summary \$B Class Year ben/cost/net app./deny/set/pend AMI Meters \$0.6 Restructured 140

Summary Central Hudson began installing AMR technology in the 1990. Central Hudson analyzed AMI benefits and costs in their 2016 Distribution System Implementation Platform, but asserted that deployment costs outweighed benefits. A 2017 REV CONNECT Utility Profile on Central Hudson noted that AMF is available in an opt-in basis. In October 2017, the New York DPS ruled that Central Hudson could no longer offer an AMR opt-out fee to its customers. In response, Central Hudson filed information in its 2018 DSIP on its Insights+ program, a subscription based service for the installation of advanced meters. This opt-in program collects measurement and verification information for NWA programs, supports value stack compensation, and enables TOU rates.

Notable Resources: Utility Profile: https://e9radar.link/znc Company Meter Page: https://e9radar.link/lqwg Article on opt-out: https://e9radar.link/pief

Proceeding:	Year	Туре	url
Distributed System	2016	Rulemaking	http://e9radar.link/amxk
Implementation Plans			

16-M-0411 Description:

In October 2015, staff submitted the Staff Proposal Distributed System Implementation Plan (DSIP) Guidance in the REV docket, which outlined a two-phase approach to DSIP filings. The Guidance Proposal noted that some level of advanced metering functionality is likely required in order to achieve REV objectives. After collecting stakeholder comment on coverage areas and DSIP structure, the commission issued an order in July 2016 creating the DSIP framework and DSIP docket. The order stated, "In their Initial DSIP filings, utilities should include a summary of the most up-to-date AMI rollout plans over the next five years. Any AMI proposals made within DSIP filings, rate cases, or separate petitions, should be accompanied by a detailed business plan that, at a minimum, addresses the following elements: 1) plans and schedules for deployment; 2) new or upgraded data management, communications, billing or other backend systems to support AMI along with associated budgets; 3) proposed innovative rate structures; 4) a benefit-cost analysis consistent with the BCA Order; and, 5) customer rate impact analyses." In May 2018, the DPS released a white paper on potential DSIP updates. The white paper suggested that the DSIP update include additional details on AMI deployment, including how the utility's AMI integrates DERs, VVO, and EV adoption; details on AMI device communication; and how data access is addressed.

Document:	CenHud 2016 DSIP	6/30/2016	https://e9radar.link/uqd
	Control I Ivaloon Distributed Custo		

Central Hudson Distributed System Implementation Plan 2016

P. 143 lists calculated benefits/costs, which results in a net cost. Chose not to deploy.

Document: CenHud 2018 DSIP	7/31/2018	https://e9radar.link/4lw
----------------------------	-----------	--------------------------

Central Hudson Distributed System Implementation Plan 2018

Implementation Plan 2018

P. 211 lists AMI analysis; p. 221 observes that AMI is not yet cost effective

Proceeding:	Year	Туре	url
Reforming the Energy Vision (REV)	2014	Rulemaking	http://e9radar.link/e4kn
14-M-0101			

Description:

This proceeding contains over 1,700 filings for the formation of the NY Reforming the Energy Vision. AMI deployment supports several of the initiatives listed in REV, and all major NY utilities filed comments or reports in this proceeding. New York utilities also filed Distribution System Implementation Plans in this docket, some of which included AMI plans.

NY

Document:	Comments	9/22/2014	https://e9radar.link/pc6			
	New York State Electric & Gas Corp	oration and				
	Rochester Gas and Electric Corpora	ation Track One Co	omments on AMI			
	NYSEG summarizes AMI benefit One Comments	s and their applica	bility to the Staff Track			
Document:	Proposal	7/29/2016	https://e9radar.link/kph			
	Consolidated Edison Company of N	lew York, Inc. and	Orange and Rockland			
	Utilities, Inc. submit their Advanced Metering Infrastructure Customer Engagement Plan					
	ConEd AMI Customer Engagement Plan					
Document:	BCA Order	1/21/2016	https://e9radar.link/ndnp			
	Order Establishing the Benefit Cost Framework					
	This order established a BCA framework subsequently required for major REV-related initiatives					
Document:	Staff Proposal	8/22/2014	https://e9radar.link/o0d			
	Developing The Rev Market In New York: DPS Staff Straw Proposal On Track One Issues					
	Appendix A, p. 2, discusses the alternatives	system-wide bene	fits of AMI and			
/ Holding Com	oany		Analysis			

Utility / Holding Company

Orang	ge & Rockland Utilities ConEd				Detailed
\$B	Class	Year	ben/cost/net	app./deny/set/pend	AMI <u>Meters</u>
\$0.5	Restructured	2016	• • •		44,202

Summary In November 2014, O&R filed a rate case which included Phase One of O&R's AMI program and associated recovery of \$23.7M. Phase One included a 5-year installation of 116,000 electric and 91,000 gas AMI meters. O&R noted that Phase Two would deploy AMI to the remainder of its territory. The approval of this case in October 2015 included the provision to create an AMI Business Plan and BCA, and noted that the outcome of O&R's Distributed System Implementation Plan (DSIP), which included the company's AMI plans, may impact commission approval for full deployment. The AMI Business Plan, filed in June 2016 in both the rate case and DSIP, added MDMSS and modified the implementation timeline from 5 to 4 years. In July 2017, O&R filed a revised BCA which reported net benefits of \$15.6M. In November 2017, the commission approved the updated AMI proposal.

> Notable Resources: Press release: https://e9radar.link/0gjq Company website: https://e9radar.link/lpfm

NY

Proceeding:	Year	Туре	url
O&R 2017 AMI Program	2017	AMI Proposal	https://e9radar.link/vi6kf
17-M-0178			

In February 2017, Orange & Rockland requested approval of incremental EE Programs, full deployment of AMI in O&R territory, an AMI Customer Engagement Plan and AMI Rate Pilot Program, and a framework for NWA projects. O&R submitted three separate AMI system-related proposals, which will expand the AMI program approved in Case No. 14-E-0493, O&R's previous rate case. O&R seeks approval to move forward with AMI implementation, authorization to deploy an expanded scope and functionality in Rockland County (an increase of \$17.7M from its original proposal totaling \$61M), and expansion of the Orange and Sullivan Counties deployment effort (adding a cost of \$37M). The cost of these projects results in an overall cost estimate of \$98M for AMI deployment. In November 2017, the commission approved the AMI project and customer engagement plan, with a capital expenditures cap of \$98.5M. The commission rejected O&R's rate pilot and also required regular reporting.

Document:	Report	11/15/2018	https://e9radar.link/8d3
	Advanced Metering Infrastructur	e Metrics	
	AMI Metrics Report		
Document:	Petition	2/13/2017	http://e9radar.link/pcci

Petition Of Orange And Rockland Utilities, Inc. For Authorization Of A Program Advancement Proposal

Initial petition to deploy and upgrade AMI. P 16-18 describe history of the AMI project, updated CBA, etc.

Proceeding:	Year	Туре	url
Reforming the Energy Vision (REV) 2	2014	Rulemaking	http://e9radar.link/e4kn
14-M-0101			

Description:

This proceeding contains over 1,700 filings for the formation of the NY Reforming the Energy Vision. AMI deployment supports several of the initiatives listed in REV, and all major NY utilities filed comments or reports in this proceeding. New York utilities also filed Distribution System Implementation Plans in this docket, some of which included AMI plans.

Document: Comments	9/22/2014	https://e9radar.link/pc6
--------------------	-----------	--------------------------

New York State Electric & Gas Corporation and

Rochester Gas and Electric Corporation Track One Comments on AMI

NYSEG summarizes AMI benefits and their applicability to the Staff Track One Comments

Document: Proposal

7/29/2016

https://e9radar.link/kph

Consolidated Edison Company of New York, Inc. and Orange and Rockland

Utilities, Inc. submit their Advanced Metering Infrastructure Customer Engagement Plan

ConEd AMI Customer Engagement Plan

NY

Document: BCA Order

1/21/2016

https://e9radar.link/ndnp

Order Establishing the Benefit Cost Framework

This order established a BCA framework subsequently required for major REV-related initiatives

Document: Staff Proposal

8/22/2014 https://e9radar.link/o0d

Developing The Rev Market In New York: DPS Staff Straw Proposal On Track One Issues

Appendix A, p. 2, discusses the system-wide benefits of AMI and alternatives

State Summary

OH

In 2007, Ohio enacted the Energy, Jobs and Progress plan to modernize Ohio's energy infrastructure. Following this plan, SB-221 restructured Ohio's competitive retail electric service market and established advanced energy resource standards. SB-221 encouraged the implementation of AMI. Duke Energy Ohio proposed a rider in 2008 to modernize its grid infrastructure. The Ohio PUC also considered AMI necessity and data concerns, which resulted in a memo that expressed support for statewide AMI deployment. Ohio's 2018 PowerForward initiative describes a vision to upgrade Ohio's grid infrastructure.

Notable Resources: AMI Ruling: https://e9radar.link/72kw PowerForward : http://e9radar.link/sjch

Utility	/ Holding Company				Analysis	
Ohio	Power American Electric Power				Summary	
\$B	Class	Year	ben/cost/net	app./deny/set/pend	AMI <u>Meters</u>	
\$2.8	Restructured	2008			146,965	
Summ	Summary In AEP Objo's July 2008 Electric Security Plan, the company appounced implementation of					

In AEP Ohio's July 2008 Electric Security Plan, the company announced implementation of gridSMART® Phase 1. The gridSMART® initiative included AMI, HAN, and DA. Phase 1 included a three-year installation of these technologies in certain residential communities (110,000 meters, cited as part of its SGIG demonstration project). The net cost of implementing this bundled program estimated at \$109M. In its ESP testimony, AEP Ohio notes that it did not quantify the societal benefits for its gridSMART® plan due to the implication of SB-221, which "suggests that the General Assembly has already recognized the potential customer and societal benefits." In September 2013, AEP Ohio's gridSMART® Phase 2 filing proposed an additional 894,000 meters, VVO, and DA circuit reconfiguration. Phase 2 provided a business case with a section dedicated to AMI. In July 2019, AEP Ohio filed its gridSMART® Phase 3 plan, which included final deployment of AMI to the rest of its 475,000 customers in addition to a variety of other technologies.

Notable Resources: SGIG: https://e9radar.link/Ovw4

Proceeding:	Year	Туре	url
Ohio Power gridSMART® Phase 2 Update 17-1156-EL-RDR	2017	Cost Recovery	http://e9radar.link/7qnq
Description: In April 2017, this case was opened application referenced case no. 13 recovery.	-		

Document: Application

7/28/2017

https://e9radar.link/ncb

Application

Proceeding:	Year	Туре	url
AEP OH 2008 ESP	2008	AMI Proposal	

08-0918-EL-SSO

Description:

In July 2008, Ohio Power (AEP Ohio) filed its 2008 Electric Security Plan (ESP). The ESP covered an initial 3-year period (2009-2011) and included energy efficiency, demand response, renewable energy, gridSMART® Phase 1 (which included phased-in AMI), distribution reliability enhancement, and several other issues/programs. In March 2009, the commission approved the application and noted its support of AMI technology. The order reduced the gridSMART® relief from \$109M to \$54.5M and suggested that the company submit updates/adjustments to the program annually.

Document: Testimony

7/31/2008

https://e9radar.link/1li7

Direct testimony of Karen L. Sloneker on behalf of Columbus Southern Power Company and Ohio power Company

Explains Phase I technology; p. 9-10 shows AMI plan, p. 15 cites project cost and meter numbers, p. 19 states why benefits were not calculated

Utility / Holding Company					Analysis
Ohio	Edison First Energy				Detailed
\$B	Class	Year	ben/cost/net	app./deny/set/pend	AMI <u>Meters</u>
\$1.4	Restructured	2016	• • •		12

Summary In August 2014, Ohio Edison company, The Cleveland Electric Illuminating company and The Toledo Edison company (collectively, FirstEnergy) filed their fourth Electric Security Plan entitled "Powering Ohio's Progress," which contained a commitment to file a grid modernization plan in 2016. In February 2016, FirstEnergy proposed a full deployment of AMI for its Ohio entities as a foundational part of a grid modernization proposal. While the initial application only included net present value for the full grid modernization program, the stipulation, which also resolved concerns with a parallel distribution modernization plan, provided more detailed info on costs and benefits. The stipulation was approved in July 2019.

Proceeding:	Year	Туре	url
FirstEnergy Distribution Modernization Plan 17-2436-EL-UNC	2017	Tech Upgrades	https://e9radar.link/disca78a7

Description:

In December 2019, the Cleveland Electric Illuminating Company and Toledo Edison Company filed an application for a Distribution Platform Management Plan to modernize their distribution system. The DPM builds off of the AMI system in the companies territories and utilizes the AMI recovery rider. SCADA, ADMS, and other projects were included.

Document: Opinion and Order

7/17/2019

https://e9radar.link/kjl

Opinion & Order that the Commission approves and adopts the Stipulation filed by various parties to these proceedings, as modified herein electronically filed by Docketing Staff.

P. 14-16 discusses grid modernization projects, including AMI and MDMS

ОН

Document: Application

. . .

12/1/2017

https://e9radar.link/73912

In the Matter of the Application for approval of a distribution platform modernization plan filed by J. Lang on behalf of Ohio Edison Company, The Cleveland Electric Illuminating Company and The Toledo Edison Company. (FAX)

P. 4-6 discusses SCADA and ADMS, p. 18 of pdf estimates costs

Proceeding:	Year	Туре	url
FirstEnergy Grid Modernization	2016	AMI Proposal	http://e9radar.link/1f33
Business Plan			
16-0481-EL-UNC			

Description:

In August 2014, in case no. 14-1297-EL-SSO the FirstEnergy companies filed their fourth Electric Security Plan entitled "Powering Ohio's Progress." In the third Supplemental Stipulation, the companies set forth a commitment to file a grid modernization business plan "that highlights future initiatives for Commission consideration and approval." As part of this commitment, the Companies were to include in the plan a timeline for the Companies to achieve full smart meter implementation with data and transfer capabilities and examples of grid modernization initiatives, such as AMI, DA, and Integrated Volt/VAR Control (IVVC). In February 2016, FirstEnergy formally applied for approval of its grid modernization plan. While this case was being considered, FirstEnergy filed an application for a distribution platform modernization plan (DPM, case no., 17-2436-EL-UNC) in December 2017, and the commission released its PowerForward roadmap in August 2018. In November 2018, a stipulation was filed to resolve the DPM and grid modernization plans. After an extended procedural schedule and consolidation of the issues, the commission approved the stipulation in July 2019.

Document:	Stipulation	11/9/2018	http://e9radar.link/fed3f
	Stipulation and Recommendation		
	Cost Benefit Analysis found in	Attachment B.	
Document:	Application	2/29/2016	https://e9radar.link/jbye
	In the matter of the Grid Moderniz Ms. Carrie M Dunn on behalf of Th Cleveland Electric Illuminating Co	e Toledo Edison Co	mpany and The
	P. 22-23 of Exhibit A includes program, plus a discussion of o	•	full grid modernization
Document:	Order	7/17/2019	https://e9radar.link/kjl
	Opinion & Order that the Commiss filed by various parties to these pu filed by Docketing Staff.		

Contained useful summary of several parallel cases, overviewed stipulation, imposed modifications and approved the settlement



Utility	y / Holding Company			Analysis
Cleve	eland Electric Illum Co First Ene	ergy		Detailed
\$B	Class	Year	ben/cost/net app./deny/set,	AMI /pend <u>Meters</u>
\$1.0	Restructured	2016	v	34,204
Sumn	mary See Ohio Edison for First E		cation for full AMI deployment	

ummary See Ohio Edison for First Energy's joint application for full AMI deployment. In 2010, FirstEnergy deployed limited AMI, DA, VVO, and direct load control devices in the Cleveland Electric Illuminating Co. territory through a SGIG.

Notable Resources: SGIG: https://e9radar.link/pmw3

Proceeding:	Year	Туре	url
FirstEnergy Grid Modernization	2016	AMI Proposal	http://e9radar.link/1f33
Business Plan			
16-0481-EL-UNC			

Description:

In August 2014, in case no. 14-1297-EL-SSO the FirstEnergy companies filed their fourth Electric Security Plan entitled "Powering Ohio's Progress." In the third Supplemental Stipulation, the companies set forth a commitment to file a grid modernization business plan "that highlights future initiatives for Commission consideration and approval." As part of this commitment, the Companies were to include in the plan a timeline for the Companies to achieve full smart meter implementation with data and transfer capabilities and examples of grid modernization initiatives, such as AMI, DA, and Integrated Volt/VAR Control (IVVC). In February 2016, FirstEnergy formally applied for approval of its grid modernization plan. While this case was being considered, FirstEnergy filed an application for a distribution platform modernization plan (DPM, case no., 17-2436-EL-UNC) in December 2017, and the commission released its PowerForward roadmap in August 2018. In November 2018, a stipulation was filed to resolve the DPM and grid modernization plans. After an extended procedural schedule and consolidation of the issues, the commission approved the stipulation in July 2019.

Document: Stipulation

11/9/2018

http://e9radar.link/fed3f

Stipulation and Recommendation

Cost Benefit Analysis found in Attachment B.

Document: Application

2/29/2016

https://e9radar.link/jbye

In the matter of the Grid Modernization Business Plan electronically filed by Ms. Carrie M Dunn on behalf of The Toledo Edison Company and The Cleveland Electric Illuminating Company and Ohio Edison Company.

P. 22-23 of Exhibit A includes net present value of full grid modernization program, plus a discussion of costs and benefits.

Document: Order

7/17/2019

https://e9radar.link/kjl

Opinion & Order that the Commission approves and adopts the Stipulation filed by various parties to these proceedings, as modified herein electronically filed by Docketing Staff.

Contained useful summary of several parallel cases, overviewed stipulation, imposed modifications and approved the settlement

OH

Utility	y / Holding Company			Analysis
Duke	Energy Ohio Duke			Summary
\$B	Class	Year	ben/cost/net app./deny/set/pend	AMI Meters
\$1.0	Restructured	2008	••• • •	716,590

Summary In Duke Energy Ohio's 2008 Electric Security Plan (ESP), Duke introduced a new Distribution Security rider to recover costs associated with the deployment of smart grid infrastructure. The technology included AMI, which primarily delivered the benefit of reduced meter reading. In Duke's 2018 ESP, the company requested meter upgrades from the node environment to the mesh environment.

Proceeding:	Year	Туре	url
DEO Electric Security Plan 2018 -2024	2017	Tech Upgrades	https://e9radar.link/disca3ead
17-1263-EL-SSO			

Description:

In Duke Energy Ohio's 2018 ESP, Duke explains that discontinued technologies (Echelon node meters and 3G/4G cellular networks) necessitated AMI meter upgrades for their residential customers. Upgrading the system to the mesh environment would avoid the upgrade of 140,000 meters. Cost to replace meters were estimated at \$143M, which is \$91M less than the upgrade/retrofit option. Opposition to the replacement argue that the life of the original AMI meters was for 20 years, and that many other costs were not included.

Document: Order approving stipulation 12/19/2018 https://e9radar.link/wz3

Opinion & Order approving and adopting the stipulation; that Duke is authorized to file in final form its tariffs consistent with this Opinion and Order; that Duke shall notify all affected customers of the tariffs via bill message or bill insert within 30 days of the effective date of the revised tariffs; that the pending motions for protective order are granted, as set forth herein. Concurring Opinion of Commissioner Lawrence K. Friedeman observations intended merely as comments, supporting the decision reached today.

This stipulation resolves ten Duke cases, including the rate case and ESP. P. 76 summarizes case, including \$91M excess to upgrade rather than replace. P. 77 reflects

Document: Testimony (Schneider testimony 6/1/2017 https://e9radar.link/o3u contains AMI business case and

Application Continued -Testimonies of James P. Henning, Robert J. Lee, William Don Watham, Jr., Scott B. Nicholson, Cicely M. Hart, Donald L Schneider, Jr., and Retha Hunsicker. (Part 3 of 6)

P. 196 of pdf describes issues with meters, 197-198 of pdf discusses cellular network issues, costs and benefits on p. 199-201 of pdf, detailed costs on p. 202 of pdf, p. 204 of pdf has detailed cost chart

Document: Stipulation (summary and 4/13/2018 https://e9radar.link/5qb suggested plan)

Stipulation and Recommendation electronically filed by Ms. Elizabeth H. Watts on behalf of Duke Energy Ohio, Inc.

1.118

OH

	y / Holding Com	Co AES Corporation				Analysi Detaile
-						AMI
§В 	Class		Year	ben/cost/net	app./deny/set/pend	Meters
\$0.7	Restructured		2018	• • •		
Sumr	comprehens DP&L filed it	nird Electric Security Pl sive Distribution Infras ts DMP, which was fran 11 deployment in addit	tructure med arou	Modernization Pla and enhancing cus	n (DMP). In Decembe tomer benefits. The l	er 2018,
	Proceeding	:	Year	Туре		url
	DP&L Distrik Plan <i>18-1875-EL-</i> (oution Modernization	2018	AMI Proposal	https://e9rad	ar.link/o17n
	Description:					
	in addition	to several other distrik			DMP) includes AMI d This plan outlines cos	
	variety of A number of ,	MI-specific and distrib AMI deployments.	oution-sp	ecific programs. T stem benefits. The	his plan outlines cos plan does not list sp	ts and a becific
	variety of A number of ,	MI-specific and distrib	bution-sp bution sys nd Light (ecific programs. T stem benefits. The 12/21/2018 Company's Applic	This plan outlines cos e plan does not list sp https://e9rad	ts and a becific dar.link/bk2
	variety of A number of ,	MI-specific and distrib AMI deployments. Application The Dayton Power ar to Modernize its Distr	bution-sp bution sys nd Light (ribution (ecific programs. T stem benefits. The 12/21/2018 Company's Applic Grid	This plan outlines cos e plan does not list sp https://e9rad	ts and a becific dar.link/bk2 f its Plan
	variety of A number of ,	MI-specific and distrib AMI deployments. Application The Dayton Power ar to Modernize its Distr Business case for	bution-sp bution sys nd Light (ribution (ecific programs. T stem benefits. The 12/21/2018 Company's Applic Grid	his plan outlines cos plan does not list sp https://e9rad ation for Approval of	ts and a becific dar.link/bk2 f its Plan ts
	variety of A number of A Document:	MI-specific and distrib AMI deployments. Application The Dayton Power ar to Modernize its Distr Business case for	bution-sp bution sys nd Light (ribution (ecific programs. T stem benefits. The 12/21/2018 Company's Applic Grid on p. 5, does not	This plan outlines cos plan does not list sp https://e9rad ation for Approval of break out meter cos	ts and a becific dar.link/bk2 f its Plan ts
	variety of A number of A Document:	AMI-specific and distrib AMI deployments. Application The Dayton Power ar to Modernize its Distr Business case for Testimony Storm Testimony	bution-sp bution sys nd Light (ribution (the DMP	ecific programs. T stem benefits. The 12/21/2018 Company's Applic Grid on p. 5, does not 12/21/2018	This plan outlines cos plan does not list sp https://e9rad ation for Approval of break out meter cos	ts and a becific dar.link/bk2 f its Plan ts dar.link/v60
Itilit	variety of A number of A Document:	 AMI-specific and distribution AMI deployments. Application The Dayton Power are to Modernize its Distribution Business case for Testimony Storm Testimony AMI proposal, coss discusses opt-out 	bution-sp bution sys nd Light (ribution (the DMP	ecific programs. T stem benefits. The 12/21/2018 Company's Applic Grid on p. 5, does not 12/21/2018	This plan outlines cos plan does not list sp https://e9rad ation for Approval of break out meter cos https://e9rad	ts and a becific dar.link/bk2 f its Plan ts dar.link/v60

Toled	o Edison Company First Energy				Detailed
\$B	Class	Year	ben/cost/net	app./deny/set/pend	AMI Meters
\$0.4	Restructured	2016			0

Summary See Ohio Edison for First Energy's joint application.

Proceeding:	Year	Туре	url
FirstEnergy Grid Modernization Business Plan <i>16-0481-EL-UNC</i>	2016	AMI Proposal	http://e9radar.link/1f33

In August 2014, in case no. 14-1297-EL-SSO the FirstEnergy companies filed their fourth Electric Security Plan entitled "Powering Ohio's Progress." In the third Supplemental Stipulation, the companies set forth a commitment to file a grid modernization business plan "that highlights future initiatives for Commission consideration and approval." As part of this commitment, the Companies were to include in the plan a timeline for the Companies to achieve full smart meter implementation with data and transfer capabilities and examples of grid modernization initiatives, such as AMI, DA, and Integrated Volt/VAR Control (IVVC). In February 2016, FirstEnergy formally applied for approval of its grid modernization plan. While this case was being considered, FirstEnergy filed an application for a distribution platform modernization plan (DPM, case no., 17-2436-EL-UNC) in December 2017, and the commission released its PowerForward roadmap in August 2018. In November 2018, a stipulation was filed to resolve the DPM and grid modernization plans. After an extended procedural schedule and consolidation of the issues, the commission approved the stipulation in July 2019.

Document: Stipulation	11/9/2018	http://e9radar.link/fed3f
Bocalient. Stipulation	11/ 5/ 2010	

Stipulation and Recommendation

Cost Benefit Analysis found in Attachment B.

Document: Application

2/29/2016

https://e9radar.link/jbye

In the matter of the Grid Modernization Business Plan electronically filed by Ms. Carrie M Dunn on behalf of The Toledo Edison Company and The Cleveland Electric Illuminating Company and Ohio Edison Company.

P. 22-23 of Exhibit A includes net present value of full grid modernization program, plus a discussion of costs and benefits.

Document: Order

7/17/2019

https://e9radar.link/kjl

Opinion & Order that the Commission approves and adopts the Stipulation filed by various parties to these proceedings, as modified herein electronically filed by Docketing Staff.

Contained useful summary of several parallel cases, overviewed stipulation, imposed modifications and approved the settlement

State Summary

ОК

In 2011, Oklahoma passed HB 1079 to allow utilities to utilize customer-identifiable usage data without customer consent for certain business operations.

Utility	y / Holding Company				Analysis
Oklal	homa Gas & Electric OGE				Detailed
\$B	Class	Year	ben/cost/net_app	./deny/set/pend	AMI <u>Meters</u>
\$1.9	Integrated	2010	• 🗸		793,937

Summary Oklahoma Gas & Electric Co. (OG&E) began investigating smart grid technologies in 2007. Following a demonstration project, OG&E requested approval of an expanded smart grid program in Norman, OK in a 2008 rate case. In 2009, OG&E received a \$130M SGIG to develop an integrated smart grid in Oklahoma and Arkansas, which included the installation 800,000 smart meters. In 2010, "to fully take advantage of the DOE funding," OG&E requested commission approval for full deployment of smart grid technology, including AMI, and cost recovery over three years. AMI was cited as a foundational technology to implement DR and other smart grid technologies in later phases. Project costs were estimated at \$360M. OG&E requested additional cost recovery in 2013.

> Notable Resources: SGIG: https://e9radar.link/7xz6 Article: https://e9radar.link/z9fn

Proceeding:	Year	Туре	url
PSO Rate Case and AMI Tariff	2013	AMI Proposal	http://e9radar.link/j37l
PUD 201300217			

Description:

In November 2013, PSO applied for a rate increase requesting a \$45M (20%) increase, \$7.4M of which was allocated to its AMI project. Rate case testimony explained the PSO had deployed smart meters for several years as part of its grid modernization plan, and the new request would account for full deployment. Capital costs were estimated at \$132.9M and incremental O&M at \$15.4M over a three-year implementation period. In July 2014, stakeholders reached a settlement agreement, which reduced the total increase to \$24M.

Document:	Stipulation
-----------	-------------

6/17/2014

https://e9radar.link/hqqx

Joint Stipulation and Settlement Agreement

P. 3 describes AMI details, p. 15-17 of pdf show AMI costs and revenue requirements. Attachment C, p. 15-17 of pdf, shows AMI revenue requirement calculations

Document: Testimony

1/17/2014

https://e9radar.link/i032

Direct Testimony of Derek S. Lewellen on Behalf of Public Service Company of Oklahoma

Provides overview of the AMI project. P. 5 describes full smart grid program, p. 17 provides methodology/technology info, cost chart on p. 19, detailed chart on p. 20, p. 21-22 qualitative benefits

ΟΚ

Document: Stipulation

7/10/2014

https://e9radar.link/gbko

Oklahoma Industrial Energy Consumer Signature Page To Second Joint Stipulation And Settlement Agreement

Proof of signing a stipulation agreement. AMI agreements are excised.

State Summary

OR

In 2009, the Oregon Smart Grid Resiliency Initiative established a Workforce Development Plan and Oregon PUC docket to investigate smart grid applications. In 2012, the commission issued an order in its smart grid objectives docket establishing smart grid policy goals, objectives, and annual smart grid reporting requirements. Oregon experienced smart meter backlash in 2014 when PGE meters sparked several fires throughout the state, resulting in the replacement of 70,000 meters. Despite this event, Pacificorp's 2016 rollout was approved.

Notable Resources:

Article- replacements: https://e9radar.link/zrnp

Juilly	/ Holding Company				Analys
Portla	and General Electric PGE				Summa
\$B	Class	Year	ben/cost/net	app./deny/set/pend	AMI <u>Meters</u>
\$1.8	Integrated	2007			869,863
	(remote disconnect, outage situat meters in 2010. In 2014, PGE receiv replacement of 70,000 meters.				
	Proceeding:	Year	Туре		url
	PGE Advanced Metering Infrastructure Operational Savings <i>RE 85</i>	2012	Report	http://e9rada	r.link/g6eo

In July 2012, PGE filed its AMI Operational Savings Report. The report included a section on AMI benefits. PGE calculated that after six months (July 2011 to December 2011) of AMI being fully deployed, PGE gained \$8.7M in actual operational benefits. On an annualized basis, this number created \$17.4M in benefits, which is \$0.8M less than the estimate developed in 2007. PGE expected additional benefits relating to the elimination of eight full-time employees, which were estimated to be eliminated by June 2012.

Document: AMI Report

7/31/2012

https://e9radar.link/is49

Order Compliance (AMI Operational Benefits Report)

P. 2 of pdf summarizes the AMI project, p. 4 of pdf shows a chart of benefits. Various other benefits explained throughout.

Utilit	y / Holding Company			Analysis
Pacif	iCorp Berkshire Hathaway			Detailed
\$B	Class	Year	ben/cost/net app./deny/set/pend	AMI Meters
\$1.3	Integrated	2016		47

Summary Pacific Power (PacifiCorp) began developing an AMI business case in 2014. In the PUC's order approving PacifiCorp's 2015 annual smart grid report, the commission requested that the company continue to provide updates on AMI project development. In August 2016, PacifiCorp filed a confidential business case analysis for AMI deployment in its annual smart meter report. The report provided an AMI deployment strategy, cost saving categories, functionalities, and other details. In December 2016, the commission approved the smart grid report and required PacifiCorp to provide an "Oregon AMI Roadmap" with costs, cost savings, reconnection times, analysis of data, and other provisions. PacifiCorp included these items in the 2017 annual smart grid report, and this report was accepted in February 2018.

Proceeding:	Year	Туре	url
PacifiCorp AMI Charges	2018	Opt-Out	https://e9radar.link/rzyiy
ADV 821			

Description:

In August 2018, Pacificorp filed a petition to remove a 'Removal Charge' for opting out of AMI as a result of feedback and safety concerns during AMI rollout. The petition noted plans to install 590,000 AMI meters in Oregon, and as of July 2018, 203,000 meters had been replaced and 1,500 customers opted-out of AMI (0.76%).

Document:	Initial Filing	8	/3/2018
-----------	----------------	---	---------

https://e9radar.link/kayf

Initial Utility Filing (charges change)

Pacificorp's application to adjust charges and modify its opt-out program.

Proceeding:	Year	Туре	url
PacifiPower Rule 8 and Schedule 300 AMI Revisions <i>UE 322</i>	2017	Opt-Out	https://e9radar.link/n61t

Description:

In January 2017, PacifiCorp filed Advice No. 17-001 to replace its tariff sheets for Rule 8 and Schedule 300, which provided rules and rates for AMI opt-out. The commission noted that the implementation time was likely too soon for customers to realize their options, and PacifiCorp agreed to notify customers of metering options, in addition to the submission of a report which detailed AMI deployment information, monthly costs, and an analysis of cost effectiveness. The docket also noted the meter deployment start date in January 2018.

Document: Staff Recommendation

3/8/2017

https://e9radar.link/6225

Staff Recommendation and Decision

P. 3-4 describe the tariff revisions and stipulation

Proceeding:	Year	Туре	url
PacifiCorp : Smart Grid Report(s)	2011	Report	http://e9radar.link/w9l5
UM 1667			

In May 2012, the Oregon PUC directed Pacificorp to file annual Smart Grid Reports (order No. 12-158 in docket no. UM 1460). In Pacificorp's 2013 Report, the company noted several internal stakeholder groups were evaluating AMI deployment. The company began formulating a business case in 2014. In the 2016 report, Pacificorp cited an April 2016 letter to the commission which announced its intentions to install 590,000 smart meters. Reduction of O&M expenses was listed as a large source of benefits, in addition to customer benefits. The project also included FAN, WAN, MDMS, and a customer portal. IT and network design was proposed to start in 2016, with meter deployments beginning in 2018 and commencing at the end of 2019. In the commission's order accepting the 2016 report, Pacificorp was directed to file additional information. Pacificorp's 2017 Report provided the commission-required "AMI Roadmap." The 2019 Smart Grid Report included cost amounts and a follow-up to the 2016 plan.

Document:	2019 Report	8/1/2019	https://e9radar.link/1h7
	PacifiCorp, d/b/a Pacific Power,	2019 Annual Smart Gi	rid Report

P. 19 lists current status of AMI; Appendix C, p. 66, lists business case savings but no numbers

8/1/2013

Document: 2016 Report	8/1/2016	https://e9radar.link/rq9
-----------------------	----------	--------------------------

PacifiCorp, d/b/a Pacific Power, 2016 Annual Smart Grid Report

Project summary of AMI on p. 20

Document: 2013 Report

https://e9radar.link/jam

PacifiCorp, d/b/a Pacific Power, 2013 Annual Smart Grid Report

Initial pilot/proposal of AMI p. 43 of pdf

State Summary

PA

In January 2008, HB 2200 proposed that utilities file initial smart meter technology procurement and installation plans for approval by August 2009. HB 2200 was signed into law as Act 129 in October 2008, and included provisions for the adoption of smart meter technology over a period no longer than fifteen years. This legislation also states that customers may not opt-out of smart meter deployments. In June 2009, the commission established standards for smart meter implementation and identified fifteen functionalities which smart meters should support. Subsequent AMI filings did not present full business cases or benefits calculations. The Pennsylvania Public Utilities commission requires that all customers receive smart meters and pay utility-specific smart meter surcharges until full deployment is completed in 2023, in accordance with Act 129.

Notable Resources: House Bill 2200: https://e9radar.link/71l PUC Page: https://e9radar.link/df3g Act 129: https://e9radar.link/dbpr

Utility / Holding Company

Analysis

PECO	Energy Exelon				Detailed
\$B	Class	Year	ben/cost/net	app./deny/set/pend	AMI <u>Meters</u>
\$2.2	Restructured	2013	• • •		1,669,061

Summary In August 2009, PECO Energy requested commission approval for its Smart Meter Plan to deploy 600,000 smart meters and its accompanying cost recovery surcharge mechanism. The original cost of AMI deployment was estimated at \$215-225M depending on certain costs. During the pendency of the application, PECO was awarded a \$200M SGIG. PECO divided its Smart Meter Plan into three requests, each with their own petition and settlement agreement: a technology procurement and testing phase, development of dynamic pricing, and universal deployment of AMI. PECO's initial request in August 2009 was for its technology procurement phase and deployment of 100,000 smart meters. PECO filed a request for its dynamic pricing plan in October 2010, and in January 2013, PECO filed a formal request to deploy 1.2M smart meters to the rest of its service territory. Net benefits of universal deployment were estimated at \$59.7M. In August 2013, the commission approved the universal meter deployment portion of the plan.

Proceeding:	Year	Туре	url
PECO 2017 Smart Meter Cost Recovery <i>M-2017-2610106</i>	2017	Cost Recovery	http://e9radar.link/zcd4

Description:

In June 2017, PECO filed for an extension and modification of the smart meter recovery mechanism. The case noted that ongoing smart meter costs were rolled into base rates, and over/under collection balances through January 2016 needed to be refunded through the smart meter recovery surcharge. Expands and modifies the smart meter cost recovery mechanism; does not present the business case.

Document: Cost Adjustment

6/23/2017

https://e9radar.link/bcm

Cost Adjustment

PA



PECO Smart Meter Cost Recovery	2014	Cost Recovery	http://e9radar.link/xhk1
Surcharge 2014			
M-2014-2442548			

In September 2014, PECO filed for an update to its smart meter cost recovery surcharge. The commission noted that the final order in docket no. M-2009-2123944 stated that the rate will only be updated if the rate changes by more than 5%. PECO has recalculated the rate and determined that it would change rates by less than 5%. Due to this language, the commission did not allow an adjustment of the surcharge.

Document: Rate	Update		9/15/2014	https://e9radar.link/dv8
Rate	Update			
Proceeding:		Year	Туре	url
PECO Smart Mete <i>M-2014-2435982</i>	r Charge	2014	Cost Recovery	http://e9radar.link/3h0h
Description:				
	opened in August overy Surcharge.	2014 to	review PECO's a	nnual reconciliation of the
Document: Rate	Update		8/1/2014	https://e9radar.link/qod
Rate	Update			
Proceeding:		Year	Туре	url
PECO's Smart Met Surcharge <i>M-2014-2426362</i>	ter Cost Recovery	2014	Cost Recovery	http://e9radar.link/8pwb
Description:				
Updates were pe		terly bas		ter Cost Recovery Surcharge. tment PECO requested

Document: Rate Update

6/13/2014

https://e9radar.link/qe13

Rate Update

	/ Holding Company Electric Utilities PPL				Detai
\$B	Class	Year	ben/cost/net	app./deny/set/pend	AMI <u>Meters</u>
\$1.9	Restructured	2014	•		?
	programs and attested that i After several months of cons and ordered PPL to file a full application of their updated s implement a new mesh netw In September 2015, the comm including the provision that F	ideration, the Smart Meter Smart Meter F ork, AMI mete nission appro	commission deniec Plan by December 2 Plan until June 2014 ers, MDMSS, and a v ved PPL's applicatio	I the request for exem 2012. PPL delayed the , at which time it prop ariety of other techno on with a few modifica	nption bosed to blogies.
	Proceeding:	Year	Туре		url
	Proceeding: PPL 2016 Smart Meter Report <i>M-2017-2586741</i>	Year 2017	Type Report	http://e9radar	
	PPL 2016 Smart Meter Report	2017 eir Smart Met	Report er Reconciliation re	port. The report expla	link/1x6d
	PPL 2016 Smart Meter Report <i>M-2017-2586741</i> Description: In January 2017, PPL filed th	2017 eir Smart Met	Report er Reconciliation re	port. The report expla	link/1x6d
	PPL 2016 Smart Meter Report <i>M-2017-2586741</i> Description: In January 2017, PPL filed th costs were calculated and re	2017 eir Smart Met	Report er Reconciliation re contains little narra	port. The report expla tive.	link/1x6d
	PPL 2016 Smart Meter Report <i>M-2017-2586741</i> Description: In January 2017, PPL filed th costs were calculated and re Document: Report	2017 eir Smart Met	Report er Reconciliation re contains little narra	port. The report expla tive.	link/1x6d
	PPL 2016 Smart Meter Report <i>M-2017-2586741</i> Description: In January 2017, PPL filed th costs were calculated and re Document: Report Report	eir Smart Met ecovered and	Report er Reconciliation re contains little narra 1/31/2017	port. The report expla tive.	link/1x6d ains how clink/Okw
	PPL 2016 Smart Meter Report M-2017-2586741 Description: In January 2017, PPL filed th costs were calculated and re Document: Report Report Proceeding: PPL Smart Meter Charge	eir Smart Met ecovered and Year 2014	Report er Reconciliation re contains little narra 1/31/2017 Type Cost Recovery	port. The report expla tive. https://e9radar http://e9radar.li	link/1x6d ains how clink/Okw

Proceeding:	Year	Туре	url
PPL Smart Meter Plan	2014	AMI Proposal	http://e9radar.link/kwef

M-2014-2430781

Description:

This case was opened in compliance with the June 2010 order in PPL's first Smart Meter Plan case, case no. M-2009-2123945, which directed PPL to submit a new plan by June 2014. In its June 2014 filing, PPL determined that it would need to place 1.2M meters in order to meet the commission's standards (esp. to realize net metering, remote disconnect, etc.) for an estimated cost of \$450M. The total project was estimated to last from 2015 -2022, including a 3-year meter deployment and installation of MDMS and other technologies. In the commission's September 2015 order approving the Smart Meter Plan, the commission directed PPL to investigate and track all sources of potential cost savings related to the radio frequency mesh smart meter system, including meter reading, services, back-office, contact center, theft reduction, revenue enhancement, avoided capital costs, and distribution operations. These savings were to be reflected in the Smart Meter Rider mechanism.

Document: Final Order9/3/2015https://e9radar.link/95								
	Opinion and Order - 2430781-OSA (REV)- 9-3-15 PM - Exceptions to ID - Petition of PPL for Approval of Smart Meter Plan							
	Summarizes the case history and approves the new plan. P. 13 includes a cost summary table, p. 9 describes technology, p. 12 discusses implementation timeline							
Document:	Application		1/8/2014	https://e9radar.link/keu				
	Application							
Proceeding:		Year	Туре	url				
PPL Smart M	1eter Technology Plan	2009	AMI Proposal	http://e9radar.link/p08v				

M-2009-2123945

Description:

In August 2008, PPL filed its Smart Meter Plan, which proposed a variety of studies and pilots related to smart meters over 3 years for \$16.4M. PPL Electric noted that its current AMR system met the minimum requirements set forth by the commission, and its meters accomplished the minimum capabilities described. The company estimated \$380-\$450M for a complete replacement. PPL requested a 30 month grace period as a time to study, test, and pilot technologies that will extend the capabilities of its current system. In June 2010, the commission filed an order which stated that PPL's metering system did not meet Act 129 requirements, and that the company should evaluate a Smart Meter Plan. In May 2012, PPL filed for an extension of its grace period by two years to December 2014, though the commission awarded the extension through June 2014. PPL complied and opened docket no. M-2014-2430781 to house their updated plan.

Document: Order

6/24/2010 https://

https://e9radar.link/vqbg

Rewrite Opinion and Order - M-2009-2123945 - OSA - 04-15-10 PM - PPL Smart Meter Order

Order rejecting PPL's claim that the current AMI system meets requirements. P. 5 confirms that PPL uses AMR, p. 32 orders PPL to file another plan

Document:	Proposal	8/14/2009	https://e9radar.link/6j2
	Proposal		
	Procurement and Installation Pla	an	
Document:	Petition	8/14/2009	https://e9radar.link/fv0
	Petition		
	Requested that the commission current capabilities, p. 11 describ	•	
Document:	Pilot Evaluation	8/14/2009	https://e9radar.link/jgta
	Evaluation		

Attachment provided CBAs for each pilot program

Utility	/ Holding Company				Analysis
West	Penn Power Company First Energy				Detailed
\$B	Class	Year	ben/cost/net	app./deny/set/pend	AMI <u>Meters</u>
\$1.0	Restructured	2014			387,973

Summary West Penn filed its smart meter implementation plan (SMIP) in August 2009. During the pendency of the SMIP proceeding, FirstEnergy and West Penn's corporate parent, Allegheny Energy, announced their intent to merge. West Penn's smart meter deployment was included in the FirstEnergy smart meter planning dockets (see Metropolitan Edison Co. for full details) as a result of a joint settlement in its original docket in June 2011. West Penn agreed to conduct an independent CBA, decelerate its deployment plan, review/revise its EE/DR plans, and consider cost recovery aspects independently from the other companies. Most of West Penn's planning development costs were approved for recovery in the initial docket, but an additional \$5.1M was approved through the FirstEnergy case.

Proceeding:	Year	Туре	url
West Penn Smart Meter Technology Plan <i>M-2009-2123951</i>	2009	AMI Proposal	http://e9radar.link/oeoz

Description:

In August 2009, West Penn filed its Smart Meter Technology Plan. West Penn projected the cost of \$29.5M over a 13-year deployment and 2-year assessment phase. Amidst this proceeding in May 2010, West Penn's parent company Allegheny Power merged with FirstEnergy Corp. Additionally, in September 2010, in docket no. M-2009-2093218, West Penn filed a petition to amend its current EE & conservation/DR plan, which included smart meter deployment utilization. In order to consolidate these issues, in March 2011 West Penn filed a joint stipulation which agreed to decelerate their smart meter deployments, generate a new business case, honor the new business arrangement with FirstEnergy, and to reconsider costs for its EE/DR plan. The stipulation was approved in June 2011.

Document: Revised Plan

8/31/2011

https://e9radar.link/l83

Revised Smart Meter Technology Procurement & Installation Plan Compliance Filing - West Penn Power

P. 2-4 lists settlement terms, p. 4-5 describes merger, p. 6-11 explains commitments

PA

三ノ					
	_				
	Document:	Stipulation	3/9/2011	https://e9radar.	link/x4d2
		Amended Joint Petition for Se	ettlement - West Pe	enn Power Company	
		P. 5 starts to summarize st timeline, p. 19 of pdf shows			ciation
	Document:	Order approving modification	ns 6/30/2011	https://e9radar.l	ink/exqm
		Petition of West Penn Power of its Smart Meter Technology P 2123951-ALJ.docx			
	Document:	Testimony	3/21/2011	https://e9rad	ar.link/t8i
		Testimony In Support Of Settl	ement - West Penr	n Power Co	
		Testimony with plans, ben operational benefits	efits listed through	out; p. 40 has a table	of
	Document:	Application	8/10/2009	https://e9rada	r.link/6on
		West Penn's Smart Meter Plar	, Petition of		
		P. 13 lists some benefits, p.	100 lists costs and	l benefits	
Utility	/ Holding Com	oany			Analysis
Duqu	esne Light Co Du	uquesne Light			Detailed
\$B	Class	Year	ben/cost/net	app./deny/set/pend	AMI <u>Meters</u>
\$0.9	Restructured	2012	•		501,594
Summ	requested a AMR system for AMI depl approval for monitoring o		conduct smart met ch updates, and in esne filed an additi dd outage commu nodification to their	er research and utilize July 2010 filed their f onal docket to reques nication and voltage plan in 2015 for	e their irst CBA
		mart Matar Adjustment 2016	Cost Deservery		

Duquesne Smart Meter Adjustment 2016 Cost Recovery http://e9radar.link/efdk M-2016-2580740

Description:

> Duquense adjusted its smart meter recovery charge from \$3.73 to \$5.44 for single-phase meters and \$3.05 to \$5.16 for poly-phase meters.

Document: Rate Adjustment 12/20/2016 https://e9radar.link/c39

SMC Rate Adj; Supp No 148 to PA PUC No 24; Eff: 1/1/17 - DLC

P. 6 details costs of the adjustments

\smile	

Proceeding:	Year	Туре	url
Duquesne 2016 Smart Meter Charge <i>M-2016-2568396</i>	2016	Cost Recovery	http://e9radar.link/a5bf
Description:			
Duquesne adjusted its smart met The monthly charge per meter in from \$2.59 to \$3.05 for poly-pha	creased f	rom \$3.50 to \$3.73 f	
Document: Rate Adjustment		9/20/2016	https://e9radar.link/9qb4
SMC Rate Adj; Supp	No 142 to	PA PUC No 24; Eff:	10/1/16 - DLC
Proceeding:	Year	Туре	url
Duquesne Smart Meter Charge Supplement <i>M-2014-2459259</i>	2014	Cost Recovery	http://e9radar.link/uydp
Description:			
Duquesne adjusted its smart met month from \$1.64 to \$4.68 for po	-		
Document: Rate Adjustment		12/22/2014	https://e9radar.link/sy3
Duquesne Smart Met	er Supp	#108	
Proceeding:	Year	Туре	url
Duquesne Smart Meter Adjustmen <i>R-2014-2452820</i>	t 2014	Cost Recovery	http://e9radar.link/5ymu
Description:			
Duquesne filed an adjustment to adjustment changes how interest	-	-	ter charge. In particular, this
Document: Rate Adjustment		11/24/2014	https://e9radar.link/bt3
Supplement No. 105	to Duque	ense Light Company'	s Tariff Electric
Proceeding:	Year	Туре	url
Duquesne Light's Smart Meter Charge Adjustment <i>M-2014-2443</i> 808	2014	Cost Recovery	http://e9radar.link/htl2
Description:			
Duquense adjusted its smart met meters and poly-phase meters. T implement smart meter technolog maintenance and personnel train	he SMC r gy and th	ecovers all eligible c	osts incurred by Duquesne to

Document:	Rate	Adjustment
-----------	------	------------

9/19/2014

https://e9radar.link/p1r

SMC Adj.; Supp No 101 to PA PUC No 24; Eff: 10/1/14 - Duquesne Light



JUIILY	/ Holding Com	Jally				Analysi
Penns	sylvania Electric	Co First Energy				Detaile
\$B	Class		Year	ben/cost/net	app./deny/set/pend	AMI <u>Meters</u>
\$0.9	Restructured		2014			513,043
Summ	nary See Metropo	olitan Edison Co. for	details.			
	Proceeding:		Year	Туре		url
	Penelec Sma <i>M-2014-243</i>	art Meter Charge 5167	2014	Reference	http://e9radar.l	ink/97mm
	Description:					
	-	014, Penelec filed th very charge up to Ju			nancial recovery of its	smart
	Document:	Report		7/31/2014	https://e9rac	lar.link/ron
		Pennsylvania Electi Reconciliation State Reconciliation Year	ement of R	evenue and Expe	echnologies Charge nses for the SMT-C	

Proceeding:	Year	Туре	url
FirstEnergy Smart Meter	2009	AMI Proposal	http://e9radar.link/tvt7
Technology Plan Filings			
M-2009-2123950			

In August 2009, Metropolitan Edison Company (Met-Ed), Pennsylvania Electric Company (Penelec) and Pennsylvania Power Company (Penn Power) (collectively, FirstEnergy companies) filed a smart meter implementation plan, anticipating a cost of \$325M for service to over 1.3M customers. The companies proposed a two-year assessment period to inform a 15-year full-scale deployment of smart metering across service territories, to be filed after the assessment period. The trial period was proposed to deliver 5,000-10,000 smart meters and will progress to build out an additional 60,000 meters in order to 'debug' the system prior to full deployment. The Assessment Period was estimated to cost \$29.5M. In June 2010, the commission issued an order requesting a rewrite of the companies smart meter plans due to issues with cost recovery. Later that month, the commission approved the tariff revisions, noting that the proposal for a reconcilable automatic adjustment clause was favored over inclusion of costs in base rates. In May 2011, the FirstEnergy companies filed for an extension of time for their deployment plan to December 2012 due to technological and process-related issues. Docket no. M-2013 -2341990 was opened in January 2013 to house the FirstEnergy companies' updated smart meter deployment plan.

Document: Application

8/14/2009

https://e9radar.link/m94

First Energy's Smart Meter Technology Plan

P. 6 has long-term plan, p. 24 of pdf provides full smart meter plan and detailed costs; does not quantify benefits

Document:	Request for extension	5/25/2011	https://e9radar.link/q37z			
	Petition for Extension to file Smart	Meter - Met Ed, Pe	enelec, Penn Power			
	Notes technical and procedural	issues that led to	plan delay			
Document:	Order approving revisions	8/3/2010	https://e9radar.link/b0kc			
	Opinion and Order - 2123950-OSA-0051 - 07-29-10 PM - Petition for Reconsideration					
	P. 4-5 discusses concerns with o	cost recovery				
Document:	Rewrite Order	6/9/2010	https://e9radar.link/yap			
	Rewrite Opinion & Order-2123950-OSA-0038-First Energy Smart Meter Plan					
	Order to rewrite the Implement	ation Plan, cost iss	ues listed on p. 21			

Utility / Holding Company					
Metro	politan Edison Co FirstEnergy				Detailed
\$B	Class	Year	ben/cost/net	app./deny/set/pend	AMI <u>Meters</u>
\$0.8	Restructured	2014	•		326,410

Summary The Pennsylvania FirstEnergy companies (Metropolitan Edison Co., Pennsylvania Electric Co., and Pennsylvania Power company [Penn Power]) filed their smart meter implementation plan (SMIP) jointly in August 2009. This plan created described company actions for the commission-approved 30-month grace period. During the grace period in 2010, FirstEnergy deployed limited AMI, DA, VVO, and direct load control devices in the MetEd territory through a SGIG. In January 2013, the FirstEnergy companies proposed a smart meter deployment plan, which included an assessment period which studied an initial deployment in the Penn Power service territory and full deployment over three years. The plan also added plans to deploy AMI in West Penn Power territory, which was recently acquired by FirstEnergy. The plan was approved in March 2014, but was quickly followed by a petition from the FirstEnergy companies to accelerate the deployment timeline by one year. The commission accepted the accelerated plan in June 2014. Debate around cost recovery and annual tariff adjustments continued in several dockets after the approval of the deployment plan.

Notable Resources: SGIG: https://e9radar.link/pmw3

Proceeding:	Year	Туре	url
Met-Ed Smart Meter Deployment Plan	2012	AMI Proposal	http://e9radar.link/b5qs

M-2013-2341990

Description:

In December 2012, four related FirstEnergy Companies—MetEd, Penn Power, and West Penn Power, and Penelec— filed their joint smart meter deployment plan, following the extended smart meter assessment period established in docket no. M-2009-2123950. The new plan cited deployment of 2.1M meters, 98% of which would be installed by 2019, and requested recovery through each of the companies' Smart Meter Technologies Rider (SMT-C), including recovery of an additional \$5.1M for West Penn's rider (2009-2010 costs). The plan was estimated to cost \$1.3B. In March 2014, the commission issued an order approving the original deployment plan and directed the companies to implement an accelerated deployment schedule. In August 2014, the FirstEnergy companies filed tariff supplements requesting base rate increases related to smart meter deployments. The Commission separated these cases into 8 separate dockets (a base rate increase and Smart Meter Charge Rider for each company). Despite the separation, the FirstEnergy companies filed identical compliance documents in each docket, except for cost recovery issues.

Document: Revision	4/7/2014	https://e9radar.link/aw59
--------------------	----------	---------------------------

FE Smart Meter Deployment Plan Supplemental Testimony Fitzpatrick with plans

FE Updated plan in compliance with commission order, contains updated testimony and CBA. P. 165-170 show cost adjustments, p. 79 shows cost savings chart

Document: Appli	ation	12/31/2012	https://e9radar.link/fa7
-----------------	-------	------------	--------------------------

Smart Meter Deployment Plan Petition - Met Ed

Fitzpatrick testimony (statement no. 4, starting on p. 179 of pdf) describes business case and plans. P. 189 of pdf

Document: Cost Recovery Settlement 1/30/2016 https://e9radar.link/1hsr

Met-Ed Joint Petition for Settlement and Exhibits 2 thru 7.pdf

Describes the cost savings issue and solutions for Met-Ed

Proceeding:	Year	Τνρε	url
-		. 5 12 2	011
FirstEnergy Smart Meter	2009	AMI Proposal	http://e9radar.link/tvt7
Technology Plan Filings			

M-2009-2123950

In August 2009, Metropolitan Edison Company (Met-Ed), Pennsylvania Electric Company (Penelec) and Pennsylvania Power Company (Penn Power) (collectively, FirstEnergy companies) filed a smart meter implementation plan, anticipating a cost of \$325M for service to over 1.3M customers. The companies proposed a two-year assessment period to inform a 15-year full-scale deployment of smart metering across service territories, to be filed after the assessment period. The trial period was proposed to deliver 5,000-10,000 smart meters and will progress to build out an additional 60,000 meters in order to 'debug' the system prior to full deployment. The Assessment Period was estimated to cost \$29.5M. In June 2010, the commission issued an order requesting a rewrite of the companies smart meter plans due to issues with cost recovery. Later that month, the commission approved the tariff revisions, noting that the proposal for a reconcilable automatic adjustment clause was favored over inclusion of costs in base rates. In May 2011, the FirstEnergy companies filed for an extension of time for their deployment plan to December 2012 due to technological and process-related issues. Docket no. M-2013 -2341990 was opened in January 2013 to house the FirstEnergy companies' updated smart meter deployment plan.

Document:	Application	8/14/2009	https://e9radar.link/m94	
	First Energy's Smart Meter Technol	ogy Plan		
	P. 6 has long-term plan, p. 24 o detailed costs; does not quantif		smart meter plan and	
Document:	Request for extension	5/25/2011	https://e9radar.link/q37z	
	Petition for Extension to file Smart	Meter - Met Ed, Pe	enelec, Penn Power	
	Notes technical and procedural	issues that led to	plan delay	
Document:	Order approving revisions	8/3/2010	https://e9radar.link/b0kc	
	Opinion and Order - 2123950-OSA- Reconsideration	-0051 - 07-29-10 P	M - Petition for	
	P. 4-5 discusses concerns with	cost recovery		
Document:	Rewrite Order	6/9/2010	https://e9radar.link/yap	
Rewrite Opinion & Order-2123950-OSA-0038-First Energy Smart Meter Plan				
Order to rewrite the Implementation Plan, cost issues listed on p. 21				

Utility	/ Holding Company				Analysis
Penns	sylvania Power Co First Energy				Detailed
\$B	Class	Year	ben/cost/net	app./deny/set/pend	AMI <u>Meters</u>
\$0.3	Restructured	2014			167,639

Summary See Metropolitan Edison Co. for details.

Proceeding:	Year Type	url

PennPower Smart Meter Charge	2014	Cost Recovery	http://e9radar.link/l7yz
M-2014-2435169			

This docket provides a summary of the smart meter recovery charge up to June 30, 2014

Document:	Financial Update		7/31/2014	https://e9radar.link/270
	Financial Update			
Proceeding:		Year	Туре	url
FirstEnergy Technology <i>M-2009-212</i>	Plan Filings	2009	AMI Proposal	http://e9radar.link/tvt7

Description:

In August 2009, Metropolitan Edison Company (Met-Ed), Pennsylvania Electric Company (Penelec) and Pennsylvania Power Company (Penn Power) (collectively, FirstEnergy companies) filed a smart meter implementation plan, anticipating a cost of \$325M for service to over 1.3M customers. The companies proposed a two-year assessment period to inform a 15-year full-scale deployment of smart metering across service territories, to be filed after the assessment period. The trial period was proposed to deliver 5,000-10,000 smart meters and will progress to build out an additional 60,000 meters in order to 'debug' the system prior to full deployment. The Assessment Period was estimated to cost \$29.5M. In June 2010, the commission issued an order requesting a rewrite of the companies smart meter plans due to issues with cost recovery. Later that month, the commission approved the tariff revisions, noting that the proposal for a reconcilable automatic adjustment clause was favored over inclusion of costs in base rates. In May 2011, the FirstEnergy companies filed for an extension of time for their deployment plan to December 2012 due to technological and process-related issues. Docket no. M-2013 -2341990 was opened in January 2013 to house the FirstEnergy companies' updated smart meter deployment plan.

Document:	Application	8/14/2009	https://e9radar.link/m94		
	First Energy's Smart Meter Technol	logy Plan			
	P. 6 has long-term plan, p. 24 o detailed costs; does not quantif		smart meter plan and		
Document:	Request for extension	5/25/2011	https://e9radar.link/q37z		
	Petition for Extension to file Smart	Meter - Met Ed, Pe	enelec, Penn Power		
	Notes technical and procedural	issues that led to	plan delay		
Document:	Order approving revisions	8/3/2010	https://e9radar.link/b0kc		
	Opinion and Order - 2123950-OSA-0051 - 07-29-10 PM - Petition for Reconsideration				
	P. 4-5 discusses concerns with cost recovery				
Document:	Rewrite Order	6/9/2010	https://e9radar.link/yap		
Rewrite Opinion & Order-2123950-OSA-0038-First Energy Smart Meter Plan					
Order to rewrite the Implementation Plan, cost issues listed on p. 21					

PA

State Summary

RI

In April 2017, Rhode Island Public Utilities commission announced the Power Sector Transformation Initiative. As part of its November 2017 Phase 1 report, the PUC recommended the utilities invest in AMI and other grid connectivity services, noting, "As we modernize the electric grid, we have the opportunity to create greater intelligence at the grid edge that may fundamentally transform the capabilities, costs, and control... To take advantage of this opportunity, Rhode Island must invest in Advanced Meter Functionality (AMF) and software platforms." In response, in November 2017, National Grid filed its Power Sector Transformation Plan, which outlined a vision which includes AMI. In 2019, National Grid began a stakeholder engagement process which may shape how the state regulates AMI.

Utility	/ Holding Company			Analysis
Narra	gansett Electric National Grid			Detailed
\$B	Class	Year	ben/cost/net_app./deny/set/pe	AMI end <u>Meters</u>
\$1.0	Restructured	2017	••	✓ 257

Summary In November 2017, Narragansett Electric (National Grid) proposed a Power Sector Transformation Plan (PSTP) and an associated rate case which outlined several grid-related investment plans. The PSTP included AMF deployment. In June 2018, parties submitted a settlement agreement in the PSTP proceeding. The AMI portion of the PSTP settlement agreement included a requirement for National Grid to file a revised business case, including a cost benefit analysis, data governance plan, and a detailed customer engagement plan. The settlement also requires the cost benefit analysis to incorporate the cost/benefit framework filed in May 2017 in the electric distribution system investigation docket. The commission approved the settlement in June 2018, which acknowledged that AMI is a foundational part of grid modernization, though it didn't explicitly authorize deployment. In compliance with the settlement, starting in 2018, National Grid engaged in several stakeholder processes to develop a new AMI business case and implementation plan. In National Grid's 2018/2019 Annual Report, the company committed to filing an updated request for AMF approval and business case in 2020.

> Notable Resources: AMF presentation: 2018/2019 Annual Report:

RI

Proceeding:	Year	Туре	url
National Grid Power Sector Transformation Plan	2017	AMI Proposal	https://e9radar.link/q4grh
4780			

In November 2017, National Grid filed the Power Sector Transformation Plan (PSTP), which outlined the company's investment plans. The plan proposed numerous grid modernization and DER investments and initiatives, divided into the following categories: investments that enable grid modernization; advanced metering functionality; electrification proposals, including an electric heat initiative and an electric transportation initiative; utility-owned energy storage and solar demonstration programs; and a rewards program for incomeeligible customers. Cost recovery was considered in a separate rate case docket. The settlement agreement, filed in June 2018, included a requirement for National Grid to update its advance metering business case and engage in a stakeholder process to develop additional plans for AMI deployment. In June 2018, the PUC verbally issued an approval of the settlement agreement for National Grid's rate case and \$29.1M.

Document:	Settlement	6/6/2018	https://e9radar.link/1a80a
	Settlement		
	Requires NG to refile its busines	ss case before De	cember 2018.
Document:	Proposal	11/27/2017	http://e9radar.link/cbcb1

Proposal

Chapter 2, beginning on p.38 of pdf, compares costs/benefits, p. 274 of pdf cites AMI benefits/impacts. P. 96 shows a comparison of CBA results.

Proceeding:	Year	Туре	url
National Grid 2017 Rate Case	2017	Cost Recovery	https://e9radar.link/gveup
4770			

Description:

In November 2017, National Grid filed for a rate increase which included continued upkeep and maintenance; job additions which in part would assist in processing interconnection of DER; and low-income customer engagement including providing a fixed 15% bill discount. In addition to typical investments, the rate case supported the company's Power Sector Transformation Plan (PSTP), filed in a separate docket. The PSTP and associated costs included a full advanced metering functionality (AMF) roll-out to all of its 790,000 customers coupled with an opt-out time varying rates program by 2022, a data portal, grid modernization investments, a 3-year electric transportation acceleration initiative, and a suite of performance incentive mechanisms. In August 2018, the parties crafted a settlement plan which included the obligation to update the AMF business case, to be filed no later than February 2019. The settlement also called for stakeholder processes, a precise schedule, rate class allocation, a data governance plan, and other notes.

Document: Table of Contents

11/27/2011

https://e9radar.link/ie1xw

Transmittal Letter (Table of Contents)

Provides a guide to attached testimony books on p. 3-7; p. 11 of pdf summarizes general requests

RI



Proceeding:	Year	Туре	url
Investigation Into the Changing Distribution System 4600	2016	Report	http://e9radar.link/pqcm

In March 2016, the commission opened a docket to develop a report for the PUC's review of the National Grid's rate structure in future proceedings. The scope included a review of the necessary factors for determining rates in the Renewable Energy Growth Program, and to improve consistency within and across programs. In October 2017, the PUC approved the guidance document. The guidance document detailed how the PUC should implement distribution system goals, rate design principles, and benefit-cost framework.

Document: Final Guidance

11/15/2017

https://goo.gl/evu9X7

Public Utilities Commission's Guidance on Goals, Principles and Values for Matters Involving The Narragansett Electric Company d/b/a National Grid

Result of the proceeding: a guidance document to aid the commission in distribution cases.

State Summary

SC

South Carolina IOUs file information about AMI deployment plans primarily in cost recovery dockets. Coops in South Carolina have significant AMI development (>90%).

Utility	/ Holding Company			Analysis
Duke	Energy Carolinas Duke			Detailed
\$B	Class	Year	ben/cost/net app./deny/set/pend	AMI <u>Meters</u>
\$1.8	Integrated	2016	• • •	520,261

Summary In 2013, Duke Energy was awarded a SGIG to deploy AMI in its North and South Carolina territories. Upon its first official AMI cost deferral filing in 2016, DEC had deployed 95,000 meters and committed to deploying 490,000 more in a two-year period. DEC noted that it had 'already begun' full deployment. A 2016 cost recovery filing requested deferral of \$45M of AMI costs, and noted that deployment was nearly complete. In DEC's 2018 rate case, DEC was allowed to recover \$15M in May 2019.

Proceeding:	Year	Туре	url
DEP 2018 Rate Case	2018	Cost Recovery	https://e9radar.link/2ykj
2018-318-E			

Description:

In October 2018, Duke Energy Progress (DEP) filed its 2018 rate case, which requested an increase in retail revenues of \$59M, which includes \$5.1M and \$5.8M for grid investments in 2020 and 2021. DEP also requested additional accounting orders relating to AMI deployment and other grid investments between rate changes. At the time of application, DEP had deployed 38,000 smart meters, and planned to deploy the remaining 128,000 meters. The case also requests approval of AMI-enabled programs, such as the Prepaid Advantage Pilot Program

Document: Proposed Order	5/1/2019	https://e9radar.link/w97r
--------------------------	----------	---------------------------

Proposed Order of the South Carolina Office of Regulatory Staff

Does not break out AMI into its own category of consideration, but requires annual AMI benefit report

Document: Application 11/8/2018 https://e9radar.link/7kf1

Application Of Duke Energy Progress, LLC For Adjustments In Electric Rate Schedules And Tariffs And Request For An Accounting Order

P. 10 lists meter numbers (128,000), p. 17 details AMI-enabled programs

Document: Testimony

11/8/2018 https://e9radar.link/myvf

Direct Testimony of Donald Schneider, Jr. for Duke Energy Progress, LLC

The Schneider testimony is the only AMI-specific testimony filed in this case. P. 10 explains customer benefits

SC

Proceeding:	Year	Туре	url
DEC 2018 Rate Case	2018	Cost Recovery	https://e9radar.link/ttq1
2018-319-E			

In DEC's 2018 rate case, the company sought to recovery the financial effects of the deprecation of three years of AMI meter deployment (\$15M of the \$231M increase requested), carrying costs on investments, and carrying costs on the deferred costs. At the time of application, DEC's deployment program was nearly completed. The case notes that approval to defer AMI costs to a future rate case was approved in Docket No. 2016-240-E. This rate case also originally contained the company's Grid Improvement Plan (GIP), which integrates some smart meter benefits, but a stipulation in March 2019 moved consideration of the GIP and cost recovery to another docket.

Document: Testimony 11/8/2018 https://e9radar.link/x57c

Direct Testimony of Donald Schneider Jr., for Duke Energy Carolinas LLC

The Schneider testimony broadly explains AMI savings and implementation;

Document: Final Order5/21/2019https://e9radar.link/g882

ORDER - Application of Duke Energy Carolinas, LLC for Adjustments in Electric Rate Schedules and Tariffs and Request for an Accounting Order

P. 53-54 discuss AMI amortization

Document: Application 11/8/2018

https://e9radar.link/vh54

Application On behalf of: Duke Energy Carolinas, LLC

P. 11 generally describes the AMI request

Proceeding:	Year	Туре	url
DEC Deferral of AMI Costs	2016	Cost Recovery	https://e9radar.link/uhy6
2016-240-E			

Description:

In this request, DEC petitioned to defer the costs of their AMI deployment to date for no more than \$45M (weighted average cost of capital). Additionally, DEC requested approval for retaining the book value of retired, non-AMI meters in the amount of \$31M in a regulatory asset. The deferral of costs helps the company bridge the timing gap between installation and realization of customer benefits. In August 2018, the commission approved this request.

Document: Petition	6/13/2016	https://e9radar.link/cu64
--------------------	-----------	---------------------------

Petition On behalf of: Duke Energy Carolinas, LLC

Duke	Energy Progress - (SC) Duke	е			Detail
\$B	Class	Year	ben/cost/ne	t app./deny/set/per	AMI Id <u>Meters</u>
\$0.6	Integrated	2018	•		·
	deployment costs into a 2018 rate case, which rea \$5.1M and \$5.8M for grid additional accounting or	quested an increas I investments in 20	or future recover se in retail revenu 20 and 2021. Be	ues of \$59M, which i tween rate cases, D	DEP filed its includes EP requested
	2018 rate case, which ree \$5.1M and \$5.8M for grid	quested an increas l investments in 20 ders relating to A ployed 38,000 sm e also requested a Program. Throug ntified customer b	For future recover se in retail revenu 220 and 2021. Be MI deployment re art meters, and p approval of AMI-e h the April 2019 s penefits. The stipu	ry. Later that year, E ues of \$59M, which i tween rate cases, D ecovery. At the time planned to deploy th enabled programs, s stipulation, DEP agr ulation also requeste	DEP filed its includes EP requested of ine remaining such as the eed to supply
	2018 rate case, which ree \$5.1M and \$5.8M for grid additional accounting or application, DEP had dep 128,000 meters. The cas Prepaid Advantage Pilot an annual report on qua	quested an increas l investments in 20 ders relating to A ployed 38,000 sm e also requested a Program. Throug ntified customer b	For future recover se in retail revenu 220 and 2021. Be MI deployment re art meters, and p approval of AMI-e h the April 2019 s penefits. The stipu	ry. Later that year, E ues of \$59M, which i tween rate cases, D ecovery. At the time planned to deploy th enabled programs, s stipulation, DEP agr ulation also requeste	DEP filed its includes EP requested of ine remaining such as the eed to supply

This case is the first docket that contains Duke Energy Progress' (DEP) South Carolina AMI plans. DEP filed this case in order to defer \$1.4M into a regulatory asset account for the incremental operating and maintenance expense and the depreciation expenses incurred once the Advanced Metering Infrastructure technology (AMI) meters are installed. DEP notes that about 11,000 meters were already replaced at the time of application, with 166,000 more to be replaced through their next phase.

Document:	Petition	6/25/2018	https://e9radar.link/xyrf
	Petition On behalf of: Duke Energy	/ Progress, LLC	

P. 5 describes the AMI deployment status and future,

Document: Order

7/25/2018

https://e9radar.link/5lx6

Public Service Commission of South Carolina Commission Directive

Order approving the deferral of costs into a regulatory asset

ТΧ

In 2005, the Texas Legislature adopted HB 2129 to create a cost recovery framework for AMS deployment within the Electric Reliability Council of Texas (ERCOT) region. In July 2005, the PUC opened a proceeding to consider the new directives, and in May 2007, the PUC issued an order which created minimum standards for AMI proposals, including communication equipment, data privacy and access policies, and functionality requirements. Additionally, in September 2007, energy efficiency legislation HB 3693 included a section which directed utilities to deploy net metering and advanced meter information networks "as rapidly as possible." In January 2010, Texas released the first version of its statewide online data portal: SmartMeterTexas.com. In May 2019, three bills (HB 853, HB 986, and HB 1595) extended the applicability of PURA to electric utilities outside of ERCOT. These modifications created new cost recovery opportunities, and reinforced legislative request for rapid deployment. The commission opened a rulemaking in July 2019 to implement the changes.

Notable Resources:

TX AMI Report 2008: https://e9radar.link/unf TX AMI Report 2010: https://e9radar.link/2ctc AMS History, Oncor: https://e9radar.link/l2hw HB 2129: https://e9radar.link/bryk HB 3693: https://e9radar.link/czm9

Utility	y / Holding Company			Analysis
Enter	r gy Texas Entergy			Detailed
\$B	Class	Year	ben/cost/net app./deny/set/pend	AMI Meters
\$1.4	Integrated	2017	• • • •	

Summary In July 2017, Entergy Texas, Inc. (ETI) filed an application for an AMS, opt-out provision, an AMS surcharge tariff, and approval of its deployment plan. The application contained a customer engagement plan, data security considerations, and other key details. In October 2017, ETI filed an agreement resolving intervenor issues, including to consider joining Smart Meter Texas and data issues in a future case, reduction of the AMS surcharge by \$10M, allowance for customers to keep existing meters, investment in low-income programs, and exclusion of opt-out customer rate-case expenses from future cases. ETI agreed to defer issues around data management and privacy, the customer web-based portal, and membership to Smart Meter Texas (considered in an October 2018 docket).

Proceeding:	Year	Туре	url
Entergy Smart Meter Texas Plan 48745	2018	Reference	https://e9radar.link/4x0h
40/43			

Description:

This case was opened in accordance to the Commission's final order in Docket No. 47416, which required Entergy Texas to address: (1) whether and to what extent ETI will participate in Smart Meter Texas; (2) what changes, if any, should be made to ETI's webbased customer interface; and (3) whether and to what extent ETI should provide thirdparty direct access to customer AMS data. This proceeding discussed AMS data management at length.

Document: Compliance

10/9/2018

https://e9radar.link/2cav

Compliance Filing of Entergy Texas, Inc.

Discusses reasons for not joining Smart Grid Texas, and omits true cost numbers throughout

- /---

Proceeding:	Year	Туре	url
Entergy AMS Deployment Plan	2017	AMI Proposal	https://goo.gl/hMkZEg
47416			

Description:

Entergy filed its AMS deployment plan in July 2017 with a total revenue requirement of \$154M over a 12-year surcharge life resulting in \$13M in annual retail revenue. ETI filed this case in order to deploy an AMS and seek Commission approval of its deployment plan, surcharge, and non-standard metering service fees.

Document:	Application (p. 101-200)	7/18/2017	https://e9radar.link/devj
	Application Of Entergy Texas, Inc. I System (AMS) Deployment Plan, A Service Fees		_
	The Lewis Testimony (p. 82 of p calculation of costs and benefit		-
Document:	Final Order	12/14/2017	https://e9radar.link/3c0k
	Order		
	Provides excellent case summa	ry	
Document:	Stipulation	10/23/2017	https://e9radar.link/wgyz
	Unopposed Stipulation and Agreen	nent	
	Explains resolution of data cond	cerns, p. 2-3 sumn	narizes the case
Document:	Application (p. 1-100)	7/18/2017	https://e9radar.link/bub5
	Application Of Entergy Texas, Inc. I System (AMS) Deployment Plan, A Service Fees		-
	P. 16 of pdf explains technology	v. P. 60 of pdf disc	cusses customer benefits
Document:	Application (p. 201-300)	7/18/2017	https://e9radar.link/29ne
	Application Of Entergy Texas, Inc. I System (AMS) Deployment Plan, A Service Fees		-
	The Lain testimony (p. 13 of pdf difficult to parcel out AMI costs		-

	y / Holding Company				Analy
AEP	Texas Central American Elect				Summa AMI
\$B	Class	Year	ben/cost/net	app./deny/set/pend	<u>Meters</u>
	Integrated	2009	• •		837,964
	a petition and application tariff, which was request included a four year dep TCC and \$68.4M for TNC education plan was alrea category, which would sa reached a stipulation agr was approved in Decemb	ed to last for elev loyment plan (200 . At the time of th dy underway. Me ave \$6M for TCC a reement with vario	en years through 2 09-2013) for reven le proposal, AEP T ter reading was cit and \$2M for TNC, r	2020. The AMS install ue requirements of \$2 exas noted that a cus ted as the primary cos respectively. AEP Texa	ment plan 291.7M for tomer st saving as
	Proceeding:	Year	Туре		url
	AEP Texas 2019 Rate Cas	ie 2019	Cost Recovery	https://e9rada	r.link/zptp
	10.10.1				
	49494 Description: In May 2019, AEP filed it recovery rates into its b	ase rates. A 7-yea	r meter life was us	sed, and at the time of	
	Description: In May 2019, AEP filed it recovery rates into its b application meters has b	ase rates. A 7-yea been deployed for	r meter life was us 10 years and were	sed, and at the time of e fully depreciated.	F
	Description: In May 2019, AEP filed it recovery rates into its b application meters has b Document: Application	ase rates. A 7-yea been deployed for I	r meter life was us 10 years and were 5/1/2019	sed, and at the time of e fully depreciated. https://e9rada	F
	Description: In May 2019, AEP filed it recovery rates into its b application meters has b Document: Application Application	ase rates. A 7-yea been deployed for of AEP Texas Inc.	r meter life was us 10 years and were 5/1/2019 for Authority to 0	ed, and at the time of e fully depreciated. https://e9rada Change Rates	F
	Description: In May 2019, AEP filed it recovery rates into its b application meters has b Document: Application Application	ase rates. A 7-yea been deployed for of AEP Texas Inc.	r meter life was us 10 years and were 5/1/2019	ed, and at the time of e fully depreciated. https://e9rada Change Rates	F
	Description: In May 2019, AEP filed it recovery rates into its b application meters has b Document: Application Application Includes	ase rates. A 7-yea been deployed for of AEP Texas Inc. high-level summ	r meter life was us 10 years and were 5/1/2019 for Authority to 0	ed, and at the time of e fully depreciated. https://e9rada Change Rates	f r.link/mx5l
	Description: In May 2019, AEP filed it recovery rates into its be application meters has be Document: Application Application Includes	ase rates. A 7-yea been deployed for of AEP Texas Inc. high-level summ	r meter life was us 10 years and were 5/1/2019 for Authority to 0	ed, and at the time of e fully depreciated. https://e9rada Change Rates	f r.link/mx5l Analy : Summa
AEP	Description: In May 2019, AEP filed it recovery rates into its b application meters has b Document: Application Application Includes	ase rates. A 7-yea been deployed for of AEP Texas Inc. high-level summ	r meter life was us 10 years and were 5/1/2019 for Authority to C ary of AMS and co	ed, and at the time of e fully depreciated. https://e9rada Change Rates	r.link/mx5l Analy
AEP	Description: In May 2019, AEP filed it recovery rates into its be application meters has be Document: Application Application Includes ty / Holding Company Texas North American Electric	ase rates. A 7-yea been deployed for of AEP Texas Inc. high-level summ c Power	r meter life was us 10 years and were 5/1/2019 for Authority to C ary of AMS and co	sed, and at the time of e fully depreciated. https://e9rada Change Rates st recovery goals	f r.link/mx5l Analy Summa AMI
AEP \$B	Description: In May 2019, AEP filed it recovery rates into its b application meters has b Document: Application Application Includes cy / Holding Company Texas North American Electric Class	ase rates. A 7-yea been deployed for of AEP Texas Inc. high-level summ c Power Year 2009	r meter life was us 10 years and were 5/1/2019 for Authority to C ary of AMS and co	sed, and at the time of e fully depreciated. https://e9rada Change Rates st recovery goals	r.link/mx5l Analy Summ AMI Meters
AEP \$B	Description: In May 2019, AEP filed it recovery rates into its be application meters has be Document: Application Application Includes cy / Holding Company Texas North American Electric Class Integrated mary See AEP Texas Central for	ase rates. A 7-yea been deployed for of AEP Texas Inc. high-level summ c Power Year 2009	r meter life was us 10 years and were 5/1/2019 for Authority to C ary of AMS and co	sed, and at the time of e fully depreciated. https://e9rada Change Rates st recovery goals	r.link/mx5l Analy Summa AMI Meters
AEP \$B	Description: In May 2019, AEP filed it recovery rates into its be application meters has be Document: Application Application Includes cy / Holding Company Texas North American Electric Class Integrated mary See AEP Texas Central for Proceeding:	ase rates. A 7-yea been deployed for of AEP Texas Inc. high-level summa c Power <u>Year</u> 2009 or details.	r meter life was us 10 years and were 5/1/2019 for Authority to C ary of AMS and co ben/cost/net	e fully depreciated. https://e9rada Change Rates st recovery goals	r.link/mx5l Analy: Summa AMI Meters 190,085
AEP \$B	Description: In May 2019, AEP filed it recovery rates into its be application meters has be Document: Application Application Includes cy / Holding Company Texas North American Electric Class Integrated mary See AEP Texas Central for	ase rates. A 7-yea been deployed for of AEP Texas Inc. high-level summa c Power <u>Year</u> 2009 or details.	r meter life was us 10 years and were 5/1/2019 for Authority to C ary of AMS and co ben/cost/net	sed, and at the time of e fully depreciated. https://e9rada Change Rates st recovery goals	r.link/mx5l Analy: Summa AMI Meters 190,085

application meters has been deployed for 10 years and were fully depreciated.

Document: Application

5/1/2019

https://e9radar.link/mx5l

Application of AEP Texas Inc. for Authority to Change Rates

Includes high-level summary of AMS and cost recovery goals

UT

In 2008, the Utah Public Utilities commission (PUC) opened a docket to consider the PUC's authority to control ratemaking and other utility actions. This docket established a series of workshops and stakeholder groups to discuss smart grid development. Utah's utilities filed comments that generally supported AMI deployment. The commission decided against mandatory smart grid implementation, though the data-access-oriented Smart Grid Information Standard was enacted. In 2011-2015, Rocky Mountain Power filed reports included a variety of commission-mandated topics, including EV integration, report of smart grid activities, demand-side programs, and AMI implementation. In February 2016, in response to Rocky Mountain Power and other intervenors, the commission discontinued smart meter reporting requirements.

Utility	y / Holding Company				Analysis
Pacif	iCorp Berkshire Hathaway				Summary
\$B	Class	Year	ben/cost/net	app./deny/set/pend	AMI <u>Meters</u>
\$2.0	Integrated				

Summary In response to Utah PUC directives, Pacificorp (doing business as Rocky Mountain Power, or RMP) filed Smart Grid Reports from 2011-2015. These reports included evaluation of a variety of smart grid technologies, including AMI. In 2014, RMP cited exploration of AMI deployment and an initial rollout in Oregon. In RMP's business case, RMP stated that installation of IT upgrades would be necessary prior to AMI rollout and that AMI benefits were only "marginally positive". RMP determined that AMI rollout was unnecessary at the time. Smart Grid reporting requirements were discontinued the following year. In November 2018, RMP proposed its Advanced Resiliency Management System (ARMS) project under the Sustainable Transportation and Energy Plan Act. The ARMS project opted to install AMR throughout Utah, as opposed to AMI. The petition was approved in June 2019.

Notable Resources: 2015 Report: https://e9radar.link/ygpk

Proceeding:	Year	Туре	url
RMP STEP Act Initiatives	2016	Tech Upgrades	http://e9radar.link/87ig
16-035-36			

Description:

In August 2016, In response to SB-115, the Sustainable Transportation and Energy Plan Act (STEP), Rocky Mountain Power filed an application to implement programs authorized by STEP. Tariff revisions included rates to recover the cost of three new programs: a power balance and DR to optimize charging project, a development partnership for battery DR, and Advanced Resiliency Management System Project (ARMS). The ARMS project, estimated to cost \$16.5M, included the installation of AMR, communication radios, and other technologies. RMP stated that it will not use any additional STEP funds to implement AMI, and that while it continued to evaluate AMI, it would not deploy now. RMP estimated \$71.1M in benefits over the life of AMI, but compared to costs, AMI was not cost effective. In June 2019, the commission approved the ARMS project and RMP began to deploy AMR meters.

Document: Comments

5/31/2019

https://e9radar.link/jfzu

RMP Reply Comments

Discusses the choice to implement AMR instead of AMI.

Proceeding:	Year	Type u	rl
Utah Consideration of EISA 2007	2008	Rulemaking	
08-999-05			

Description:

This docket was opened to consider the PUC's authority to control ratemaking, and how the Commission would implement the 2007 Energy Independence and Security Act. This docket established a series of workshops and stakeholder groups to discuss smart grid development, and the Smart Grid Investments and Smart Grid Information Standards were developed. Utah utilities filed comments which generally supported AMI deployment. Several intervenors recommended that the Commission deny both standards because "more time is needed to ensure that smart grid technology is mature enough to warrant Rocky Mountain Power investment and ratepayer support in Utah." The Commission finally decided against mandatory smart grid implementation, though the data-access-oriented Smart Grid Information Standard passed. Rocky Mountain Power was also required to file annual Smart Grid Reports, though this was discontinued in 2016 due to perceived lack of value.

Document:	RMP 2011 Report	8/17/2011	https://e9radar.link/1khq
	Report on Smart Grid Technologies	5	
	P. 12-13 discusses AMI in brief, p	orimarily supports	AMR
Document:	Smart Grid Order	12/17/2009	https://e9radar.link/zhbc
	Determination Concerning the PUR Information Standards	PA Smart Grid Inv	estment and Smart Grid
	Provides procedural summary,	p. 14-15 describes	approved data policies
Document:	RMP meter comments	6/23/2009	https://e9radar.link/dmzl
	RMP View of Automated Metering	and Smart Grids	

RMP's general outlook on upgrading its meters

VA

In 2018, the Grid Transformation and Security Act (SB 966) declared that electric distribution grid transformation projects are in the public interest. This bill established a framework for incentives and cost recovery mechanisms for grid modernization, including AMI technology. This Act required utilities to submit 10-year modernization plans to the commission. Virginia's largest utilities, Appalachian Power and Dominion, each proposed system-wide AMI deployments in 2018, but Dominion's petitions was rejected and two months later APCo withdrew its petition. In 2019, the General Assembly also passed HB 2547, requiring Dominion to convene a stakeholder process to develop time-varying rates and other related topics.

Notable Resources: SCC Press Release: http://bit.ly/31myUHA SB 966: https://e9radar.link/cf3k

Utility / Holding Company

Analysis

	0 1		-
Virgir	nia Electric & Power	Dominion	Detailed
\$B	Class	Year ben/cost/net app./deny/set/pend	AMI _ <u>Meters</u>
\$7.5	Integrated	2019 • • • 🔲 🗌 🔽	381,483

Summary Pursuant to 2018 legislation, in January 2018 Virginia Electric & Power (Dominion) filed a Grid Transformation Plan (GT) that included AMI deployment. Dominion's application did not include a complete cost benefit analysis; Dominion opted for excluding a traditional cost-benefit analysis due to the significant non-quantifiable benefits. In January 2019, the Virginia commission denied the application. In January 2019, Dominion filed a new grid modernization plan, budgeting \$594M for a variety of projects, including a 6-year, 2.1M smart meter installation plan. The plan will use the AMI head-end system already in place, retiring AMR head-end systems. Dominion cited AMI as a foundational investment for the rest of its GT. In December 2019, Dominion filed a separate application for the approval of experimental TOU rates for 10,000 customers, which would rely on the implementation of AMI.

Notable Resources: Dominion website: http://bit.ly/31j26iv Utility Dive: http://bit.ly/2KiEtRJ Energy News: https://energynews.us/?p=1307796 Seeking Alpha: https://e9radar.link/mbfj

Proceeding:	Year	Туре	url
Dominion Grid Transformation	2019	AMI Proposal	https://e9radar.link/b9bd6

Projects PUR-2019-00154

Description:

In September 2019, Virginia Electric and Power Company (Dominion Energy Virginia) filed its second petition for approval of its updated Grid Transformation Plan. Specifically, Phase IB represents the first 3 years of the 10-year plan. Phase IB included 9 components, many of which are foundational to a transformed grid: AMI, CIP, stakeholder engagement and customer education, grid technologies, grid hardening, telecommunications infrastructure, cybersecurity, physical security, and the Smart Charging Infrastructure Pilot Program. According to an updated CBA and testimony on January 2020, the total 10-year GT plan included \$2.81B of capital investment and \$452.4M in O&M costs; Phase IB included all components except physical security, and revised costs were estimated at \$510.5M in capital costs and \$83M in O&M. The plan included the deployment of 2.1M AMI meters over a 6-year period beginning in 2019. The company also proposed a revenue neutral opt-out policy for residential customers.

In March 2020, the Virginia SCC issued a final order which reduced \$7B plan to a cost of \$212M. The commission denied Dominion's AMI proposal and noted the lack of a comprehensive TOU rate program, as directed in the 2018 Grid Mod Final Order. Dominion proposed a pilot TOU rate plan in December 2019 for 10,000 customers.

Document: Petition

9/30/2019 https://e9radar.link/h548

Virginia Electric & Power Company - Public Version - Petition for approval of a plan for electric distribution grid transformation projects pursuant to sec. 56 -585.1 A 6 of Code, et al. - Vol. 1. (part 1 of 17 - Petition & Plan Document)

Describes the need for grid modernization, p. 3 briefly discusses AMI, p. 8 -14 shows table of contents, p. 27 of pdf starts overview plan. P. 47-51 describes stakeholder engagement

Document: Testimony (Hulsebosch) 9/30/2019 https://e9radar.link/rsa5

Virginia Electric & Power Company - Public Version - Petition for approval of a plan for electric distribution grid transformation projects pursuant to sec. 56 -585.1 A 6 of Code, et al. - Vol. 2. (part 6 of 17 - Testimony of T. Hulsebosch)

Discusses project CBA and methodology, p. 4 shows bundled grid mod CBA, p. 30-35 shows detailed CBA

Document: Testimony (Frost) 9/30/2019 https://e9radar.link/x9hj

Virginia Electric & Power Company - Public Version - Petition for approval of a plan for electric distribution grid transformation projects pursuant to sec. 56 -585.1 A 6 of Code, et al. - Vol. 2. (part 7 of 17 - Testimony of N. Frost)

Focuses on the opt-out program and implementation plan, customer engagement and communication

Proceeding		Year	Туре	
Dominion G PUR-2018-C	rid Transformation Plan 0100	2018	AMI Proposal	https://e9radar.link/6b
Description:				
	alanced costs and bene	etits.	- /0 / /0010	
Document:	Testimony		7/24/2018	https://e9radar.linl
	Testimony (Part 2)			
	Included justificati 18; p. 20 describes		-	nal cost benefit analysis o
	Order		1/17/2019	https://e9radar.link
Document:				
Document:	Order Denying Petitic	n		
Document:	Order Denying Petitic Summary on p. 15,		l cited costs	
Document: Document:	Summary on p. 15,		l cited costs 7/24/2018	https://e9radar.link/
	Summary on p. 15, Petition	, p. 13-14	7/24/2018	https://e9radar.link/y nd Direct Testimony (V.1 -

Utility / Holding Company					
Appa	lachian Power American Electric	c Power			Detailed
\$B	Class	Year	ben/cost/net	app./deny/set/pend	AMI <u>Meters</u>
\$1.4	Integrated	2018			54,453

Summary Pursuant to 2018 legislation, in 2018 Appalachian Power Co. (APCo) submitted a Grid Transformation plan in response to the Grid Transformation and Security Act. The plan noted that though legislation did not mandate a CBA, Dominion was criticized for not producing one; APCo stated that many project benefits were "not easily quantifiable." The plan demonstrated that APCo began transitioning end-of-life AMR to AMI in 2017, and its transition would be complete by 2022. In March 2019, APCo withdrew its Grid Transformation petition, citing the recent denial of Dominion's Grid plan. APCo stated that it intends to file a more robust proposal in the future. In 2019, APCo's website stated that the company was continuing to deploy AMI meters in its Virginia, West Virginia, and Tennessee territories.

Proceeding:	Year Type	url

APCo Grid Transformation Plan 2018 AMI Proposal https://e9radar.link/5b8c0 PUR-2018-00198

Description:

In December 2018, APCo submitted a Grid Transformation Plan application, but withdrew it in March 2019. The Plan included a variety of grid transformation projects which facilitate DER integration, reliability, and security. APCo noted that it began transitioning to AMI in 2017 and will have replaced 167,000 meters by 2018, with plans to replace an additional 264,000 in 2019 and complete meter replacement through its territory by the end of 2022. In the motion to withdraw, APCo noted that the Commission's denial of Dominion's Grid Transformation plan was a driving factor for reconsideration. APCo stated that it need more time to properly address the Commission's concerns.

Document: Application

12/14/2018

https://e9radar.link/3bz

Petition of Appalachian Power Company for approval of a plan for electric distribution grid transformation projects

Overview of AMI benefits and costs beginning on p. 13 of pdf (Castle testimony), cost of plan for on Witness: BTM - P. 18 of pdf, p. 34 overviews AMI plan and methodology (Martin testimony).

Document: Motion to Withdraw 3/12/2019 https://e9radar.link/492c6

Appalachian Power Company's Motion to Withdraw Petition

P. 1-2 summarizes why APCo withdrew its petition, esp. due to Dominion lessons.

VT

In April 2007, the Vermont PUC initiated a docket to investigate smart meter technology, alternative rate designs, opt-out provisions and energy efficiency. In 2009, Vermont Transco's utility-wide, \$69M SGIG application was approved. This grant initiated smart meter deployment for Vermont's IOUs and created the eEnergy Vermont collaborative, which consists of members of all twenty distribution utilities, energy efficiency utilities, and the state's transmission utility. The legislature authorized access of some smart meter data by the Department of Public Service in order to produce a comprehensive smart meter report in March 2016, which supported the business case for AMI in the state. Vermont requires utilities to provide written notices of smart meter installation and free opt-out provisions, according to a 2012 law (Act 0170).

Notable Resources:

2016 Statewide Report: https://e9radar.link/4uc1 eEnergy Vermont: https://e9radar.link/1020 SGIG Page: https://e9radar.link/7itg State AMI Plans: https://e9radar.link/woov1

Utility / Holding Company						
Greer	n Mountain Power Corp	ireen Mountain Power			Detailed	
\$B	Class	Year	ben/cost/net	app./deny/set/pend	AMI <u>Meters</u>	
\$0.6	Restructured	2010	• •		265,682	

Summary In September 2008, the Vermont Public Service Board approved a stipulation between Central Vermont Public Service Corp. (CVPS merged with Green Mountain Power, or GMP, in 2012), committing CVPS to AMI implementation "as fast as it reasonable could." CVPS filed an AMI Plan within its SmartPower Plan in April 2009 and noted plans to collaborate with GMP for networking capabilities. CVPS' application was approved in August 2010. GMP filed its own AMI Implementation Plan in December 2010 which included the supporting business case, measurement and verification plan, qualitative description of benefits, and communications plan. The plan was approved in July 2011, when GMP began implementing AMI throughout its entire service territory. GMP partnered with other Vermont utilities to submit an application for SGIG funds; GMP's share of the grant was \$19.2M, of which GMP allocated \$11M for AMI deployment. The SGIG award provided funding for approximately 50% of the project costs. The estimated net cost to GMP for AMI was \$10.6M with the remaining approximately \$8M to be used to implement grid automation and customer information system projects. GMP's overall Smart Grid efforts are comprised of three separate projects: AMI; grid automation; and CIS overhaul.

> Notable Resources: Final Order: https://e9radar.link/sqny 2017 M&V Report: https://e9radar.link/bd2a0

Proceeding:	Year	Туре	url
CVPS AMI Plan	2014	AMI Proposal	http://e9radar.link/tnoh
7612			

In April 2010, Central Vermont Public Service (CVPS) filed its AMI Implementation Plan and business case, titled the SmartPower Plan. In addition to providing information about AMI deployment, the SmartPower Plan included strategies for new rate designs and DR programs. The Board held a workshop in May 2010 and requested additional supplemental information. CVPS informed the Board in June 2010 that it discovered a discrepancy in benefit timing which adjusted its NPV of benefits to \$1.41M or \$1.63M. In August 2010, the Board approved the plan with modifications. In December 2010, CVPS filed updates to its business case to reflect material modifications. The updated business case was approved in September 2011. The Vermont PUC website designated this case as a "Legacy Case" and does not provide access to documents other than commission orders.

Document: Final Order	5/24/2010	https://e9radar.link/dfec5
-----------------------	-----------	----------------------------

Order re: Advanced Metering Infrastructure Plan

Order overviews history of the AMI implementation plan development, major components, etc. P. 4 summarizes the application.

Proceeding:	Year	Туре	url
Smart Metering and Alternative Rate Design 7307	2007	Rulemaking	https://e9radar.link/f5f4c

Description:

In April 2007, the Vermont PSB initiated a proceeding to examine the potential use and deployment of smart metering technology by Vermont electric distribution utilities. After numerous workshops and comment solicitations, in November 2008 the Conservation Law Foundation entered a Memorandum of Understanding (MOU) that established a regulatory framework for review and approval of AMI implementation plans and CBAs. In August 2009, the PSB approved the MOU between all eleven Vermont distribution companies and several stakeholders. The commission continued to hold workshops, and in December 2017 several groups petitioned to include Vermont electric efficiency utilities in the Cybersecurity Principles. In December 2019, the commission approved a Statement of Principles Relative to Cyber Security.

Document: Final Order (Cybersecurity)

12/11/2019

https://e9radar.link/hdbe

Final Order Approving a Statement of Principles relative to cyber security for electric utilities

Order addresses case history and approves a final set of cybersecurity guidelines, in addition to clarity of which Vermont utilities are subject to the principles.

WA

In May 2009, HB 2289 modified the energy freedom program, Washington's bioenergy research and development program, to receive federal funding for smart grid technologies. The following year, the Washington PUC investigated smart grid definitions and requirements. This established a requirement for electric utilities to file reports on smart grid implementation in 2011, 2014, and 2017. In April 2018, the commission issued a policy statement which declared smart meters a "foundational technology" and mandated that opt-out tariffs be provided. In July 2018, the commission issued a notice of proposed rulemaking on other AMI issues, including data privacy, remote disconnection, and customer notification.

Notable Resources: PNW Project: https://e9radar.link/p64z

Utility	/ Holding Company			Analysis
Puge	t Sound Energy PSE			Detailed
\$B	Class	Year	ben/cost/net app./deny/set/pend	AMI <u>Meters</u>
\$2.2	Integrated	2018	• •	5,125

Summary Puget Sound Energy (PSE) completed its installation of 1.5M AMR meters in 2000. PSE began replacing its AMR platform with AMI in 2016 as part of its six-year Meter Upgrade Project, and its 2016 Smart Grid Technology Report cited the formation of an AMI strategy and business case. The project included replacement of 1.1M electric and 800,000 gas meters, to be completed in 2023. PSE stated that the project mitigated the risk of aging infrastructure and provided a framework for grid modernization. In October 2018, PSE submitted a petition for an opt-out tariff, which was approved in January 2019.

> Notable Resources: -:

Proceeding	J
------------	---

Proceeding:	Year	Туре	url
Puget Sound Opt-Out Tariff	2018	Opt-Out	https://e9radar.link/cba6a
UE-180860			

Description:

In October 2018, Puget Sound Energy filed a modification to its tariff schedules to include an opt-out program, to start in January 2019. The company petition referenced meter deployment strategy and a 2016 PSE smart grid report. In January 2019, the commission approved the tariff revisions with conditions, including PSE's commitment to filing AMI deployment status reports starting in January 2020. PSE also committed to generating a final report before January 2026 to summarize the costs of its program and rates of optout participation.

Document: Final order

1/11/2019

https://e9radar.link/n4lw

Order 01, Order Allowing Tariff Revisions to Go Into Effect Subject to Condition.

Final order approving opt-out fees; p. 4 describes PSE commitment to filing AMI reports

Document: Petition

10/17/2018

https://e9radar.link/t8e5

Revises Tariff No. WN U-60, on behalf of Puget Sound Energy, from Jon Piliaris. (via web portal)

Provides background of meter deployment, cites commission directives, and compliance with opt-out tariff.

Proceeding:	Year	Туре	url
PSE 2016 Smart Grid Tech Report	2016	AMI Proposal	https://e9radar.link/b1ca6
UE-161048			

Description:

In September 2016, Puget Sound Energy filed their 2016 Smart Grid Technology Report. The informational report described past, current, and future integration of smart grid infrastructure. A key initiative referenced throughout the report was the replacement of AMR meters with AMI. The AMI transition was estimated to take a decade, and PSE cited deployment of some new meter reading network components in 2016. PSE also described lessons learned from studying AMI deployment amongst other utilities.

Document: 2016 Report

9/30/2016

https://e9radar.link/ablg

2016 Smart Grid Technology Report, on behalf of Puget Sound Energy, from Ken Johnson. (via web portal)(hard copies rec'd 09/02/16)

References AMI plans throughout; p. 38 details AMI progress, cost/benefit estimates, and plans to formulate strategy and business case. Also summarizes AMI project on p. 30.

Utility / Holding Company					
Avista	a Corp Avista				Detailed
\$B	Class	Year	ben/cost/net	app./deny/set/pend	AMI <u>Meters</u>
\$0.5	Integrated	2017	• • •		

Summary In 2009, Avista implemented a SGIG-funded smart meter project in addition to a smart grid demonstration project which included the installation of 13,000 meters. In February 2016, Avista filed a rate case with a petition to approve its Washington AMI Project. Avista estimated a total project cost of \$215.2M with \$241.7M in benefits (PV). Avista further elaborated on its plans to integrate AMI into its systems in its September 2016 Smart Grid Technology Report. In December 2016, the commission rejected the AMI project, requested a different business case, noted a lack of stakeholder engagement, and recommended that Avista file a request for deferred accounting treatment. In May 2017, following commission advice, Avista filed a petition requesting deferred accounting treatment for legacy meters and AMI deployment. In September 2017, stakeholders helped form an amended petition which narrowed the scope of its requests and deferred full revenue requirement considerations to a future rate case. The amended petition was approved in September 2017.

Proceeding:	Year	Туре	url
Avista AMI Proposal	2017	AMI Proposal	https://e9radar.link/c1x3
UE-170327			

In May 2017, Avista filed a request for a deferred accounting treatment of AMI deployment costs. This proposal would allow the commission the opportunity to evaluate prudence and cost recovery after deployment. This application follows the company's initial presentation and rejection of AMI plans (250,000 electric and 160,000 gas meters) in its 2016 rate case (docket no. UE-160228). At the time of the accounting order request, the company had already signed contracts and begun deployment of AMI meters in Washington. Avista noted that the total project cost could change as additional details emerged; the initial estimate was for a capital cost of \$166.7M. Avista explicitly stated that it was not requesting prudence of investments and operating costs associated with AMI, and that cost recovery would be requested in future proceedings. In September 2017, Avista filed an amended petition to only defer depreciation expenses associated with actual investments in AMI that began in 2017. The commission approved the amended petition later that month.

Document:	Business Case	2/1/2016	https://e9radar.link/f30b

Avista Utilities Advanced Metering Project – Business Case

Full business case, originally presented in previous AMI case. P. 2-4 summarizes costs, p. 5-7 summarizes benefits, p. 8-10 summarizes net benefits. P. 19 shows deployment plan, p. 50 discusses qualitative benefits

Document: Order	9/14/2017	http://e9radar.link/3e5a0
-----------------	-----------	---------------------------

Order 01; Order Granting Amended Petition

Reviews the case and approves the project.

Document: Amended Petition	9/7/2017	https://e9radar.link/zy27

Amended Accounting Petition, on behalf of Avista Corporation d/b/a Avista Utilities, from David Meyer. (via web portal)(hard copies rec'd 09/08/17)

Modified petition, complying with commission directives to adjust cost adjustments

Document: Petition

5/1/2017

https://e9radar.link/fjzc

Petition for an Order Authorizing Deferred Accounting Treatment related to the Company's Investment in Advanced Metering Infrastructure and Approval of Depreciation Rate, on behalf of Avista Corporation d/b/a Avista Utilities, from David Meyer. (via web portal)

Provides a summary of AMI deployments and cost recovery petitions to date, including the new request for an accounting order.

Proceeding:	Year	Туре	url
Avista 2016 Rate Case	2016	AMI Proposal	http://e9radar.link/545d

UE-160228 Description:

In February 2016, Avista filed a its 2016 rate case, which included a petition to launch an AMI project to replace 253,000 meters. In December 2016, the Commission rejected Avista's rate case, noting that AMI was a contentious issue. The commission also suggested that Avista further engage with stakeholders and develop another business case. The commission also suggested that Avista file for an accounting order outside of a rate case proceeding to address AMI. To close the AMI portion of its order, the commission quoted itself: "We generally support utilities' provision of technologically advanced service to customers when a utility demonstrates that the investment is used and useful and prudent... We expect Avista to continue planning and evaluating carefully the costs and benefits of AMI as its expected deployment date approaches." After this order, Avista filed a petition for rehearing, which was rejected.

Document: Business Case

2/1/2016

https://e9radar.link/kc8

Washington Advanced Metering Project Business Case

Contains the AMI business case; p. 2-4 summarizes costs, p. 4-6 summarizes benefits, p. 8-10 discusses positive net benefits

Document: Order

12/15/2016

https://e9radar.link/dsqg

Order 06, Final Order Rejecting Tariff Filing

Order rejecting rate increase and AMI. P. 51-53 addresses AMI issues.

WI

In January 2017, the Wisconsin PSC ordered the administration of a smart meter survey to all IOU and municipal utilities. Topics covered include upcoming meter replacement and project upgrades, AMIenabled programs, MDMS, and meter capabilities. The survey revealed that 78% of meters in the state used AMR or AMI; approximately 39% employed AMI. Later in 2017, the commission issued an additional grid modernization priority survey to utilities and various stakeholders. AMI use and benefits emerged as a top priority in both groups, and the commission affirmed stakeholders' interest in AMI-enabled information services through meetings with respondents. Wisconsin Public Service company noted in a December 2016 application that the state of Wisconsin does not have a statutory requirement to file an AMI application.

Notable Resources:

WPSC Strategic Energy Assessment: https://e9radar.link/qrd Grid Modernization Survey: https://e9radar.link/6aua

Utility / Holding Company

Analysis

Wisco	onsin Electric Power WE Energies				Detailed
\$B	Class	Year	ben/cost/net	app./deny/set/pend	AMI <u>Meters</u>
\$2.8	Integrated	2018			463,124

Summary In January 2018, Wisconsin Electric Power Co (We Energies) filed a report with the Securities and Exchange commission which included the description of its Wisconsin AMI program. The program was estimated to cost \$200M over two years, and the company's interstate capital plan cited a budget of \$0.4B on automated meters from 2018-2022. In 2019, We Energies announced a partnership with a smart meter vendor in 2019 to deploy AMI to its 500,000 Wisconsin gas and electric customers.

> Notable Resources: Article: https://e9radar.link/jnx Article: https://e9radar.link/5pz0 SEC Report: https://e9radar.link/61g3

Proceeding:	Year	Туре	url
Retention of Meters and Reading	2001	Rulemaking	http://e9radar.link/yxm7
Records			
1-AC-227			

Description:

In February 2009, the Wisconsin commission opened this proceeding to investigate rulemaking for the retention of meter reading information for testing purposes. In March 2015, the commission issued a final order approving modification to several rules.

Document: Order

3/27/2015

https://e9radar.link/0kmt

Order Adopting Proposed Rules

Order implementing new rules and adjustments.

Utility	y / Holding Company				Analysis
Wisc	onsin Power & Light Alliant				Summary
\$B	Class	Year	ben/cost/net	app./deny/set/pend	AMI <u>Meters</u>
\$1.1	Integrated	2007			470,507

Summary In August 2007, the holding company of Wisconsin Power & Light (Alliant Energy) announced that it would deploy AMI to over 1M of its customers. In October 2007, Alliant filed an application in Wisconsin to replace its AMR system with 173,000 gas and 455,000 electric meters in two phases over three years. The application noted that commission approval was not required for the electric portion of the project. The project was estimated to be complete in 2010, and to cost \$91M (\$71.6M for its electric portion). Benefits were described on an annual basis. WPL described AMI as a necessary technology to gather energy, consumption usage, and billing data to enhance customer service, operational efficiency, and accelerate the revenue cycle.

> Notable Resources: Article: https://e9radar.link/4gnw Article: https://e9radar.link/3pdm

Proceeding:	Year	Туре	url
WPL Application for AMI	2007	AMI Proposal	https://e9radar.link/46gt
6680-CG-152			

Description:

In October 2007, WPL filed an application to deploy gas and electric AMI throughout its territory, although WPL stated that it does not need to request commission approval for its electric AMI meters. The ability of AMI meters to collect useful information was cited as a primary benefit, in addition to overlapping capabilities of gas and electric meters. In January 2008, the commission approved the project and required a variety of reports.

Document:	Application	10/12/2007	https://e9radar.link/7sr			
	Application					
	P. 74 contains cost/benefits. Revenue requirement calculations on p. 72.					
Document:	Order	2/22/2008	https://e9radar.link/xtc			
	Certificate and Order					

Order approving AMI project. Overview of cost/benefits on p. 4-5



WV

At this time, there is no specific guidance from either the state legislature or commission with regard to AMI.

Notable Resources: Investigation: https://e9radar.link/2c5

Utility / Holding Company				
Арра	alachian Power Ame	rican Electric Power		Detailed
\$B	Class	Year	ben/cost/net app./deny/set/pend	AMI _ <u>Meters</u>
\$1.2	Integrated	2017		1,210

Summary In June 2017, Appalachian Power Co. (APCo) and Wheeling Power Co. jointly filed their Annual Smart Grid Matters report. The report discussed the parent company AEP's gridSMART® plan to integrate advanced distribution technologies, including AMI deployment. In West Virginia, the companies described deployment of DA circuit reconfiguration, VVO, and 540,000 AMI meters in 2017. The AMI "Phase I" project included a customer information access portal.

Proceeding:	Year	Туре	url
West Virginia's Smart Grid Investigation	2008	Report	http://e9radar.link/a3ji
08-2072-E-GI			

Description:

This docket was opened in response to the national directive to investigate smart grids within local Commissions. West Virginian IOUs filed annual smart grid plans, which described updates, new technology, and general integrations. Reports also summarized holding-company smart grid activities in other states.

Document:	2019 APCo Report	6/14/2019	https://e9radar.link/nktr
	l for Appalachian Power ry)		
	On o. 4, APCo summarizes AM	I deployment and b	enefits
Document:	2012 MP/PE Report	6/15/2012	https://e9radar.link/3rfs
	Smart Grid Report of Monogahela Company	Power Company ar	nd The Potomac Edison
	P. 2-3 describes the Super Circ	uit project, technolo	ogy, budgets, etc.
Document:	2018 APCo Report	6/18/2018	https://e9radar.link/tio7
	Annual Report on Smart Grid Matt Company and Wheeling Power Co		

On p. 4, APCo explains its 2018 plans to deploy more meters, and also describes smart meter benefits

Document: 2018 MP/PE Report

6/15/2018

https://e9radar.link/ekck

Smart Grid Report of Monogahela Power Company and The Potomac Edison Company

P. 2 describes the MonPower Super Circuit project and why it did not complete CBAs

Document: 2017 APCo Report

6/15/2017

https://e9radar.link/kbde

Analysis

Annual Report on Smart Grid Matters, filed by Counsel for Appalachian Power Company and Wheeling Power Company (Closed Entry)

On p. 8, APCo explains its initiative to replace 54,000 smart meters in 2017.

Utility / Holding Company

Mono	ongahela Power Co FirstEnergy				Summary
\$B	Class	Year	ben/cost/net	app./deny/set/pend	AMI Meters
\$1.1	Integrated				

Summary Monongahela Power Co. (MonPower) was awarded a DOE grant to complete its "West Virginia Super Circuit" smart grid demonstration project, which was proposed to demonstrate improved performance and reliability through the integration of distributed resources and advanced technology, which included AMI. The project was estimated at \$9.8M over four years (2010-2014) and was funded 57% through the DOE. In 2014, Potomac Edison and MonPower Co. stated in a joint response to a request for information that the companies had not completed an evaluation of AMI for West Virginia, "nor are the companies aware of any statute or commission rule requiring their use in West Virginia." MonPower also stated that because AMI was not deployed on a utility-scale, the CBAs could not be completed.

Notable Resources: DOE site: https://e9radar.link/lf85

Proceeding:	Year	Туре	url
West Virginia's Smart Grid	2008	Report	http://e9radar.link/a3ji
Investigation 08-2072-E-GI			

Description:

This docket was opened in response to the national directive to investigate smart grids within local Commissions. West Virginian IOUs filed annual smart grid plans, which described updates, new technology, and general integrations. Reports also summarized holding-company smart grid activities in other states.

Document: 2019 APCo Report

6/14/2019

https://e9radar.link/nktr

Annual Report on Smart Grid Matters, filed by Counsel for Appalachian Power Company and Wheeling Power Company (Closed Entry)

On o. 4, APCo summarizes AMI deployment and benefits

Document: 2012 MP/PE Report

6/15/2012

https://e9radar.link/3rfs

Smart Grid Report of Monogahela Power Company and The Potomac Edison Company

P. 2-3 describes the Super Circuit project, technology, budgets, etc.

wv

Document: 2018 APCo Report 6/18/2018 https://e9radar.link/tio7 Annual Report on Smart Grid Matters, filed by Counsel for Appalachian Power Company and Wheeling Power Company (Closed Entry) On p. 4, APCo explains its 2018 plans to deploy more meters, and also describes smart meter benefits Document: 2018 MP/PE Report 6/15/2018 https://e9radar.link/ekck Smart Grid Report of Monogahela Power Company and The Potomac Edison Company P. 2 describes the MonPower Super Circuit project and why it did not complete CBAs Document: 2017 APCo Report 6/15/2017 https://e9radar.link/kbde Annual Report on Smart Grid Matters, filed by Counsel for Appalachian Power Company and Wheeling Power Company (Closed Entry) On p. 8, APCo explains its initiative to replace 54,000 smart meters in 2017. Utility / Holding Company Analysis Potomac Edison Company FirstEnergy Summary AMI

\$B ben/cost/net app./deny/set/pend Class Year Meters \$0.3 Integrated

Summary In Potomac Edison's annual smart grid reports, the company does not include information on AMI deployment in its territory. See Monongahela Power Co. for sister company details.

> Notable Resources: ROI (AMI info): https://e9radar.link/zyxu

Proceeding:

Year Tvpe url West Virginia's Smart Grid 2008 Report http://e9radar.link/a3ii Investigation 08-2072-E-GI

Description:

This docket was opened in response to the national directive to investigate smart grids within local Commissions. West Virginian IOUs filed annual smart grid plans, which described updates, new technology, and general integrations. Reports also summarized holding-company smart grid activities in other states.

Document: 2019 APCo Report 6/14/2019 https://e9radar.link/n	PCo Report	6/14/2019	https://e9radar.link/r	۱ktr
---	------------	-----------	------------------------	------

Annual Report on Smart Grid Matters, filed by Counsel for Appalachian Power Company and Wheeling Power Company (Closed Entry)

On o. 4, APCo summarizes AMI deployment and benefits

Document: 2012 MP/PE Report

6/15/2012

https://e9radar.link/3rfs

Smart Grid Report of Monogahela Power Company and The Potomac Edison Company

P. 2-3 describes the Super Circuit project, technology, budgets, etc.

wv

Document: 2018 APCo Report

6/18/2018

https://e9radar.link/tio7

Annual Report on Smart Grid Matters, filed by Counsel for Appalachian Power Company and Wheeling Power Company (Closed Entry)

On p. 4, APCo explains its 2018 plans to deploy more meters, and also describes smart meter benefits

Document: 2018 MP/PE Report 6/15/2018 https://e9radar.link/ekck

Smart Grid Report of Monogahela Power Company and The Potomac Edison Company

P. 2 describes the MonPower Super Circuit project and why it did not complete CBAs

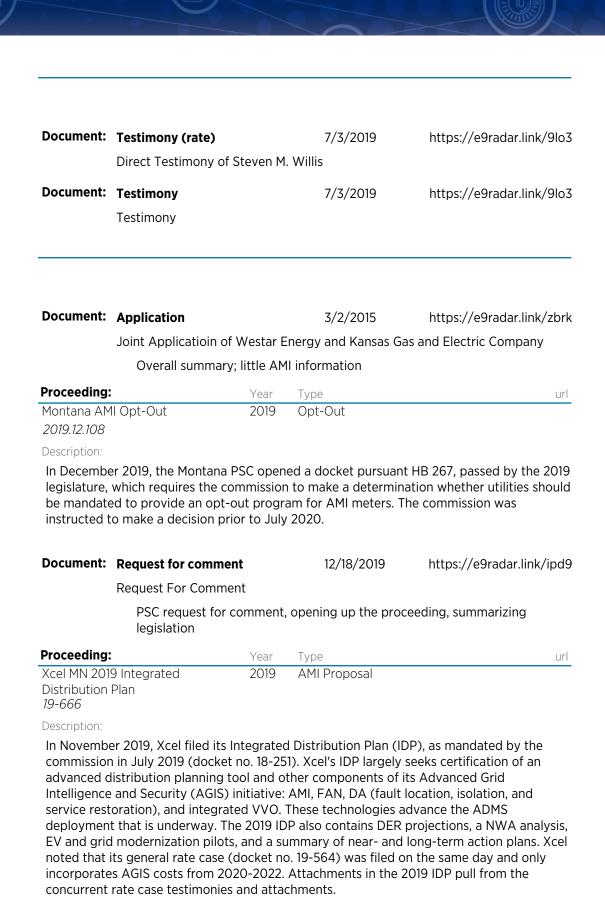
Document:2017 APCo Report6/15/2017https://e9radar.link/kbde

Annual Report on Smart Grid Matters, filed by Counsel for Appalachian Power Company and Wheeling Power Company (Closed Entry)

On p. 8, APCo explains its initiative to replace 54,000 smart meters in 2017.



Holding Com	pany			Anal
Class	Year	ben/cost/net a	pp./deny/set/pend	AM - Meters
Document:	Opening	10/27/1995	https://e9radar.I	ink/334
	Order No. 10720 Dated Oct			
	Discusses changes in the	e electricity industry, e	sp. relating to deregu	lation
Document:	Order	5/25/2017	https://e9radar.lin	k/c54ad
	Order			
	Order approving CPCN	and riders		
Document:	Stipulation	12/6/2016		//psc.ky
	Duke Energy Kentucky,Stip		aov/pscecf/2016	
Document:			https://e9radar.lin	1k/33b19
	Donald Schneider Testimon Attachments			
	See p. 90 (pdf)			
		4/12/2007	https://e9radar.	link/9k4
Document:	Decision	4/12/2007		
Document:	Decision Decision	4/12/2007		
Document: Document:	Decision	4/12/2007	https://e9rada	r.link/14



Document: Plan (full)

11/1/2019

https://e9radar.link/6t48

Initial Filing--integrated Distribution Plan - 01 Cover Letter, IDP Report And Atts A1 Through C

Initial pages provide high-level summary, followed by the formal plan; p. 35 of pdf indexes attachments, p. 186 of pdf explains aging AMR, p. 189 of pdf shows timeline, p. 190 shows project costs, p. 194 shows benefits, CBA ratio summarized on p. 205

Document: Attachments file 2 of 2 11/1/2019 https://e9radar.link/9min

Initial Filing--integrated Distribution Plan - 04 IDP Atts M3 Through 04

Full CBA found on p. 194 of pdf, Attachment M5, p. 233 shows AMI chart, p. 240 shows meter reading chart

Document: Attachments file 1 of 2 11/1/2019 https://e9radar.link/pr41

Initial Filing--integrated Distribution Plan - 03 IDP Atts D1 Through M2

See Plan for full index of attachments. P. 478 of pdf begins to discuss benefits at length, p. 497 of pdf discusses qualitative benefits. P. 121 of pdf begins comprehensive AGIS testimony (from rate case), p. 136 and 186 of pdf explains stakeholder process

Proceeding:	Year	Туре	url
HECO Phase 2 Grid Modernization	2019	Reference	https://e9radar.link/c60e5
2019-0327			

Description:

In September 2019, HECO filed its Phase 2 Grid Modernization Project, consisting of the four-year deployment plan for Advanced Distribution Management Plan (ADMS). ADMS will support principles of maintaining and enhancing the safety, interoperability, security, reliability, and resiliency of the electric grid. The ADMS Project was focused on: (1) integrating greater renewable energy, specifically DER, and empowering customer energy options and (2) establishing an interoperable, standards-based system. The Companies estimate the total capital, deferred, and operations and maintenance (O&M) costs of the project through implementation to be \$45.8M, and they will seek to recover these costs through the Major Project Interim Recovery adjustment mechanism.

Document: Application

9/30/2019

https://e9radar.link/ehf

Application of Hawaiian Electric Company, Inc., Hawai'i Electric Light Company, Inc. and Maui Electric Company, Limited; Verification; Exhibits "A" -"K"; Docket No. 2019-0327

Summary of requests on p. 2, description of strategy p. 10, ADMS project p. 23, benefits/costs p. 30-34

Proceeding:	Year Type	url

Duke 2019 Rate Case2019Cost Recoveryhttps://e9radar.link/3cb52E-7 Sub 1214

Description:

In September 2019, Duke Energy Carolinas filed a rate case to increase its retail base revenues by \$445.3M (9.2%). The increase was primarily driven by investments made since its 2017 rate case (docket no. E-7, Sub 1146), especially accounting for generation/transmission/distribution modernization plans, deployment of AMI, and environmental regulation compliance. Various testimony and stakeholder presentations cite AMI as a foundational technology that enables a variety of other programs, especially alternative rate design.

Document: Exhibits

9/30/2019 h

https://e9radar.link/zum7

Oliver Direct Testimony and Exs. 1-6 and 8-18

P. 460 describes GIP program costs but does not distinguish AMI costs. P. 491 of PDF cites AMI as a foundational investment.

Proceeding:	Year	Туре	url
AEP gridSMART® Phase 3	2019	AMI Proposal	https://e9radar.link/l3pk
19-1475-EL-RDR			

Description:

In July 2019, AEP Ohio filed its proposed continuation of gridSMART[®] deployment through gridSMART[®] Phase 3. Phase 3 builds upon AEP's successful Phase 1 and Phase 2 experience, with a focus on expanding reliability benefits. Phase 3 included completion of the deployment of AMI to the company's remaining 475,000 customers.

Document: Application

7/26/2019 https://e9radar.link/06e96

In the Matter of the Application of Ohio Power Company to Initiate its gridSMART Phase 3 Project electronically filed by Mr. Steven T. Nourse on behalf of Ohio Power Company.

Brief mention of AMI on o. 4, including expansion of functionalities

Proceeding:	Year	Туре	url
IPL TDSIC Plan 2019	2019	AMI Proposal	https://e9radar.link/50fx
45264			

Description:

IPL's Meter Replacement Project, housed within the broader Transmission, Distribution, and Storage System Improvements Charge (TDSIC), requested the replacement of 350,000 residential and small commercial single- and three-phase meters through a five-year period starting in 2020. Costs were estimated at \$55.9M in capital expenditures, and net benefits were estimated at \$17.6M. The total TDSIC seven-year plan requested \$1.2B in investments from two categories: Deliverability, and Condition/Age.

Document: TDSIC Plan 2019

7/24/2019

https://e9radar.link/oqa

Indianapolis Power & Light Company Transmission Distribution Storage System Improvement Charge (TDSIC) Plan July 2019

TDSIC plan is included as Attachment BJB-2; p. 46 begins AMI details; p. 48 describes benefits, p. 17 details benefits of the whole program

Document: Peition

7/24/2019

https://e9radar.link/i8be

Petition

Contains directory of testimony, evidence, and full TDSIC plans

Proceeding:	Year	Туре	url
CA EPIC Research Administration	2019	Report	https://e9radar.link/zfpl
A.19-04-026			

Description:

In response to a mandate from the CPUC in case no. 18-10-052, Southern California Edison Company, Pacific Gas and Electric Company, and San Diego Gas & Electric Company filed a petition to fund and complete a Research Administration Plan for the Electric Program Investment Charge (EPIC). The paper application explores the precedence of new grid, transmission, and distribution technologies and rules. The companies note several stakeholder involvement processes, including R&D meetings, leading up to this proposal. The utilities intend to publish quantified results, use plain language, and conduct research with other energy companies.

Document: Application

4/19/2019

https://e9radar.link/980x

Joint Application Of Southern California Edison Company (U 338-e), Pacific Gas And Electric Company (U 39-e), And San Diego Gas & Electric Company (U 902-e), For Approval Of The Research Administration Plan For The Electric Program Investment Charge

P. 9 of pdf begins explanation of research and impetus

Proceeding:	Year	Туре	url
TECO AMI Opt-Out	2019	Opt-Out	https://e9radar.link/65f19
20190024			

Description:

In January 2019, Tampa Electric Co. filed an application to implement an opt-out tariff program for customers who wish to keep their legacy AMR meter. The application also provides a brief overview of the company's AMI deployment program. The opt-out program included a one-time fee of \$96.27 and a monthly surcharge of \$20.64.

Document: Application

1/18/2019

https://e9radar.link/yybg

Application

Contains a summary of the AMI replacement program. P. 3 describes scope of project and basic strategy.



Proceeding:	Year	Туре	url
Cyber-Security Reporting	2018	Reference	https://e9radar.link/6vdct
9492			

This case discusses cyber security issues around and potential requirements for AMI data. In February 2019, the commission issued an order requiring all Maryland electric, gas, or water companies that have 30,000 or more customers to file periodic Cyber-security Reports.

Document: Order		2/4/2019	https://e9radar.link/lws1
Order No. 89015			
Proceeding:	Year	Туре	url
IPL AMI Opt-Out Program	2018	Opt-Out	https://e9radar.link/1a3rv
SPU-2018-0007			· · · ·

Description:

In March, 2018 Interstate Power and Light Company (IPL) filed with the Utilities Board a proposed tariff regarding non-standard meter alternatives for its electric service customers. IPL proposed to charge customers who opt out of AMI meter installation a \$15 per month charge per meter. In July, 2018 the board consolidated the AMI tariffs together with formal complaints against IPL's proposed AMI upgrade and program opt-out procedures.

Direct Testimony of Randy D. Bauer

Summarizes the implementation of AMI deployment

Proceeding:	Year	Туре	url
Investigation into Microgrids	2018	Reference	https://e9radar.link/smndu
2018-0163			

Description:

In September 2018, the Hawaii PUC opened up this docket to investigate the implementation of Act 200, which sought to "establish greater structure around microgrid interconnection and the value of microgrid service." The Hawaii legislature expressed interest in creating enhanced reliability and resilience to the Hawaii grid.

Document: Opening Order

7/10/2018

https://e9radar.link/49106

Order No. 35566 Opening the Docket; Public Utilities Commission

Scopes the subject of this proceeding

Proceeding:	Year	Туре	url
Rulemaking for AMI	2018	Rulemaking	
U-180525			

In June 2018, the commissioned initiated a rulemaking to consider several policy issues including data privacy, remote disconnection, and customer notification. The opening documents noted that the commission began examining smart grid technologies in 2009, and that in April 2018 the commission issued a Policy and Interpretive Statement on Customer Choice for Advanced Meter Installation in docket no. U-180117. The commission issued several opportunities to file written comments and held a workshop to discuss the draft rules.

Document: Notice

7/10/2018 https://e9radar.link/t58w

Notice of Opportunity to File Written Comments (by September 7, 2018).

Outlines issues for consideration

Proceeding:	Year	Туре	url
Inquiry on Smart Meter Customer Choice <i>U-180117</i>	2018	Rulemaking	

Description:

In February 2018, the commission initiated an inquiry into customer choice policies for advanced meters. The proceeding gathered comments and held a workshop to discuss issues. The commission noted that Washington utilities planned to deploy AMI as early as August 2018. In April 2018, the commission issued an AMI Customer Choice Policy Statement which ordered companies pursuing AMI technology to file opt-out tariffs prior to AMI installation.

Document: Policy

4/10/2018 https://e9radar.link/glvv

Policy and Interpretive Statement on Customer Choice for Advanced Meter Installation

Contains commission decisions on opt-out and other customer choice details

Proceeding:	Year	Туре	url
Investigation into Distribution System Planning	2017	Rulemaking	https://e9radar.link/bzt7t
17-12-03			

In December 2017, a new docket was opened by PURA in order to investigate distribution system planning, including goal development, modernizing data capabilities, and modified planning processes. In October 2019, PURA reopened this proceeding and created several sub-dockets dedicated to various distribution-related technologies relating to its Framework for an Equitable Modern Grid. PURA requested the continued investigation of AMI (sub-docket 17-12-03RE02) and the development of a statewide smart meter deployment business case in Connecticut. PURA will also examine efficiencies that may be gained through AMI deployment. CL&P proposed an expedited procedural conference to consider next steps.

Document:	Reopening		10/7/2019	https://e9radar.link/85t
	Notice of Proceeding			
	States statewide a deployment and b		at led to reopening, plans	also discusses AMI
Document:	Procedural Conference	e	10/18/2019	https://e9radar.link/6f5e
	Joint Motion for Proce	dural Co	onference	
	CL&P and UI propo integration	osed an e	expedited stakeholde	er process to discuss case
Proceeding:		Year	Туре	url
National Grid	d 2017 Rate Case	2017	Cost Recovery	https://e9radar.link/gveup

4770

Description:

In November 2017, National Grid filed for a rate increase which included continued upkeep and maintenance; job additions which in part would assist in processing interconnection of DER; and low-income customer engagement including providing a fixed 15% bill discount. In addition to typical investments, the rate case supported the company's Power Sector Transformation Plan (PSTP), filed in a separate docket. The PSTP and associated costs included a full advanced metering functionality (AMF) roll-out to all of its 790,000 customers coupled with an opt-out time varying rates program by 2022, a data portal, grid modernization investments, a 3-year electric transportation acceleration initiative, and a suite of performance incentive mechanisms. In August 2018, the parties crafted a settlement plan which included the obligation to update the AMF business case, to be filed no later than February 2019. The settlement also called for stakeholder processes, a precise schedule, rate class allocation, a data governance plan, and other notes.

Document: Book 1

11/27/2019 https://e9radar.link/qatv

Book 1 - Direct Case

P. 28 briefly describes AMF technology as part of the PST plan

Proceeding:	1	Year	Туре	
Duke Energy General Rate <i>E-2 Sub 1142</i>		2017	AMI Proposal	https://e9radar.link/>
Description:				
asset to rec \$477.5M, th years, of wh remaining l	over their replacement	of AMR approxi ed to Al re bein	8 with AMI. Within its mately \$13B for grid MI. The Stipulation re g retired pursuant to	
Document:	Order (approving stip	ulation) 2/23/2018	https://e9radar.link
	Order Accepting Stipu Rate Increase	lation, [Deciding Contested	ssues, and Granting Parti
	P. 20 explains appr	roval of	old meter recovery,	p. 230 cites approval
Document:	Application		6/1/2017	https://e9radar.link/0
	Application of Duke Er	nergy P	rogress, LLC for Adju	ustment of Rates and
	Charges Applicable to	Electric	: Service in North Ca	rolina and Request for an
	Accounting Order			
	Docket No. E-2, Sub 11	42		
			ment of regulatory a	sset for AMI
Document:	Testimony (Simpson)		6/1/2017	https://e9radar.link/
	Direct Testimony and	Exhibits	5	
	-	, contai	ns AMI details, starti	ng on p. 756 of pdf,
Proceeding:		Year	Туре	
RMP 2017 IR		2017	AMI Proposal	https://e9radar.link/v
PAC-E-17-03	5			

Document: Application (Volume II)

4/4/2017

https://e9radar.link/ukh16

2017 Integrated Resource Plan, Volume II - Appendices

p. 86 lists smart meter plans

Proceeding:	Year	Туре	url
O&R 2017 AMI Program	2017	AMI Proposal	https://e9radar.link/vi6kf
17-M-0178			

In February 2017, Orange & Rockland requested approval of incremental EE Programs, full deployment of AMI in O&R territory, an AMI Customer Engagement Plan and AMI Rate Pilot Program, and a framework for NWA projects. O&R submitted three separate AMI system-related proposals, which will expand the AMI program approved in Case No. 14-E-0493, O&R's previous rate case. O&R seeks approval to move forward with AMI implementation, authorization to deploy an expanded scope and functionality in Rockland County (an increase of \$17.7M from its original proposal totaling \$61M), and expansion of the Orange and Sullivan Counties deployment effort (adding a cost of \$37M). The cost of these projects results in an overall cost estimate of \$98M for AMI deployment. In November 2017, the commission approved the AMI project and customer engagement plan, with a capital expenditures cap of \$98.5M. The commission rejected O&R's rate pilot and also required regular reporting.

Document: Order

11/16/2017 htt

https://e9radar.link/9gskn

Order Granting Petition In Part

Order approving the AMI project and NWA but denying certain cost recovery programs. P. 2-5 overviews AMI petition; p. 16 begins commission analysis.

Proceeding:	Year	Туре	url
NYSEG AMI Program	2017	AMI Proposal	http://e9radar.link/h7q6
17-E-0058			

Description:

In December 2016, NYSEG and RG&E requested authorization for full-scale deployment of AMI (1.8M meters) and establishment of a surcharge to recover associated costs. The Companies note that full deployment is necessary to realize REV goals, especially the implementation of DER. The AMI roll-out was proposed to begin in 2018 and end in 2021, which will include the installation of 12,000 smart meters in the Ithaca Energy Smart Community REV Demonstration project. In March 2017, Department of Public Service (DPS) staff postponed the AMI case indefinitely as a result of the 2017 windstorm, outages, and restoration efforts. In February 2018, the case resumed, and NYSEG and RG&E filed updates to the financial portion of their petition. Following the initiation of NYSEG and RG&E's 2020 rate case, which included a provision for AMI deployment, the DPS closed this case due to its duplicative nature.

Document:	Exhibit -	Financial		3/30/2018	https://e9rac	lar.link/9d0a0
		E 1. 1. 1.				0.010

PUBLIC - Exhibit ___ (AMI-3) - March 2018 Petition Update - 03-28-2018

Various updated financial estimates

Proceeding:	Year	Туре	url
WPS AMI Application	2016	AMI Proposal	

6690-CG-171

Description:

In December 2016, Wisconsin Public Service Corp. (WPS) filed an application to replace its AMR network with 330,000 gas and 457,000 electric AMI meters, network software, and meter modules over four years (2017-2020). The application did not include any supporting testimony. WPS described the initial installation of gas and electric AMR in 2003 with estimated meter life of 20 years. The application noted that its scope primarily addresses the replacement of gas meters because Wisconsin does not have a statutory requirement for electric meters replacement. The commission granted intervention of another party, but no other opposing comment or testimony was filed. The application was approved in April 2017.

Document: Final Order 4/3/201	7 https://e9radar.link/qeb3
-------------------------------	-----------------------------

Final Decision Signed and Served 4/3/17

Final decision of the commission; overviews the application.

Document: Rev	vised Application	12/7/2016	https://e9radar.link/90c76
---------------	-------------------	-----------	----------------------------

Revised Application

WPS' initial application was removed in lieu of the revised application. Document describes history of AMR/AMI, general costs, statutory requests, etc. P. 1-3 discusses methodology and technology, p. 4 overviews benefits; p. 5 breaks out costs.

Proceeding:	Year	Туре	url
Avista 2016 Smart Grid Tech Report <i>UE-161045</i>	2016	AMI Proposal	

Description:

In September 2019, Avista filed its third Smart Grid Technology Report, pursuant commission orders. Topics included the AMI-Washington project, energy storage, EV supply equipment, demand response systems, VVO, and a variety of other technologies. The report also reviewed Avista's implementation of AMI through its SGIG demonstration project which included the installation of 13,000 electric and 5,000 gas meters. The AMI-Washington project included the implementation of 253,000 new electric and 155,000 new gas meters, to be installed from 2017-2022. A business case and description of benefits was provided.

Document: 2016 Report

9/1/2016

https://e9radar.link/ablq

2016 Smart Grid Technology Report, on behalf of Avista Corporation d/b/a Avista Utilities

P. 27-30 contains the AMI project business case and project overview.



Proceeding:	Year	Туре	url
Clark Energy Application for AMI System 2016-00220	2016	AMI Proposal	http://e9radar.link/lh4w

In June 2016, Clark Energy Cooperative (Cleco) filed an application to deploy AMI in its territory. The company estimated \$10.1M in net benefits over 15 years. Cleco noted that its AMI project was part of the Clark Energy 2016-2019 Construction Work Plan, which included the purchase of 10,638 new AMI meters and 1,920 upgraded meters with built-in remote switch devices.

Document:Application6/27/2016https://e9radar.link/zk5q

Clark Energy Cooperative, Inc. Application for a Certificate of Public Convenience and Necessity to Install an Advanced Metering Infrastructure (AMI) System

Follows filing requirements; P. 4 overviews pilot plan and benefits, p. 7 performs cost-effectiveness test, testimony of J. Robert Cleghorn (p. 120 of pdf) provides AMI project details; Exhibit JRC-3, p. 152 of pdf, details project costs; Exhibit JRC-6, p. 155 of pdf, details benefits; other JRC exhibits provide other revenue requirement info

Proceeding:	Year	Туре	url
Rockland Electric AMI Program	2016	AMI Proposal	http://e9radar.link/k4fs
E016060524			

Description:

In May 2016, Rockland Electric Co. filed a rate case (case no. ER16050428) which included a request to deploy AMI. Following a BPU order, Rockland Electric Co. opened up a docket to address its AMI portion. The request sought pre-approval to remove and replace 74,000 existing meters with AMI over a 3-year period (2017-2019). Rockland Electric did not request cost recovery or file an estimated cost cap, though costs were estimated at \$32.2M. The majority of cost savings were from meter reading elimination (\$22.3M), and cumulative benefits valued at \$82M. Net benefits were estimated at \$49.9M. The request included allowance of \$8.9M of stranded costs for retired meters in a future rate case.

Document: Testimony

9/9/2016

https://e9radar.link/1e25

Tim Woolf AMI Testimony

Testimony from an external consultant; provides project details. P. 5 describes number of meters and estimated costs.

Proceeding:	Year	Туре	url
Rockland Electric Rate Case and AMI Program <i>ER16050428</i>	2016	Cost Recovery	http://e9radar.link/0579

In May 2016, Rockland Electric Co. filed for a \$9.6M (13.5%) rate increase, attributed to lower sales, infrastructure construction, removing old assets, inflation pressures, and vegetation management. The rate case included a provision for re-approval for AMI deployment. AMI was described as an enabling technology for DER, dynamic rates, renewable resource integration, DA, and other smart grid functionalities. Deployment of 74,000 meters was proposed for 2017-2019. An opt-out provision was also provided, for a one-time fee of \$45 and a monthly fee of \$15. In June 2016, the New Jersey BPU ruled that the AMI portion of the case should be considered separately, and case no. E016060524 was opened.

https://e9radar.link/wwu6

Direct Testimony, Volume I

P. 77 of pdf begins to discuss AMI implementation; p. 81 of pdf describes AMI specifics, p. 86-87 of pdf describes benefits, p. 100 includes opt-out, p. 107-108 of pdf summarizes business case

Proceeding:	Year	Туре	url
SWL&P AMI System	2016	AMI Proposal	http://e9radar.link/d591
5820-CU-101			

Description:

In April 2016, SWL&P filed an application to install an AMI system over a 5-year period to its electric, gas, and water customers. SWL&P cited its current status of AMI in its territory: as of December 31, 2018, SWL&P had installed 14,319 electric, 5,645 gas, and 5,208 water AMI meters in the field. For 2019, SWL&P projected to convert or install approximately 2,600 gas meters and 2,700 water meters. SWL&P planned to deploy AMI water and gas technology for the residential and business district with the City of Superior. SWL&P listed customer service benefits, including Accurate and Reliable meter reads for billing, move-ins/move-outs and off-cycle reads, improved electric outage restoration, increased detection and alert capabilities, safety, and new rate offerings. Total cost was estimated at \$11.2M, approximately \$1.4M of which was cited as 'routine costs,' to be allocated between SWL&P's 3 utilities.

Document:	Order	11/11/2016	https://e9radar.link/8zkg
	Certificate of Authority and Order s	signed 11-10-16 and	l served 11-11-16
	Delivers approval for the projec	t	
Document:	Exhibit E - Technical	4/20/2016	https://e9radar.link/1k4j
	Exhibit E: Sensus Technical Informa	tion	
	Technology overview of meter	vendor	
Document:	Application	4/20/2016	https://e9radar.link/fyu5
	Application		
	Overviews the project and expla	ains pilot projects/	research to date; p. 3-4

shows timeline, p. 11-12 overviews costs, p. 12-15 describes value categories

Document: Exhibit F - Financial

4/20/2016 ht

https://e9radar.link/5uts

Exhibit F: SWLP Application for Certificate of Authority for Advanced Metering Infrastructure

Provides financial modeling; not a CBA, but provides useful numbers

Year	Туре	url
2015	Tech Upgrades	http://e9radar.link/gys1
		51.5

Description:

In August 2015, Duquesne Light filed a petition to modify its smart meter procurement and installation plan. Specifically, the company requested implementation of an enhanced outage communication and voltage monitoring capabilities, to be recovered through the smart meter charge. Costs were estimated between \$22-44M. Duquesne also requested a waiver from certain meter testing obligations for legacy meters, which was denied.

Document:	Petition	8	8/4
-----------	----------	---	-----

4/2015 https://e

https://e9radar.link/bije

Petition to Modify Smart Meter Procurement & Installation Plan - Duquense Light Co

P. 13 references costs/benefits. P. 14 references a Phase One survey that quantifies benefits for ADMS

Proceeding:	Year	Туре	url
KCP&L 2015 IRP	2015	AMI Proposal	https://e9radar.link/4d17
EO-2015-0254			

Description:

Kansas City Power & Light filed its triennial IRP in April 2015 to represent KCP&L- Missouri, KCP&L- Kansas, and KSP&L- Greater Missouri Operations. The IRP spanned twenty years and contained load and forecasting analyses, supply- and demand-side resource analyses, market studies (mandated for every four years), and resource acquisition strategies. KCP&L cited an AMI deployment plan across territories by 2020 (100% deployed in KCP&L- KS and MO by 2016 and a 2018-2020 GMO deployment [rural areas]), and as of 2015 50% of AMI had been deployed through KCP&L KS and MO territories. AMI was described as a foundational technological investment that enables many other DSM programs. The Demand-Side study found that MDMS installment only yields surplus benefit when analyzed over a twenty year horizon. The IRP was approved with a few modifications to wind resource acquisition plans.

Document: Application (Vol 5) 4/1/2015 https://e9radar.link/ewfx

Volume 5, Demand-Side Resource Analysis, Kansas City Power & Light Company (KCP&L) Integrated Resource Plan

Volume 5 analyzes demand-side resources. AMI investment is included here. P. 70-71 explains AMI deployment timelines, technology, and its integration with other DSM infrastructure (also p. 39)

Document: Application (Vol 1)

4/1/2015 https://e9radar.link/xrx8

Volume 1, Executive Summary, Kansas City Power & Light Company (KCP&L) Integrated Resource Plan

Volume 1 provides basic overview of report and methodologies. P. 24 discusses Navigant DSM study and stakeholder engagement

Document: Demand Side Report

4/1/2015

https://e9radar.link/xrx8

Appendix 5b, Demand-Side Resource Potential Study Report- Demand Response

Discusses AMI as the foundational technology to support DSM programs; p. 7 discusses the 'optional' delay of installing MDMS, p. 16 shows MO and KS deployment timelines (100% deployments by 2016, p. 46-47 lists costbenefit ratios, p. 26-30 redacted costs. Appendix 5d reviews Kansas City demonstration project

Proceeding:	Year	Туре	url
PECO Rate Case	2015	Cost Recovery	http://e9radar.link/ni6z
R-2015-2468981			

Description:

This rate case includes AMI recovery costs after years of implementation. PECO noted that it would be the first PA utility to complete its deployment of smart meters, largely due to a DOE grant. By 2016, PECO argued that its smart meter deployment will have been substantially completed, and proposed to eliminate the SMCRS and roll its \$44.98M smart meter costs into its base rates.

Document:	Testimony		3/27/2015	https://e9radar.link/5o8	
	Testimony				
AMI summary testimony of Michael Innocenzo					
Document:	Application		3/27/2015	https://e9radar.link/s4f	
	Application				
P. 15 explores smart meter roll-in into rate case					
Proceeding	:	Year	Туре	url	
DTE Rate In <i>U-17767</i>	crease 2015	2014	AMI Proposal		
Description: In December 2014, Detroit Edison Electric Co. (DTE) filed an application for a rate increase for \$370M for 2015. The company cited investments in generation, continuous					

for \$370M for 2015. The company cited investments in generation, continuous improvement efforts, staff, and deployment of 930,000 AMI meters. At the time of application, DTE noted that its AMI installations were nearly 50% complete, with expected full deployment by 2017. The AMI business case presented cited a present value revenue requirement of \$87.2M. In X, the commission approved recovery of the AMI expenditures and requested continued CBAs while the project was in its implementation phase.

Document:	Exhibit - CBA	12/19/2014	https://e9radar.link/eppx
	Exhibit 18 (AMI CBA)		
	Includes gas and electric costs/benefits		
Document:	Order	12/11/2015	https://e9radar.link/mwjv

(Order) Authorizes the utility to increase its rates

P. 31-35 discusses AMI arguments; p. 35 affirms the commission's approval

Document: Application

12/19/2014 https://e9radar.link/07b4d

DTE Electric Company Application Proposed Notice of Hearing Direct Testimony and Exhibits along with a Proof of service

P. 6 overviews AMI from other cases; p. 212 of pdf begins the Sitkauskas testimony, which provides AMI details. P. 221 of pdf describes costs, p. 224 of pdf describes the CBA

Proceeding:	Year	Туре	url
O&R Rate Increase	2014	Cost Recovery	http://e9radar.link/rcic
14-E-0493			

Description:

In November 2014, Orange and Rockland Utilities (O&R) filed a petition to increase rates by 5.2%, or \$33.4M in electric revenue. The company also requested an initial implementation of an AMI system to support REV policies and goals, reduce operating costs, assist in more timely identification of customer outages, and improve overall outage response and efficiency. During "Phase One," O&R would begin AMI system implementation in Rockland County. During the first year, AMI for both electric and gas will be funded at \$11.7M, \$8.9M in year two, and \$8.9M in year three. O&R's noted that its AMI plans could change depending upon the companies' Distribution System Implementation Plan (DSIP), which would be filed by January 2016. In February 2015, O&R filed a preliminary update that decreased its proposed increase to \$25.2M. In April 2015, a settlement process began, and a joint proposal was filed in June 2015. In October 2015, the commission approved the joint proposal, which requested the filing of a BCA, and noted contingency of the AMI program on the outcome of the DSIP.

Document:	BCA Summary	7/29/2016	https://e9radar.link/kbli
	ORU AMI BCA Benefit Summary		
	One-page summary of costs an	d benefits.	
Document:	BCA Matrix	7/29/2016	https://e9radar.link/9wde
	ORU AMI BCA Matrix		
	Commission-required business	case matrix.	
Document:	Order	10/16/2015	https://e9radar.link/kazy
	Order Adopting Terms of Joint Pro	posal and Establi	shing Electric Rate Plan
	Order reviewing and approving	the joint proposa	al with modifications. P. 79

Order reviewing and approving the joint proposal with modifications. P. 79 of pdf begins the joint proposal section on AMI; p. 16-19 of pdf describes commission reaction.

Proceeding:		Year	Туре	
KCP&L 2015 15-KCPE-116		2015	AMI Proposal	https://e9radar.link/u
rate case. T		amortizat	ion of AMR meters (ement program into its 20 annual depreciation of
Document:	Order		9/10/2015	https://e9radar.link/nk
	Order on KCP&L's	Application	for Rate Change	
	P. 20 explains the amortization rates of the second			rting in 2014), p. 22 describ
Document:	Application		1/2/2015	https://e9radar.link/il
	Kansas City Power (Sections 1-17)	& Light's M	linimum Filing Requ	irements/Application
	into rate base (specific), p. 24 (\$10.7M), p. of pdf shov	6-7 describes testin vs press release ann	vs integration of meter cos nony subjects (non are AMI ouncing AMI, p. 29-37 lists M) which were pulled into
Document:	Testimony (AMR re	ecovery)	1/2/2015	https://e9radar.link/yn
	Direct Testimony, E Company)ane A. Wa	tson, on Behalf of K	ansas City Power & Light
	-	-		cement into rate case. Annu ciation study of meters with
Proceeding:		Year	Туре	
2015 IRPs ar <i>E-100 Sub 1</i> 4		2014	Reference	https://e9radar.link/3w
Description:				
Technology		anning doc	uments. Duke Energ	liance filings, Smart Grid y Carolinas discusses full echnology Plan.
Document:	DEC SGTP 2014		10/1/2014	http://e9radar.link/x
	DEC 2014 Smart Gr	id Technol	ogy Plans	

DEC cites AMI rollout as part of its SGTP; p. 3-4 explains current actions and first citation of budget (\$102M, 25% of which was paid by SGIG). P. 22 describes DEC's primary upgrades as distribution automation and AMI deployment

Document: DEP SGTP 2014 10/1/2014 https://e9radar.link/bcvl

DEP 2014 Smart Grid Technology Plans

P. 3-4 and shows DEP has deployed meters since 2012, thanks to SGIG



Proceeding:	Year	Туре	url
Reforming the Energy Vision (REV)	2014	Rulemaking	http://e9radar.link/e4kn
14-M-0101			

This proceeding contains over 1,700 filings for the formation of the NY Reforming the Energy Vision. AMI deployment supports several of the initiatives listed in REV, and all major NY utilities filed comments or reports in this proceeding. New York utilities also filed Distribution System Implementation Plans in this docket, some of which included AMI plans.

Document: DSIP

6/30/2016 https://e9radar.link/mwpg

O&R Initial DSIP

Orange & Rockland's distribution plan; includes AMI Business Plan. P. 4 overviews the AMI program, p. 261 includes the AMI Business Plan. P. 290 details business case.

Proceeding:	Year	Туре	url
AEP gridSMART® Phase 2	2013	AMI Proposal	http://e9radar.link/q54l
13-1939-EL-RDR			

Description:

In September 2013, AEP Ohio filed its gridSMART® Phase 2, which included AMI for approximately 894,000 customers across urban and suburban areas of the Company's service territory; Distribution Automation Circuit Reconfiguration (DACR) for 250 priority circuits; and VVO for 80 circuits. AEP Ohio is targeted a deployment timeline of approximately four years for all three technologies as proposed. The business case identified benefits and costs for each technology type. The proposal also included a gridSMART® Phase 2 Rider. In February 2017, the Ohio PUC accepted the stipulation created and mandated several additional filings, considerations, and programs in addition to the program as described.

Document: Application

9/13/2013

https://e9radar.link/q5ay

In the matter of the application of Ohio Power Company to Initiate Phase 2 of its gridSMART Project and to Establish the gridSMART Phase 2 Rider electronically filed by Mr. Yazen Alami on behalf of Ohio Power Company.

Summary on p. 2-3, business case is Attachment A, p. 7 of pdf, p. 10-13 of pdf describe AMI benefits.

Proceeding:	Year	Туре	url
Ameren AMI Deployment Plan	2012	AMI Proposal	http://e9radar.link/ywxo
12-0244			

As part of the Illinois Energy Infrastructure and Modernization Act, Ameren was ordered to invest \$265M in distribution infrastructure and \$260M in smart grid upgrades over a 10-year period. In 2012, the Commission approved Ameren's AMI plan. Projected costs included \$314M in new capital and \$236M of incremental operating expense to deploy and implement AMI over 20 years. Cumulative, quantifiable benefits are calculated to be \$859M with a NPV of \$153M. In May 2012, the commission ruled generally in favor of the AMI plan, but could not approve that it was cost effective. In June 2012, Ameren filed a revised AMI plan and CBA. The revised plan was approved in December 2012. In May 2016, Ameren requested that the Commission reopen this docket to consider an accelerated deployment schedule. The new schedule proposed to deploy AMI to 62% of its customers by 2018 as opposed to 2019; and to deploy AMI to 100% of its customers by the end of 2019.

Document:	Order	12/5/2012	https://e9radar.link/fmll
	Order on Rehearing		
	Approves the revised AMI plan	and CBA.	
Document:	Revised CBA	6/28/2012	https://e9radar.link/sb63
	Revised CBA		
	Revised CBA starts on p. 19 of p	odf.	
Document:	Final Order	5/29/2012	https://e9radar.link/9428
	Final Order		
Order finding that the commission could not approve the AMI plan. P. 31 begins to describe commission analysis and findings.			

Proceeding:	Year	Туре	url
Idaho Power Smart Meter	2012	Opt-Out	
Complaints			
IPC-E-12-04			

Description:

This case was instigated by two formal complaints from Idaho residents who requested to remove and replace their smart meters in January 2012. Idaho Power estimated the costs of replacing the meters, and noted that 99% of its customers utilize AMI in 2012. The analog and electromechanical meters previously used were discontinued in 2007. In March 2012, the commission dismissed the customers' complaints, effectively denying the need for an opt-out provision.

Document: Final Order

3/27/2012

https://e9radar.link/qwc

Order 32500

Dismissing the case and discussing estimated opt-out prices

Proceeding:	Year	Туре	url
Smart Meter Investigation	2012	Rulemaking	http://e9radar.link/44mg

In January 2012, the MPSC opened this docket to address concerns raised by individuals and local governments regarding the deployment of AMI in Michigan. The Commission directed utilities to submit deployment plans, costs and benefits, scientific studies, opt-out provisions, and technological specifications relating to AMI. Primary concerns included issues of public health, privacy concerns, cybersecurity, and cost implications. Staff determined that AMI does not pose a risk to public health, and that AMI is a useful technology for Michigan utilities. The Commission agreed, and determined that AMI costs, benefits, and cybersecurity /data policies should be reviewed in the context of general rate proceedings. Additionally, the Commission required utilities to file opt-out provisions for their AMI plans within 60 days of the September 2012 order.

Document:	Final Order	9/11/2012	https://e9radar.link/o0xo
-----------	-------------	-----------	---------------------------

Accepts report; directs company to file proposed customer opt-out tariff

Summarizes Commission opinion of proposed issues and directs utilities to file opt-out tariffs. P. 4-6 describes Commission opinion.

Proceeding:	Year	Туре	url
Smart Grid and Smart Meter Considerations 2012-00428	2012	Rulemaking	https://e9radar.link/27f07

Description:

In October 2012, the commission initiated this proceeding to consider the implementation of smart grid technologies and dynamic pricing for all of the state's electric utilities. In its April 2016 final order, the commission ordered the utilities to: 1) provide basic historical usage information to all customers; 2) develop internal procedures on how smart grid investments and policies will be considered; 3) formalize customer privacy, education, and cybersecurity policies; 4) offer opt-out policies for smart meters on a case-by-case basis; 5) consider developing dynamic pricing pilots; and 6) identify smart grid investments in each future rate case.

Document:	Final Order	4/13/2016	https://e9radar.link/dpwe
	Final Order		
	Determining not to adopt a star information	ndard, but directs	utilities to provide various
Document:	Order Initiating Proceeding	10/1/2012	https://e9radar.link/bae51
	Order on the implementation of the Standard.	e EISA 2007 Smai	rt Grid Investment

Opening order considering whether to implement EISA 2007

Proceeding:	Year	Туре	url
Smart Meter Complaints	2011	Report	https://e9radar.link/h3rk

E-00000C-11-0328

Description:

This docket was opened to house various complaints against smart meters. The majority of comments were filed from 2011-2016 and primarily cited major health concerns related to the radiation given off by smart meters. No rulemaking or other procedures was conducted, but petitions requesting opt-out options and better studies into smart meter technology were proposed. In response to the volume of complaints in this docket, Staff ordered the Arizona Department of Health Services to conduct a study on the impact of smart meters on human health, which confirmed that the meters tested were operating within the FCC standard.

Document: Study

11/4/2014

https://e9radar.link/hr2

Public Health Evaluation of Radio Frequency Exposure from Electronic Meters

Filing of the AZ Dept. of Health Services report on smart meter impacts on health (determined to be negligible)

Proceeding:	Year	Туре	url
Investigation into Smart Meter Opt-out 2011-00262	2011	Opt-Out	http://e9radar.link/fkcn

Description:

In 2010, the Maine PUC received several complaints regarding the safety of smart meters. In January 2011, the commission initiated a proceeding to consider whether CMP should provide an opt-out program to its customers. Several other complaints were filed and consolidated into Docket No. 2010-00398. In May 2011, the Commission ordered that CMP provide its residential and small commercial customers with two alternatives: an electromechanical meter or a standard meter, both of which include a one-time charge and monthly charge. Following additional complaints, the commission ruled that CMP's smart meters were consistent with federal and state policies, enabling continued deployment.

 Document:
 Order
 12/19/2014
 https://e9radar.link/gf93

 Order
 P. 3 gives background of smart meter proceedings, p. 23 affirms decision

 Document:
 Report
 3/24/2014
 https://e9radar.link/23rf

 Examiners' Report
 Vertice
 Vertice
 Vertice

Provides insight on the safety of smart meters, also cites other orders that require opt-out and other case history pieces

Proceeding:	Year	Туре	url
GMP AMI Plan	2011	AMI Proposal	
7704			

In January 2011, Green Mountain Power (GMP) filed its AMI Plan with the Vermont Public Service Board. The Board conducted a joint workshop with Central Vermont Public Service Corp. (docket no. 7612) following the application to address the joint proposal for a backhaul network solution. In February 2011, GMP filed additional testimony, a revised business case, and an update on its MDMS plan. The Plan was approved in July 2011, which was followed the next month by a request to amend the plan to include an opt-out provision. The Vermont PUC website designated this case as a "Legacy Case" and does not provide access to documents other than commission orders.

Document:	Order	7
-----------	-------	---

7/22/2011 https://e9radar.link/d6494

Final Order

Reviews case history and general AMI plan. P. 16 provides commission discussion and overview of the plan.

Proceeding: Ye	ar	Туре	url
Investigation into Smart Grid, DR, 20 and AMI 10-102-U)10	Reference	

Description:

This case was opened in accordance to a February 2010 order in docket no. 08-144-U. The opening order contains a summary of smart grid, demand response, and AMI plans and policies in Arkansas to date, and welcomes additional reports and comments. After six months of little activity, this docket was closed.

Document:	Opening Order
-----------	---------------

10/12/2010

https://e9radar.link/bnaf

1. Order #1 (Commission) Establishing Docket No 10-102-U for the purpose of continued investigation of Smart Grid, AMI, and DR-related technologies.

Summarizes plans so far and provides context to state policies.

Proceeding:	Year	Туре	url
Rulemaking for smart grid data	2010	Reference	
privacy <i>10R-799E</i>			

Description:

In November 2010, the Colorado PUC issued a notice of public rulemaking for smart grid data privacy and security. In January 2012, a final version of proposed rules were adopted and enacted in February 2012.

1/9/2012

https://e9radar.link/8vgx

Adopted Rules (clean version) as e-filed with Secretary of State for publication

Clean version, shows rules enacted

Document: Notice

11/3/2010

https://e9radar.link/hdad

C10-1192 Notice of Proposed Rulemaking

Opening notice of public rulemaking, establishing questions and proposed rules

Proceeding:	Year	Туре	url
Smart Grid Coordinators	2010	Reference	
2010-00267			

Description:

In reaction to the March 2010 Smart Grid Policy Act, this docket was initiated in September 2010 to investigate whether it is in the public interest to use smart grid coordinators. The smart grid coordinator would "manage access to smart grid functions and associated infrastructure, technology and applications," including data access, collection and reporting. In September 2012, a stipulation was in support of the Mid-Coast Smart Grid Reliability Pilot, and the designation of a smart grid coordinator was dismissed during consideration of the pilot project. GridSolar was elected to serve as smart grid coordinator for the pilot project, and later petitions to fulfill this role for the state were denied.

Document:	Stipulation	Order	10/
-----------	-------------	-------	-----

29/2012 https://e9radar.link/9403b

Order Approving Stipulation

Notes the dismissal of smart grid coordinator issues as the pilot program is considered

Proceeding:	Year	Туре	url
Evaluation of CL&P Meter Proposal	2010	AMI Proposal	

05-10-03RE04

Description:

This case was opened under the parent docket that considered CL&P's TOU and AMI pilot program. Order No. 4 in docket no. 05-10-03RE01 requested formalized results of the 2009 meter project in addition to a full CBA for meter deployment. Upon review of the CBA, which was filed in the RE01 subdocket, the commission filed a draft decision recommending the rejection of the AMI plan. Staff's own analysts found a net cost of \$142M, and the commission recommended a gradual approach to AMI instead. No final order was issued in this case.

8/29/2011 https://e9r

https://e9radar.link/mpct

Draft Decision

P. 2-3 summarizes the reasons for denial. P. 25 contains CBA comparison chart. Also discusses AMI capabilities, related technologies, the rate pilot, and an overview of AMI deployment on p. 23. Appendix A, p. 70 of doc, provides CL&P CBA information

Document: Response

11/4/2010

https://e9radar.link/qou6

Questions Answered

Responses 14 and 15 provide detailed CBA numbers

Proceeding:	Year	Туре	url
NY Smart Grid Modernization	2010	Rulemaking	https://e9radar.link/v0ws
10-E-0285			

This case was opened as an inquiry in "how to make the smart grid smarter," largely in response to the new funding made available by the American Recovery and Reinvestment Act, which provided new funding for smart grids. This case created baseline smart grid policies for the state of New York. The opening Order mandated that all major New York IOUs file answers to the proposed topics. Questions included topics of the vision for smart grid design, implementation priorities, engaging customers, benefit cost analyses, cost uncertainties, inoperability/cyber-security standards, consumer data/privacy, communications, and timing.

Regulatory Policies Regarding Smart Grid Systems and the Modernization of the Electric Grid, Smart Grid Policy Statement

P. 3 summarizes Commission conclusions, including the provision for benefits to exceed costs

Document: Opening Order 7/16/2010 https://e9radar.link/mkd

Smart Grid Systems, Order Instituting Inquiry into Smart Grid

General history of policy and new questions

Proceeding:	Year	Туре	url
Cleco AMI Proposal	2010	AMI Proposal	https://e9radar.link/lq5k
U-31393			

Description:

Cleco filed this application to rollout AMI across its service territory after receiving its \$20M SGIG to invest in smart grids. The projected included 285,000 meters, which covered all of Cleco's residential, commercial, and small industrial customers. MDMS was also included in the application.

Document:	Application	6/9/2010	https://e9radar.link/4a8s
	Application Received		
	CBA summary on p. 8, benefits testimony), p. 123 of pdf (Clegh		
Document:	Final Order	2/23/2011	https://e9radar.link/ugs5
	Order U-31393 grants Cleco Power, operate an advanced metering infra		-

Approving the AMI project

Proceeding:	Year	Туре	url
NV Energy Triennial IRP 2010-2029	2010	AMI Proposal	http://e9radar.link/b512
10-02009			

Nevada Power filed its triennial IRP for 2010-2029 in March 2010, which contains many plans and programs to address energy efficiency and clean energy needs. Notably, Nevada Power filed under Nevada Energy, which blended several initiatives with its other subsidiary Sierra Pacific Power Co. A key feature of this plan was the addition of the Advanced Service Delivery (ASD) Initiative to its Demand Side Plan, which was established to implement energy efficiency education and engagement. Nevada Power filed a separate docket, docket no. 10-03023, to address the addition of this program. The ASD initiative included AMI, complementary IT, and devices. The ASD initiative was initiated to facilitate and enhance the effectiveness of the company's demand response program. Nevada Power emphasized the need to integrate technologies within this program. This docket contained debate around a variety of issues (PPAs, transmission lines, the ASD, etc.).

Document: DSM Attachments

2/1/2010 h

https://e9radar.link/hho7

Triennial Integrated Resource Plan Vol. 16 - Technical Appendix - Demand Side Plan.

Contains project summary, tech, and benefits in DSM-29 (savings by category, p. 189 of pdf) and DSM-30 (project summary, p. 191 of pdf). P. 194 outlines project, p. 226-230 shows benefit categories

Document: Order

7/28/2010 https://e9radar.link/fwp2

Order issued in Dockets 10-02009, 10-03022 and 10-03023 - Application, Petition and Application granted as delineated in the Order.

Order accepting the ASD. P. 2 describes procedural history

Document: Testimony

5/18/2010 https://e9radar.link/auq4

Exhibit #59 Filed

The Scott testimony summarizes costs on p. 9 and provides great overview. Technically, this was filed under Sierra Pacific Power Co.

Document: Staff Testimony

4/26/2010 https://e9radar.link/6s9p

Direct Testimony in Deckets 10,0000 ---- 10,07007 V ---- " of ----

Staff filed Direct Testimony in Dockets 10-02009 and 10-03023: Yasuji Otsuka

Testimony suggests that staff approve the ASD project with compliance to provide updated reports and business cases for future rate cases. P. 76-88 of pdf recites relevant NVE cost/benefit files, p. 6 shows overview of costs/benefits, p. 22 gives more detail into costs/benefits

Document: Demand Side Plan

2/1/2010

https://e9radar.link/lve1

Triennial Integrated Resource Plan Vol. 6 - Demand Side Plan.

Initial proposal of AMI through the ASD program. P. 9 of pdf explains the integration of AMI into the ASD initiative; p. 5 describes the high-level plan, p. 15 of pdf shows budget, p. 39 of pdf shows stakeholder engagement map and subcommittees, p. 53-64 shows DSM budgets/benefits. 69 cites operational savings and implementation timeline, p. 103 explains tracking/program management

Proceeding:	Year	Туре	url
NV Energy/Sierra IRP Amendments 10-03023	2010	AMI Proposal	http://e9radar.link/b512

In March 2010, Nevada Energy filed its eighth revision to its 2007 Resource Plan, originally filed in June 2007. This modification amended the Demand Side Plan and introduced an Advanced Service Delivery project (ASD) and two-measure DR program for Sierra Pacific Power Co. The ASD considered AMI deployment, MDMS, and a DR management system. The companies requested \$2.5M in electric commitments, a budget of \$24M for electric programs, and the creation of a regulatory asset to accumulate the unrecovered cost of the non-AMI meters. In July 2010, the commission approved the amendments and several other docketed petitions.

Document:	Final Order		7/30/2010	https://e9radar.link/d216
	Order (Approving IRP	and oth	er dockets)	
	P. 52 provides bac reporting requirem	-	of the ASD initiative; p	b. 64-65 implements
Document:	Application		3/18/2010	https://e9radar.link/0kte
	Application. Volume 4	1 - Summ	nary.	
	Reviews the IRP m technology types	nodificati	ons and application fo	r ASD. P. 14 lists
Proceeding:		Year	Туре	url
OG&E Smart	t Grid Deployment	2010	AMI Proposal	
DUD 201000	2020			

PUD 201000029

Description:

In 2009, OG&E was awarded a \$130M SGIG to develop an Integrated/Crosscutting Smart Grid. In March 2010, OG&E filed an application with the commission to deploy smart grid technology across its service territory. In the application, OG&E noted that the smart grid program supports their goal of deferring the need for additional fossil fuel generation until after 2020. In June 2010, the commission approved a settlement agreement which included modified cost recovery and the development of a web portal for customers.

Document:	Final Order	6/22/2010	https://e9radar.link/8oze

Final Order Approving Joint Stipulation and Settlement Agreement

Summarizes case and stipulated items.

Document: Testimony

3/15/2010 ł

https://e9radar.link/3b9v

Direct Testimony of Jesse B. Langston on behalf of Oklahoma Gas and Electric Company

Covers AMI benefits/reductions in cost. P. 7-11 describes various categories of cost reduction.

Document: Testimony

3/15/2010 ht

https://e9radar.link/t93t

Direct Testimony of Howard Motley on behalf of Oklahoma Gas and Electric Company

Summarizes the smart grid application, other testimony, cost recovery. P. 9 discusses regulatory assets. P. 17 overviews program benefits.

Document: Testimony 3/15/2010 https://e9radar.link/w9pz

Direct Testimony of Kenneth Grant on behalf of Oklahoma Gas and Electric Company

P. 23 of pdf shows smart grid timeline.

Proceeding:	Year	Туре	url
OR PUC Smart Grid Objectives	2009	Rulemaking	

UM 1460

Description:

In November 2009, the Oregon PUC received a reward under the ARRA to fund an Oregon Electricity Regulators Assistance Project. The project created electricity initiatives for Oregon utilities in five topic areas: EVs, energy efficiency, smart grid, renewable energy, and energy storage. In December 2009, the commission opened a docket to create a five-year action plan for smart grid development. In May 2012, in order 12-158, the commission established a reporting requirement for annual smart grid reports in addition to commission policy objectives. The order noted that utilities should accomplish a variety of goals, including reduced costs of meter reading. In July 2017, the commission modified its directive to allow biannual report filing.

Document:	Order	5/8/2012	https://e9radar.link/ps6yq
	Order 12-158 (Establishing Reportin	g Requirements)	
	Order establishing smart grid re reading costs and efficiencies o		ients; mentions meter
Document:	Application	12/8/2009	https://e9radar.link/11xw
	Initial Application		
	Order defining the scope of the	docket; summari	zes OR smart grid history.

Proceeding:	Year	Туре	url
Investigation into Smart Grid Security & Privacy <i>091-593EG</i>	2009	Reference	

Description:

In August 2009, the Colorado PUC issued Decision No. 09-0878 to open a docket which investigates the impact of smart grid technology, especially AMI, on consumer privacy. This docket collected stakeholder comments and informed docket no. 10R-799E, which conducted a formal notice of public rulemaking procedure.

Document: Opening Order

8/12/2009

https://e9radar.link/ez11

Establishing Procedures & Dates, & Seeking Comments & Information

Discusses current customer data rules and poses questions for comment



Proceeding:

Year Type

url

Duquesne Smart Meter Technology 2009 AMI Proposal https://e9radar.link/nx7h Plan M-2009-2123948

Description:

In August 2009 Duquesne filed its initial smart meter plan, which requested a Grace Period through 2012 in order to study smart meters and replace the relatively-new AMR system and take advantage of their depreciation rates. Duquesne requested the establishment of a Smart Meter Charge in order to recover start up and research costs through the Grace Period (\$38M) and future deployments. The initial plan included meter-replacement on request, and noted that strategy and cost estimates would change depending on assessments. A CBA was filed in July 2010, and an Assessment Application explained technical needs/plans. Further iterations of the plan, filed in this docket, added details and analyses through stakeholder engagement. Duquesne also filed an amendment to the final order, requesting for modified cost recovery regarding the FOCUS portion of their plan.

Document: Final Plan

6/29/2012 https://e9radar.link/g9vo

Pet for Approval of Final Smart Meter Plan-Duquesne Light

P. 7 onwards summarizes milestones and updates, p. 9 explains the new plan, p. 13 explains rollout timeline, p. 21 shows cost chart, p. 49 of pdf shows full plan

Document: CBA

7/1/2010

https://e9radar.link/wufl

Duquesne Light

Company's Cost Benefit Analysis

CBA without quantified benefits. Divides CBA by AMI capabilities pursuant PUC standard. P. 5 explains budget of \$152-262M, P. 4 explains the exclusion of certain costs from CBA and future adjustments in 2011, p. 8 summarizes implementation order

Document: Final Order (revision) 1/9/2014 https://e9radar.link/jk3j

Opinion and Order - 2123948-OSA - 01-09-14 PM - Petition of Duquesne Light Company to Amend Order Approving Settlement

Summarizes the modified cost recovery and final order

Document: Petition

8/14/2009

https://e9radar.link/ktvy

Petition Of Duquesne Light Company For Approval Of Smart Meter **Procurement And Installation Plan**

P. 4-5 explains the general strategy, p. 10 explains customer engagement, p. 14 shows initial budget, p. 15-16 shows cost recovery, p. 22 of pdf begins detailed implementation plan

Proceeding:	Year	Туре
PECO Smart Meter Technology Plan	2009	AMI Proposal

In August 2009, PECO Energy filed an application to approve its Smart Meter Plan. The application described two general phases of implementation and noted that PECO would implement the two phases through three major filings with the commission. The first petition in this docket sought approval of phase I, the IT/communications infrastructure build-out and initial deployment of 100,000 meters, projected to deploy in 2011. The application foreshadowed a second filing for approval of dynamic pricing in June 2010, and a third filing in 2012 to seek approval for universal deployment of AMI meters (600,000) throughout PECO territory. PECOO won a SGIG to support its smart meter project, and allocated \$140M of the SGIG to the phase one plan and \$60M to phase two. The SGIG also allowed PECO to commit to completely deploying smart meters over ten years instead of the commission-instigated fifteen. PECO filed its petition for universal deployment of smart meters (1.2M meters) for a cost of \$282M in January 2013. In August 2013, the commission accepted the joint stipulation.

Document:	Petition	1/18/2013	https://e9radar.link/1dxh		
	Petition for Approval of the Smart	Petition for Approval of the Smart Meter Universal Plan			
	details of universal deployment	P. 56 of pdf contains CBA (exhibit MJT-1); p. 36 of pdf provides testimony details of universal deployment, p. 40 of pdf mentions stakeholder engagement, p. 50 of pdf describes CBA via testimony,			
Document:	Order	5/6/2010	https://e9radar.link/651da		
	Order approving the PECO Smart N	Meter Plan (Phase	l)		
	Order approving the stipulation	n with several mod	difications.		
Document:	Exhibit - Plan	8/14/2009	https://e9radar.link/o32y		
	Volume II of II, PECO Exhibit I, Sma Installation Plan	rt Meter Technolo	ogy Procurement and		
	Details vendor selection proces	s and timeline; p.	34 contains cost details		
Document:	Petition	8/10/2009	https://e9radar.link/09u8		
	Petition				
	Initial petition for smart meter of phases of deployment, etc.	deployment. P. 5-6	8 overviews strategy,		

url

Proceeding:	Year	Туре	url	
AEP AMS Proposal	2009	AMI Proposal	https://e9radar.link/l238	

In April 2009, AEP Texas Center and AEP Texas North Company (AEP Texas) filed a petition and application for an AMS deployment plan and an associated AMS surcharge tariff. This application discussed at length the use of the System Integration Agreement (SIA) funds to moderate the AMS surcharges. After a stipulation process, the application was approved with requested waivers in December 2009. The stipulation included a waiver from certain requirements for installing advanced meters prior to full deployment.

Document:	Application (p. 51-100)	4/20/2009	https://e9radar.link/e8dz
	AEP Texas Central Company And A Approval Of Advanced Metering S For AMS Surcharges		· · ·
	Stracener testimony describes AMS technology and capabilitie		P. 41-50 of pdf details
Document:	Application (p. 101-150)	4/20/2009	https://e9radar.link/aqon
	Pages 101 to 150		
	Continued testimony of Jeff Sti meter reading	racener; P. 7 of pdf	f describes cost savings for
Document:	Final Order	12/17/2009	https://e9radar.link/lksp

Final Order

P. 4-5 summarizes deployment plan, p. 9 describes costs/savings data, p. 11 details the rider. Exhibit C, p. 50 of pdf, breaks out costs

Proceeding:	Year	Туре	url
WA Considers EISA 2007	2009	Rulemaking	
U-090222			

Description:

This docket was opened to consider new rules pertaining to the implementation of the Energy Independence and Security Act of 2007. The Commission questioned how to define smart meter technologies and if a similar-but-separate planning process should examine smart grid technology. Eventually, the Commission determined that intermittent (in 2011, 2014, and 2017) smart grid reports explain Washington utilities' smart grid plans. Other provisions, like a required cost-effectiveness test, were denied.

Document: Final Order

3/26/2010

https://e9radar.link/4n4d

General Order R-559 - Order Adopting Rule Permanently

P. 7-8 discusses smart grid definitions and rules

Proceeding:	Year	Туре	url
Establishment of Smart Meter	2009	Rulemaking	http://e9radar.link/8yqz

Plans M-2009-2092655

Description:

Commission staff opened this docket in March 2009 to consider implementation of smart meter plans in Pennsylvania. Data access and privacy questions were posed, in addition to cost recovery and appropriate commission incentives. In June 2009, the Commission adopted a Smart Meter Procurement and Installation Implementation Order, which established smart meter plan standards, commission procedures, cost recovery mechanisms, data access standards, and minimum smart meter capabilities. Utilities were directed to work through the Electronic Data Exchange Working Group (EDEWG) to process and develop electronic data interchange standards. The proceeding continued for seven years as the commission considered standardization of meter data and utility-specific web-based platform plans.

Document: Implementation Order	6/24/2009	https://e9radar.link/rd2p
---------------------------------------	-----------	---------------------------

Smart Meter implementation Order incorporating Motion 6-23-09

P. 16-17 discusses minimum capabilities, p. 24-27 considers data privacy and access, p. 28-31 establishes a cost recovery framework

Document: Data Order 12/5/2012 https://e9radar.link/t2rzv

20121009 SMI Final Order

Establishes a standard electronic format for providing customers and thirdparty representatives with usage and price data

Document: Staff Proposal

3/30/2009 https://e9radar.link/0pc0

Smart Meter Staff Proposal and questions for comment 3-27-09.doc

Opens questions about data access/privacy

Proceeding:	Year	Туре	url
NY AMI	2009	Reference	https://e9radar.link/kq65
09-M-0074			

Description:

This docket reacts to the AMI portion and implications of the American Recovery and Reinvestment Act of 2009, which provided new funding for smart grid investment. This case considered utility AMI filings and projects, established minimal functional requirements, and made an inquiry into BCA of AMI. In July 2009, the Commission approved several smart grid initiatives proposed by the six New York IOUs, totaling \$825M. This case was closed in July 2010 and proposed to continue regulatory development in Case No. 10-E-0285, which more broadly focuses on the smart grid.

Document: Order

10/19/2010

https://e9radar.link/pf2

American Recovery and Reinvestment Act of 2009 - Utility Filings for New York Economic Stimulus, Order Establishing Recovery Mechanisms for Smart Grid Projects

This order finalizes NY pilot projects and discusses minimal requirements

Document: Order

7/24/2009

https://e9radar.link/7o6

Order Authorizing Recovery of Costs Associated with Stimulus Projects

P. 14 notes that the projects proposed so far were all small and did not necessitate BCAs

Proceeding:	Year	Туре	url
DTE Rate Increase 2009	2015	Reference	https://e9radar.link/pvz7
U-15768			

Description:

In December 2008, in case no. U-14244, the commission approved capital expenditures related to the installation of a combined total of approximately 10,000 gas and electric meters on Grosse IIe as a pilot program. In January 2009, DTE filed its 2009 rate case, which expanded upon that program and discussed necessary costs. Upon approving the rate case and expanded pilot program in January 2011, the commission required the submission of an updated business case in the next rate case. The decision of the commission was later appealed by several groups, and the Court of Appeals declared that DTE submitted insufficient AMI benefit information in April 2012. After reopening the case and several rounds of evidence and testimony, the commission formally re-approved AMI pilot program cost recovery in October 2013.

Document: Final Order 10/17/2	2013 https://e9radar.link/kks3
-------------------------------	--------------------------------

(Order) Approves AMI cost recovery

Order addressing the rehearing, appeal and evidence; summarizes the appeal process

Document:Rate Case Approval1/11/2011https://e9radar.link/64690

(Order) Approves rates and orders refund; report due within 90 days, directs company to file new application by 02-10-2010 in new docket to conduct the refund

On P. 55, the commission directs DTE to file a CBA in its next rate case.

Proceeding:	Year	Туре	url
Smart Grid Technology Ruling	2008	Rulemaking	https://e9radar.link/xqpt
R08-12-009			

Description:

In December 2008, the California PUC opened up a docket to consider processes and review criteria for Smart Grid projects, including how to manage SGIG funding. Over 700 documents were filed in this proceeding as California debated

Document: Opening Order

12/22/2008 https

https://e9radar.link/988ff

Order Instituting Rulemaking to Consider Smart Grid Technologies Pursuant to Federal Legislation and on the Commission's own Motion to Actively Guide Policy in California's Development of a Smart Grid System.

Summary in beginning; preliminary scoping memo on p. 13

Year

2008

2008-0040	8		
Description:			
This case was opened to consider implementation of the Energy Independence and Security Act of 2007 (EISA) in Kentucky. The commission created a Smart Grid Collaborative and noted the intention to create an additional docket to house smart grid considerations. The commission accepted some provisions of EISA and related PURPA standards.			
Document:	Kentucky Power Testimony	1/12/2009	https://e9radar.link/0e42
	Direct Testimony of Errol K Wag	ner on Behalf of Ke	ntucky Power Company
	P. 24 describes AMI benefits, until 2012 of later	and p. 29 explains	that KP will not deploy AMI
Document:	Order	10/6/2011	https://e9radar.link/0q1f
	Final Order		
	P. 127-128 provides orders. p. deployment to date	106-108 describes	Kentucky Power AMI

Type

Reference

Proceeding:	Year	Туре	Jrl
Investigation into AR Sustainable	2008	Reference	
Energy Resources 08-144-17			
00 144 0			

Description:

Proceeding:

Consideration of EISA 2007

This docket was opened to conduct an investigation into Arkansas' Sustainable Energy Resources (SER) in order to create a Sustainable Energy Resources Guide for this Commission to use in promoting SER initiatives. This contains some of the first hints at AMI deployment and smart grid development, in addition to setting up a framework for prioritization of sustainable resources. Filings on March 2, 2010 contain utility smart grid plans.

Document: Presentation

10/12/2009

https://e9radar.link/k2bp

url

90. The Arkansas Public Service Commission hereby submits its workshop presentation on the Smart Grid, Demand Response, and Automated Metering Infrastructure: The Emergence of Dynamic Pricing.

Document: Workshop

9/23/2009 https://e9radar.link/e3cr

88. Press Release

Announcement of the first AMI, DR, and smart grid workshop

Proceeding:	Year	Туре	url
Smart Grid Standards and Definitions 08-948	2008	Rulemaking	

In August 2008, the Minnesota PUC opened a docket to investigate smart grid standards. In June 2009, the commission adopted a working definition of smart grid and ordered utilities to seek recovery of smart grid investments, to provide information to future customers, and file annual reports on past, current, and planned smart grid projects. A notice in March 2011 clarified the kinds of information sought in the smart grid reports, which included AMR and AMI capabilities. In December 2014, the commission ruled that the reports were no longer necessary, and the docket was closed.

Document:	Order Closing Docket	t	12/31/2014	https://e9radar.link/lhkf
	Order Closing Docket			
	Notes the lack of r	necessity	; information gathere	d
Document:	Notice		3/4/2011	https://e9radar.link/fkur
	Notice Clarifying Infor	rmation S	Sought in Smart Grid I	Reports
	Clarifies need for A	AMI infor	mation	
Document:	Order- Definitions		6/5/2009	https://e9radar.link/6w1a
	Order Taking Action U	Jnder Fe	deral Independence a	nd Security Act of 2007
	P. 3 describes sma deployments to da	-	efinition, p. 4 describe	es utility AMI/smart grid
Proceeding:	:	Year	Туре	url
ACE Bluepri EOO805032	nt for the Future ?6	2008	AMI Proposal	
Description:				

In July 2008, the BPU directed New Jersey's utilities to file demand response (DR) programs. ACE submitted its DR program, Residential Controllable Smart Thermostat Program, along with its November 2017 "Blueprint for the Future," a strategic plan which mirrored other plans filed by its parent company, PHI. The Blueprint was designed to accomplish BPU goals, and included a section for the evaluation of AMI deployment and dynamic pricing. This application did not explicitly request approval for AMI.

Document:	Order	7/29/2009	https://e9radar.link/il4d
Document:	Order	7/29/2009	https://e9radar.link/il4c

Order Adopting Stipulation

Adopts stipulation for the P. 36 (Appendix 4) contains CBA

Proceeding:	Year Type	url

Duke Energy Electric Security Plan	2008	AMI Proposal	https://e9radar.link/gdlz
08-920-EL-SSO			

In July 2008, Duke Energy Ohio filed its three-year Electric Security Plan pursuant Ohio code. The ESP represents Duke's best efforts to meet the requirements of stakeholders, provide stable prices, and maintain profits. The ESP contained capacity additions, a renewable and energy efficiency portfolio to meet statutory mandates, and opportunities to enhance economic development. Within the ESP, Duke proposed Distribution upgrades and riders, which included the upgrade of mechanical meters to smart meters. Though the detailed cost-benefit analysis is redacted, all other projected costs include other bundled smart grid investments.

Document: Attachment

10/7/2008 h

https://e9radar.link/4lo2

Attachment TES-1, to be included with direct testimony of Theodore E. Shultz, Attachment 4, to direct testimony of Richard G. Stevie, PhD, Direct testimony of Christopher D. Kiergan, Direct testimony of Richard G. Stevie filed on behalf of Duke Energy by E. Watts.

P. 7-9 explains cost categories, smart grid benefits p. 13-14, summary of cost-benefit analysis p. 17-18

Document: Testimony (adjustments) 9/16/2008 https://e9radar.link/6t0u

Supplemental Direct Testimony of Paul G. Smith on Behalf of Duke Energy Ohio

P. 4 and 5 discusses opt-out provision, p. 7-10 describes updates to CBA

Document: Testimony

7/31/2008 https://e9radar.link/9i9o

Direct Testimony of Todd W. Arnold, on Behalf of Duke Energy Ohio

More in-depth summary of the whole project. p. 26 shows deployment schedule, p. 18 discusses smart meters

Document: Final Order

12/17/2008 https://e9radar.link/nqgk

Opinion and order stating that the stipulation be adopted as modified; application for approval of a standard service offer by Duke Energy be granted, to the extent set forth; Duke shall notify customers of the changes approved by this opinion and order and that the Commission's docketing division file a copy of this order in cases 08-974-EL-UNC and 08-975-EL-UNC.

P. 17-18 discusses cost recovery adjustments, mandated stakeholder groups, meter costs

Document: Testimony

7/31/2008 https://e9radar.link/metj

Direct Testimony of Wiliam Don Wathen Jr., on Behalf of Duke Energy Ohio

Discusses recovery of old meters

Document: Testimony

7/31/2008 https://e9radar.link/u3sz

Direct Testimony of Richard G. Stevie, Ph.D., on Behalf of Duke Energy Ohio

Describes load forecast and long-term benefits of smart meters on o. 31, but relevant numbers are redacted

Prepared by E9 Insight • www.e9insight.com

Document: Redacted CBA

Direct Testimony of Christopher D. Kiergan, on Behalf of Duke Energy Ohio

7/31/2008

P. 14 would contain the CBA if it was public; information is all redacted

Document: Application 7/31/2008 https:/

08 https://e9radar.link/76xg

https://e9radar.link/8zxs

In the matter of the application of Duke Energy Ohio for approval of an Electric Security Plan.

P. 17, Part E, Distribution Riders, lists automated meter reading as one of the reasons for rate increase

Proceeding:	Year	Туре	url
Oncor AMS Request	2008	AMI Proposal	

35718

Description:

In May 2008, Oncor filed an application to modify its previous plan to install an AMR system. Oncor's new proposal to install AMS included a proposed surcharge for cost recovery and details on dynamic pricing implementation. Oncor also included documentation of compliance with the Texas commission's functionality requirements. Oncor's proposed AMS surcharge was based on an estimated capital investment of \$690M, O&M estimates of \$148M, and total savings for the surcharge period of \$176M. The total revenue requirement requested was for \$1.1B. After the development of a settlement agreement, the commission approved the application in August 2008.

Document: Order	8/29/2008	https://e9radar.link/r2fl
	-, -,	, , , , , , , , , , , , , , , , , , , ,

Order

Order reviewing stipulation and approving the project.

Document:	Request	5/28/2008	https://e9radar.link/tafj
	Request for Approval of Advanced Request for Advanced Metering Sy	···· · · · · · · · · · · · · · · · · ·	

Application divided into sections. Overview of case found in first section on p. 4-5, p. 6 provides revenue request numbers.

Proceeding:	Year	Туре	url
IP AMI Proposal	2008	AMI Proposal	https://e9radar.link/n2o9
IPC-E-08-16			

Description:

In May 2008, Idaho Power filed a petition for approval of an AMI deployment plan. This plan followed AMR reports, commission encouragement for AMI, an AMI Status report, and AMI Implementation plan in docket no. IPC-E-06-01. The updated plan requested an AMI system to cover 99% of its customers, to be deployed between 2009-2011. CBA analysis showed that short-term costs outweighed benefits.

Document: Testimony

8/5/2008

https://e9radar.link/avs4

Idaho Power Direct Testimony of Courtney Waites

P. 13 of pdf contains the only CBA

Document: Final Order

2/12/2009 https://e9radar.link/2b3b

https://e9radar.link/xe2w

Final Order

Approving AMI and potential cost recovery. Provides a summary of the proceeding and AMI strategy

Document:	AMI Application	5/8/2008	https://e9radar.link/83f2
	Notice of Application		
	Application outlines TOU and A estimates costs	MR history. P. 5 cc	ontains requests, p. 9

Proceeding:	Year	Туре	url
CenterPoint AMS	2009	AMI Proposal	

35639

Description:

Document: Final Order

In May 2008, CenterPoint Energy Houston Electric (CEHE) filed an application to deploy a limited AMS (250,000 meters or the number of meters that could be supported by 6,000 cell relays) where and when requested by retail electric providers. The application also requested a waiver for certain retail customers and service types. CEHE claimed that after the AMS market matured, it would consider full deployment, and that the initial deployment of AMS would not produce savings for the company. Testimony was divided into explanation for each cost category. CEHE stated that it had already spent \$25M on an AMS pilot, and estimated \$256M in capital expenditures and \$145M in O&M through 2016. In December 2008, the company filed a stipulation agreement which included a revised AMS plan to deploy 2.4M meters. The stipulation contained estimated costs of \$639.6M in capital and \$207.9M in O&M from 2007-2021. The revised plan and stipulation were approved in December 2008.

			1
	Final Order		
	Order approving the stipulation	and updated AN	1S plan.
Document:	Stipulation	12/11/2008	https://e9radar.link/de71e
	Stipulation, Pages 1 to 50		
	Overviews proceeding and adju proposed order, p. 20 updates e		MS plan. P. 17 provides a
Document:	Application	5/5/2008	https://e9radar.link/6b74b

Application, Pages 1 to 50

Contains initial application and several pages of confidentiality agreements. P. 46 of pdf provides an executive summary and begins general testimony of case. P. 14 of pdf overviews the purpose of each testimony.

12/22/2008



Proceeding:	Year	lype	Ur
ACE Blueprint for the Future	2007	AMI Proposal	
E007110881			

In November 2007, Atlantic City Electric (ACE) filed its Blueprint for the Future. Key elements of this proposal include system-wide AMI deployment, DSM initiatives, DR program proposals, low income and solar programs, and cost recovery. The proposal also included a formal business case with a CBA. In June 2009, a settlement stipulation was reached.

11/19/2007

https://e9radar.link/gskn

Verified Petition

Business Case included as Exhibit A

Proceeding:	Year	Туре	url
PGE AMI	2007	AMI Proposal	https://e9radar.link/11he
UE 189			

Description:

In March 2007, PGE filed an application to deploy AMI in its territory. The timeline of the revenue requirement cites systems acceptance testing in July 2007, AMI deployment from February 2008-September 2009, and AMI tariff implementation in July 2007 for an estimated \$13.4M. Costs over the 20-year project life included \$130.1M in capital costs, savings in O&M of \$16M in the year following deployment, and an overall net present value benefit of \$17.6M. Prior to commission approval in May 2008, PGE participated in a variety of meetings and workshops to discuss issues.

Document:	Testimony and Exhibits	11/21/2007	https://e9radar.link/0ey
-----------	------------------------	------------	--------------------------

PGE & STAFF's Joint Direct Testimony and Exhibits of Lisa Schwartz, Carla Owings, & Alex Tooman

Detailed information on the AMI project, p. 5-6 breaks out costs/benefits

Document: Order	5/5/2008	https://e9radar.link/kwhs
-----------------	----------	---------------------------

Order No. 08-245 signed by Commissioners Lee Beyer, John Savage, and Ray Baum; DISPOSITION: APPLICATION GRANTED.

Appendix A, on p. 20 of the pdf, describes AMI conditions

Document: Application	3/7/2007	https://e9radar.link/phu
-----------------------	----------	--------------------------

PGE Advice No. 07-08, Advanced Metering Infrastructure (AMI)

P. 3 of pdf lists costs and savings, p. 28-30 of pdf explains quantitative benefits

Proceeding:	Year	Туре	url
MD Investigation into AMI, DSM, and Cost Recovery <i>9111</i>	2007	Rulemaking	https://e9radar.link/o2rx

The Commission opened this docket in January 2007 to house DSM/AMI proposals and associated rulemaking around cost recovery, technical requirements, and program requirements. In March 2007, Pepco and Delmarva filed their first applications to establish DSM and AMI surcharges and collaborative working groups, which together made up each company's Blueprint For The Future. This plan included investment in AMI, distribution automations, smart thermostats linked to AMI, and an improved communications network.

Document: Order

9/28/2007 https://e9radar.link/wzv4

The Commission- Order No. 81637 (ML 107677)

Established collaborative processes to consider technical standards for meters, the extent to which DSM programs are offered on a competitivelyneutral basis, recovery of DSM programs, and appropriate measures of cost effectiveness of DSM programs.

Document: Pepco Business Case 12/21/2007 https://e9radar.link/ns3g

Potmac Electric Power Company - Business Case Demonstrating Filing for Automated Metering Infrastructure. Case No. 9111 (ML 108822)

This business case was re-filed in Case No. 9207.

Document: Delmarva Business Case 12/21/2007

https://e9radar.link/koi6

Delmarva Power and Light Company - Business Case Demonstrating Filing for Automated Metering Infrastructure. Case No. 9111 (ML 108815)

This business case was re-filed in Case No. 9207.

Document: Application

3/21/2007

https://e9radar.link/aq60

Potomac Electric Power Company - an Application for Authority to Establish a Demand-Side Management Surcharge, an Advance Metering Infrastructure Surcharge and to Establish a DSM Collaborative and an AMI Advisory Group. Case No. 9111. (ML 105286)

AMI deployment plan starts on p. 60 of pdf, p. 65 of pdf discusses network technology, p. 67 of pdf

Proceeding:	Year	Туре	url
Investigation into Advanced Metering	2006	Report	http://e9radar.link/tepc
06-00391-UT			

In September 2006, the PRC released a Notice of Inquiry pertaining to Time-Based Metering and Communications ("Advanced Metering") standards and its requirements relating to time-based rates. This docket required utilities to prepare and file white papers detailing existing programs and plans, as well as an analysis of the potential benefits to the utility and its customers. Specific topics included AMS, MDMS, demand response programs, TOU rates, real-time pricing, and more. The commission scheduled a series of workshops to investigate the adoption of advanced metering and time-based rate standards in New Mexico. Each New Mexico utility, including co-ops, filed a white paper in this docket.

Document: Notice of Inquiry

9/26/2006 https://e9radar.link/1h09

Notice Of Inquiry Requiring White Papers And Scheduling Workshops

Opening notice scoping various investigation topics

Proceeding:	Year	Туре	url
PURPA Time-Based Metering Ruling <i>E-00000A-06-0038</i>	2006	Rulemaking	https://e9radar.link/i1so

Description:

Pursuant to Section 1252 of the Energy Policy Act of 2005, State Commissions are required to conduct a proceeding regarding "Smart Metering." The Commission of each state may decline to implement the Time-based Metering and Communications standard (for all utilities with >500,000MWh in retail sales) or adopt a modified statement. The AZ PSC set up a smart meter workshop in June 2016. In July 2007, the Staff adopted a policy similar PURPA, but modified the statement to apply only to electric distribution companies with retail sales of >500,000 MW.

Document: R	ecommendation
-------------	---------------

7/30/2007 ht

https://e9radar.link/sp1

Recommendation

Summarizes new rule and modifications, final rule on p. 16

Proceeding:	Year	Туре	url
IP AMR Report	2006	Report	https://e9radar.link/3q5z
IPC-E-06-01			

Description:

This docket was opened to house Idaho Power's Phase One AMR Implementation Report, filed in December 2005. In July 2006, the commission issued order 30102, which ordered Idaho Power to file a follow-up AMR Deployment Report with details on technology, progress, costs, and benefits following the 2005 report. The Commission requested that IP deploy AMI as fast as possible.

Document: AMI Implementation Plan

8/31/2007

https://e9radar.link/vofu

Supplement to Phase I AMI Implementation Status Report

Contains initial proposal/plan to deploy AMI.

Document: Phase | Report

5/2/2007

https://e9radar.link/wrsi

Phase One AMI Implementation Status Report

Describes initial AMR deployment.

Proceeding:	Year	Туре	url
LA Smart Meter Investigation	2005	Rulemaking	
D 20217 Subdockat A			

R-29213 Subdocket A

Description:

In December 2005, docket was opened to determine if the Louisiana Commission had regulatory agency over the installment of smart meters. Additionally, this docket questioned smart meter data management. A variety of stakeholders filed comments, and no final decision or order was posted.

Document:	Notice - Comments	5/9/2007	https://e9radar.link/vjln

Notice of Request for Comments issued by Melissa Watson, LPSC Staff Attorney.

Request for comments on requirements for pilot programs, mandatory meter replacement, etc.

Proce	eding:	

AMR and TOU Pricing

Type 2002 Reference

Year

IPC-E-02-12

Description: In November 2001, case no. IPC-E-01-13, the Commission directed Idaho Power Company and the Energy Efficiency Advisory Group to investigate a TOU metering pilot program by September 2002. In September 2002, Idaho Power filed their findings in the current case (IPC-E-12-2). The report concluded that TOU pricing provides a variety of benefits, but will not be "economically viable" without the implementation of AMR. The Idaho PUC disagreed with Idaho Power's proposal to delay AMR implementation until 2004, and in February 2003, Order 29196 directed Idaho Power to submit a meter replacement program by March 2003. The commission also explicitly recorded, "We believe that AMR should be implemented as soon as possible, with installation commencing this year and completed in 2004."

Document: AMR Order

2/21/2003

https://e9radar.link/ro9

url

Order 29196

P. 10 explicitly discusses AMR and the quote mentioned above

Procee	eding
--------	-------

Year Type

Rulemaking

url

Rulemaking on advanced metering, 2002 demand response, dynamic pricing *R.02-06-001*

Description:

In June 2002, the commission opened this docket as a policymaking forum to develop demand response, which included the consideration of AMI. At its onset, the commission directed Pacific Gas & Electric (PG&E), San Diego Gas & Electric (SDG&E), and Southern California Edison Company (SCE) to act as participants. Docket matters primarily concerned demand response programs, but the development of an advanced metering business case framework was also a priority. In January 2004, several stakeholders filed comments on advanced metering business cases, and in April 2004 commission staff filed a draft analysis framework for AMI business cases. The commission adopted a final framework in July. PG&E and SDG&E filed business case analyses in October 2004, while SCE filed comments stating it did not intend to apply at the time. The November 2005 final order confirmed that utilities wishing to impose time-differentiated tariffs must utilize smart meters.

Document: Order (Final) 11/18/2005 https://e9radar.link/ee0r

Decision Closing This Rulemaking and Identifying Future Activities Related to Demand Response

P. 5 discusses resolved smart meter issues, p. 18 implements rule for sophisticated meters

Document: Order delaying

11/24/2004

https://e9radar.link/7pz8

Peevey Cooke Ruling for Technical Conference Beginning Development of Reference Design, Delaying Filing Date of Utility Advanced Metering Infrastructure Applications, Directing Filing of Rate Design Proposals

Discusses the development of the AMI business case, and the two submissions for extended time. P. 3 cites SCE's desire to not deploy.

COMPENDIUM II: Entity Review Notes

The following report provides information about the specific research categories that were analyzed for each of the 80 utilities that received a detailed review. It compiles information included in the report, AMI in Review Appendix A, Index of Utility Entities Reviewed. The report is organized alphabetically by utility and contains the following information:

- Utility and holding company, if applicable
- Research category (detailed or summary)
- Annual revenue in billions of U.S. dollars (per EIA 2018 Form 861)
- Regulatory structure/class
- AMI proposal type
- Type of costs and benefits
- Status of decision (as of December 2019): approved (app), denial (deny), settlement (sett) or decision pending (pend)
- Number of meters deployed (per EIA 2018 Form 861)
- Summary of utility-specific AMI proceedings, activity, etc.
- Review notes, organized by the following categories:
 - Cost-Benefit Methodology: Captures how the costs/benefits and the meter deployment timeline were presented in application (time period, tests, discount rates, etc.)
 - Technology: Captures information on legacy meter equipment and other proposed, accompanying technology (MDMS, networks, etc.)
 - Policy: Captures which policy directives were cited, if applicable
 - Proceeding: Captures the proceeding format which AMI was requested in (rate case bundled with other requests or independent AMI docket)
 - Stakeholder Engagement: Captures stakeholder processes and activities, if applicable
 - Cost Recovery: Captures cost recovery proposals and other notable cost recovery issues
 - Qualitative Benefits: Captures qualitative benefit categories, if cited
 - Other Notes: Captures additional information, including unique proposal characteristics and approach to opt-out
 - Decision and Outcome: Captures information on commission decision

Utility / Holding Company				analysis
Appalachian Power American Electric Pov	ver Year	le e e / e e et / e e t		Detailed
\$B Class \$1.4	1 ear	ben/cost/net	app./de	eny/sett/pend AMI Meters
Integrated	2018		✓	54,453

Pursuant to 2018 legislation, in 2018 Appalachian Power Co. (APCo) submitted a Grid Transformation plan in response to the Grid Transformation and Security Act. The plan noted that though legislation did not mandate a CBA, Dominion was criticized for not producing one; APCo stated that many project benefits were "not easily quantifiable." The plan demonstrated that APCo began transitioning end-of-life AMR to AMI in 2017, and its transition would be complete by 2022. In March 2019, APCo withdrew its Grid Transformation petition, citing the recent denial of Dominion's Grid plan. APCo stated that it intends to file a more robust proposal in the future. In 2019, APCo's website stated that the company was continuing to deploy AMI meters in its Virginia, West Virginia, and Tennessee territories.

Review Notes:

Cost-Benefit Methodology Notes: Began replacing end-of-life AMR with AMI in 2017, deployed 167,000 in 2018, 264,000 in 2019, stated goal to finish deployment by 2022.

Technology Notes: AMI, distribution upgrades, grid automation

Policy Notes: Cited as meeting the Grid Transformation and Security Act

Proceeding Notes: Bundled

Qualitative Benefit Notes: Facilitate DER, reliability and security, restoration/outages, problem identificatios, enablement of programs (pre-pay, remote connect)

Other Notes:

Noted obsolescence of AMR meters. Also distinctly chose not to propose any customer programs as part of this plan; anticipated EV charging and pre-payment in the future.

Decision and Outcome Notes: Rescinded application following the Dominion denial

DOMAIN 1	Capital & Financial
DOMAIN 2	Operational
DOMAIN 3	Customer & Other

Utility / Holding Company

analysis

Appalachian Power American Electric Power	Detailed

\$B	Class	Year	ben/cost/net	app./deny/sett/penc	
\$1.2					Meters
Ψ··· -	Integrated	2017		√	1,210

In June 2017, Appalachian Power Co. (APCo) and Wheeling Power Co. jointly filed their Annual Smart Grid Matters report. The report discussed the parent company AEP's gridSMART® plan to integrate advanced distribution technologies, including AMI deployment. In West Virginia, the companies described deployment of DA circuit reconfiguration, VVO, and 540,000 AMI meters in 2017. The AMI "Phase I" project included a customer information access portal.

Review Notes:

Cost-Benefit Methodology Notes:

In 2017, replaced 54,000 AMR, 132,000 in 2018, 250,000 in 2019. Using a phased approach [with no overall timeline] from urban/suburban areas to help study AMI and determine effective use for 'larger later development.' Uses a phased approach to technology integration.

Technology Notes: AMR to AMI. AMI integration with DA programs

Proceeding Notes: Bundled

Cost Recovery Notes: General tariffs

Qualitative Benefit Notes:

Efficient operations, allowance for quick and safe connects/disconnects, help with turnover in apartments/colleges, customer theft

Decision and Outcome Notes: Did not request approval; filed informationally

DOMAIN 1	Capital & Financial
DOMAIN 2	Operational
DOMAIN 3	Customer & Other

Utility / Holding Company

analysis

Enter	gy Arkansas E	intergy					Detailed
\$B	Class		Year	ben/cost/net	app./de	ny/sett/p	end AMI
\$1.7							Meters
Ψ1.7	Integrated		2016	• • •	✓	√	511

In August 2016, Entergy Arkansas Inc. (Entergy) proposed a three-phase/five-year AMI Plan, which included an outage management and distribution management system. In August 2017, Entergy, commission staff, and the attorney general submitted a settlement agreement. The settlement was approved in October 2017, and Pre-Deployment Customer Education Materials were submitted in August 2018. The PSC approved the education materials in December 2018.

Review Notes:

Cost-Benefit Methodology Notes:

15-year expected life, 5-year plan w/ 3-year deployment, 2016 dollars NPV. NPV was stated at \$26.3M. Created internal Project Management Office to head the initiative, which reviewed other utilities' AMI deployments to determine customer participation. . EAI claimed that "based on historical experience, 90% of meter services payroll and vehicle costs are O&M expenses and 10% are capital additions." Benefits are broken down into two categories: Operational benefits were estimated at \$94M, other benefits total \$340M, and net AMI benefits are cited at \$232M (NPV 2016).

Technology Notes:

Meter replacement, new MDMS, new DMS, new communications two-way network; IT is cited as support for AMI information. Number of meters unclear.

Proceeding Notes:

AMI

Stakeholder Engagement Notes:

Internal team: "Project Management Office" conducted research on other utility-scale AMI deployment. settlement Agreement reached between Entergy the AG, and staff.

Cost Recovery Notes:

Inclusion in 2017 Rider FRP for 2018 projected year costs. Sought recovery for stranded costs of meters (remaining book value and annual depreciation rate of existing meters, \$57M). settlement allowed for the accounting treatment with retirement and transfer of the remaining book value to a regulatory asset to be amortized over a 15-year period.

Qualitative Benefit Notes:

Broken into customer service and operational benefits, future benefits (like grid resiliency), and additional qualitative benefits: Unaccounted for energy, increased customer information, improved outage management and billing accuracy, call center volume decrease, safety, improved distributed generation, and future distribution system optimization.

Other Notes: The company included an opt-out program for residential meters.

Decision and Outcome Notes: AMI rollout approved in Oct. 2017. Required customer communication and education plan approved in Dec. 2018.

DOMAIN 1	13%	Capital & Financial
DOMAIN 2	86%	Operational
DOMAIN 3	1%	Customer & Other

Utility / Holding Company

analysis

Duke	Energy Progress - (NC) Duke				Detailed
\$B	Class	Year	ben/cost/net	app./deny/sett/pend	AMI
\$3.6	Integrated	2017	• • •	✓	Meters
	integrated	2017		-	

In October 2016, DEP cited an internal investigation of AMI technology in its Smart Grid

Technology Plan (SGTP). DEP subsequently requested cost recovery in its 2017 rate case. In this proceeding, DEP contested that it did not file rate design programs alongside its AMI proposal due to the premature nature of the new technology. In February 2018, the commission approved portions of a stipulation agreement, which included cost recovery for the replacement of AMR meters with AMI. DEP filed an updated CBA in the SGTP case in June 2018.

Review Notes:

Cost-Benefit Methodology Notes:

3-year deployment within a 10-year grid mod project, 17-year meter life, began with phased meter replacement and then moved to full deployment proposal. Included AMI-specific costs; Initial analysis noted a capital cost of \$276.4M and 9.3M from reduction in meter reading and operations costs.

Technology Notes: AMR to AMI

Policy Notes: NC commission requires SGTPs as part of the IRP process.

Proceeding Notes: Bundled

Stakeholder Engagement Notes: Grid modernization stakeholder group created in rate case

Cost Recovery Notes: Though much of the DEP grid modernization proposal was denied, deferral of cost recovery of AMR meters was approved.

Qualitative Benefit Notes:

Primary benefits are reduction in meter reading resources/costs in addition to enhanced basic services for customers, new choice, control and flexibility in energy usage, billing, and program offerings.

Decision and Outcome Notes: Approved in the 2017 rate case via approval of regulatory asset w/ stipulation.

DOMAIN 1	2%	Capital & Financial
DOMAIN 2	98%	Operational
DOMAIN 3	0%	Customer & Other

Utility / Holding Company

Duke	Energy Progress - (SC)	Duke					Detailed
\$B	Class		Year	ben/cost/net	app./de	ny/sett/pend	AMI
\$0.6	Integrated		2018	•	√	✓	Meters

In June 2018, Duke Energy Progress (DEP) filed a petition to defer \$1.4M of AMI deployment costs into a regulatory asset for future recovery. Later that year, DEP filed its 2018 rate case, which requested an increase in retail revenues of \$59M, which includes \$5.1M and \$5.8M for grid investments in 2020 and 2021. Between rate cases, DEP

analysis

requested additional accounting orders relating to AMI deployment recovery. At the time of application, DEP had deployed 38,000 smart meters, and planned to deploy the remaining 128,000 meters. The case also requested approval of AMI-enabled programs, such as the Prepaid Advantage Pilot Program. Through the April 2019 stipulation, DEP agreed to supply an annual report on quantified customer benefits. The stipulation also requested that DEP examine an opt-out program similar to its North Carolina program.

Review Notes:

Cost-Benefit Methodology Notes:

10-year life for existing meters, 17-year life for new meters, deploying AMI by zones (first installing FAN), book value of non-AMI meters \$6.1M, began deploying AMI in 2016

Technology Notes: AMI, FAN, others

Proceeding Notes: Bundled

Stakeholder Engagement Notes: Hosted Grid Improvement Plan Workshops, plans on releasing quarterly reports for stakeholders

Cost Recovery Notes: DEP originally deferred \$1.4M of AMI-related costs

Qualitative Benefit Notes:

Customer access to information, greater convenience, remote disconnect/reconnect, better outage management (limited info)

Other Notes:

Noted learning from the DEC experience to translate door hangers into English and Spanish. The commission required analysis of an opt-out program.

Decision and Outcome Notes:

No explicit commission decision other than approval to defer costs, though the commission stated a equirement for Annual Report. Stipulation was reached in April 2019.

DOMAIN 1	Capital & Financial
DOMAIN 2	Operational
DOMAIN 3	Customer & Other

Utility / Holding Company

Cleco	Power LLC	Cleco Power				Detailed
\$B	Class		Year	ben/cost/net	app./d	leny/sett/pend AMI
\$0.9						Meters
<i><i><i>Q</i></i> 017</i>	Integrated		2010	• • •	√	286,186

In 2008, Cleco Power began a small demand response study using smart meters and inhome smart thermostats. In 2009, the DOE selected Cleco to receive a \$20M SGIG, and in 2010 Cleco filed its system-wide AMI proposal. The Cleco application was approved in February 2011.

analysis

Review Notes:

Cost-Benefit Methodology Notes:

15-year benefit horizon, 2-year deployment (4 phases). Budget of \$61.8M (quoted elsewhere as \$52.9M remaining). Notes that most savings are from operational savings. 450 customers in its initial DR study.

Technology Notes:

287,000 meters, backhaul communications, meter communications network, MDMS, smart meter (industrial)

Policy Notes:

The commission encouraged AMI rollout in Docket No. R-29213, which also created minimum requirements for proposals

Proceeding Notes: AMI

Cost Recovery Notes: Rate case recovery, suggested at a fixed amount

Qualitative Benefit Notes:

Reduced meter reading costs (noted as one of the most influential categories), truck fleet fuel usage, costs from theft, and greenhouse gas emissions. Customer benefits include increased data usage, accurate outage monitoring, and necessary data for demand changes.

Other Notes:

DOE's Assistance Agreement required that the implementation of the AMI project must be completed no later than May 3, 2013 to comply with the grant

Decision and Outcome Notes: Approved

DOMAIN 1	0%	Capital & Financial
DOMAIN 2	100%	Operational
DOMAIN 3	0%	Customer & Other

Utility / Holding Company

analysis

Cleve	land Electric Illum Co	First Energy					Detailed
\$B	Class		Year	ben/cost/net	app./der	ny/sett/p	oend AMI
\$1.0							Meters
QQ	Restructured		2016		✓	√	34,204
See Ohio Edison for First Energy's joint application for full AMI deployment. In 2010, FirstEnergy deployed limited AMI, DA, VVO, and direct load control devices in the							

Cleveland Electric Illuminating Co. territory through a SGIG.

Notable Resources: SGIG: https://e9radar.link/pmw3

Review Notes:

DOMAIN 1	Capital & Financial
DOMAIN 2	Operational
DOMAIN 3	Customer & Other

Utility / Holding Company

analysis

Comn	nonwealth Edison	Exelon					Detailed
\$B	Class		Year	ben/cost/net	app./den	y/sett/pend	AMI
\$5.0							Meters
+010	Integrated		2012	• • •	√	?	

Commonwealth Edison (ComEd) first proposed its AMI plan in April 2012. The petition was approved with modifications in June 2012. In response to a commission ruling in a concurrent rate case, ComEd filed a petition in July 2012 for approval to accelerate the deployment timeline. In response, the commission reopened and consolidated two ComEd dockets. In June 2014, the commission approved the proposed AMI acceleration, maintaining the consumer education budget and modifying the level of resources for education and outreach that it had planned for its original scenario. ComEd's 4M meter rollout was completed in 2018 rather than 2021, and was part of the utility's \$2.6B grid modernization initiative.

Notable Resources: B&V Evaluation Report (2011): http://bit.ly/2MfQGYw Final Order: https://e9radar.link/vblv

Review Notes:

Cost-Benefit Methodology Notes:

ComEd's modified AMI plan set deployment timeline for 10-years, evaluated benefits over 20-year investment and operations timeframe (cumulative value) at an updated 4.27% discount rate. Updated BCA showed fewer line-item costs but explained each adjustment. ComEd accelerated its deployment timeline to realize benefits sooner through new rate formulas. Completed deployment in 2018.

Technology Notes:

AMI meters, wireless or Radio Frequency (RF) communications network, IT systems, implementation services, and on-going operational expenses, MDMS.

Proceeding Notes: AMI

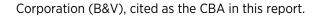
Stakeholder Engagement Notes: Workshop process with stakeholders and evidentiary hearings

Qualitative Benefit Notes:

The AMI program is estimated to drive energy savings to the degree that various forms of behavior associated with bad debt, consumption on inactive, theft, and tamper conditions are reduced. But AMI also enables other programs and benefits; B&V notes that a challenge is isolating effects and ascribing a certain domain of costs and benefits to specific areas of the business case.

Other Notes:

As a part of its accelerated deployment appliction, ComEd submitted a report that summarizes the costs and benefits of its AMI plan under the proposed accelerated scenario as well as the current scenario. The report was prepared by Black and Veatch



Decision and Outcome Notes:

ComEd first proposed a smart meter pilot project (200,000 meters) as part of its 2007 rate case, proposed as part of Rider System Modernization Project, providing commission pre-approval of capital expenditures on specific projects (including AMI). The Illinois ICC approved the pilot in October 2009.

DOMAIN 1	15%	Capital & Financial
DOMAIN 2	85%	Operational
DOMAIN 3	0%	Customer & Other

Utility / Holding Company

analysis

Conne	ecticut Light & Power	Eversource				Detailed
\$B	Class		Year	ben/cost/net	app./deny/sett/pend	AMI
\$2.9						Meters
Ψ=.,	Restructured		2010	• • •	✓	

In March 2007, CL&P proposed AMI deployment in compliance with a DPUC order in their TOU rate proposal, which was also created under a DPUC directive. In July, CL&P filed a Revised AMI Plan to comply with the Energy Efficiency Act, which included several options for deployment. In December 2007, the PUC approved several pilot programs. Study results were published in 2009. In August 2010, CL&P proposed system-wide rollout in conjunction with a review of its pilot programs. A draft decision in August 2011 recommended gradual deployment of smart meters due to the low cost-benefit ratio of the proposal; additionally, the DPU found a net negative CBA from its own analysis. The decision directed CL&P to generate four reports on the latest advancements in AMI technology in 2012-2013. This case was put on hold as the newly-created Department of Energy and Environmental Protection considered statewide clean energy goals. Though a final decision was not published, AMI was effectively denied. In October 2019, PURA reopened CL&P's rate pilot case and requested the development of a statewide AMI deployment business case.

Notable Resources: State Website: https://e9radar.link/Owt Smart Grid Summary : https://e9radar.link/Owt

Review Notes:

Cost-Benefit Methodology Notes: 20-year meter life, 4-year deployment. \$492M cost of project, \$600M in savings depending on customer response. Evaluated base, best, and worse case scenarios. Included dynamic pricing plans.

Technology Notes: Cell-tel AMI, MDMS, C2 systems.

Policy Notes:

In June 2007, the Legislature enacted Public Act 07 242, An Act Concerning Electricity and Energy Efficiency (Act). Section 98 of the Act required CL&P to submit a plan to deploy an advanced metering system. In a filing dated July 2, 2007, CL&P submitted a plan (Revised Meter Plan) in compliance.

Proceeding Notes:



AMI

Cost Recovery Notes:

Discussed socializing the cost of AMI for customers, mandating that Cell-Tel AMI meters use TOU

Qualitative Benefit Notes:

Greatest cited benefit was compliance with state orders. Quantified benefits grouped generally into O&M, capital avoidance,, energy reduction, peak-load reduction, value end-use customers place on reliability, environmental (reduced CO2 emissions)

Other Notes:

Technical meetings helped CL&P determine how to comply with the Energy Efficiency Act.

Decision and Outcome Notes: Denied

DOMAIN 1	14%	Capital & Financial
DOMAIN 2	76%	Operational
DOMAIN 3	10%	Customer & Other

Utility / Holding Company

Consolidated Edison ConEd Detailed \$B Class Year ben/cost/net app./deny/sett/pend AMI \$8.0 Restructured 2015 • • ✓

Consolidated Edison (ConEd) began an AMI pilot project in 2010. ConEd proposed a system-wide rollout of 3.6M advanced electric meters, in addition to 1.2M gas meters, in their 2015 rate case. In June 2015, the commission approved the rate case with the stipulation that ConEd form an AMI collaborative and write an AMI business case. Once the business case was produced in October 2015, the commission further requested a customer engagement plan in addition to an updated CBA which reflects a new statewide template. An updated BCA framework was filed in August 2016.

Notable Resources: AMI Business Plan: https://e9radar.link/70g

Review Notes:

Cost-Benefit Methodology Notes:

6-year project life (start by installing IT, deploy 4.7M meters over five years), uses 20 year NPV, \$2016, 6.91% WACC discount rate. Did not include the remaining unrecovered cost of existing meters, which were seen as 'sunk costs.' AMI team worked with internal business groups and consultants to conduct CBA, research other utilities, hold a benefit discovery process, evaluate data projects, finalize key benefits and validate the results.

Technology Notes: Selected through RFP process, includes MMS, MAMS

Policy Notes: REV encourages AMI-enabled functionalities, but no specific AMI policies exist

Proceeding Notes: Rate Case

Stakeholder Engagement Notes:

The Joint Proposal suggested an AMI collaborative group to address questions about privacy, third-party access to meter data, integration of DER, personal ownership of meters, and more. This group established benefit discovery workshops and drafted the AMI Business Plan.

Cost Recovery Notes: Rolled into 2015 and 2017 Rate Cases

Qualitative Benefit Notes:

Benefits listed throughout. Describes customer benefits (customer empowerment, enhanced service, environmental benefits), statewide REV benefits, service delivery improvements. Another section describes quantified cost reduction benefits, customer and company benefits, customer service and operations benefits.

Other Notes:

ConEd studied six peer utilities of similar size, scope and urban topology to learn benchmarking points. ConEd also hired Nexant consultant to conduct a TVP analysis.

Decision and Outcome Notes:

AMI rollout approved in original rate case order, required formation of AMI Collab and Business Plan. Approval of Business Plan requested Customer Engagement Plan, use of the statewide BCA template, implementation of the Green Button Connect My Data program, the development of pilot programs and opt-out policies, and privacy documents via stipulation.

DOMAIN 1	27%	Capital & Financial
DOMAIN 2	73%	Operational
DOMAIN 3	0%	Customer & Other

Utility / Holding Company

analysis

Consumers Energy CMS				Detail	ed
\$B Class	Year	ben/cost/net	app./deny/se	ett/pend	AMI
\$4.4				Met	ers
Integrated	2011	• • •	√	?	

In 2007, Consumers Energy began creating the Balanced Energy Initiative as a 20-year energy planning vision. AMI was cited as a foundational technology for other smart grid applications and technologies. The company conducted its design phase from 2007 -2008, followed by two early deployment programs in 2008-2009. The company's Smart Grid/AMI program was first proposed in a January 2010 rate case. In November 2010, the Michigan commission denied full AMI deployment, adopted eleven policy recommendations by staff, and encouraged Consumers to reapply in their next rate case. The policy recommendations included issues with cost recovery, pilot programs, and cost/benefit analyses. In June 2011, Consumers filed a new rate case which included implementation of Phase 2 of the Smart Grid/AMI project: full replacement of the company's 1.8M gas and electric meters and communication modules between from 2012 -2019. The business case estimated \$38M in net benefits. The commission approved the request in June 2012, the Michigan PSC approved a separate Consumer

Energy rate case which contained an opt-out program.

Notable Resources: Article: https://e9radar.link/ofyc

Review Notes:

Cost-Benefit Methodology Notes:

Implemented a Phase 1 pilot to test AMI vendors, Phase 2 represented implementation plan, Phase 3 &4 implemented final meter deployment and (6,500 meters) and other technology. CBA presented over 25 years (2007-2032), separated out capital costs and electric/gas costs and benefits. Deployment was completed in 2017.

Technology Notes: 1.8M AMI gas and electric meters, MDMS

Proceeding Notes: Rate Case

Stakeholder Engagement Notes: Utilized a settlement agreement to settle disputed cost recovery

Cost Recovery Notes:

Inclusion in base rates. An audit of actual SG expenditures for 2011 showed that Consumers spent \$19.2M less than projected, which lowered the NPV of the project to \$34.5M.

Qualitative Benefit Notes:

Reduce energy usage through dynamic pricing programs, reduction of operating cost, billing accuracy, on-demand reading, service outage detection, theft detection, meter accuracy, AMI to serve as a platform for future smart grid capabilities

Other Notes: Consumers applied for a SGIG but was not selected.

Decision and Outcome Notes: After initial denial, approved June 2012

DOMAIN 1	4%	Capital & Financial
DOMAIN 2	27%	Operational
DOMAIN 3	69%	Customer & Other

Utility / Holding Company

 Dayton Power & Light Co
 AES Corporation
 Detailed

 \$B
 Class
 Year
 ben/cost/net
 app./deny/sett/pend
 AMI

 \$0.7
 Restructured
 2018
 •
 ✓
 ✓

In DP&L's third Electric Security Plan, the commission directed the company to file a comprehensive Distribution Infrastructure Modernization Plan (DMP). In December 2018, DP&L filed its DMP, which was framed around enhancing customer benefits. The DMP included AMI deployment in addition to other grid modernization upgrades.

Review Notes:





Gross benefits and costs presented in 20-year nominal and net present value (nominal values included in this report). DP&L also included overall net benefits (\$1.6B) and a benefit cost ratio (2.9).

Technology Notes: Communications infrastructure, MDMS, CIS, meter asset management system

Policy Notes:

The Dayton Power and Light company filed its DMP pursuant to its Amended stipulation and Recommendation approved by PUCO (16-395-ELSSO), as well as the commission's PowerForward Roadmap.

Proceeding Notes: Bundled

Stakeholder Engagement Notes: This proposal is the result of a settlement agreement in another docket and the stakeholder process PowerForward.

Cost Recovery Notes: Smart grid rider

Qualitative Benefit Notes: DP&L outlined many facets of qualitative benefits.

Other Notes: Opt-out included in application

Decision and Outcome Notes: Decision pending

DOMAIN 1	2%	Capital & Financial
DOMAIN 2	8%	Operational
DOMAIN 3	91%	Customer & Other

Utility / Holding Company

analysis

DTE E	lectric Company	DTE				De	etailed
\$B	Class		Year	ben/cost/net	app./deny	//sett/pend	AMI
\$5.1							Meters
<i>4</i> 0.1	Integrated		2012	• •	√	?	

Following a 2008 AMI pilot project, in 2010, Detroit Edison Electric Co (DTE) was awarded \$84M in SGIG funds (\$168M total project value) to deploy a network of 660,000 smart meters. DTE continued to expand its pilot program in its 2010 rate case, which approved AMI spending and requested a business case in future proceedings. In April 2012, the Court of Appeals ruled in favor of parties that filed appeals against the final order, ruling that inadequate AMI benefit evidence was presented. The commission reopened the case in September 2012, and after presentation of additional evidence, cost recovery for the pilot program was awarded in October 2013. DTE thereafter pursued AMI gradually; by late 2015, DTE had installed over 2.2M electric meters (approximately 50% of its territory), and in its 2016 rate case requested the final replacement of 938,000 meters over two years. The rate case was approved in December 2015. DTE filed an additional request in February 2016 to upgrade technology prior to AMI deployment, and in its 2019 rate case requested a provision to upgrade AMI communications from 3G to 4G.

Notable Resources: EEI: https://e9radar.link/j6z \$83.8M grant: https://e9radar.link/5hv

Review Notes:

Cost-Benefit Methodology Notes: Originally suggested 30-year life; used 22-year life in CBA. No net benefits given, described as present value revenue requirement. CBA included gas and electric costs/benefits, in addition to LLC benefits (load research). CBAs through cases mirrored each other. Completed deployment in 2016.

Technology Notes: 938,000 AMI meters and communications infrastructure

Proceeding Notes: Rate case

Cost Recovery Notes: Requested through several rate cases

Qualitative Benefit Notes: Meter reading, energy theft reduction, bill accuracy, staff safety, remote connect/disconnect, outage efficiency, power quality

Other Notes: In 2011, 21 anti-smart meter resolutions were passed by local Michigan municipalities. DTE's opt-out program was approved in May 2013.

Decision and Outcome Notes: Approved in December 2015

DOMAIN 1	5%	Capital & Financial
DOMAIN 2	90%	Operational
DOMAIN 3	5%	Customer & Other

Utility / Holding Company

Duke Energy Carolinas Duke Detailed \$B Class Year ben/cost/net app./deny/sett/pend AMI \$4.9 Integrated 2016 ✓ ?

In its 2014 Smart Grid Technology Plan (SGTP), DEC proposed a \$102M AMI deployment to build off of its 2013 SGIG AMI project. In its 2016 SGTP, DEC claimed that 252,000 AMI meters were installed and that the company was evaluating full deployment over a fiveyear period or annual deployment of 150,000 meters. The commission approved the proposal with conditions for information on full deployment, a 20-year cost-benefit analysis, and subsequent filing of rate design pilots. The commission later noted that deployment began prior to the submission of a CBA. Subsequently, in a 2017 rate case

filing, DEC requested a regulatory asset for AMI. In April 2017, Duke Energy, DEC's holding company, released its ten-year Power / Forward Carolinas grid modernization initiative, which includes full smart meter deployment. DEC's 2020-2022 Grid Improvement Plan, included in its 2020 rate case, cites AMI as "a foundational investment that enables further programs, such as rate design and peak-shaving."

Review Notes:

Cost-Benefit Methodology Notes:

15-year meter life, 2-year replacement of 1.32M meters. Proposed in SGTP and then in commission ordered inclusion of the cost to replace meters at end of life. Original costs in the 2016 SGTP were \$289M alongside \$27.3M in operations/meter reading reductions.

Technology Notes:

Limited info, includes AMI technology and new billing technology, supporting IT, two-way communication network, bundled into smart grid technologies

Policy Notes: NC commission requires SGTPs as part of the IRP process.

Proceeding Notes: Bundled

Stakeholder Engagement Notes:

SGTPs were designed to serve as stakeholder info; when Duke Energy and Progress Energy merged in 2012 convened stakeholder group on grid mod; also formed a A Grid Modernization Oversight Committee, engaging in other Grid Improvement Stakeholder committees

Cost Recovery Notes:

In June 2018 the NCUC rejected DEC's Power/Forward Grid Mod initiative but approved cost recovery of AMI meters. In this case, Duke's CBAs were criticized again.

Qualitative Benefit Notes:

Primary benefits are reduction in meter reading resources/costs in addition to enhanced basic services for customers, new choice, control and flexibility in energy usage, billing, and program offerings

Other Notes:

The deployment plan and various cost/benefit estimates vary between dockets; plans appear to be inconsistent

Decision and Outcome Notes: Approved through approval of cost recovery in the Power/Forward docket

DOMAIN 1	Capital & Financial
DOMAIN 2	Operational
DOMAIN 3	Customer & Other

Utility / Holding Company

Duke	e Energy Carolinas	Duke				Detailed
\$B	Class		Year	ben/cost/net	app./deny/sett/pend	AMI
						Meters

\$1.8

Integrated

2016 • • ✓ 520,261

In 2013, Duke Energy was awarded a SGIG to deploy AMI in its North and South Carolina territories. Upon its first official AMI cost deferral filing in 2016, DEC had deployed 95,000 meters and committed to deploying 490,000 more in a two-year period. DEC noted that it had 'already begun' full deployment. A 2016 cost recovery filing requested deferral of \$45M of AMI costs, and noted that deployment was nearly complete. In DEC's 2018 rate case, DEC was allowed to recover \$15M in May 2019.

Review Notes:

Cost-Benefit Methodology Notes:

DEC deployed AMI technology by zones, first strategically placing FAN equipment in deployment zones, began as early as 2014 and was projected to continue into 2020. Did not present a rate case or request commission approval. Benefits/costs were estimated out of a CBA format. Meter life not discussed, but rates were amortized for 15 years.

Technology Notes: 590,000 AMI meters, FAN, computer hardware.

Proceeding Notes: Rate case

Cost Recovery Notes:

Requested to recover meters installed before Dec. 31, 2018 in their 2018 rate case, and a few future meters in the next rate case. Included book value of old meters.

Qualitative Benefit Notes:

Transition to a standard technology, increased data visibility, energy theft abatement, role as a 'foundational investment,' more information during outages, controlled due dates, faster reconnection, new rate designs, enhanced communication, enablement of other programs like Prepaid Advantage Pilot program.

Other Notes:

Rider MRM, an opt-out program, was approved in a separate docket.

Decision and Outcome Notes:

Approved through deferral of costs and rate case recovery; no specific application

DOMAIN 1	47%	Capital & Financial
DOMAIN 2	53%	Operational
DOMAIN 3	0%	Customer & Other

Utility / Holding Company

Duque	esne Light Co	Duquesne Light				Detailed
\$B	Class		Year	ben/cost/ne	et app./de	eny/sett/pend AMI
\$0.9						Meters
<i>40.7</i>	Restructured		2012	•	√	501,594

Duquesne Light Co. proposed an initial smart meter procurement plan in 2009 which requested a grace period through 2012 to conduct smart meter research and utilize their AMR system. Duquesne filed several research updates, and in July 2010 filed their first CBA for AMI deployment. In August 2015, Duquesne filed an additional docket to request

approval for major changes to its plan to add outage communication and voltage monitoring capabilities. Duquesne filed a modification to their plan in 2015 for implementation of an enhanced outage communication and voltage monitoring capabilities.

Review Notes:

Cost-Benefit Methodology Notes:

Phases to implement communications technology: study of distribution, advanced outage capabilities, and finally distribution monitoring. CBA does not include costs 'beyond the meter' including HAN and related devises and systems. Also notes that many benefits were already captured by AMR installation in 1996. 7-year deployment schedule (2014 -2020), does not quantify benefits, Plan developed in phases, changed cost estimates throughout (outage communication and voltage monitoring added \$22-44M). The Final Plan divided out two main components: the FOCUS Project, which upgraded billing systems and MDMS to enable Tou, RT, and CPP rates; and the AMI project. The final budget was \$238M.

Technology Notes:

600,000 AMR to AMI meters. Itron meters with Zigbee technology, communications network, MDMS (MDMS), replacement of back office systems, head-end data collection system, LAN, WAN

Policy Notes: Required by Act 129 and Implementation order

Proceeding Notes: AMI

Stakeholder Engagement Notes: Incorporated stakeholder comment throughout plan development

Cost Recovery Notes:

Recovered through a "Smart Meter Charge," also requested recovery of its initial costs to create the plan

Qualitative Benefit Notes:

Leveraging remote disconnect/reconnect, automation of manual tasks, energy efficiency and demand response capabilities, upgrade of minimum capabilities, divides outage communication and voltage monitoring benefits into economic, reliability and power quality, and safety.

Decision and Outcome Notes: Approved

DOMAIN 1	Capital & Financial
DOMAIN 2	Operational
DOMAIN 3	Customer & Other

Utility / Holding Company

El Pas	o Electric Co	El Paso Electric				Detailed
\$B	Class		Year	ben/cost/net	app./deny/sett/pend	AMI
						Meters

\$0.6 Integrated

2018 • ✓ 0

El Paso Electric Co. proposed AMI in its 2018 IRP. The IRP emphasizes the need for AMI to implement TOU and dynamic pricing structures in addition to other customer programs. The IRP was not subject to commission approval.

Notable Resources:

Presentation: https://e9radar.link/gjc 2018 IRP draft: https://e9radar.link/aec 2018 Annual Report: https://e9radar.link/hmrz SGIG: https://e9radar.link/q6h8

Review Notes:

Cost-Benefit Methodology Notes: 10-year deployment across different customer segments

Technology Notes: 390,000 meters

Proceeding Notes: Bundled

Stakeholder Engagement Notes: The 2019 company Update notes that EPE met with local leaders to discuss AMI

Cost Recovery Notes: Noted incorporation into rates; also demonstrated how AMI would enable dynamic rate and TOU offers.

Qualitative Benefit Notes:

Enabling the maximum availability of pricing options, Service order Reductions (Disconnects & Reconnects), Energy Diversion (Theft) Reduction, Outage Management, Demand Control

Other Notes: In 2010, EPE received a \$1M SGIG for a Distribution Automation project. This did not include smart meters.

Decision and Outcome Notes: IRP filings are informational only, and the commission did not issue a decision. AMI deployment proceeded.

DOMAIN 1	Capital & Financial
DOMAIN 2	Operational
DOMAIN 3	Customer & Other

Utility / Holding Company

Empir	e District Electric Co	Liberty Utilities				Detailed
\$B	Class		Year	ben/cost/net	app./deny/sett/pend	AMI
\$0.5						Meters
+···	Integrated		2019		√	

In 2019, Liberty-Empire wrote in its triennial IRP that after years of evaluating AMI, it would begin to deploy smart meters in 2020. The AMI initiative is part of Liberty-Empire's five-year capital plan and is coordinated with the Liberty Utilities corporate-wide rollout of AMI.

Notable Resources: Report: https://e9radar.link/f05

Review Notes:

Cost-Benefit Methodology Notes:

173,000 AMI (residential and commercial), deployment over 2020-2021 (12-15 months of network and meter deployment). Stages of deployment integrate with billing, timevarying rate implementation, demand response, outage management, and other back office system plans.

Technology Notes: Electro-mechanical meters replaced with AMI, ADMS, new customer billing system, communications network, OMS upgrades

Policy Notes:

In Docket No. EO-2019-0066, the commission issued an order 2018 establishing 23 special issues for Liberty-Empire to analyze in its 2019 triennial Integrated Resource Plan, including AMI implementation.

Proceeding Notes:

Stakeholder Engagement Notes:

Three publicly-accessible stakeholder meetings held in the primary IRP docket before release

Qualitative Benefit Notes:

Consumer choice, price signal cost reduction, Facilitates time variant pricing, enabled informed management of distribution grid, DER connection, may support CVR, provides customers with useful data, support measurement of DSM program effects; operational improvements, outage management, customer care, advanced billing

DOMAIN 1	Capital & Financial
DOMAIN 2	Operational
DOMAIN 3	Customer & Other

Utility / Holding Company

Duke Energy Florida Duke Detailed Year \$В Class app./deny/sett/pend ben/cost/net AMI Meters \$4.5 2017 77,429 Integrated

In August 2017, Duke Energy Florida filed a second revised settlement agreement to address adjustments in its base rates and several new programs. The second settlement agreement included brief information about AMI deployment at a cost of \$336M. As



Bundled

Cost Recovery Notes: Unknown



settled, upon completion of AMI meter deployment, Duke will introduce a residential Time of Use rate. Details relating to AMI were limited.

Review Notes:

Cost-Benefit Methodology Notes: AMI life of 15 years. Deployment timeline not clarified.

Technology Notes: AMR replacement with AMI

Proceeding Notes: Bundled

Stakeholder Engagement Notes: Worked with various stakeholder to develop the initial proposed settlement as a form of petition

Cost Recovery Notes:

Transferred net book value of mobile meter reading assets and commercial Silver Springs Network (SSN) meters to regulatory asset, new AMI permitted a depreciable life of 15 years. Will recover SSN meters through the energy conservation cost recovery clause through base rates Jan. 2018

Qualitative Benefit Notes:

Bill reduction, enablement of TOU rates, access to energy use information, usage alerts, outage notifications, customized billing options.

Other Notes: Opt-out discussed via an opt-out specific tariff filing in Docket No. 20180088-EI. Indues TOU rate design.

Decision and Outcome Notes: Approved Nov. 2017

DOMAIN 1	Capital & Financial
DOMAIN 2	Operational
DOMAIN 3	Customer & Other

Utility / Holding Company

analysis

Greer	n Mountain Power Corp	Green Mountain Power			Detailed
\$B	Class	Year	ben/cost/net	app./deny/sett/pend	AMI
\$0.6					Meters
Ψ0.0	Restructured	2010	• •	✓ :	265,682

In September 2008, the Vermont Public Service Board approved a stipulation between Central Vermont Public Service Corp. (CVPS merged with Green Mountain Power, or GMP, in 2012), committing CVPS to AMI implementation "as fast as it reasonable could." CVPS filed an AMI Plan within its SmartPower Plan in April 2009 and noted plans to collaborate with GMP for networking capabilities. CVPS' application was approved in August 2010. GMP filed its own AMI Implementation Plan in December 2010 which included the supporting business case, measurement and verification plan, qualitative description of benefits, and communications plan. The plan was approved in July 2011, when GMP began implementing AMI throughout its entire service territory. GMP partnered with other Vermont utilities to submit an application for SGIG funds; GMP's share of the grant was \$19.2M, of which GMP allocated \$11M for AMI deployment. The SGIG award provided funding for approximately 50% of the project costs. The estimated net cost to GMP for AMI was \$10.6M with the remaining approximately \$8M to be used to implement grid automation and customer information system projects. GMP's overall Smart Grid efforts are comprised of three separate projects: AMI; grid automation; and CIS overhaul.

Notable Resources:

Final Order: https://e9radar.link/sqny 2017 M&V Report: https://e9radar.link/bd2a0

Review Notes:

Cost-Benefit Methodology Notes:

The costs and benefits modeled over a 20-year useful life of the system, with expected completion in April 2013. The project's cash flow showed a NPV of \$500,000 at a 7.1% discount rate.

Technology Notes:

96,000 meters replaced, communications network and master station (MDMS and web services). Capabilities include voltage recording, outage management and distribution system monitoring and control.

Policy Notes:

CVPS was urged to implement AMI rapidly; GMP filed a plan one year after CVPS, and the two collaborated on network build-ou prior to merging.

Proceeding Notes: AMI

Stakeholder Engagement Notes:

Vermont PUC hosted workshops with Central Vermont Public Service Corporation's (CVPS), Vermont Energy Investment Corporation, and Vermonters for a Clean Environment.

Cost Recovery Notes:

GMP recovered all incremental costs identified in its business case that quantifiable benefits will be realized and applied to reduce costs.

Qualitative Benefit Notes:

The quantifiable benefits included in the NPV calculation are primarily based on operational savings. GMP notes that additional benefits are likely to accrue with full deployment of the AMI system, implementation of new rate designs, and the use of In-Home Displays (IHDs) and Home-Area Network (HAN).

Other Notes:

GMP filed a revision to its plan in August 2011 to add an opt-out program to its AMI plan. GMP also filed AMI plan updates annually, including Business Case revisions. Of note, GMP's FY 2017 revisions show total AMI costs of \$105 million while the 2011 order approved total expenditure of \$21 million.

Decision and Outcome Notes: Approved in July 2011.

DOMAIN 1	Capital & Financial
DOMAIN 2	Operational
DOMAIN 3	Customer & Other

analysis

Hawai	i Electric Light Company	HEI				Detailed
\$B	Class		Year	ben/cost/net	app./deny/sett/pend	
\$0.4						Meters
	Integrated		2018		\checkmark	
	See Hawaiian Electric	for details.				
	<i>Notable Resources:</i> -:					
	Review Notes:					
	DOMAIN 1	Capital & Financial				
	DOMAIN 2	Operational				
	DOMAIN 3	Customer & Other				
Utility	/ Holding Company					analysis

Utility / Holding Company

Indiar	napolis Power & Light	AES Corporation				Detailed
\$B	Class		Year	ben/cost/net	app./deny/sett/pend	MA AMI
\$1.4						Meters
Ψ	Integrated		2019	• • •	✓	105,134

Integrated

Indianapolis Power & Light (IPL) deployed 10,000 meters, a MDMS, communications system, and web portal as part of its SGIG project in 2010-2013. In May 2019, IPL included a full meter replacement project in its 2020 Transmission, Distribution and Storage System Improvements Charges (TDSIC) plan. IPL noted that its AMR failure rate would rise in 2019, and that the replacement of AMR with AMI mitigated the risk of failures while improving the distribution system.

Notable Resources: SGIG:

Review Notes:

Cost-Benefit Methodology Notes:

Discusses both a 3-year and 5-year deployment schedule starting in 2020, did not submit a formal CBA/business case; calculated net benefits of deployment in TDSIC but did not give a timeline. \$17.6 million net benefits in the accelerated plan. \$55.9M capital expenditures.

Technology Notes: Replace 350,000 residential/small commercial AMR with AMI.

Proceeding Notes: Bundled

Stakeholder Engagement Notes: Mentions asset management stakeholder discussion prior to docket

Cost Recovery Notes:

Recovered through an AMI Rider

Qualitative Benefit Notes:

Engineering and distribution system operational benefits, distribution outages benefits, avoidance of AMI-related meter failure costs and risks, reduced field trips for AMR meters and disconnect/reconnect purposes, customer care benefits, improved public and employee safety, reliability benefits

Other Notes:

Shows different costs in the TDSIC and rate case; estimated \$93.6M capX in testimony over three years but \$55.9M in TDSIC plan. Opt-out development required by final order.

DOMAIN 1	66%	Capital & Financial
DOMAIN 2	34%	Operational
DOMAIN 3	0%	Customer & Other

Utility / Holding Company

analysis

Indian	a Michigan Power	American Electric Power		Detailed
\$B	Class	Year	ben/cost/net	app./deny/sett/pend AMI
\$1.4				Meters
•	Integrated	2019	•	✓ 11,176

In 2009, Indiana Michigan Power Co. (I&M) launched a 10,000 meter pilot project. In May 2019, I&M included a provision for AMI deployment in its 2020 rate case. I&M noted that 35% of its AMR meters would reach the end of their design life by the proposed start of AMI deployment, and that AMI will provide visibility into its distribution grid and reliability.

Notable Resources:

Review Notes:

Cost-Benefit Methodology Notes: Three year deployment, 2020-2022, costs shown through 2022. Total cost of \$93.6M. End-life 15 years.

Technology Notes: AMR to AMI. AMI meters, communications network, customer information/engagement systems, MDMS.

Proceeding Notes: Rate Case

Stakeholder Engagement Notes: In IRP processes; not explicitly in the AMI case

Cost Recovery Notes: AMI Rider. Did not explicitly state recovery of AMR meters.

Qualitative Benefit Notes:

Improved reliability, public safety, mitigating tampering and theft, employee safety, meter accuracy, remote reconnection. Other section for customer experience improvements, and future VVO and grid sensor integration.



Other Notes:

Included an opt-out program and rider with application

DOMAIN 1	Capital & Financial
DOMAIN 2	Operational
DOMAIN 3	Customer & Other

Utility / Holding Company

analysis

Indiar	na Michigan Power Co	American Electric Power			Detailed
\$B	Class	Year	ben/cost/net	app./deny/sett/pend	AMI
\$0.3					Meters
\$0.0	Integrated	2019	•	√	

In Indiana Michigan Power Co. (I&M)'s 2020 rate case, I&M applied to deploy AMI across its Michigan service territory over a two-year period from 2019 through 2020. I&M cited AMI as a foundational technology to enable the incorporation of DERS at scale, and noted that the application was filed at a time of declining cost and enhanced functionality of AMI technology.

Notable Resources:

Review Notes:

Cost-Benefit Methodology Notes: Two-year deployment. Estimated capital cost of the AMI Project in Michigan is \$24.9 million.

Technology Notes:

AMR to AMI; I&M plans to systematically replace 17,000 AMR meters, 12% of their total meters in Michigan, as a pilot for full deployment in 2020.

Proceeding Notes: Rate Case

Cost Recovery Notes: AMI investment covered through rate case revenue requirement

Qualitative Benefit Notes:

Improved reliability, public safety, mitigate tampering and theft, improved meter accuracy, remote reconnection, environmental, impact. Separate section for customer experience benefits.

Other Notes:

Opt-out provisions were considered in Docket No. U-20137. I&M in Indiana also filed for AMI the same year.

DOMAIN 1	Capital & Financial
DOMAIN 2	Operational
DOMAIN 3	Customer & Other

Utility / Holding Company			analysis
Interstate Power and Light Alliant \$B Class	Year	ben/cost/net	Detailed app./deny/sett/pend AMI
\$1.6 Integrated	2017	• •	Meters ✓

Interstate Power and Light (IPL) began evaluating AMI in 2009, and incorporated deployment into its strategic planning in 2017. IPL's initial plan was to deploy AMI from 2018-2019, but the company decided to accelerate deployment to begin in 2017 due to meter replacement needs. IPL filed full AMI deployment plans with the commission in its 2017 opt-out tariff request, and requested cost recovery for the project in its 2019 rate case. IP&L cited AMI as an enabling technology; key to addressing customer preferences and grid modernization strategy. By March 2019, IPL had installed 470,000 residential and small commercial electric meters and approximately 30,000 commercial and industrial electric meters.

Notable Resources:

Review Notes:

Cost-Benefit Methodology Notes: 15-year analysis period. Includes both Capital and O&M for hard and soft benefits/costs

Technology Notes:

Prior to beginning deployment of AMI meters, IPL had 374,861 analog electric meters in service. From 2010 until its deployment of AMI, IPL purchased only digital meters. Prior to beginning deployment of AMI meters, IPL had 95,231 non-AMI digital electric meters inservice.

Proceeding Notes: Bundled

Cost Recovery Notes:

IPL is projecting that the AMI Project will cost \$160.2 million when completed. The projected cost includes \$4.7 million in contingency funding. The total cost of the AMI Project could be less than \$160.2 million if some of the forecasted costs or risks don't materialize.

Qualitative Benefit Notes:

IPL engaged an engineering and consulting firm for the CBA, which addressed both "hard" benefits and "soft" benefits. Hard benefits are ones that result in a measurable decrease in costs as a result of AMI implementation. Benefits that are intangible such as improved customer service or faster outage restoration are considered soft benefits.

Several qualitative benefits beyond those identified in the B&V analysis including; automatic outage notification; reduced vehicle emissions as a result of reductions in manual processes that required vehicle travel; deployment of the FlexNet system also positions IPL to take advantage of other Sensus products that are available.

Other Notes: Opt-out included.

DOMAIN 2	97%	Operational
DOMAIN 3	0%	Customer & Other

[

analysis

Kansa	as City Power & Light C	o Evergy				Detailed
\$B	Class		Year	ben/cost/net	app./den	//sett/pend AMI
\$0.8						Meters
<i>Q</i> 0.0	Integrated		2015	• •	√	236,744

KCP&L first deployed 14,000 meters as part of its SGIG demonstration project in June 2011. In 2014, KCP&L included AMI in its 2015 rate case, which proposed the inclusion of AMI costs in its base rates. No other AMI deployment dockets were cited. The company described AMI as a necessary infrastructure upgrade that enables demand-management programs. In KCP&L's Missouri-filed 2015 IRP, the parent company confirmed 100% deployment in KCP&L by 2016 as part of its demand-side resource plan.

Notable Resources: Expansion Article: https://e9radar.link/1g84 SGIG: https://e9radar.link/a57v

Review Notes:

Cost-Benefit Methodology Notes:

Pilot in 2010, completed in phases by county, reached 50% deployment in 2015, aspired to reach 100% by 2016, proposed in rate case; costs are scattered throughout rate papers, no benefits provided. Costs and benefits provided in 2015 dollars, from various rate papers in 2015 rate case Application. No business case provided.

Technology Notes:

AMR to AMI, distribution and outage management system, energy management system, MDMS, customer billing system. company notes that participation in Southwest Power Pool's Day 2 market tecessitated technology advancements

Proceeding Notes: Bundled

Stakeholder Engagement Notes:

Engaged stakeholders through a Navigant demand-side study, completed in the MO IRP case

Cost Recovery Notes: AMR amortization was a contentious issue, agreed to amortize over a ten-year period

Qualitative Benefit Notes:

Not well described; mostly describes AMI as enabling other technology. Outage management, meter reading reduction, integration of modern customer desires

Other Notes:

In 2010, KCP&L in Missouri deployed 14,000 AMI meters as part of its Smart Grid Pilot project. In Docket No. 19-GIME-012-GIE, the Kansas commission ruled that opt-out programs are not required from KCP&L and other utilities.

Decision and Outcome Notes: Approved

DOMAIN 1	0%	Capital & Financial
DOMAIN 2	100%	Operational
DOMAIN 3	0%	Customer & Other

analysis

Kansa	as City Power & Light Co	Evergy				Detailed
\$B	Class		Year	ben/cost/net	app./deny/s	ett/pend AMI
\$1.0						Meters
\$\$	Integrated		2015		√	284,417

Kansas City Power & Light Co. (KCP&L) was awarded a DOE grant (\$19M of the \$40M cost) to support its Smart Grid Demonstration Project in 2015. In April 2015, KCP&L and KCP&L Greater Missouri Operations Co. filed a joint IRP which included an AMI deployment plan. The IRP described AMI as an infrastructure improvement that enables other key technology and software. As of 2015, 50% of AMI was deployed through KCP&L Kansas and Missouri territories, and the companies cited plans to finish deployment by 2020. The IRP was approved in December 2015.

Notable Resources: Reference: https://e9radar.link/cffu

Review Notes:

Cost-Benefit Methodology Notes: Completed AMI Metro project 2014-2016, installed MDMS 2016, CIS in 2017, reached rural populations 2018-2020

Technology Notes:

AMI head end, MDMS, DMS, Distribution SCADA, DNA, Outage Management, and DERM, Distribution Control and Data Acquisition

Proceeding Notes: Bundled

Stakeholder Engagement Notes:

KCP&L hired Navigant Consulting to conduct a DSM Resource Potential Study, and they engaged a broad range of stakeholders to review and comment on study methodologies and findings

Qualitative Benefit Notes:

Not well described; mostly describes AMI as enabling other technology. Also notes that this is a necessary infrastructure upgrade

Other Notes:

One year prior to the AMI proposal, in June 2014, KCP&L approved DSM programs that mentioned meter capabilities but not installation (Docket No. EO-2014-0095)

Decision and Outcome Notes: Approved

DOMAIN 1	Capital & Financial
DOMAIN 2	Operational
DOMAIN 3	Customer & Other

Kansa	s Gas & Electric Co Eve	ergy				Detailed
\$B	Class		Year	ben/cost/net	app./deny/sett/per	
\$1.0						Meters
	Integrated		2014		✓	288,656
	See Westar Energ	y for details.				
	Review Notes:					
	DOMAIN 1	Capital & Financial				
	DOMAIN 2	Operational				
	DOMAIN 3	Customer & Other				

anal	ysis
------	------

Kentu	ICKY Utilities PPL					Detailed
\$B	Class	Year	ben/cost/net	app./deny	/sett/pe	end AMI
\$1.5						Meters
\$ 11 0	Integrated	2018		√	✓	2,509

As part of Kentucky Utilities (KU) and Louisville Gas & Electric (LG&E)'s joint 2014 DSM-EE program, each company deployed 5,000 AMS meters as a voluntary pilot program. Following the pilot, LG&E independently proposed AMS deployment as part of its November 2016 rate case. In April 2017, LG&E and KU signed a stipulation in the rate case which withdrew the AMS CPCN; established an AMS collaborative; and approved the joint DA project. Criticism of the AMS program questioned the benefit calculations, analysis periods and customer engagement projections. The stipulation was formally accepted in June 2017. In 2018, KU and LG&E jointly proposed full AMS deployment to replace 531,000 electric meters at a cost of \$146M. In August 2018, the commission denied the application, citing concerns about the existing meters obsolescence and the net benefits that might result in "wasteful duplication."

Notable Resources: Order: https://e9radar.link/86a04 Application: https://e9radar.link/a192f

Review Notes:

Cost-Benefit Methodology Notes:

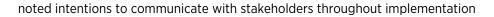
AMS Cost Benefit Summary 2018-2040 (which includes AMS deployment in KU's Virginia service territory); 20 year service life and a depreciable 15 year life. NPV 6.32% discount rate - combined data for LG&E and KU. The NPV benefit of deploying AMS compared to continuing to use the existing metering infrastructure is \$28.5 million through 2040, with net nominal benefits of \$483 million over the same period.

Technology Notes:

AMI, MDMS, Meter Operations Center, integration with the Companies' Meter Asset Management system

Proceeding Notes: AMI

Stakeholder Engagement Notes: Engaged intervenors from previous rate cases in collaborative discussions and repeatedly



Cost Recovery Notes:

Noted in application an intention to file for recovery in future rate case; stated that AMS would "have a relatively modest bill impact."

Qualitative Benefit Notes:

The AMS meters will have two-way communication capabilities typical of smart meters, which will communicate usage and other relevant data at regular intervals, but will also be able to receive information from the companies, such as software upgrades and requests to provide meter readings in real time.

Other Notes:

A large driver of savings from AMS is \$402.3 million (current/nominal dollars) for the recovery of non-technical losses. Non-technical losses are energy a utility produces but is not metered or billed and is not lost due to losses one would expect in any electrical system, e.g., line losses resulting from electrical resistance in transmission and distribution lines. Most non-technical losses result from theft of service, which is much easier to detect using smart meters, but they can also result from meter configuration errors or meter malfunctioning.

Decision and Outcome Notes:

In August 2018, the commission denied the application stating that they did not demonstrate the current meters are obsolete or that the benefits of the proposal outweigh the costs.

DOMAIN 1	Capital & Financial
DOMAIN 2	Operational
DOMAIN 3	Customer & Other

Utility / Holding Company

analysis

Long	Island Power Authority PSEG	5			Detailed
\$B	Class	Year	ben/cost/net	app./deny/sett/per	nd <u>AMI</u>
\$3.6					Meters
<i>Q</i> 0 .0	Other	2016	• • •	\checkmark	63,546

In 2010, Long Island Power Authority (LIPA) began installing a Smart Energy Corridor which was funded in part through a SGIG. The corridor project included smart meters, monitoring equipment, and DA. In 2014, LIPA proposed to deploy 25,000 AMI meters in its annual Utility 2.0 filing. In its 2017 Utility 2.0 Update, LIPA instituted a formal, long-term phased approach to AMI. CBAs were proposed in both the 2017 and 2018 cases. In its 2019 Update, LIPA proposed to replace 250,000 meters per year through 2022.

Notable Resources: Pilot: https://e9radar.link/y3r SGIG: https://e9radar.link/lojf

Review Notes:

Cost-Benefit Methodology Notes:

LIPA initiated several pilot project deployments and considered different deployment strategies before proposing a longer-term AMI deployment schedule in 2014, broken down into 5 initiatives. Installation between 2015-2018. In 2019, full-scale deployment in annual phases. of 25,000 meters. BCA conducted in 2018 used societal cost test, utility cost test, and rate impact measure test.

Technology Notes:

210,000 AMI with two-way 900 MHz synchronous frequency hopping mesh communication, technology, MDMS

Policy Notes: No AMI requirements or policies, but the REV strategy is supported by AMI deployment

Proceeding Notes: Bundled with long-term planning and rate case

Stakeholder Engagement Notes:

In the 2015 Utility 2.0 Update, LIPA notes that it held more than 25 informational meetings with DPS Staff on aspects of AMI. A financial model was submitted to staff in May 2015

Cost Recovery Notes:

commission recommended inclusion in the 2016 rate case. In 2019, noted developing rate pilots for TOU and EV rates

Qualitative Benefit Notes:

Platform for REV, operational efficiency, enhanced customer service. Theft detection, outage calls, fewer complaints, GIS accuracy, meter testing, vehicles, fuel and emissions, meter accuracy, capacity and energy, and many more.

Other Notes:

Following the phases and approvals of the AMI plans is difficult and scattered between cases

Decision and Outcome Notes:

The DPS commented at different stages of deployment, but due to the structure of LIPA, sent recommendations to the LIPA board to make final decisions. Final decisions were not posted in the docket, but AMI deployment proceeded.

DOMAIN 1	6%	Capital & Financial
DOMAIN 2	94%	Operational
DOMAIN 3	0%	Customer & Other

Utility / Holding Company

Enterg	gy Louisiana	Entergy					Detailed
\$B	Class		 Year	ben/cost/net	app./de	eny/sett/pend	AMI
\$3.7			2017			,	Meters
	Integrated		2016	• • •	✓	✓	11,684

Entergy Louisiana filed a petition for a full, three-year deployment of an AMS system and accompanying technology in November 2016. The application was approved in August 2017.

Review Notes:

Cost-Benefit Methodology Notes: Phased deployment from 2018-2022,15-year useful life, 3-year deployment, costs in 2016



Technology Notes:

981,000 electric meters and 98,000 gas communications meters, communications network, related supporting systems (MDMS, updated outage management system), new DMS

Proceeding Notes: AMI

Stakeholder Engagement Notes: stipulation agreement formed

Cost Recovery Notes:

Proposed two charges for gas and electric operations called "AMS Customer Charge," enacted three months after IT infrastructure was put in place, to be reevaluated annually until the completion of the project and creation of Final AMS Customer Charge

Qualitative Benefit Notes:

Outage management, billing accuracy, reduced call center volume, verification of information online, cost saving esp. for distributed generation customers, distribution system optimization and monitoring, system reliability, and future benefits such as asset failure identification, flexible billing and payment options,

Other Notes: Proposed an opt-out option in its cost recovery

Decision and Outcome Notes: Approved via uncontested stipulation agreement

DOMAIN 1	1%	Capital & Financial
DOMAIN 2	97%	Operational
DOMAIN 3	1%	Customer & Other

Utility / Holding Company

	ville Gas & Electric	: PPL					Detailed
\$B	Class			Year	ben/cost/net	app./deny/set	t/pend AMI Meters
\$1.1	Integrated			2018	• • •	√ √	4,493
See Kentucky Utilities for details.							
		9radar.link/a192f ar.link/86a04					
	Review Not						
	DOMAIN 1	0%	Capital & Financial				
	DOMAIN 2	84%	Operational				
	DOMAIN 3	16%	Customer & Other				

analysis

Massa	achusetts Electric	National Grid				Detailed
\$B	Class		Year	ben/cost/net	app./deny/sett,	/pendAMI
\$2.3						Meters
Ψ2.0	Restructured		2015	• • •	✓	15,467

In compliance with Section 85 of the Green Communities Act, Massachusetts Electric (dba National Grid) filed for a smart grid pilot program in December 2011 which contained smart meters. In August 2015, National Grid filed their Grid Modernization Plan (GMP), which included investments in AMI, SCADA, advanced distribution automation, and voltage management. In May 2018, the DPU issued an order denying the AMI portion of National Grid, Unitil, and Eversource's plans, though grid-facing improvements were approved. DPU cited concerns with unrealistic benefit predictions, but expressed openness to AMI with further study. Other stakeholders noted that Massachusetts EDCs already have automated meter reading devices, which eliminated meter-reading benefits (typically a large portion of AMI benefits), in addition to concerns about TVR benefits and billing capabilities.

Review Notes:

Cost-Benefit Methodology Notes:

15-year CBA analysis, 10-year GMP and costs w/ a 5-year short term implementation plan (STIP) and 5 years of investments. NG proposed four scenarios for consideration, with costs ranging from \$74-369M: AMI-focused plan, grid-focused scenario w/ 30% AMI deployment or 70% opt-in AMI, or opt-in AMI with expanded pilot. Full excel sheets of CBA for each scenario are available; uses MA-specific template w/out description of tests used. Includes bundled benefits including EV integration and VVR. Costs redacted. Balanced plan shows benefit-cost ratio of 0.90; AMI-focused plan 1.02

Technology Notes:

National Grid had 1.3M electric meters in service in MA, of which 1M were AMR meters. Only a portion of meters were interval, time of use and demand meters. Plan included communications, distribution control systems, feeder monitors, and other associated infrastructure (e.g. load control switches, smart thermostats, etc.)

Policy Notes:

D.P.U. 12-76-C requires the electric distribution companies to submit a business case in support of the short term implementation plan (STIP) portion of their GMPs. Template provided.

Proceeding Notes: Bundled

Stakeholder Engagement Notes:

National Grid participated in the Department's working group before application and engaged in an extensive stakeholder engagement process. DPU's May 2018 order called for additional stakeholder meetings.

Cost Recovery Notes:

Included revenue-neutral changes to rate design: TVR proposal (w/ billing system upgrades) and a four-tiered customer charges. DPU later approved a short-term targeted recovery mechanism, the Grid Modernization Factor, for pre-authorized (non-AMI) investments.

Qualitative Benefit Notes: AMI-specific: Improved meter accuracy, detection of theft, easier on/off service, inactive use mitigation, avoided capital (value of the current meter replacement), incremental CVR/VVO savings, improved ISO settlement process, and incremental outage management savings.

Decision and Outcome Notes:

DPU rejected the customer-facing (AMI) portions of the companies' investments but approved the grid-facing portions (voltage reduction, distribution automation; \$82M for National Grid). The order notes that all three utilities have already deployed similar meters, and that issues including access to customer data, billing limitations (esp. for TVR), weak business cases, and uncertainty of customer participation drove their decision.

DOMAIN 1	45%	Capital & Financial
DOMAIN 2	52%	Operational
DOMAIN 3	3%	Customer & Other

Utility / Holding Company

analysis

Maui I	Electric HEI						Detailed		
\$B	Class		Year	ben/cost/net	app./deny/	'sett/pend	AMI		
\$0.4							Meters		
	Integrated		2018		\checkmark		30		
	See Hawaiian Elect	tric for details.							
Notable Resources: General link; replace/remove: https://e9radar.link/hfj Phase I Approval: https://e9radar.link/61m									
	Review Notes:								
	DOMAIN 1	Capital & Financial							
	DOMAIN 2	Operational							
	DOMAIN 3	Customer & Other							
Utility	y / Holding Company	ý					analysis		
Metro	politan Edison Co First	Energy					Detailed		
\$B	Class		Year	ben/cost/net	app./deny/	'sett/pend			
\$0.8							Meters		
	Restructured		2014	•	\checkmark	✓ 3	326,410		
	Co., and Pennsylva	FirstEnergy compar Inia Power compan	Power]) filed t	heir smart r	meter				

Co., and Pennsylvania Power company [Penn Power]) filed their smart meter implementation plan (SMIP) jointly in August 2009. This plan created described company actions for the commission-approved 30-month grace period. During the grace period in 2010, FirstEnergy deployed limited AMI, DA, VVO, and direct load control devices in the MetEd territory through a SGIG. In January 2013, the FirstEnergy companies proposed a smart meter deployment plan, which included an assessment period which studied an initial deployment in the Penn Power service territory and full deployment over three years. The plan also added plans to deploy AMI in West Penn Power territory, which was recently acquired by FirstEnergy. The plan was approved in March 2014, but was quickly followed by a petition from the FirstEnergy companies to accelerate the deployment timeline by one year. The commission accepted the accelerated plan in June 2014. Debate around cost recovery and annual tariff adjustments continued in several dockets after the approval of the deployment plan.

Notable Resources: SGIG: https://e9radar.link/pmw3

Review Notes:

Cost-Benefit Methodology Notes:

20 year life cycle costs, total cost of \$1.3B, potential savings over life cycle of \$417M (primarily in meter reading and meter service categories). Costs shifted during accelerated plan proposal but did not increase overall. Deployment in 3 phases: a post-grace period (fulfillment of new service applications and early adopters), solution validation stage (2013-2017 construct network infrastructure, 60,000 meters, evaluated in Penn Power's territory, lessons observed), and full deployment stage (2017-2019 to install 98.5%; remaining meters through 2022).

Technology Notes: 2.1M meters. Buildout of LAN, utilization of HAN and WAN.

Policy Notes: Mandated by legislative (Act 129) and commission directives.

Proceeding Notes: AMI

Stakeholder Engagement Notes:

SMIP team held stakeholder meetings, held an additional meeting to consider the internal and external education and communications plan. Also participated in the web portal working group. PUC and companies organized public hearings and created a stipulation agreement to solve cost recovery issues

Cost Recovery Notes:

Each company implemented its over smart meter technologies charge rider, SMT-C, in separate dockets, approved June-August 2010. Agreed to use a reconcilable adjustment clause, not rolled into base rates. Companies neglected to show cost savings in August 2015 tariff filings, which resulted in suspension of tariffs and renewed debate about cost calculations and methodology. A stipulation solved the debate.

Qualitative Benefit Notes:

Discusses cost savings but not explicit benefits. Cites a review prepared by the Smart Grid Consumer Collaborative which includes studied benefits

Decision and Outcome Notes:

The deployment plan was first approved in March 2014; accelerated plan was approved in August 2014. Cost recovery was a recurring issue, settled in stipulation in April 2015.

DOMAIN 1	Capital & Financial
DOMAIN 2	Operational
DOMAIN 3	Customer & Other

Utility / Holding Company

Minnesota Power Inc Allete

analysis

Detailed



\$0.7

Integrated

2010 ✓ 67,631

Minnesota Power began to evaluate AMI technology in 2007. In 2010-2014, the company expanded upon a 2008 pilot by deploying AMI endpoints and infrastructure. A \$1.5M SGIG helped fund \$1M of the \$5.4M project. Following the 2010 expansion, Minnesota Power provided information on the gradual deployment of AMI in commission-mandated smart grid reports and rate cases. An outage management system was integrated into the AMI system in 2011, and communications infrastructure was fully functional by 2019. A MDMS system was also installed in 2019. Purchase and deployment of AMI was estimated to continue through 2023, and the project was largely funded through Minnesota Power's depreciation budgets. In December 2019, Minnesota Power requested a reconnection pilot program in order to waive reconnection fees for certain residential customers with AMI meters. At the time, 60% of Minnesota Power's residential customers had AMI technology.

Notable Resources: SGIG: https://e9radar.link/gf3j Presentation: https://e9radar.link/erky

Review Notes:

Cost-Benefit Methodology Notes: Gradual replacement of AMI through depreciation of old meters, incorporated through rate cases.

Technology Notes: AMR to AMI, MDMS, OMS, and communications systems in phases

Proceeding Notes: Rate Case

Cost Recovery Notes: Recovered through capital addition/depreciation riders

Qualitative Benefit Notes:

A foundational technology for further smart grid initiatives and customer experience; accurate meter reading; customer portal support; detection of overheating

Other Notes:

Cited incremental savings in dual fuel reduction, load research, reduction of required annual capital, and O&M savings

Decision and Outcome Notes: Incrementally approved via rate cases and SGIG

DOMAIN 1	Capital & Financial
DOMAIN 2	Operational
DOMAIN 3	Customer & Other

Utility / Holding Company

analysis

Detailed

Entergy Mississippi Er	ntergy
------------------------	--------

\$B	Class		Year	ben/cost/net	app./deny/sett/pend	AMI

\$1.3

Integrated

2016 • • • ✓ ✓ 68

Meters

In November 2016, Entergy Mississippi proposed system-wide AMI deployment. In May 2017, the commission approved Entergy's application. The commission's order accepted and adopted a May 2017 Joint stipulation between the company and commission Staff, holding the company responsible for updating its Formula Rate Plan through September 2019.

Review Notes:

Cost-Benefit Methodology Notes:

Costs and benefits reported in nominal and net present value over a 15 year period. Benefits are divided into operational benefits and other benefits, and then other benefits to customers (i.e. increased billing accuracy) are not included in the BCA. Notably, the more-detailed version of the BCA is listed as confidential, but a summary table provides important information.

Technology Notes:

Entergy Mississippi requested a CPCN to deploy AMI, a communications network, MDMS, an Outage Management System, and a Distribution Management System.

Proceeding Notes: AMI

Stakeholder Engagement Notes: PUC Staff and Entergy entered into a stipulation in this proceeding.

Cost Recovery Notes: Entergy requested a CPCN to be incorporated into rates in a future rate case.

Qualitative Benefit Notes:

Entergy outlined many non-quantified benefits, including:

improved outage management benefits; billing accuracy; a potential decrease in calls to the call center; safer field operations; cost savings for customers who install self-generation equipment; and the options for additional distribution system optimization and monitoring.

Other Notes: Entergy proposed an opt-out option for residential customers only.

Decision and Outcome Notes:

The commission issued an order approving the AMI deployment. The "key" benefit that the order mentions is the ability to accurately identify outage locations. Adopted stipulation.

DOMAIN 1	0%	Capital & Financial
DOMAIN 2	100%	Operational
DOMAIN 3	0%	Customer & Other

Utility / Holding Company

analysis

Detailed

\$B	Class	Year	ben/cost/net	app./deny/sett/pend	AMI

\$0.9

Integrated

2016 • • ✓ ✓ 20

In 2009, Mississippi Power submitted its initial request to deploy AMI across its territory - approximately 189,000 meters. No commission action was taken in this case for several years. In April 2016, Mississippi Power filed a supplemental petition to replace its AMR with AMI. The updated analysis revealed \$3.6B in net savings over a seventeen-year period. In May 2018, the commission issued an order approving the supplemental petition as modified by a stipulation.

Review Notes:

Cost-Benefit Methodology Notes:

2-year capital investments during deployment period. Quantitative benefits were listed in annual savings, but not all of them included quantitative savings (including Meter Reading Savings). Estimated 15-year life.

Technology Notes: AMR to AMI, replacement of semi-manual outage notification system.

Proceeding Notes: AMI

Qualitative Benefit Notes:

Mississippi Power states that the AMI technology platform that would reduce Mississippi Power's meter-reading costs, improve customer satisfaction, enhance energy efficiency and demand-side capabilities, and provide safety benefits to employees.

Decision and Outcome Notes:

The commission approved the stipulation that was issued by Mississippi Power and Staff. This stipulation included annual revenue requirements from 2018-2022 with net O&M expenses.

DOMAIN 1	40%	Capital & Financial
DOMAIN 2	12,501%	Operational
DOMAIN 3	374%	Customer & Other

Utility / Holding Company

analysis

Meters

KCP&	L Greater Missouri Operatio	ons Co.	Evergy				De	etailed
\$B	Class			Year	ben/cost/net	app./deny/s	sett/pend	AMI
\$0.8								Meters
	Integrated			2015		\checkmark	193	,027
	See Kansas City Powe	er & Ligl	ht Co. for	r details.				
	Notable Resources:							
	-:							
	Review Notes:							
	DOMAIN 1	Capital	& Financial					
	DOMAIN 2	Operatio						
	DOMAIN 3	Custom	er & Other					

analysis

Narra	gansett Electric	National Grid			Detailed
\$B	Class		Year	ben/cost/net	app./deny/sett/pendAMI
\$1.0					Meters
••••	Restructured		2017	• •	√ 257

In November 2017, Narragansett Electric (National Grid) proposed a Power Sector Transformation Plan (PSTP) and an associated rate case which outlined several gridrelated investment plans. The PSTP included AMF deployment. In June 2018, parties submitted a settlement agreement in the PSTP proceeding. The AMI portion of the PSTP settlement agreement included a requirement for National Grid to file a revised business case, including a cost benefit analysis, data governance plan, and a detailed customer engagement plan. The settlement also requires the cost benefit analysis to incorporate the cost/benefit framework filed in May 2017 in the electric distribution system investigation docket. The commission approved the settlement in June 2018, which acknowledged that AMI is a foundational part of grid modernization, though it didn't explicitly authorize deployment. In compliance with the settlement, starting in 2018, National Grid engaged in several stakeholder processes to develop a new AMI business case and implementation plan. In National Grid's 2018/2019 Annual Report, the company committed to filing an updated request for AMF approval and business case in 2020.

Notable Resources: AMF presentation: 2018/2019 Annual Report:

Review Notes:

Cost-Benefit Methodology Notes:

Initial CBA proposed four scenarios, with varying opt-in participation and savings results. 20-year NPV. Opt-out with high savings resulted in highest B/C ratio of 1.27; deployment with New York service territories resulted in >1 B/C ratios. Used the societal cost test. The settlement agreement in the PSTP proceeding included many requirements for a revised business case for AMI.

Technology Notes: AMR to AMI gas and electric meters, communications equipment, MDMS

Policy Notes:

The AMF framework approved in the Power Sector Transformation Plan proceeding is meant to underpin future AMF proposals. There is also a cost benefit analysis framework that the commission adopted in November 2017.

Proceeding Notes: Bundled

Stakeholder Engagement Notes: Settlement process emphasized the creation of a stakeholder engagement process

Cost Recovery Notes: Considered separately in a rate case; will be re-considered when AMI is re-proposed

Qualitative Benefit Notes:

Enhanced energy management capability; enablement of third-party programs and offerings; customer service enhancements; and savings on electric vehicle charging costs; grid benefits, including volt-var optimization; avoided O&M costs; storm outage management; and revenue benefits. National Grid also noted broader benefits including:



societal benefits; enabling distributed energy; enabling future coordination; and enabling innovative rate design options.

Decision and Outcome Notes:

The commission did not deny the company's request for AMI outright, but instead requested additional information and stakeholder engagement. The commission expressed support for the grid projects overall.

DOMAIN 1	0%	Capital & Financial
DOMAIN 2	42%	Operational
DOMAIN 3	58%	Customer & Other

Utility / Holding Company

Nevad	a Power MidAmerican				Detailed
\$B	Class	Year	ben/cost/net	app./deny,	/sett/pend AMI
\$2.1					Meters
Ψ=	Integrated	2010	• •	√	918,964

In 2006, the Nevada commission directed Nevada Power to study costs and benefits of the Southern California Edison residential smart metering programs in order to implement smart meters into its service territory. The commission also expressed support for NVE's SGIG application in 2009, which included provisions for both Nevada Power company and Sierra Pacific Power company (sister companies of NVE). In March 2010, NVE filed its Triennial IRP for 2010-2029. Within the IRP, the Advanced Service Delivery initiative included AMI rollout, initially estimated to cost \$301M for both companies. Nevada Power's cost was offset to \$95.4M due to its \$110.3M share of the \$138M SGIG grant given to NVE.

Notable Resources: PUC Website: https://e9radar.link/0j3t Application Summary: https://e9radar.link/68e

Review Notes:

Cost-Benefit Methodology Notes:

20-year projected lifecycle, 2-year deployment (2010-2012), 35-year life also modeled. NVE created three scenarios for its DSM: base, low and high portfolios. Proposed four phases, which note validation of the ASD business case along the way. Business case included only operational savings. Benefits for Nevada Power were estimated at \$286M in a 20-year timeframe. Notably, 61% of cost-savings were estimated to come from workforce reductions (meter reading, billing, etc.).

Technology Notes:

1.5M electric and gas meters (1.3M for electric meters), a Home-Area Network, AMI deployment, MDMS, an Energy Management System, DRMS which allows messaging to in-home displays and programmable controllable thermostats via the new AMI system.

Proceeding Notes: Bundled

Stakeholder Engagement Notes:

NVE established DSM Collaborative, which provided insight to the 2010 Triennial Demand Side Plan. NVE also notes an extensive, two-year process of planning/integration for its DSM plan, includes stakeholder engagement map for DSM.

Qualitative Benefit Notes:

Broken into economic (operational, demand response, EMS), environmental, reliability and power quality, energy security, and societal benefits. Contains estimated 2010 baselines and metrics for measurement. commission Staff notes that AMI benefits often grouped broadly into customer, operational, and price responsive demand benefits.

Other Notes:

Nevada Energy (NVE) developed the first smart meter-specific cyber security plan that was accepted and approved by the DOE through a technical review panel. NVE's triennial IRP set smart meters as the utility's standard metering option for all classes of customers.

Decision and Outcome Notes: Approved in July 2010

DOMAIN 1	50%	Capital & Financial
DOMAIN 2	50%	Operational
DOMAIN 3	0%	Customer & Other

Utility / Holding Company

New York State Electric & Gas Iberdrola Detailed \$B Class Year ben/cost/net app./deny/sett/pend AMI \$1.2 Restructured 2019 ● ● ● ✓

In December 2016, New York State Electric & Gas Corporation (NYSEG) and Rochester Gas and Electric Corporation (RG&E) jointly proposed an AMI deployment plan, petitioning for 1.8M meters deployed over four years (2018-2021), including meter deployment in a REV demonstration project. In March 2017, the commission put a temporary hold on case action in order to address severe weather impacts in the state. In May 2019, the companies opened a joint 2020 rate case that included recovery of its electric and gas AMI investment in addition to an updated business case. The commission determined that the 2016 AMI docket was duplicative, and closed the case in order to consider the updated rate case proposal. For all four businesses (gas and electric for NYSEG and RG&E), the companies estimated a cost of \$549.2M and benefits of \$829.9M.

Review Notes:

Cost-Benefit Methodology Notes:

4-year deployment, calculated 20-year NPV in 2019 \$, expected 20-year life. BCA societal test used as primary reference, though SCT was used in settleent. Costs and benefits analyzed from different AMI programs: Time-varying pricing, behavioral conservation, AMI-outage management system integration, and CVR/VVO. Incorporated pre-deployment costs from 2017-2018 by adjusting for 2019 inflation.

Technology Notes:

Head-end system for data collection, MDMS, telecommunications network, enterprise analytics platform, upgrade of SAP CCS to Customer Relationship Management & Billing

Policy Notes: No NY-specific AMI requirements, but REV encourages AMI

Proceeding Notes:



Stakeholder Engagement Notes:

Consisted of seven activities: Initial DSIP workshop, outreach to solar developers, outreach to Energy Smart Community team, outreach to public officials, outreach to large customers, participation in Supplemental DSIP Stakeholder Engagement Process, and less formal stakeholder engagements.

Cost Recovery Notes:

Dynamic rate options to be evaluated in Energy Smart Community project, including TOU, CPP, TOU-CPP, Day-type variable pricing, and real-time pricing

Qualitative Benefit Notes:

Less theft of service, meter inaccuracy, write-offs and consumption on inactive meters. Also details objectives and how AMI enables them, including creation of customer value, animating markets, enhanced fuel diversity, reduced emissions, and system reliability and efficiency,

Other Notes:

The Companies note that 12,000 meters will be included in the Energy Smart Community Project, which will serve as a REV Demonstration project

Decision and Outcome Notes:

The AMI proposal docket was closed in June 2019 because the AMI proposal was superseded by companies' AMI proposal in pending 2020 rate cases

DOMAIN 1	0%	Capital & Financial
DOMAIN 2	82%	Operational
DOMAIN 3	18%	Customer & Other

Utility / Holding Company

analysis

Niaga	ra Mohawk Power	National Grid			Detailed
\$B	Class		Year	ben/cost/net	app./deny/sett/pend AMI
\$2.2					Meters
÷ =• =	Restructured		2019	• •	✓ 3,337

Niagara Mohawk (dba National Grid) first described plans to deploy AMI in its 2016 Distribution Implementation System Platform plan. In 2017, National Grid deployed limited AMI as part of a REV demonstration project, and in its 2017 rate case, National Grid filed an updated AMI business case with a proposal for full deployment of 1.7M meters. After a lengthy stipulation process, National Grid agreed with staff that its AMI plan was not ready for consideration and agreed to resubmit its business plan. The commission approved this notion in March 2018 and required more stakeholder engagement. In September 2019, National Grid filed a supplemental filing which updated its AMI cost and benefit projections, lowering cost and adding new benefit categories.

Review Notes:

Cost-Benefit Methodology Notes:

Installation of 1.7M electric and 640K gas ERTs. 5.5-year deployment, starting in 2021, business case follows commission BCA framework; uses societal, utility cost, and rate impact measure tests. The four savings scenarios revealed benefits ranging from \$584M to \$984M. Joint proposal (rejected) moved start year back 2 years to align with AMR



replacement schedule, and shortened implementation time from 5 to 4years.

Technology Notes:

AMR to AMI gas and electric meters, telecommunications, back-office IT, and products and services to empower customers to conserve energy.

Policy Notes: No NY-specific AMI requirements, but REV encourages AMI

Proceeding Notes: Rate Case

Stakeholder Engagement Notes:

The Joint Proposal directed an AMI collaborative process (4 months, 17 stakeholder groups, 8 meetings). Proposed to conduct stakeholder meetings for a customer engagement plan.

Cost Recovery Notes:

Requested to pilot the TVP rate approach, and incorporate an opt-out TVP tariff in its next rate case, along with rate increases annually

Qualitative Benefit Notes:

Customer benefits include: Enhanced customer energy management and reduced consumption, third-party programs and offerings, innovative rate design options, enablement of smart home devices, outage management, customer service enhancements. Utility benefits include: grid planning and load management, remote connect/disconnect, reduced meter investigations, outage reporting, VVO and CVR, theft detections. Societal benefits include emissions reduction.

Other Notes:

The September 2019 supplemental filing contains information on potential crossjurisdiction AMI deployment in National Grid's Rhode Island and Massachusetts territories

Decision and Outcome Notes:

Removed from rate case pending adjustments: Staff requested a customer engagement plan, revision of costs (staff estimated that costs exceed benefits), creation of a stakeholder collaborative

DOMAIN 1	15%	Capital & Financial
DOMAIN 2	60%	Operational
DOMAIN 3	25%	Customer & Other

Utility / Holding Company

Northern States Power Xcel Detailed \$B Class Year ben/cost/net app./deny/sett/pend AMI \$3.3 Integrated 2019 ● ✓

In May 2018, the Minnesota commission approved Northern States Power Co. (Xcel)'s 2017 Distribution Grid Modernization report, which contained a TOU pilot program with 17,500 AMI meters. In November 2018, Xcel filed its first Integrated Distribution Plan. The plan foreshadowed upcoming distribution system investments, including full AMI

deployment and FAN for \$450-\$600M as part of its Advanced Grid Intelligence and Security (AGIS) initiative. In November 2019, Xcel filed an updated Integrated Distribution Plan (IDP). The AGIS initiative was described to build upon the current ADMS implementation project through the deployment of 1.6M meters. Xcel stated that the AGIS initiative supported IDP directives outlined by the commission in July 2019. On the same day of its IDP submission, Xcel filed its 2020 rate case, which included cost recovery for AMI through 2022.

Notable Resources:

Review Notes:

-:

Cost-Benefit Methodology Notes:

Meter roll-out 2021-2024. CBA shown through 2035, includes NPV 2019 and discounted . Benefit/cost ratio of 0.83. Also shows AMI costs in rate case period, over 5 years and over 10 years to 2029. Evaluated baseline, high, and low benefit scenarios. Divided out costs/benefits by each investment category, including AMI.

Technology Notes:

AMR to AMI replacement, 1.6M meters, installation of ADMS (in service 2020) before meter deployment, followed by FAN, DA, and VVO

Policy Notes:

IDP planning objectives include opportunities for adoption of new distributed technologies and TOU-related goals. Xcel states that AMI enables IDP goals and achieving Staff's vision of a modern grid.

Proceeding Notes: Bundled

Stakeholder Engagement Notes:

Cites stakeholder and commission engagement through other proceedings, esp. through the Staff Report on Grid Modernization

Cost Recovery Notes: AGIS rider, only accounting for costs within the rate case timeframe

Qualitative Benefit Notes:

Improved customer choice and experience, enhanced distributed energy resource integration, environmental benefits of energy efficiency, improved safety of customers and employees, improved power quality.

Other Notes: Opt-out and AMI billing changes to be filed in 2020

Decision and Outcome Notes: Pending

DOMAIN 189%Capital & FinancialDOMAIN 211%OperationalDOMAIN 30%Customer & Other

Utility / Holding Company

Ohio Edison \$B Class	First Energy	Yea	ar ben/co	ost/net	app./deny/sett/pend	Detailed
***						Meters

\$1.4 Restructured

2016 • • •

12

In August 2014, Ohio Edison company, The Cleveland Electric Illuminating company and The Toledo Edison company (collectively, FirstEnergy) filed their fourth Electric Security Plan entitled "Powering Ohio's Progress," which contained a commitment to file a grid modernization plan in 2016. In February 2016, FirstEnergy proposed a full deployment of AMI for its Ohio entities as a foundational part of a grid modernization proposal. While the initial application only included net present value for the full grid modernization program, the stipulation, which also resolved concerns with a parallel distribution modernization plan, provided more detailed info on costs and benefits. The stipulation was approved in July 2019.

Review Notes:

Cost-Benefit Methodology Notes:

The costs presented in the CBA were in nominal dollars, as presented in the stipulation. Net benefits were calculated as \$1,098M with a benefit-to-cost ratio of 2.6; NPV was also included as \$234M and 1.4 respectively. AMI costs and benefits clearly delineated between other programs within the stipulation, but was fully bundled within the initial application.

Technology Notes: Manual meters to AMI

Policy Notes:

The commission's PowerForward Roadmap was referenced many times in the stipulation and order as a foundational policy.

Proceeding Notes: Bundled

Stakeholder Engagement Notes:

This proposal was approved via a stakeholder stipulation and the PUC run stakeholder process PowerForward. The stipulation notes that, when appropriate, the Companies should utilize competitive procurement methods to acquire Grid Mod I assets.

Cost Recovery Notes:

First Energy is enabled to recover up to \$516 million in capital costs through a AMI/Modern Grid Rider (Rider AMI).

Qualitative Benefit Notes:

First Energy outlined qualitative benefits "such as the value of shorter outages, the value of time sensitive rates, and reductions in carbon emissions". First Energy also stressed that AMI was foundational to all of the other grid modernization programs.

Decision and Outcome Notes:

In July 2019 (9 months after the filing of the stipulation and three and a half years after the initial application), the commission approved the stipulation, which included an 100% AMI deployment.

DOMAIN 10%Capital & FinancialDOMAIN 2100%Operational

DOMAIN 3 0% Customer & Other

Utility / Holding Company

analysis

Oklah	noma Gas & Electric	OGE					Detailed
\$B	Class		Year	ben/cost/net	app./de	eny/sett/p	end <u>AMI</u>
\$1.9							Meters
<i><i>↓</i>117</i>	Integrated		2010	•	✓	√	793,937

Oklahoma Gas & Electric Co. (OG&E) began investigating smart grid technologies in 2007. Following a demonstration project, OG&E requested approval of an expanded smart grid program in Norman, OK in a 2008 rate case. In 2009, OG&E received a \$130M SGIG to develop an integrated smart grid in Oklahoma and Arkansas, which included the installation 800,000 smart meters. In 2010, "to fully take advantage of the DOE funding," OG&E requested commission approval for full deployment of smart grid technology, including AMI, and cost recovery over three years. AMI was cited as a foundational technology to implement DR and other smart grid technologies in later phases. Project costs were estimated at \$360M. OG&E requested additional cost recovery in 2013.

Notable Resources: SGIG: https://e9radar.link/7xz6 Article: https://e9radar.link/z9fn

Review Notes:

Cost-Benefit Methodology Notes:

2010-2012 deployment. Benefits stated over 15 years. Costs presented in rate case/cost recovery terms. Phase I included the Normal project, Phase II covered smart meter deployment, Phase III included demand automation

Technology Notes:

800,000 meters, communications network, distribution management, circuit upgrades, testing and enablement of DR.

Proceeding Notes: Bundled

Stakeholder Engagement Notes: Settlement process modified cost recovery

Cost Recovery Notes:

In addition to SGIG, requested two regular assets; O&M (\$5.6) and stranded assets (\$32.3M). Later added a web portal regulatory asset.

Qualitative Benefit Notes:

Categories included operational (meter reading, field services, outages, storm response, improved accuracy, reduced trips, reduced theft), efficiency (meter reading, reduced service calls, reduced demand)

Other Notes:

Comprehensive case documents are not readily available through the Oklahoma commission

Decision and Outcome Notes:

Approved in June 2010 through a settlement agreement, which included customer education requirements

DOMAIN 1	0%	Capital & Financial
DOMAIN 2	100%	Operational
DOMAIN 3	0%	Customer & Other

Utility / Holding Company

analysis

Oran	ge & Rockland Utilities	ConEd					Detailed
\$B	Class		Year	ben/cost/net	app./de	eny/sett/pen	d AMI
\$0.5							Meters
+	Restructured		2016	• • •	✓	√	44,202

In November 2014, O&R filed a rate case which included Phase One of O&R's AMI program and associated recovery of \$23.7M. Phase One included a 5-year installation of 116,000 electric and 91,000 gas AMI meters. O&R noted that Phase Two would deploy AMI to the remainder of its territory. The approval of this case in October 2015 included the provision to create an AMI Business Plan and BCA, and noted that the outcome of O&R's Distributed System Implementation Plan (DSIP), which included the company's AMI plans, may impact commission approval for full deployment. The AMI Business Plan, filed in June 2016 in both the rate case and DSIP, added MDMSS and modified the implementation timeline from 5 to 4 years. In July 2017, O&R filed a revised BCA which reported net benefits of \$15.6M. In November 2017, the commission approved the updated AMI proposal.

Notable Resources: Press release: https://e9radar.link/Ogjq Company website: https://e9radar.link/lpfm

Review Notes:

Cost-Benefit Methodology Notes:

Phase One deployed 116,000 electric and 91,000 gas meters; Phase Two deployed 113,000 electric and 45,000 gas meters. Benefits calculated over 20 years, presented in 2016 NPV.

Technology Notes:

AMI meters, communication meters, head-end system, MDMS, meter asset management system, NWA.

Policy Notes: No NY-specific AMI requirements, but REV encourages AMI

Proceeding Notes: AMI

Stakeholder Engagement Notes: Created settlement for the rate case (Phase One), engaged in workshops

Cost Recovery Notes: Incorporation into base rates

Qualitative Benefit Notes:

Goals/benefits included operational efficiency and performance (meter reading, call center, accuracy, etc.), enhanced customer service (convenience, speed, quality, outage detection), enabled customer engagement (digital customer experience portal), laying a foundation for REV, and reduced GHG

Other Notes: Included an opt-out tariff

Decision and Outcome Notes: Approved in two phases; full deployment approved in standalone AMI case.

DOMAIN 1	13%	Capital & Financial
DOMAIN 2	78%	Operational
DOMAIN 3	9%	Customer & Other

Utility / Holding Company

analysis

Pacifi	i Corp Berksh	nire Hathaway				Deta	ailed
\$B	Class		Year	ben/cost/net	app./deny/	′sett/pend	AMI
\$1.3						M	eters
+-	Integrated		2016		√	47	

Pacific Power (PacifiCorp) began developing an AMI business case in 2014. In the PUC's order approving PacifiCorp's 2015 annual smart grid report, the commission requested that the company continue to provide updates on AMI project development. In August 2016, PacifiCorp filed a confidential business case analysis for AMI deployment in its annual smart meter report. The report provided an AMI deployment strategy, cost saving categories, functionalities, and other details. In December 2016, the commission approved the smart grid report and required PacifiCorp to provide an "Oregon AMI Roadmap" with costs, cost savings, reconnection times, analysis of data, and other provisions. PacifiCorp included these items in the 2017 annual smart grid report, and this report was accepted in February 2018.

Review Notes:

Cost-Benefit Methodology Notes:

3-year project began with IT installation and integration, training, meter installation. 2016 -2019. No quantitative costs or benefit values were provided, but qualitative benefits were described.

Technology Notes: 590,000 AMI meters, MDMS, head-end systems, FAN, WAN, HAN, customer usage website

Proceeding Notes: Bundled

Stakeholder Engagement Notes: Held a public meeting with commission staff to address the 2016 report

Qualitative Benefit Notes:

Reduced operations and maintenance costs, a platform for future smart grid applications, increased worker safety, reduced emissions, improved bill accuracy and response time for connections, outage and restoration notifications, fewer meter visits, aid in future rate design, and increased data for efficient management of the network.

Decision and Outcome Notes:

The PUC accepted the report in 2016 with requests for more information; the 2017 update was deemed satisfactory.

DOMAIN 1	Capital & Financial
DOMAIN 2	Operational
DOMAIN 3	Customer & Other

Utility / Holding Company

analysis

analysis

Penns	sylvania Electric Co Firs	t Energy					Detailed
\$B	Class		Year	ben/cost/net	app./de	ny/sett/p	end AMI
\$0.9							Meters
••••	Restructured		2014		✓	✓	513,043
	See Metropolitan E	dison Co. for deta	ails.				
	Review Notes:						
	DOMAIN 1	Capital & Financia	al				
	DOMAIN 2	Operational					
	DOMAIN 3	Customer & Othe	r				

Utility / Holding Company

PPL Electric Utilities PPL				Deta	ailed
\$B Class	Year	ben/cost/net	app./deny,	/sett/pend	AMI
\$1.9				M	eters
Restructured	2014	•	√	?	

In response to the commission's order to develop a smart meter technology plan, in August 2009 PPL Electric Utilities filed a Smart Meter Technology Plan which included pilot programs and attested that its current system was compliant with commission standards. After several months of consideration, the commission denied the request for exemption and ordered PPL to file a full Smart Meter Plan by December 2012. PPL delayed the application of their updated Smart Meter Plan until June 2014, at which time it proposed to implement a new mesh network, AMI meters, MDMSS, and a variety of other technologies. In September 2015, the commission approved PPL's application with a few modifications, including the provision that PPL track and quantify system benefits.

Review Notes:

Cost-Benefit Methodology Notes:

Project life of 6 years starting in 2015, meter deployment from 2017-2021. Beginning with 'solution validation phase' in 2016-2017 to deploy 50,000 meters and evaluate. Full operation in 2022.

Technology Notes:

AMR to 1.2M AMI meters. Replace its power line carrier technology with a radio frequency mesh metering system, which requires replacement of meters, IT, and head-end systems. Also included MDMS, customer portal, network operating center, and meter asset management system.

Policy Notes:

Compliance with Act 129. Regulators responded to PPL's initial filing with direction for accelerated, full AMI rollout, stating the the current proposal did not adequately comply.

Proceeding Notes: AMI

Stakeholder Engagement Notes:

PPL conducted multiple meetings to provide stakeholders with updates of pilot programs and other matters. In addition to annual updates, PPL's approved communication strategy stated that it intended to engage more with stakeholders. The commission affirmed that PPL should integrate stakeholders into its communication planning process and privacy policy creation.

Cost Recovery Notes:

Modified version of its Smart Meter Rider, but also noted that due to difficulties in quantifying benefits, savings would be calculated in future rate cases.

Qualitative Benefit Notes:

Reduction in customer visits, remote connect/disconnect, increased power quality, disruption detection, outage location, reduced energy theft, enhanced customer service.

Decision and Outcome Notes:

Approved with conditions to include stakeholders in privacy and communication development, in addition to tracking of system benefits

DOMAIN 1	Capital & Financial
DOMAIN 2	Operational
DOMAIN 3	Customer & Other

Utility / Holding Company

analysis

	sylvania Power Co First	Energy			<i>(</i> .		Detailed
\$B	Class		Year	ben/cost/net	app./de	eny/sett/p	end <u>AMI</u> Meters
\$0.3	Restructured		2014		~	~	167,639
	See Metropolitan I	Edison Co. for detai	ls.				
	Review Notes:						
	DOMAIN 1	Capital & Financial					
	DOMAIN 2	Operational					
	DOMAIN 3	Customer & Other					
Utility	y / Holding Compan	у					analysis
PECO	Energy Exelon						Detailed
\$B \$2.2	Class		Year	ben/cost/net	app./de	eny/sett/p	end AMI Meters
ΦΖ.Ζ	Restructured		2013	• • •	√	√	?
	In August 2009 P	FCO Energy reques	ted com	mission approv	val for it	s Smart N	leter Plan to

In August 2009, PECO Energy requested commission approval for its Smart Meter Plan to deploy 600,000 smart meters and its accompanying cost recovery surcharge mechanism. The original cost of AMI deployment was estimated at \$215-225M depending

on certain costs. During the pendency of the application, PECO was awarded a \$200M SGIG. PECO divided its Smart Meter Plan into three requests, each with their own petition and settlement agreement: a technology procurement and testing phase, development of dynamic pricing, and universal deployment of AMI. PECO's initial request in August 2009 was for its technology procurement phase and deployment of 100,000 smart meters. PECO filed a request for its dynamic pricing plan in October 2010, and in January 2013, PECO filed a formal request to deploy 1.2M smart meters to the rest of its service territory. Net benefits of universal deployment were estimated at \$59.7M. In August 2013, the commission approved the universal meter deployment portion of the plan.

Review Notes:

Cost-Benefit Methodology Notes:

Full meter deployment from 2013-2014, benefits calculated over 9 years (\$ 2018). Smart meter project completed in two phases: Phase I in the 30-month grace period established by the commission to select technology vendors, implement MDMS/IT/communication network, and develop education plan (2009-2012); Phase II to cover universal deployment. Prepared a CBA for two deployment scenarios: ending in 2014 or 2019; accelerated schedule was preferred.

Technology Notes: AMI, MDMS, communications network

Policy Notes: Compliance with Act 129

Proceeding Notes: AMI

Stakeholder Engagement Notes:

In PECO's initial petition noted it would initiate a collaborative process to design dynamic pricing and customer acceptance process. Created a settlement agreement for each phase of the project, including specification of stakeholder meeting times and subject areas. The commission also directed PECO to work with the Electronic Data Exchange Working Group.

Cost Recovery Notes: Implemented a Smart Meter Cost Recovery Surcharge, effective January 2011

Qualitative Benefit Notes:

Early termination of current AMR fees and lower implementation costs with rapid deployment, operational deployments (remote connection), reduce uncollectible expenses, societal benefits (reduced energy consumption by remotely disconnecting difficult meters).

Decision and Outcome Notes: Approved through several different stakeholder processes

DOMAIN 1	72%	Capital & Financial
DOMAIN 2	16%	Operational
DOMAIN 3	13%	Customer & Other

Utility / Holding Company



\$2.7

Integrated

12,374

PSCo first became involved with the smart grid in 2008 through a Smart Grid City pilot. In 2016, PSCo proposed its "Our Energy Future" plan which emphasizes an intelligent, interactive grid. Later that year, PSCo filed an application for its Advanced Grid Intelligence and Security (AGIS) initiative, which included integrated Volt-VAr Optimization, Field Area Network, and the installation of 1.5M advanced meters over 2016 -2021. PSCo later asked to delay AMI deployment to 2019.

2016

Notable Resources: Press Release: https://e9radar.link/ncjf

Review Notes:

Cost-Benefit Methodology Notes:

5-year AMI deployment (2016-2021), Meters begin installation in 2018. First CBA on a 5year horizon, second on a 20-year horizon. 20-year analysis, 2016 NPV dollars. Benefits and costs considered from the customer's perspective. Total project costs estimated to be \$562M over 5 years, and the final order increased this amount to \$612M.

Technology Notes: 1.5M customers, AMR to AMI, inclusion of VVO and FAN

Proceeding Notes: Bundled

Stakeholder Engagement Notes: Unopposed settlement agreement reached with parties.

Cost Recovery Notes: Recovery deferred to next general rate case

Qualitative Benefit Notes:

Reduction of energy theft, remote disconnection of inactive services, improved choice, enhanced DER integration, environmental benefits of energy efficiency, improved safety, improvements in power quality

Other Notes: Implementation was postponed to 2020. Noted the future development of an opt-out program.

Decision and Outcome Notes: Settlement agreement; All three parts approved

DOMAIN 1	12%	Capital & Financial
DOMAIN 2	84%	Operational
DOMAIN 3	4%	Customer & Other

Utility / Holding Company

analysis

Duke Energy Indiana Duke

Detailed

\$В Class Year ben/cost/net app./deny/sett/pend

					AMI
\$2 7					Meters
Integrated	2015	• •	✓	✓	271,688

The IURC initially denied Duke Energy Indiana's proposal for AMI deployment within its 2014 transmission, distribution and storage system plan (T&D plan), proposed in August 2014. The commission stated that the plan did not provide sufficient detail. Duke filed a second version of its T&D plan in December 2015. Duke reached a settlement agreement for its plan in March 2016, which included its commitment to deploy smart meters. The commission approved the settlement in June 2016. In July 2017, Duke filed an application for an opt-out program, which the commission approved.

Review Notes:

Cost-Benefit Methodology Notes:

4.5 year phased AMI deployment, 20 year NPV. Certain cost details are redacted from the record. TDSIC AMI evaluated at \$113M NPV

Technology Notes:

Replacement of electric meters with AMI, deployment of a communication network, and expansion of Duke Energy's enterprise back office systems.

Proceeding Notes: Bundled

Cost Recovery Notes: Recovery deferred to next general rate case (2019)

Qualitative Benefit Notes:

More efficient outage restoration, quicker response for move ins and outs, granular usage data, improved meter reading accuracy, enhanced ability to identify outage location (Schneider Workplan).

Other Notes: Implementation is expected to commence in 2019

Decision and Outcome Notes:

Duke's initial AMI proposal was rejected in May 2015; the commission noted a lack of specific plans and details. Updated proposal was approved through a settlement process in June 2016.

DOMAIN 1	4%	Capital & Financial
DOMAIN 2	76%	Operational
DOMAIN 3	20%	Customer & Other

Utility / Holding Company

Public	c Service Company of New Hampshire	Eversource			Detailed
\$B	Class	Year	ben/cost/net	app./deny/sett/pend	AMI
\$1.0					Meters
•	Restructured	2015		√	

In response to legislation directing an investigation of grid modernization, Public Service Co. of New Hampshire (Eversource) filed plans which included a petition for AMI

deployment. In September 2019, after several years of commission-run stakeholder processes, commission staff issued a recommendation for an AMI opt-in policy. Staff noted that they do not see the need for full AMI as a foundational technology for the state's grid modernization goals.

Review Notes:

Cost-Benefit Methodology Notes:

Staff recommended that a full cost benefit analysis of Advanced Metering Functionality be explored in order to before considering AMI deployment at a full scale.

Technology Notes:

The staff recommendation considered AMR, Enhanced AMR (w/ HAN), Enhanced AMR (w/ fixed network) and Full AMI.

Policy Notes: In Staff's proposed AMF policy, Staff noted that at this time interval metering should meet the needs of the broader grid modernization goals.

Proceeding Notes: Bundled

Stakeholder Engagement Notes:

The commission opened investigation (spurred by HB 614) in 2015. A two year stakeholder conversation took place, which culminated in a Staff recommendation for Grid Modernization, which is under review as of October 2019.

Qualitative Benefit Notes:

Staff's Grid Modernization recommendation included customer and grid facing benefits.

Other Notes:

The main docket exploring AMI was a full exploration of grid modernization in order to create a foundational policy framework.

DOMAIN 1	Capital & Financial
DOMAIN 2	Operational
DOMAIN 3	Customer & Other

Utility / Holding Company

Public Service Company of New Mexico PNM Resources Detailed \$В Class Year ben/cost/net app./deny/sett/pend AMI Meters \$1.0 2016 0 Integrated In February 2016, PNM proposed an AMI installation project. PNM described manual meter deficiencies and a series of failed tests. In March 2018, the application was recommended for denial, citing a lack of several components: energy efficiency considerations, public participation process, public benefit (esp. financial savings), evaluation of alternatives, options for health-concerned customers, proximity to other

rate-increases, and other categories. In May 2017, PNM filed a request in the same docket for allowance to issue a new RFP to update its cost-benefit analysis, which updated the cost of the project to \$95.1M.

Review Notes:

Cost-Benefit Methodology Notes:

2-year installation, 20-year life (2020-2039). Costs in 2016 \$NPV. Lacks quantification of benefits; primarily discusses avoided costs and revenue recovery mechanism. Proposed a field test of 5000 meters in year 1, and then the deployment of the total 531,000 meters. The bundled CBA was presented as a revenue requirement for year-by-year.

Technology Notes:

531,000 meters, two-way communications network, MDMS, data collection system

Policy Notes: commission required AMI White Papers in 2006, which PNM cited throughout their application

Proceeding Notes: Bundled

Cost Recovery Notes:

Seeks regulatory assets undepreciated investment for retired meters (estimated investment of \$33M), severance costs to be incurred in reduced staff, and recovery for education costs

Qualitative Benefit Notes:

Online web portal, ability to choose bill date, ability to start/stop service quicker, elimination of need to estimate bills due to property access/weather issues, increased security and privacy, less human error, alters if meters are tampered, enhanced emergency response, additional energy efficiency.

Other Notes:

PNM also references their early white paper, featured in Docket No. 06-00391-UT, which states other qualitative benefits of AMI and discusses the status of meters in 2006.

Decision and Outcome Notes: Denial; uncertainty around necessity, benefits, etc.

DOMAIN 1	Capital & Financia		
DOMAIN 2	Operational		
DOMAIN 3	Customer & Other		

Utility / Holding Company

analysis

Public	c Service Co of Oklahoma	American Electric Power				Detailed
\$B	Class	Year	ben/cost/net	app./de	eny/sett/pend	d AMI
\$1.5						Meters
\$ 11 0	Integrated	2013	• •	√	√	549,206

In 2010, PSO began deploying AMI at residential and business locations as part of their gridSMART® program. This program also included DA, VVO, in-home devices and a customer web portal. In November 2013, Public Service company of Oklahoma (PSO) filed its 2014 rate case, which included the costs of a full AMI deployment program. The three-year deployment was estimated to cost \$148.4M through the end of 2016. Projected savings in labor, vehicles, and overheads in the first year totaled \$11M. AMI was described as a foundational investment for voluntary consumer programs to reduce

energy usage and for future grid investments (esp. DA and VVO). PSO agreed in a June 2014 joint stipulation to provide Home Energy Reports for any requesting customer with an AMI meter.

Notable Resources: Stipulation: https://e9radar.link/5fl

Review Notes:

Cost-Benefit Methodology Notes:

3-year deployment (2014-2016), deployed AMI to 14,500 customers in 2011, studied benefits, and deployed 17,000 more (estimated \$13.2M capital investment during the test year). Phased approach to grid technology included deploying AMI first, followed by DA and VVO in future phases. Costs described through deployment testimony (\$132.9M capital and \$15.5M O&M) and in revenue requirement terms (\$51.1M over three years) and savings of \$5.1M from O&M. Also cited \$11M estimated savings in the first year.

Technology Notes: 522,000 meters, customer portal

Proceeding Notes: Rate Case

Stakeholder Engagement Notes: Created a settlement/stipulation agreement

Cost Recovery Notes:

AMI Tariff to remain in effect until the first base rate case subsequent to the full implementation of AMI. Regulatory asset for amortization (9.6% depreciation rate)

Qualitative Benefit Notes:

Customer benefits including remote connect/disconnect, power outage detection, remote reading, temperature alarms, impact of advanced consumer tariffs on energy consumption/peak demand/energy costs, improved customer service (from web platform), reliability, better understanding of customer response

Decision and Outcome Notes:

Approved through settlement agreement, which included a provision to provide Home Energy Reports for any requesting customer

DOMAIN 1	0%	Capital & Financial
DOMAIN 2	100%	Operational
DOMAIN 3	0%	Customer & Other

Utility / Holding Company

Public Service Electric & Gas (PSEG) PSEG Detailed \$B Class Year ben/cost/net app./deny/sett/pend AMI \$3.7 Restructured 2018 • • 15,062

In September 2018, PSE&G submitted its six-year, \$4B Clean Energy Future plan, which included an "Energy Cloud" program to install 2.2M smart meters. The Energy Cloud tranche estimated \$800M for the smart meter investment, and \$1.7B in benefits (net benefits of \$937M) over 20 years. PSE&G submitted its application despite the

moratorium on AMI development set by the BPU in August 2017, and the company stated several reasons the moratorium should be lifted. The Energy Cloud program was described as a foundational component of the company's transition towards a smart utility.

Notable Resources: News Release: https://e9radar.link/k11u

Review Notes:

Cost-Benefit Methodology Notes:

5-year deployment (2019-2024), program defined by releases that deploy AMI followed by an Intelligent Energy Service Platform (iESP) and 22 foundational capabilities ("use cases") to maximize the program. Cost details in CBA presented in nominal 2018 dollars, benefits estimated over 18 years (cited as "nearly 20," from 2019-2037), PV values also available. Business case cites 2.3M electric meters and narrative/testimony cites 2.2M meters.

Technology Notes: 2.2M meters, development of an iESP

Proceeding Notes: AMI

Stakeholder Engagement Notes: Created a communication strategy to engage stakeholders

Cost Recovery Notes: Incorporation into semi-annual base rate adjustment filings

Qualitative Benefit Notes:

Remote connect/disconnect, data accuracy, customer service improvements, reduced workloads and truck rolls, environmental benefits (estimated 2,761 tons fewer CO2 from truck rolls), enablement of other technologies, realization of the Smart City

Other Notes: Petition included an opt-out program

DOMAIN 1	49%	Capital & Financial
DOMAIN 2	51%	Operational
DOMAIN 3	0%	Customer & Other

Utility / Holding Company

Puget	Sound Energy	PSE				Detailed
\$B	Class		Year	ben/cost/net	app./deny/se	ett/pend AMI
\$2.2						Meters
*	Integrated		2018	•	√	5,125

Puget Sound Energy (PSE) completed its installation of 1.5M AMR meters in 2000. PSE began replacing its AMR platform with AMI in 2016 as part of its six-year Meter Upgrade Project, and its 2016 Smart Grid Technology Report cited the formation of an AMI strategy and business case. The project included replacement of 1.1M electric and 800,000 gas meters, to be completed in 2023. PSE stated that the project mitigated the risk of aging infrastructure and provided a framework for grid modernization. In October

2018, PSE submitted a petition for an opt-out tariff, which was approved in January 2019.

Notable Resources:

-:'

Review Notes:

Cost-Benefit Methodology Notes:

2016-2023 project timeline. Began some meter component/MDMS installations in 2016, MDMS project integration in 2017, deployed other key network components in 2018, initiated large-scale meter exchange Q2 2018.

Technology Notes:

1.1M electric meters, MDMS precursor, DMS and SCADA upgrades proposed at the same time

Policy Notes: Filed Smart Grid Technology Report pursuant commission requirement; commission issued smart meter policy statement

Proceeding Notes: Bundled

Stakeholder Engagement Notes:

Commission and PSE created an agreement in the opt-out case to file AMI reports every six months to the commission, starting in January 2020

Qualitative Benefit Notes:

Described in three categories: dependability (accuracy, outage and restoration, automation for distribution grid), efficiency (data to be used to enhance energy efficiency offerings, foundation to implement DR and dynamic rates) and safety (crew safety, remote disconnect/connect).

Other Notes: Did not request commission permission for meter deployment, but requested tariff revision for opt-out in 2018.

Decision and Outcome Notes: Smart Grid Reports are informational only. PSE continued with AMI deployment.

DOMAIN 1	Capital & Financial
DOMAIN 2	Operational
DOMAIN 3	Customer & Other

Utility / Holding Company

Rochester Gas & Electric Corp Iberdrola Detailed \$B Class Year ben/cost/net app./deny/sett/pend AMI \$0.6 Restructured 2016 ✓ See NYSEG for details. ✓ ✓

Notable Resources: AMI Workpapers: https://e9radar.link/nya

Review Notes:

DOMAIN 1	Capital & Financial		
DOMAIN 2	Operational		
DOMAIN 3	Customer & Other		

Utility / Holding Company

analysis

analysis

Sierra Pacific Power Co MidAmerican Detailed						
\$B	Class	Yea	ar ben/cost/net	app./deny/sett/pen	d AMI	
\$0.7					Meters	
	Integrated	20	10	✓	343,053	
	See Nevada Power fo	r details.				
	Review Notes:					
	DOMAIN 1	Capital & Financial				
	DOMAIN 2	Operational				
	DOMAIN 3	Customer & Other				

Utility / Holding Company

South	Carolina Electric & Gas	Dominion				Detailed
\$B	Class		Year	ben/cost/net	app./deny/sett,	/pend AMI
\$2.3						Meters
<i>↓¢</i>	Integrated		2019		√	17,784

In July 2019, South Carolina Electric & Gas (Dominion) filed a petition seeking an accounting order to defer costs associated with AMI deployment. The accounting order request explained Dominion's plan to deploy 760,000 AMI meters for a cost of \$98M. Dominion also requested that \$59M of existing meter value be placed in an unrecovered plant regulatory asset, to be recovered under basic rates. In August 2019, the commission approved the request and directed Dominion to file a customer education plan and an opt-out tariff which included a provision for a medical waiver for opt-out fees. Dominion reiterated its plans for AMI in its 2020 IRP, filed in February 2020.

Notable Resources: FERC Smart Grid Penetration:

Review Notes:

Cost-Benefit Methodology Notes:

Timeline defined as "over several years." Replacement of gas and electric meters. Also noted \$3M in additional property taxes and \$31M to replace encoder receiver transmitters on gas AMR meters.

Technology Notes: AMR to AMI, 760,000 meters. Other infrastructure/technology additions unclear.

Proceeding Notes: AMI

Cost Recovery Notes: Deferred to regulatory assets, to be recovered in a rate case

Qualitative Benefit Notes:

Enhanced efficiencies, including: shorter outage restoration response; reduction of truck rolls to read, disconnect/reconnect meters; lower contact center volume; enhanced employee and customer safety; theft detection; more efficient reporting after major storm events. Customers will benefit from the development of programs to take control of their data; interact with web-based energy usage analyzers; receive alerts based on energy usage; place customer service requests; and receive enhanced communications during outages. Additionally, the company expects AMI will enhance operations through precise system planning and grid optimization, predictive maintenance and rate modeling.

Other Notes:

In response to commission directive, Dominion filed an opt-out tariff for a one-time cost of \$168 and a monthly fee of \$15 for a non-AMI meter. Customers with medical waivers do not have to pay this fee.

Decision and Outcome Notes: Approved in August 2019, with directive for opt-out and education plan.

DOMAIN 1	Capital & Financial
DOMAIN 2	Operational
DOMAIN 3	Customer & Other

Utility / Holding Company

Southern Indiana Gas & Elec Co Centerpoint Energy Detailed \$B Class Year ben/cost/net app./deny/sett/pend AMI \$0.5 Integrated 2017 • • • ✓ ✓

Southern Indiana Gas & Electric Co. (Vectren) proposed AMI deployment in its 2017 Transmission, Distribution, and Storage System Improvements Charges (TDSIC) plan. In September 2017, the Indiana commission approved a settlement agreement for the TDSIC which removed AMI recovery from the TDSIC plan and deferred a maximum recovery of \$39M to its next rate case. The commission and stakeholders did not oppose AMI deployment; cost recovery was the primary issue. Vectren's 2017 rate case was in process at the same time as the TDSIC, and did not include AMI recovery.

Review Notes:

Cost-Benefit Methodology Notes: 20-year CBA details are redacted except for taxes and a few other categories; 2017 NPV. AMI 'build period' from 2017-2019, other 20-year costs are associated with operations. AMI program alone expected \$70M in net benefits.

Technology Notes: ADMS, SCADA,

Policy Notes: SEA 560 (TDSIC legislation)

Proceeding Notes: Bundled

Stakeholder Engagement Notes:

Participation in a stipulation process. Stakeholders noted concern with AMI programs creating prepaid services, which requires stakeholder engagement

Cost Recovery Notes:

100% of depreciation associated with AMI project authorized for recovery in retail base rate case over 10 years, debt rate not to exceed \$12M for recovery, and cap of \$39M for deferral recovery

Qualitative Benefit Notes:

Meter reading, call center, outage management, distribution system engineering, load research, billing activities, field services, revenue protection activities, CVR, and the customer experience

Decision and Outcome Notes: Approved via stipulation agreement; cost recovery deferral to a later rate case

DOMAIN 1	10%	Capital & Financial
DOMAIN 2	64%	Operational
DOMAIN 3	26%	Customer & Other

Utility / Holding Company

 Tampa Electric
 Emera
 Detailed

 \$B
 Class
 Year
 ben/cost/net
 app./deny/sett/pend
 AMI

 \$2.0
 Integrated
 2016
 ✓
 4,885

In 2003, Tampa Electric Co. implemented an AMR system across its territory. In November 2015, the company filed a tariff with the Florida commission to provide an optional AMI meter as part of its "Advanced Metering Program" for residential owners of PV systems. In 2017, Tampa Electric began to deploy approximately 800,000 electric AMI meters, with estimated functionality in 2021-2022. As the company deployed AMI, it installed back-end systems concurrently. In January 2019, Tampa Electric filed a petition for an opt-out tariff, and in April 2019 filed a petition to begin tracking AMI program asset depreciation.

Review Notes:

Cost-Benefit Methodology Notes:

Installed and activated in through a phase-in strategy. Employed an "innovative approach" to meter deployment by decoupling back-office integration work and meter deployment so that they occur concurrently. Proposed that "none of the AMI meters will become fully functional until the back-office and communication systems are complete... in January 2022."

Technology Notes: 750,000 AMI meters, head end, field network controllers, MDMS, billing and support systems

Proceeding Notes: AMI

Cost Recovery Notes:



Followed the 'cradle-to-grave' accounting measures for AMR meters.

Qualitative Benefit Notes:

New customer programs, customer service tools, remote connect/disconnect, increase customer access to information regarding energy usage, advanced outage ability, online capabilities, tools to manage energy consumption.

Decision and Outcome Notes: Approved via approval of depreciation requests

DOMAIN 1	Capital & Financial
DOMAIN 2	Operational
DOMAIN 3	Customer & Other

Utility / Holding Company

analysis

Toled	o Edison Company First	Energy				D	etailed
\$B	Class	Year	ben/cost/net	app./de	eny/sett/p	end	AMI
\$0.4							Meters
	Restructured	2016		✓	√	0	
	See Ohio Edison for	First Energy's joint app	lication.				
	Review Notes:						
	DOMAIN 1	Capital & Financial					

DOMAIN 2	Operational
DOMAIN 3	Customer & Other

Utility / Holding Company

analysis

Union	Electric Company	Ameren				Detailed
\$B	Class		Year	ben/cost/net	app./deny/sett/pend	AMI
\$3.2						Meters
÷•·-	Integrated		2019	•	✓ 0	

In its February 2019 rate case, Union Electric company (Ameren) filed its five-year capital investment plan; the Smart Energy Plan, the largest infrastructure plan in the history of the company. The plan included a system-wide 1.3M smart meter deployment through 2020-2025. In August 2019, Ameren requested an exemption from meter testing requirements in order to conserve resources for anticipated early 2020 AMI deployment.

Notable Resources: Smart Energy Plan: https://e9radar.link/tbx

Review Notes:

Cost-Benefit Methodology Notes: CBA not required. Costs for Smart Meter Program estimated at \$245M, although benefits not quantified. Began by deploying IT infrastructure in 2019, meters installed 2020.

Technology Notes: AMR to 1.3M AMI meters, IT as a foundation

Policy Notes:

SB 564: requires a utility to submit a five-year capital investment plan setting out the general categories of planned capital expenditures intended to replace, modernize, and secure its infrastructure. The first year of that plan must include specific capital investments with a higher level of specificity. The utility is also required to allocate no more than 6% of the total investment to smart meter deployment, and to allocate at least 25% of planned expenditures to grid modernization projects.

Proceeding Notes: Rate case

Cost Recovery Notes: Inclusion in the 2019 rate case

Qualitative Benefit Notes:

Willis testimony notes that additional benefits of AMI not related to rate design include improved outage detection and notification, voltage monitoring capabilities, remote connections and disconnections of service, improved meter data integrity, revenue protection through detection of theft of service, and other benefits that may arise from the increased amount,

quality, and timeliness of data gathered by the meters. (*not quantified \$)

Other Notes:

The benefit analysis showed that replacing AMR before their normal replacement would not be cost effective; implementation delayed to 2015

DOMAIN 1	Capital & Financial
DOMAIN 2	Operational
DOMAIN 3	Customer & Other

Utility / Holding Company

analysis

Duke	Energy Kentucky	Duke					Detailed
\$B	Class		Year	ben/cost/net	app./de	eny/sett/p	end <u>AMI</u>
\$0.3							Meters
<i>Q</i> 0 .0	Integrated		2016	• • •	✓	~	59,059

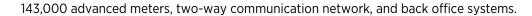
In April 2016, Duke Energy Kentucky proposed AMI through a metering upgrade program for its electric and combination customers, proposing to install electric AMI meters at an estimated cost of \$49M. Per a December 2016 stipulation, Duke committed to allowing its customers to have access to their own usage information through its web portal as part of the AMI project, as well as offering opt-out tariffs. The commission approved the stipulation and proposal in May 2017.

Notable Resources: Order: https://e9radar.link/c54ad CBA Testimony: https://e9radar.link/33b19

Review Notes:

Cost-Benefit Methodology Notes: Net benefits of \$7.4M on a NPV basis over a 17-year study period. 15-year life of meters. Majority of deployment to take place over 2 years.

Technology Notes:



Proceeding Notes: AMI

Stakeholder Engagement Notes: December 2016 stipulation with Attorney General to resolve issues and establish a regulatory asset.

Cost Recovery Notes:

Duke sought approval of new depreciation rates for the new metering equipment, and to establish a regulatory asset for the retirement of its existing electric metering equipment, associated inventory, and inventory of existing gas modules. In the event a cost over-run, Duke will seek any cost recovery in a future rate case.

Qualitative Benefit Notes:

Duke Kentucky reports that they've been developing a suite of additional customer services they would provide to customers once the AMI Project is complete. Such services would allow customers to choose their bill due date, enroll in prepay metering, and provide outage notifications.

Other Notes:

In support of its application, Duke stated that it had ~65,000 meters located inside the customers' premises, and nearly 50,000 of those meters are electromechanical meters required a meter reader to enter the premises to obtain a manual reading.

Decision and Outcome Notes: Approved May 2017 following a stipulation process.

DOMAIN 1	37%	Capital & Financial
DOMAIN 2	46%	Operational
DOMAIN 3	18%	Customer & Other

Utility / Holding Company

analysis

Unite	d Illuminating	Avangrid				Detailed
\$B	Class		Year	ben/cost/net	app./deny/sett/pe	end <u>AMI</u>
\$0.8						Meters
\$0.0	Restructured		2011		✓	230,870

In 2010, United Illuminating (UI) began deploying a hybrid AMR/AMI solution and mesh network. According to a review of 2014 Connecticut IRPs, the Department of Energy & Environmental Protection stated that as of January 2015, UI had replaced 161,000 of its 350,000 meters with AMI, with projected completion in 2020. UI's parent company at the time, UIL Holdings company, also committed to installing 210,000 AMI gas meters in its subsidiary territories by 2015. In UI's 2016 rate case, the company cited installation of grid technology that build off of AMI.

Notable Resources: Draft IRP discussion: https://e9radar.link/s4mb Article: https://e9radar.link/c1t6 Vendor Report: https://e9radar.link/atb8 2008 IRP: https://e9radar.link/gzux



Cost-Benefit Methodology Notes: UI began to deploy meters without apparent commission request in 2010-2020 in order to replace out-of-date AMR. Total of 350,000 meters

Technology Notes: AMI meters were followed by DMS and grid analytics

Proceeding Notes: Rate Case

Other Notes:

No apparent commission filings for UI. In UI rate cases, AMI was not specifically broken out, though the continued installation of the technology was cited.

DOMAIN 1	Capital & Financial
DOMAIN 2	Operational
DOMAIN 3	Customer & Other

Utility / Holding Company

 Hawaiian Electric
 HEI
 Detailed

 \$B
 Class
 Year
 ben/cost/net
 app./deny/sett/pend
 AMI

 \$1.8
 Integrated
 2018
 ✓

HECO's AMI proposal, which was included in the Phase One Grid Modernization Plan, was approved in March 2019. The approval was preceded by the denial of their Smart Grid Foundation Project in January 2017, in which the commission required HECO to develop a Grid Modernization Strategy (GMS) with stakeholder input. The commission advised HECO to consider grid investments separately, as part of a broader strategy which identifies technology priority, minimized risk, customer benefits, and DER/renewable energy integration. The GMS was approved in February 2018, and was followed by separate applications for the phases of technology deployment. HECO's Phase I application for AMI deployment was filed in June 2018 and included a telecommunications network and MDMS.

Review Notes:

Cost-Benefit Methodology Notes:

The costs for the program are reported over the 5-year phase 1 period. The breakdown of capital vs. O&M and AMI vs. other technologies was included in the testimony but was redacted. HECO did not include a traditional cost-benefit analysis, but rather adopted a cost-effectiveness framework in (GMS).

Technology Notes:

Phase I of the holistic GMS included: advanced meters, MDMS and an interoperable, scalable telecommunications network (including FAN).

Policy Notes:

The Phase 1 Grid Modernization Project was directly predicated on the commission-driven Grid Modernization Strategy. The strategy estimates it will cost \$205 million to update the energy networks of its companies over the next six years, and outlines a plan bring in

more renewable resources (both DER and grid sourced), while increasing reliability and customer choice.

Proceeding Notes: Bundled

Stakeholder Engagement Notes:

Stakeholder process was robust. After denial of the Smart Grid Foundation Project, the commission required the development of the Grid Modernization Strategy, which was a foundation for the Phase 1 Grid Modernization Project.

Cost Recovery Notes:

HECO proposed a number of cost recovery mechanisms, including deferral, a allowance for funds used during construction, a Major Project Interim Recovery. For capital costs, HECO is requesting these interim cost recovery mechanisms until each HECO company's next rate case, where the stated intention is to rate base the capital costs.

Qualitative Benefit Notes:

Support distributed resource deployment (Smart Export, CGS+ and DR Portfolio); provide valuable operation data and control; enable customers to better manage their energy use; and provide a general foundational systems needed to advance future GMS goals.

Other Notes:

In various orders, the commission reinforced its statement that a modernized grid is the "backbone" necessary to advance the state's RPS goals, support integration of additional levels of renewables, encourage competition, empower consumers to make their own choices concerning the level and types of electric service they desire, and leverage customer-sited resources to assist in grid operation.

Decision and Outcome Notes:

In March 2019, the commission fully accepted the proposal, with the addition of cost recovery caps and reporting requirements.

DOMAIN 1	Capital & Financial
DOMAIN 2	Operational
DOMAIN 3	Customer & Other

Utility / Holding Company

analysis

Virgin	nia Electric & Power	Dominion			[Detailed
\$B	Class		Year	ben/cost/net	app./deny/sett/pend	AMI
\$7.5						Meters
Ψ7.0	Integrated		2019	• • •	√ 38	31,483

Pursuant to 2018 legislation, in January 2018 Virginia Electric & Power (Dominion) filed a Grid Transformation Plan (GT) that included AMI deployment. Dominion's application did not include a complete cost benefit analysis; Dominion opted for excluding a traditional cost-benefit analysis due to the significant non-quantifiable benefits. In January 2019, the Virginia commission denied the application. In January 2019, Dominion filed a new grid modernization plan, budgeting \$594M for a variety of projects, including a 6-year, 2.1M smart meter installation plan. The plan will use the AMI head-end system already in place, retiring AMR head-end systems. Dominion cited AMI as a foundational investment for the rest of its GT. In December 2019, Dominion filed a separate application for the approval of

experimental TOU rates for 10,000 customers, which would rely on the implementation of AMI.

Notable Resources: Dominion website: http://bit.ly/31j26iv Utility Dive: http://bit.ly/2KiEtRJ Energy News: https://energynews.us/?p=1307796 Seeking Alpha: https://e9radar.link/mbfj

Review Notes:

Cost-Benefit Methodology Notes:

Original GT did not contain CBA; second submission included CBA with 3-year Phase IB costs and 10-year GT Plan costs/asset life total benefits. 2019 \$ NPV. CBA was divided into three segments; AMI-enabled programs (voltage optimization, TOU, OMS, pre-pay, cyber security), transportation electrification, and grid improvements. A bundled CBA was also presented. AMI strategy included 6-year deployment with meter deployment concentrated in year 3.

Technology Notes:

Initial proposal for AMR to AMI transition, in addition to MDMS and other grid technologies. 2.1M meters and 3,100 network devices. At the time of the application, 80% of Dominion customers had AMR, 16% had smart meters and 4% had manually-read meters.

Policy Notes:

Dominion was required to propose a 10-year grid modernization plan from the Grid Transformation and Security Act.

Proceeding Notes: Bundled

Stakeholder Engagement Notes:

Used external consultant to organize a series of stakeholder workshops in 2019. Also focused on customer engagement/feedback, and engaged in time-varying rates stakeholder process. Updated 2020 CBA included a cost line item for stakeholder engagement and customer education.

Cost Recovery Notes:

Committed to inclusion of AMI in base generation and services rates; will not file a rate adjustment clause petition.

Qualitative Benefit Notes:

Operational efficiencies, increased information and control, customer benefits in savings/convenience/information/reduced energy consumption, reduced greenhouse gases

Other Notes: Opt-out included in the second application

Decision and Outcome Notes: Initial denial due to high cost and undefined benefits.

DOMAIN 133%Capital & FinancialDOMAIN 262%Operational

DOMAIN 3 Customer & Other 5%

Utility / Holding Company

analysis

Avista Corp	Avista				Detailed
\$B Class		Year	ben/cost/net	app./deny/sett/pend	AMI
\$0.5 Integr	ated	2017	• • •	✓	Meters

Integrated

In 2009, Avista implemented a SGIG-funded smart meter project in addition to a smart grid demonstration project which included the installation of 13,000 meters. In February 2016, Avista filed a rate case with a petition to approve its Washington AMI Project. Avista estimated a total project cost of \$215.2M with \$241.7M in benefits (PV). Avista further elaborated on its plans to integrate AMI into its systems in its September 2016 Smart Grid Technology Report. In December 2016, the commission rejected the AMI project, requested a different business case, noted a lack of stakeholder engagement, and recommended that Avista file a request for deferred accounting treatment. In May 2017, following commission advice, Avista filed a petition requesting deferred accounting treatment for legacy meters and AMI deployment. In September 2017, stakeholders helped form an amended petition which narrowed the scope of its requests and deferred full revenue requirement considerations to a future rate case. The amended petition was approved in September 2017.

Review Notes:

Cost-Benefit Methodology Notes:

The benefit cost analysis was presented lifecycle cash value and PV; numbers include the price/benefits of gas meters. Began planning phase of project in 2015, installation of system applications and system hardware in 2016, communications and meter installment 2017-2021. 15-year depreciation. Costs in present cash value.

Technology Notes: 253,000 electric meters and 155,000 gas meters, MDMS, FAN/WAN/HAN

Policy Notes:

Filed Smart Grid Technology Report pursuant commission requirement; commission issued smart meter policy statement

Proceeding Notes: Rate Case

Stakeholder Engagement Notes:

Created communication plan which included stakeholder engagement. The commission's initial rejection suggested further stakeholder engagement.

Cost Recovery Notes: Avista proposed deferred accounting treatment for its AMI program.

Qualitative Benefit Notes:

Value categories included meter reading, customer web portal, text alerts, remote connect/disconnect, reduced outage duration, CVR, net metering, monitoring and evaluation, remote diagnostics, accuracy, and comprehensive data

Decision and Outcome Notes: Approved deferred accounting request in September 2017

acolina	Dowor	Co

Prepared by E9 Insight • www.e9insight.com

West Penn Power Company First Energy Voar

Capital & Financial

Customer & Other

Operational

17%

74%

9%

\$В \$1.0

	Class	Year	ben/cost/net	app./deny/sett/	/pend AMI	
า					Meters	
0	Restructured	2014		√	387,973	

West Penn filed its smart meter implementation plan (SMIP) in August 2009. During the pendency of the SMIP proceeding, FirstEnergy and West Penn's corporate parent, Allegheny Energy, announced their intent to merge. West Penn's smart meter deployment was included in the FirstEnergy smart meter planning dockets (see Metropolitan Edison Co. for full details) as a result of a joint settlement in its original docket in June 2011. West Penn agreed to conduct an independent CBA, decelerate its deployment plan, review/revise its EE/DR plans, and consider cost recovery aspects independently from the other companies. Most of West Penn's planning development costs were approved for recovery in the initial docket, but an additional \$5.1M was approved through the FirstEnergy case.

Review Notes:

DOMAIN 1

DOMAIN 2

DOMAIN 3

Utility / Holding Company

DOMAIN 1	Capital & Financial
DOMAIN 2	Operational
DOMAIN 3	Customer & Other

Utility / Holding Company

analysis

analysis

Detailed

Western Massachusetts Electric	Eversource				Detailed
\$B Class		Year	ben/cost/net	app./deny/se	tt/pend AMI Meters
Restructured		2015		√	
See NSTAR Electric o	company for deta	ils.			
Review Notes:					
DOMAIN 1	Capital & Financial				
DOMAIN 2	Operational				
DOMAIN 3	Customer & Other				
Utility / Holding Company					analysis
Wheeling Power Co American E	Electric Power				Detailed
\$B Class		Year	ben/cost/net	app./deny/se	
\$0.3					Meters
Integrated		2017		√	115
Can Annalashian Dav		_			

See Appalachian Power Co. for details.

Notable Resources:

Review Notes:

-:

DOMAIN 1	Capital & Financial
DOMAIN 2	Operational
DOMAIN 3	Customer & Other

Utility / Holding Company

ana	lysis

Wisco	onsin Electric Power	WE Energies				Detailed
\$B	Class		Year	ben/cost/net	app./deny/	sett/pend AMI
\$2.8						Meters
+=	Integrated		2018		√	463,124

In January 2018, Wisconsin Electric Power Co (We Energies) filed a report with the Securities and Exchange commission which included the description of its Wisconsin AMI program. The program was estimated to cost \$200M over two years, and the company's interstate capital plan cited a budget of \$0.4B on automated meters from 2018-2022. In 2019, We Energies announced a partnership with a smart meter vendor in 2019 to deploy AMI to its 500,000 Wisconsin gas and electric customers.

Notable Resources: Article: https://e9radar.link/jnx Article: https://e9radar.link/5pz0 SEC Report: https://e9radar.link/61g3

Review Notes:

Cost-Benefit Methodology Notes: Informational filings only

Technology Notes: Meters, communication networks, data management systems

Proceeding Notes: AMI

Qualitative Benefit Notes: Reduction of manual labor, remote connect/disconnect, outage management, revenue protection, theft protection, supports customer care initiative

Decision and Outcome Notes: Announced AMI deployment in an informational report. AMI deployment proceeded.

DOMAIN 1	Capital & Financial
DOMAIN 2	Operational
DOMAIN 3	Customer & Other

Utility / Holding Company

With a second se

analysis

a+a:1. h

WISCO	onsin Public Service	WE Energies			Detailed
\$B	Class		Year	app./deny/sett/pend	
				 	Meters

Wisconsin Public Service

\$1.0

Integrated

2016 • •

In 2003, Wisconsin Public Service Co. (WPS) deployed gas and electric AMR throughout its territory. In December 2016, WPS filed an application to replace its gas AMR meters with AMI. The application noted that although the company had no statutory requirement to file a request for electric meter replacement, some details on its electric meters were included. WPS also described a steadily increasing meter module failure rate. The application was approved in four months, in April 2017.

Notable Resources: Website: https://e9radar.link/g49 AMR Article: https://e9radar.link/n0hj

Review Notes:

Cost-Benefit Methodology Notes:

Four year implementation (2017-2020), did not distinguish gas/electric benefits but broke out costs. Did not provide explicit business case but presented costs/benefits. Annual O&M costs were not expected to increase over current levels. WPS noted that the costs of the project are similar to the cost of its initial AMR deployment (2003 capital cost of \$52.4M to install 270,000 meters; 2016 capital cost of \$51.7M for 330,000 meters).

Technology Notes: 330,000 gas and 457,000 electric meters, head end systems, MDMS

Proceeding Notes: AMI

Qualitative Benefit Notes:

Reduction of meter failure, availability of daily and hourly consumption data, improved meter data capture/storage/management, reduced back office efforts, reduced truck rolls, enhanced and reliable outage management, improved revenue protection, theft detection, standardization of the metering network across WEC Energy Group companies, singular sourcing for energy information

Other Notes:

WPS referred to its 2003 meter project as an AMI project, though the system utilized AMR technology.

Decision and Outcome Notes: Application for gas meters approved in April 2017

DOMAIN 1	1%	Capital & Financial
DOMAIN 2	99%	Operational
DOMAIN 3	0%	Customer & Other

Utility / Holding Company

West	ar Energy Evergy				Detailed
\$B	Class	Year	ben/cost/net	app./deny/sett/pe	nd AMI
\$1.1					Meters
Ψ · · · ·	Integrated	2014		✓	318,830

In 2009, Westar and Kansas Gas & Electric company (together, Westar) received a \$19M grant from the SGIG to support a pilot project. In its 2015 rate case, Westar proposed two more phases of smart meter installments and requested recovery of undepreciated costs of the legacy analog meters. Recovery of the legacy meters was approved in September 2015.

Notable Resources: Contract: https://e9radar.link/bdri Completion Article: https://e9radar.link/1g84

Review Notes:

Cost-Benefit Methodology Notes: Proposed SmartStar Lawrence as a kind of pilot program, replaced \$40M. 2015 rate case included a phase for 92,000 and 120,000 meters. Did not include a business case

Technology Notes: AMI, MDMS, AMI headend, outage management system, customer online account platform

Proceeding Notes: Bundled

Cost Recovery Notes: Incorporated into 2015 rate case, analog meters placed into regulatory asset with no return allowed

Qualitative Benefit Notes:

Up-to-date energy information, reliability of service, support text notifications, reduction of customer bills, operational benefits (service orders), in-home devices, behind the meter products, outage information, enabling of time-based pricing, remote connect/disconnect

Other Notes:

In Docket No. 19-GIME-012-GIE, the Kansas commission ruled that opt-out programs are not required from Westar and other utilities.

Decision and Outcome Notes:

2015 rate case approved the expansion and recovery of undepreciated meters, which opened up Westar's ability to do full deployment

DOMAIN 1	Capital & Financial
DOMAIN 2	Operational
DOMAIN 3	Customer & Other

Utility / Holding Company

NSTAR Electric Company Eversource Detailed \$B Class Year ben/cost/net app./deny/sett/pend Amil \$2.9 Restructured 2015 ✓

In August 2015 Western Massachusetts Electric and NSTAR Electric Co. (Eversource) proposed an opt-in AMI program bundled with major technology upgrades and activation of TVR pricing. The model assumed a 5% opt-in participation rate. Grid-facing



investments were approved in the May 2018 order, but the opt-in AMI program was rejected. The Eversource grid modernization plan was criticized by stakeholders and the DPU for rolling \$400M of its grid improvements into its rate case. Additionally, the commission cited concerns citing concerns with the legacy AMR system, billing system capabilities, data-sharing plans, and ability to realize dynamic rate benefits.

Review Notes:

Cost-Benefit Methodology Notes:

15-year benefit-cost analysis, discusses smart grid investments over 10 years with 5 years of intense investment (Short-Term Implementation Plan). CBA modeled an opt-out approach and opt-in with 20% and 5% participation rates. AMI-specific costs were provided on a per-meter basis, but not for a system-side application.

Technology Notes:

Eversource to invest \$35.3M to enhance fiber and radio penetration across territory, expand existing MPLS network,; P. 115 begins to describe technology.

Policy Notes:

D.P.U. 12-76-C requires the electric distribution companies to submit a business case in support of the short term implementation plan (STIP) portion of their GMPs.

Proceeding Notes: Bundled

Stakeholder Engagement Notes:

Held stakeholder meetings in April, 2015 to discuss outcomes and strategies for each Eversource objective (p. 150 of Application)

Cost Recovery Notes:

Eversource sought pre-authorization and targeted cost recovery. Exhibit EVERSOURCE-DPH-1, starting on p. 423. Year 1 revenue requirement estimated at \$63.4M

Qualitative Benefit Notes:

Lists general customer benefits on p. 34, other qualitative benefits listed p. 212; Predictive outage detection, adaptive protection/two way power flow, energy storage, and underground and overhead safety and resiliency investments

Other Notes:

Eversource notes that it will implement enhanced approaches to integrate DER due to favorable policy environment. The CBA tested the opt-out approach in addition to opt-in approach with 5 and 20% participation rates and found that Eversource achieves 80% of the benefits of TVR at a cost of 15% of full-scale AMI deployment.

Decision and Outcome Notes:

DPU separated case into grid modernization 'base commitment' into ratemaking and 'incremental' grid modernization plan. DPU approved grid-facing investments and no customer-facing investments (AMI).

DOMAIN 1	Capital & Financial
DOMAIN 2	Operational
DOMAIN 3	Customer & Other

Utility / Holding Company

Entergy Texas Entergy				Detailed
\$B Class \$1.4	Year	ben/cost/net	app./deny/sett/pend	AMI Meters

Integrated

2017 • • •

In July 2017, Entergy Texas, Inc. (ETI) filed an application for an AMS, opt-out provision, an AMS surcharge tariff, and approval of its deployment plan. The application contained a customer engagement plan, data security considerations, and other key details. In October 2017, ETI filed an agreement resolving intervenor issues, including to consider joining Smart Meter Texas and data issues in a future case, reduction of the AMS surcharge by \$10M, allowance for customers to keep existing meters, investment in low-income programs, and exclusion of opt-out customer rate-case expenses from future cases. ETI agreed to defer issues around data management and privacy, the customer web-based portal, and membership to Smart Meter Texas (considered in an October 2018 docket).

Review Notes:

Cost-Benefit Methodology Notes:

3-year deployment schedule (2019-2021), 7-year useful life of meters (according to TX rule 5.130(k)(3)), 12-year surcharge life, NBV of \$27B for existing meters, benefits/costs provided in present value 2016 dollars. Full CBA not provided; operational costs/benefits are.

Technology Notes:

477,000 AMI meters, communications network, related and supporting system including MDMS, outage management system, and DMS

Policy Notes:

No requirement, but SB 1145 extended statutory support for AMI and encourages utilities that decide to deploy advanced metering to do so 'rapidly'

Proceeding Notes: AMI

Stakeholder Engagement Notes:

Notes future stakeholder process for rate designs, also created stakeholder engagement to be implemented in Stage I prior to deployment.

Cost Recovery Notes: Requested an AMS Service surcharge and opt-out option

Qualitative Benefit Notes: Grid modernization, customer data access; reduction in energy consumption, peak capacity and unaccounted for energy

Other Notes:

Concerns around data access and membership with Smart Meter Texas were deferred to future case. Includes opt-out provisions in this case

Decision and Outcome Notes: Approved within 5 months

DOMAIN 10%Capital & FinancialDOMAIN 2100%Operational

DOMAIN 3 0% Customer & Other

Utility / Holding Company

Ame	ren Illinois Ameren				Detailed
\$B	Class	Year	ben/cost/net	app./deny/sett/pen	id AMI
\$1.5					Meters
φ1.0	Restructured	2012	• •	✓	702,956

Following implementation of Illinois' smart grid legislation, Ameren Illinois elected to become a participating utility in the state's electric infrastructure investment program. As a result, Ameren was ordered to invest \$625M into distribution over 10 years and file a Smart Grid AMI Deployment Plan with the commission. In August 2011, Ameren filed a mandatory evaluation report on its pilot program, and in March 2012, Ameren filed a 10-year Infrastructure Investment Program to the Smart Grid Advisory Council after review by the Smart Grid Advisory Council. Ameren's CBA estimated \$153M in net benefits over a 20-year analysis period (2021-2031). In May 2012, the commission ruled that the plan could not be determined as cost effective, and Ameren filed a revised plan and CBA in June. In December 2012, the commission approved the modifications, which included an accelerated schedule, less reliance on shared benefits from gas customers, modified cost accounting, and quantification of additional operational, customer, and societal benefits. In 2016, Ameren reopened its AMI docket to amend its deployment timeline to achieve 100% AMI deployment by the end of 2019 instead of the planned 62%.

Review Notes:

Cost-Benefit Methodology Notes:

10-year plan to achieve the 62% target; full implementation to take 15 years (modified later to achieve 100% by 2019). Cost details were redacted in original CBA; provided publicly in revised plan. 20-year benefit period. Divided installation into five stages: installing MDMS. AMI, billing analytics, present web portal and develop analytics, upgrade processes to support remote connect/disconnect, and support of dynamic pricing.

Technology Notes:

AMR to AMI. MDMS and HAN. Total deployment to include 1.3M electric and 850,000 gas meters. FAN and WAN

Policy Notes:

Ameren's application was largely driven by guidelines outlined in the Energy Infrastructure and Modernization Act and the voluntary infrastructure investment program.

Proceeding Notes: Bundled

Stakeholder Engagement Notes: Engaged with the Smart Grid Advisory Council and other commission-created groups

Cost Recovery Notes: Recovery through performance based rates

Qualitative Benefit Notes:

Reliability improvement, enablement of distributed generation, new home services, and plug in electric vehicles, increased customer convenience, increased employee and public safety, job creation, and environmental benefits from reduced emissions.

Other Notes:



Bundled as a smart grid plan, but AMI benefits were described separately

Decision and Outcome Notes:

Initially rejected due to deficiency in CBA; modifications approved in December 2012.

DOMAIN 1	8%	Capital & Financial
DOMAIN 2	92%	Operational
DOMAIN 3	0%	Customer & Other

