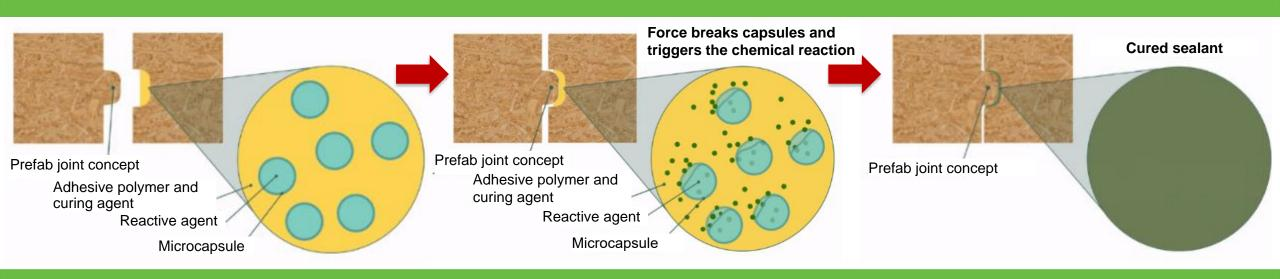
# **Preinstalled Sealant for Prefab Components**



Oak Ridge National Laboratory Diana Hun, Group Leader | Building Envelopes Group Zoriana Demchuk, R&D Associate Staff | Soft Matter Group 865-574-5139, hunde@ornl.gov BTO-03.04.06.97, DE-FOA-0002099

# **Project Summary**

### **Objectives**

- Reduce time to seal joints between prefabricated components at the jobsite
- Develop sealant that is installed at the prefab plant and is pressure activated at the jobsite

<u>Outcome</u>: Low-carbon preinstalled sealant that reduces time and cost to assemble prefabricated components and meet airtightness requirements.

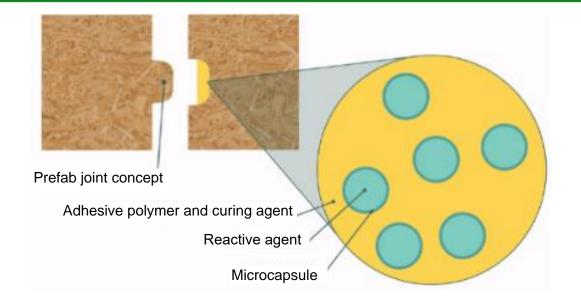
### Team and Partners











### <u>Stats</u>

Performance Period: 10/1/20 to 9/30/23 DOE budget: \$1M, Cost Share: \$250K <u>Milestone 1</u>: Sealant with peel strength> 20 ppi <u>Milestone 2</u>: Sealant that meets specified activation pressure and curing time. <u>Milestone 3</u>: Sealant meets specified activation pressure and curing time, peel strength >20 ppi, and elongation >100%

# Problem

- Prefab construction is increasing because of labor shortage
- Improvements are primarily related to the prefab plant
  - Partial automation in controlled environments
  - Components are efficiently assembled
  - Better assembly and higher quality
- Jobsite
  - Minimal improvements to assembly of prefab components
  - Assembling air barrier system with prefab components is one of the most time-consuming tasks
  - Current methods to seal joints between prefab components
    - Very time consuming
    - Performance is highly dependent on the installer

Sealing mechanism that is installed at prefab plant and triggered at the jobsite will reduce labor and cost and improve airtightness State of the Art Joint Sealing Techniques



Tapes



Caulks and spray foams



Gaskets

# **Alignment and Impact**

- Prefab components used in both new and existing construction
- Airtightness is highly dependent on sealing of prefab joints
- Air leakage responsible for ~4% of US primary energy use

### **Successful preinstalled sealant**

- Installers of prefab panels attain required airtightness w/o applying tape/caulk/gaskets to joints at the jobsite
- ≥2× faster installation at the jobsite than tape/caulk/gaskets
- 50% lower embodied carbon than typical petroleumbased sealants

### EERE/BTO's vision for a net-zero U.S. building sector by 2050

#### Increase building energy efficiency



Reduce onsite energy use intensity in buildings 30% by 2035 and 45% by 2050, compared to 2005

#### Accelerate building electrification

Reduce onsite fossil -based CO<sub>2</sub> emissions in buildings 25% by 2035 and 75% by 2050, compared to 2005

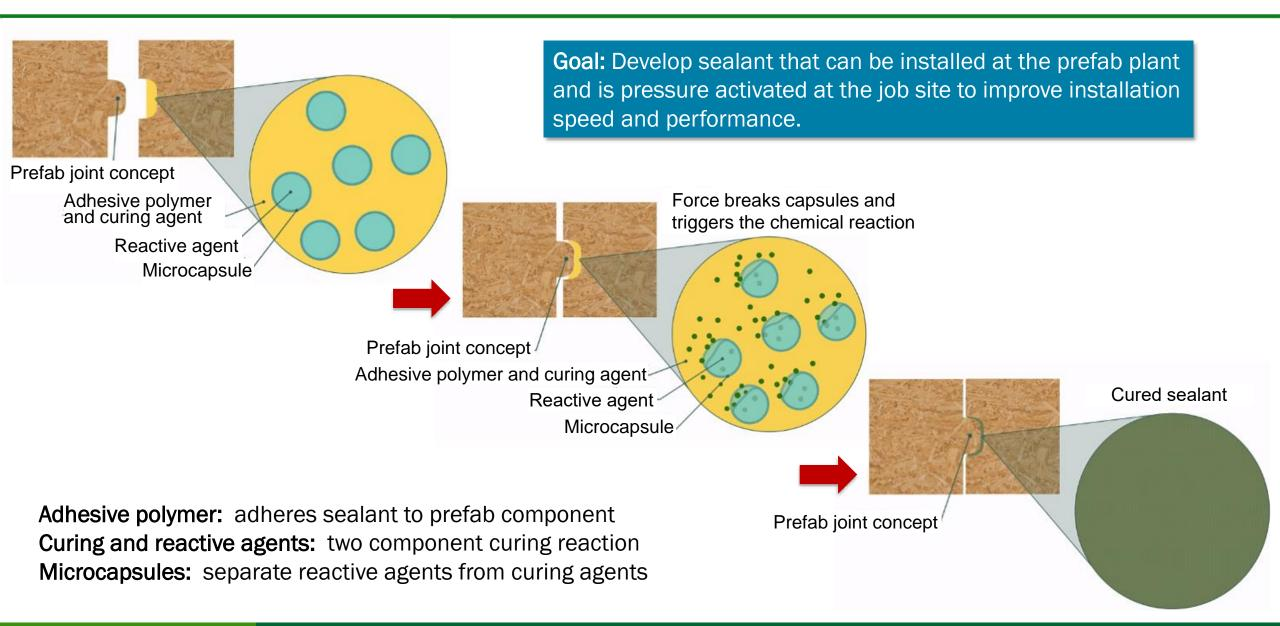
#### Transform the grid edge at buildings



Increase building demand flexibility potential 3X by 2050, compared to 2020, to enable a net-zero grid, reduce grid edge infrastructure costs, and improve resilience.



### Concept



### **Preinstalled Sealant Design**

Set specs with industry partners

Identify curing system

Encapsulate reactive agent

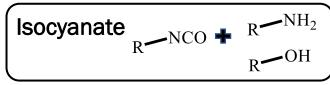
Demonstrate prototype of pressure-triggered sealant

Co-optimize required parameters to meet specs

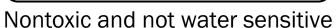
Property	Requirement	Status	
Volatile organic compound (VOC) emissions	Low (<150 g/L)	Met	
Viscosity	~70,000 cPs	Ongoing	
Installation temperature at plant	30 - 100 °F	Met	
Shelf-life after application and before pressure is applied	6 – 12 months	Ongoing	
Tack-free time (ASTM C679)	2 – 3 h	Ongoing	
Activation pressure	25 – 75 psi	Ongoing	
Curing temperature	20 – 80 °F	Met	
Adhesion strength (ASTM D794)	20-30 ppi (60 – 80 °F) in 3 – 7 days 18 ppi (20 °F)	Met	
Service temperature range	-4 – 130 °F	Ongoing	
Max cured elongation (ASTM D412)	> 100%	Met	
Life expectancy	20 years	Ongoing	

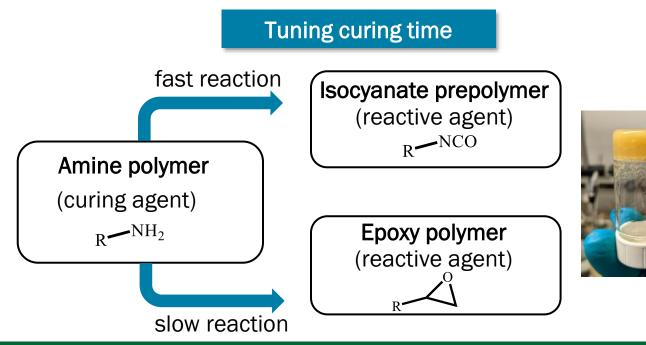
- Goal: two-part system with high adhesion force after curing
- Requirements
  - Commercially available materials
  - Low VOC emissions
  - Tunable curing time
  - Long shelf-life
- Start with prepolymer isocyanatebased formulation
  - Higher adhesion
  - Faster curing rate

### Two-part curing system options



- Epoxy  $\mathbf{NH}_2$
- High adhesion performance
- Use nontoxic prepolymers instead of toxic monomers





### **Challenges, Risks, Validation, Commercialization**

### **Technical challenges**

• Attaining right balance between peel strength, curing rate, and shelf-life

### **Risks and mitigation strategies**

Curing of sealant may be slow in cold conditions

- Use polymer matrix with lower glass transition temperature  $(T_g)$
- Use curing agents with lower molecular weight and higher functionality
- Add catalyst

### Validation

### Feedback from industry partners

- CertainTeed: peel strength, tack free time, rheology, weathering, abrasion resistance, vapor transmission
- Bensonwood: installation on building materials, shelf-life, triggering pressure

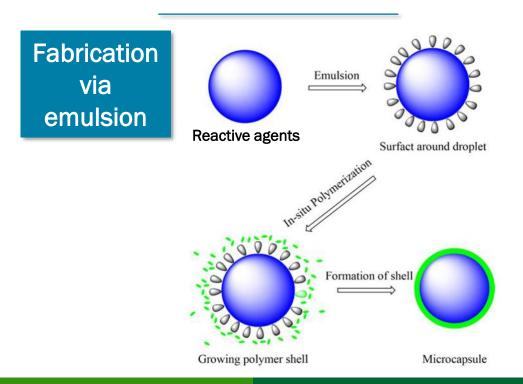
### Commercialization

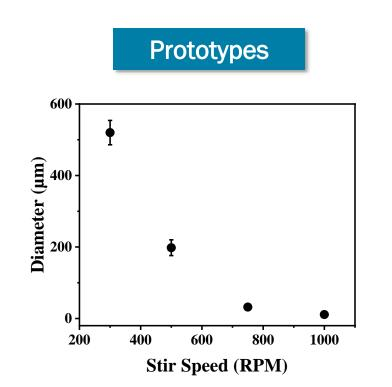
#### Feedback from industry partners

- CertainTeed: scale-up, technoeconomic analysis, commercialization requirements
- Bensonwood: ease of use at prefab plant and jobsite

### **Progress: Encapsulation of Reactive Agent**


- Goal: separate reactive and curing agents to delay curing until force is applied
- Requirements
  - Low cost and feasible
  - Easy to scale-up
  - Narrow distribution of microcapsule sizes
  - Tunable microcapsule breaking force






Demonstrated encapsulation of iso- and epoxy-based reactive agents with tunable diameters

# Encapsulated iso-based reactive agent



Encapsulated epoxybased reactive agent

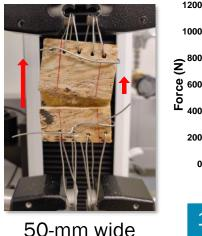


### **Progress: Preinstalled Sealant Fabrication**

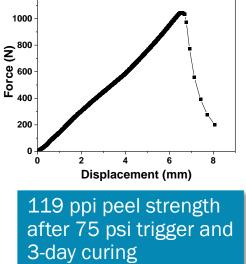



- Microcapsules well-dispersed in matrix, had uniform size, and squeezable
- Sealant formulations had medium viscosity and adhered to multiple substrates (e.g., wood, metal)

# **Progress: Performance of Preliminary Isocyanate-Based Sealant**

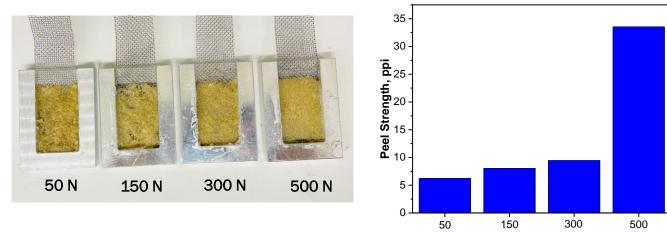


test sample





#### Tailored triggering force by tuning shell thickness of microcapsules



Applied Force, N

- Iso-based sealant
  - High adhesion
  - Fast curing
  - Tunable

Submitted "Force Triggered, Ultra-Adhesive Elastomer" to Advanced Functional Materials journal

 Main drawback: 7-day max shelf life because isocyanate reacted with water vapor that penetrated the microcapsules' shell


# **Progress: Shelf Life of Preliminary Epoxy-Based Sealant**

- Epoxy reactive agent
  - Widely available
  - Nontoxic
  - Not affected by water vapor
- 4 to 12 hours curing time



- Microcapsules still soft/reactive after 45 days
- Very likely that 1-year shelf-life can be attained because the epoxy shell and core are not sensitive to environmental triggers like moisture and light

## **Progress: Adhesion Strength of Preliminary Epoxy-Based Sealant**



Nonoptimized epoxy-based formulation exceeded 20 ppi peel strength target after curing at ambient and 20°F for 21 days

# **Future Work**

- Lower embodied carbon of epoxy-based formulation (out of scope work, 9-month no cost extension)
  - Reactive agent (i.e., epoxy resin) represents 60% of the formulation
  - Replace 50% of petroleum-based epoxy with biobased epoxy
  - Biobased epoxy can be synthesized with economical and readily available feedstocks
- ~60% biobased content  $\rightarrow \geq 50\%$  lower embodied carbon
- Meet specs with low-carbon formulation

### Future Work: Feedback from CertainTeed and Bensonwood

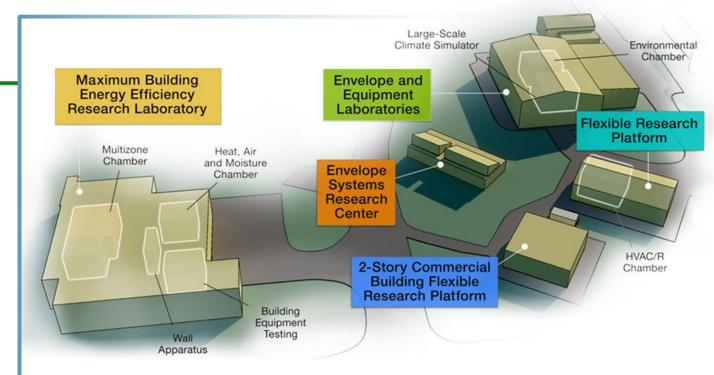
- CertainTeed
  - Validate ORNL's lab results
  - Technoeconomic analysis
  - Provide feedback on requirements for commercialization
- Bensonwood
  - Installation
  - Shelf-life
  - Curing time

## **Publications and Intellectual Property**

- Publications
  - X. Zhao, J. Luo, J. Tian, B. Li, K. Cao, T. Saito, D. Hun, A. P. Sokolov, Z. Demchuk, and P.-F. Cao "Force Triggered, Ultra-Adhesive Elastomer" Submitted to Advanced Functional Materials
  - Future papers on
    - Sustainable Considerations in the Design of Pressure-Triggered Adhesives. To be submitted to ACS Sustainable Chemistry&Eng.
- Intellectual property
  - Preinstalled Sealant for Prefab Components. Non-provisional patent application #17/591,886

# Thank you

Oak Ridge National Laboratory Diana Hun, Group Leader Zoriana Demchuk, R&D Associate 865-574-5139, hunde@ornl.gov



**ORNL's Building Technologies Research and Integration Center (BTRIC)** has supported DOE BTO since 1993. BTRIC is comprised of 60,000+ ft<sup>2</sup> of lab facilities conducting RD&D to support the DOE mission to equitably transition America to a carbon pollution-free electricity sector by 2035 and carbon free economy by 2050.

#### Scientific and Economic Results

236 publications in FY22
125 industry partners
54 university partners
13 R&D 100 awards
52 active CRADAs

BTRIC is a DOE-Designated National User Facility


### **REFERENCE SLIDES**

# **Project Execution**

									_
No.	Deliverables/Milestones	10/31/20 1/31/21 4/30/21	7/31/21 10/31/21 1/31/22	4/30/22 7/31/22 10/31/22	1/31/23	7/31/23	9/30/23	12/31/23	3/31/24
Task	3. Tailor curing time at different temperatures	····							
M3.1	Developed prototype sealants that expand the installation temperature to below freezing conditions; that is, it cures within 7 days at 20°F.								
Task	4. Tailor triggering force								
M4.1	Developed a bench-scale test setup that simulates how pressure will be applied by prefab components to active the chemical reaction between the sealant components. The setup will also regulate the applied force so that the relationship between triggering force and peel strength can be studied and the minimum required force can be estimated.								
M4.2	Developed a pressure-triggered sealant that is activated by the pressure specified in the PRD. Measurements will be collected using the bench- scale test setup that was assembled for M4.1.								
M4.3	Developed a pressured-triggered sealant that meets the activation pressure and curing time specified in the PRD under the guidance from our industry partners.								
Tasl	(5. Increase the robustness of the pressure-triggered sealant				• • • • •				
M5.1	Identified the parameters that need to be tailored to lower the probability that the sealant is damaged during handling. Scenarios that could damage the pre-installed sealant will be identified with input from our industry partners. For example, the sealant could be made more robust by lowering its tackiness so it does not stick to unintended surfaces while the prefab part is moved.								
M5.2	Developed a more robust pressure-triggered sealant that withstands the damaging scenarios presented by our industry partners, has the required triggering pressure and curing time according to the PRD, adhesion strength >10 lb/inch, with the elongation of 100%, and a shelf-life $\geq$ 45 days at ambient conditions.								
Tasl	6. Tailor stretchability of cured sealant								
M6.1	Elongation of the pressure-activated sealant that cured for 2 weeks at 73°F is higher than 100%.							2	2
Task	7. Reduce carbon footprint in pressure-triggered sealant formulations								
M7.1	Identified 2-3 biobased epoxy resins (>50% biocarbon content) that can gel in 24 h at ambient conditions (74 oF) in the specified formulation								
M7.2	Synthesize epoxy-based microcapsules with at least 50 % biobased content and formulate the pressure-trigged sealants using the established recipe						3 3 3 3		
M7.3	Evaluate biobased pressure-triggered sealant properties including sealing capabilities and stability and select the best-performed formulations with a peel strength of at least 10 ppi and shelf-life of 30 days								
M7.4	Optimize the resulting formulation of pressure-trigged sealant to reach the peel strength of $\geq$ 15 ppi and shelf-life of $\geq$ 45 days								
Task	8. Evaluate technology feasibility								
M8.1	Conducted a small-scale trial with at least 10 g of sealant at the prefab plant of one of our industry partners.			2 4 4 4 4					
M8.2	Issued a preliminary techno-economic analysis of the developed sealant.								
M8.3	Conducted a mid-scale trial with at least 50 g of the sealant at the prefab plant of one of our industry partners.		3333					<u>.</u>	
M8.4	Perform a full-scale synthesis of the preinstalled sealant formulation in the amount of 500 g and provide it to our industrial partner							2	2
M8.5	Issued a techno-economic analysis that demonstrates commercialization feasibility for the developed sealant.		8888	388					
M8.6	Perform techno-economic analysis of biobased pressure-triggered sealant and examine the capabilities of biobased sealant to be commercialized								

### Team





Autonomous Self-Healing Elastomers with Unprecedented Adhesion Force doi.org/10.1002/adfm.202006298

ncluding their use in sealants, adhe





Diana Hun

Zoriana Demchuk

Tomonori Saito



Cathy Zhang

William Lentlie



supplying building products

Scaleup and Deployment Material Synthesis 2021 WINNER y affected by the dust on the substrate. The developed elastome **Practical Integration** enable a wide range of applications with enhanced longevity and **CAK RIDGE** BENSONWOOD National Laboratory 40+ years designing Specializes in developing

Hans Porschitz

Jay Lepple

and building sustainable homes

technologies for buildings

WILEY-VCH