**DOE Bioenergy Technologies Office (BETO) 2023 Project Peer Review** 

### Enhanced Feedstock Characterization and Modeling to Facilitate Optimal Preprocessing and Deconstruction of Corn Stover

#### DE-EE0008907 FY19 BETO MultiTopic FOA

### 04-05-2023 Feedstock Technologies Program

### David Hodge Montana State University

This presentation does not contain any proprietary, confidential, or otherwise restricted information

# **Project Overview**

# Challenges

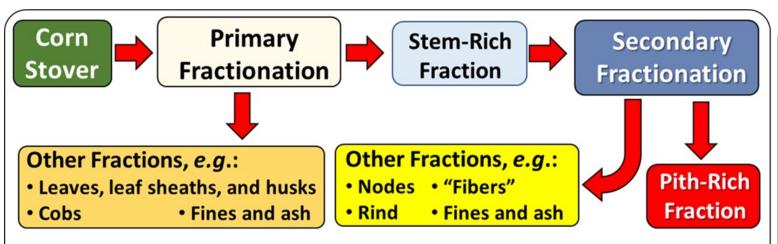
- Chemical and physical heterogeneity in herbaceous biomass feedstocks due to substantial differences in tissue types can contribute to challenges to handling, preprocessing, and conversion in biorefining processes
- How to quantify this heterogeneity and potentially exploit these differences to facilitate more streamlined processing/preprocessing?



# Project Approach

- Develop/adapt technologies for physical fractionation of corn stover
- Develop/adapt new tools for characterization of fractionated corn stover

# **Project Overview**



• Develop Novel Heterogeneity Reducing Fractionation Technologies for Corn Stover

 Understand Relationship Between Preprocessing Conditions and Fraction Properties

#### **Develop and Apply Novel Characterization Tools**

Low-Field <sup>1</sup>H NMR Relaxometry

Different pools of sorbed water

Water Retention Value



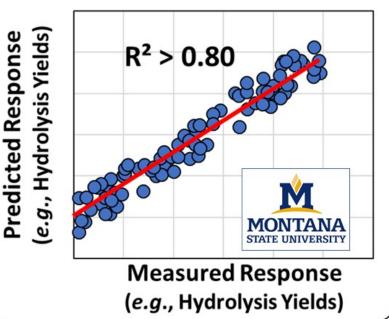
Feedstock hygroscopicity
 MONTANA
 STATE UNIVERSITY

#### Dynamic Image Analysis

- Distributions of particle
- dimensions, classification of tissue types

#### Develop and Validate Robust Models to Assess and Predict Processing Performance

- <u>Preprocessing</u>: Classification of Tissue Type
- <u>Deconstruction</u>: Prediction of Hydrolysis Yields



# **Project Overview**

OBJECTIVE 1: Identify conditions for optimal fractionation using a two-stage physical fractionation

**OBJECTIVE 2:** Assess how physical fractionation impacts properties, partitioning of biomass, and response to processing

OBJECTIVE 3: Develop and validate advanced characterization tools for assessing biomass properties

**OBJECTIVE 4: Develop and validate predictive models based on measurements to relate chemical and physical properties to processing behavior (preprocessing and deconstruction)** 

#### **TASK 1. Initial Verification**

• Work with DOE verification team to define baseline technology readiness level

#### TASKS 2, 4. Physical Fractionation of Corn Stover

- Fractionation by cell type for model development
- Shredding-comminution coupled to fractionation by sieving, air classification

#### **TASKS 3, 5. Characterization of Fraction Properties**

- Chemical composition (polysaccharides, lignin, ash)
- Water-biomass interactions (WRV, TD-NMR)
- Distribution of particle size, morphology, cell types
- Response to pretreatment and enzymatic hydrolysis

#### **TASK 6. Model Development and Validation**

- Correlation of characterized properties
- Development of models to assess preprocessing performance and predict responses to deconstruction
- Model validation in a relevant environment

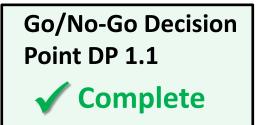
#### TASK 7. Project Management and Reporting

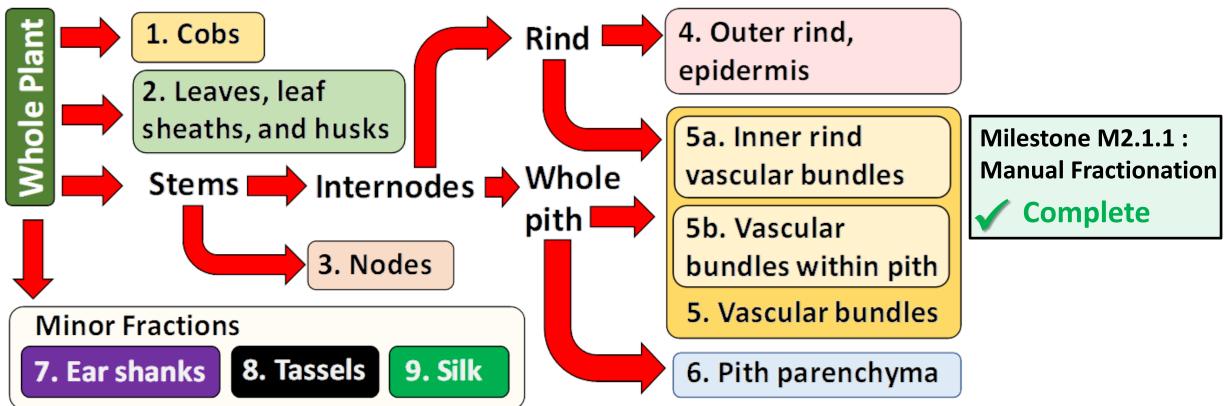
- Reporting submitted
- Participation in FY21 PEER Review

• Task 1: Initial Verification

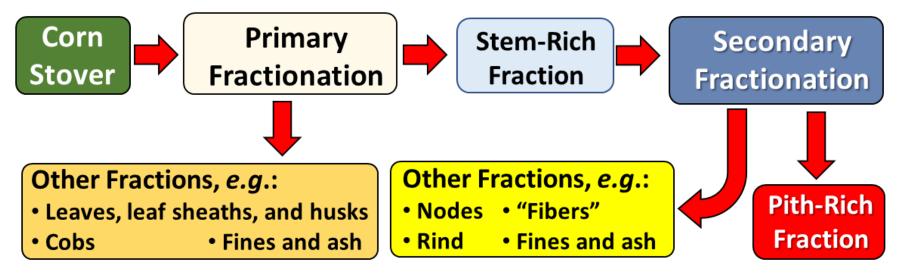
• Work with DOE verification team to define baseline technology readiness level

- Tasks 2, 4 : Physical Fractionation of Corn Stover
  - Fractionation by cell type as reference set for model development



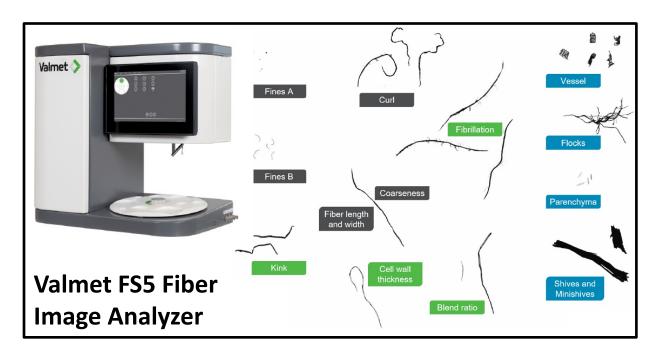


- Tasks 2, 4: Physical Fractionation of Corn Stover
  - Shredding-comminution coupled to fractionation by sieving, air classification



 Primary Classification: Stem separation
 Stem Recovery at >75% yield and purity
 Go/No-Go Decision
 Pith Recovery at >75% yield and purity

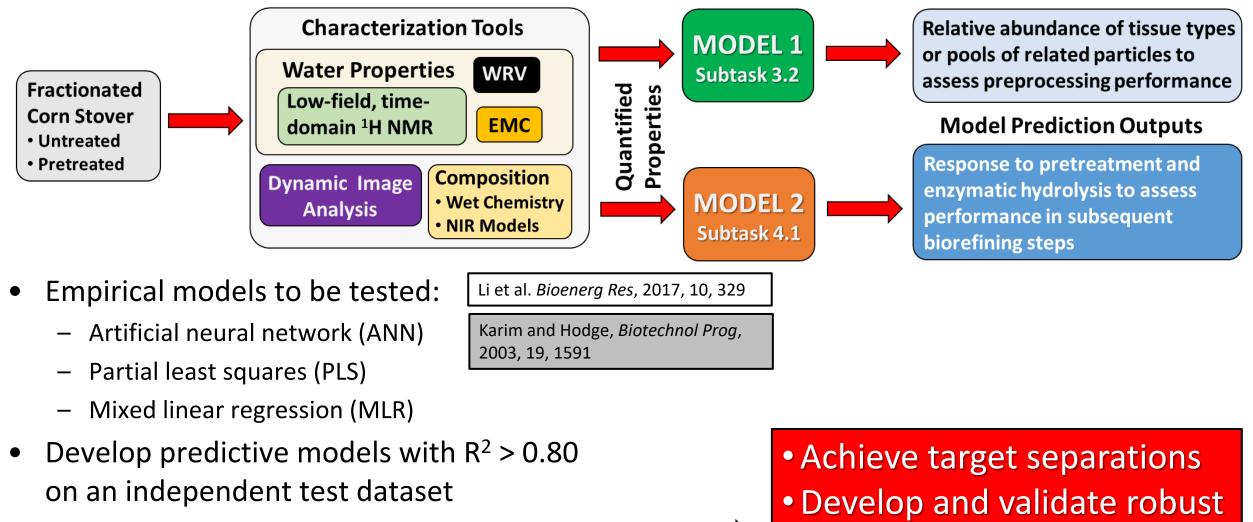
- Tasks 3, 5: Property characterization of physically fractionated corn stover
  - Mass composition and component partitioning
  - Particle size, aspect ratio, and tissue type
  - Characterization of sorbed water in corn stover fractions
  - Assessing response of fractionated corn stover to processing







### • Task 6: Formulate and validate predictive models



predictive models

• End of Project Goal

# 2 – Progress and Outcomes

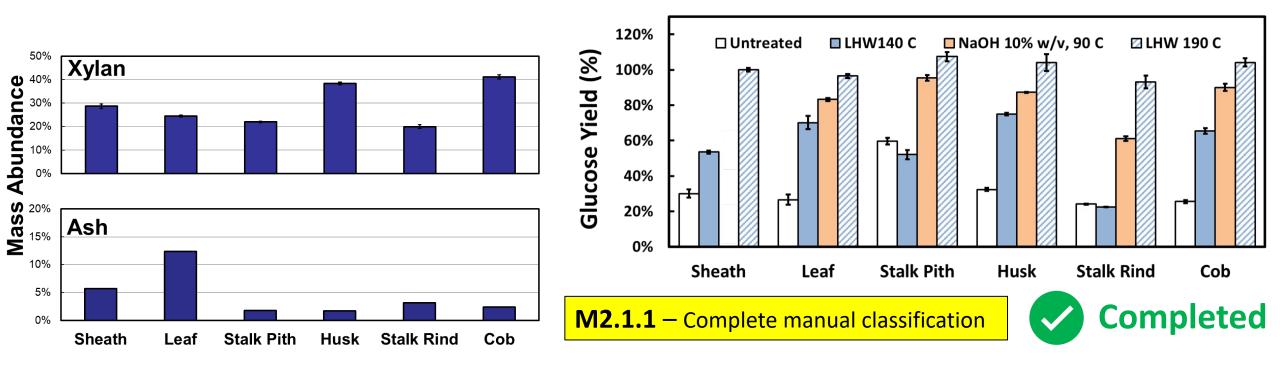
#### Task 2: Physical Fractionation of Corn Stover

| te manual classification to yield 30-100 g samples of anatomical fractions<br>rn stover   |
|---|
| e at least one clean stem fraction that contains a minimum of 75% stems<br>of purity and yield  |
| strate ability to achieve target separations:<br>emoval of >30% of the ash in a high-ash leaf fraction with less than 10%<br>oss of biomass<br>eneration of low-ash (<7%) leaf/husk/sheath fraction<br>eneration of stem-rich fraction at >75% purity and yield<br>eneration of cob-rich fraction >75% purity and yield |
|   |

Subtask 2.1: Manual classification of biomass for use as a reference set

Significant differences in anatomical fractions with respect to:

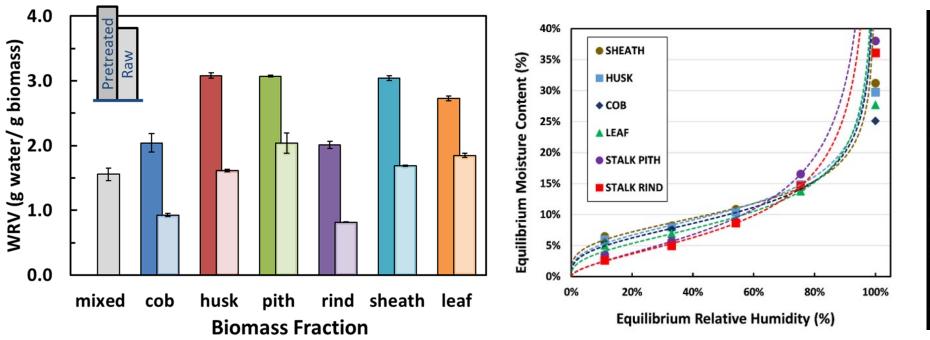
- Composition
- Response to pretreatment and hydrolysis
  - Increasing pretreatment "severity" increases hydrolysis yields



Subtask 2.1: Manual classification of biomass for use as a reference set

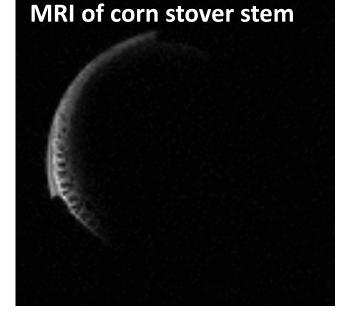
### Significant differences in anatomical fractions with respect to:

- Water sorption
  - Increasing water sorption with pretreatment
  - Water sorption generally corrected to hydrolysis yields

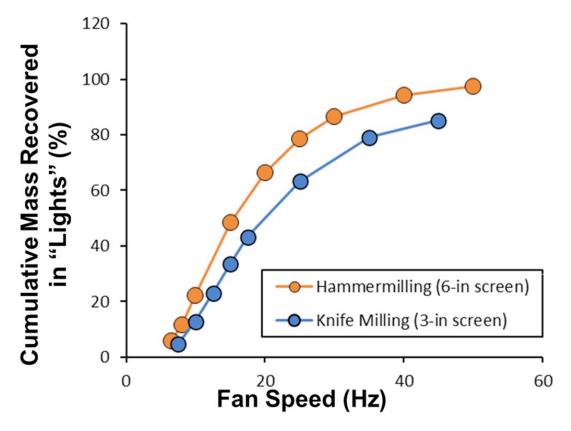


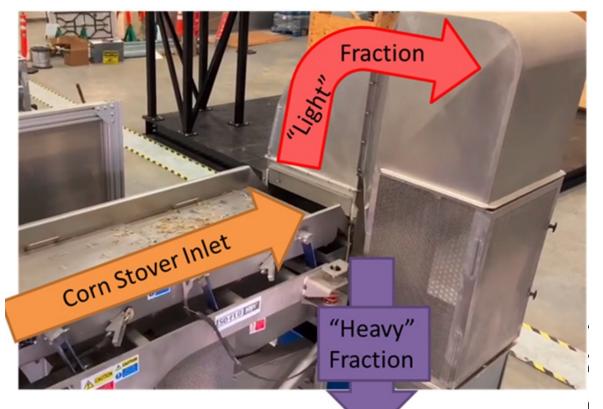
M2.1.1 – Complete manual classification





Subtask 2.2: Air classification for first stage of air classification

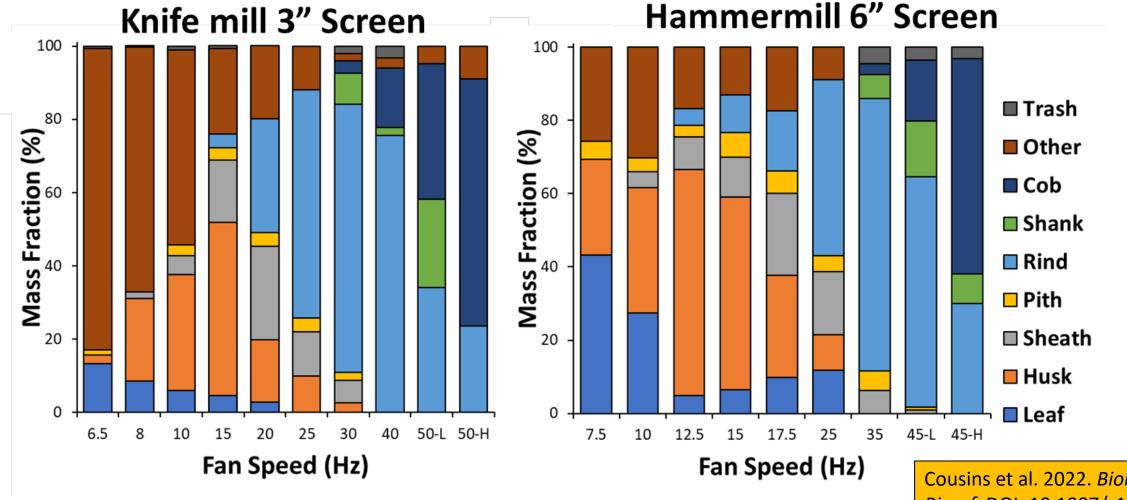




- Corn stover bale subjected to "breaking" followed by hammermilling or knife milling
- Classified by 2X Air Cleaner (Key Technology)
- Manual identification of components recovered

Cousins et al. 2022. *Biomass Conv Bioref*. DOI: 10.1007/s13399-022-03307-1

#### Subtask 2.2: Air classification for first stage of air classification




Cousins et al. 2022. *Biomass Conv Bioref*. DOI: 10.1007/s13399-022-03307-1

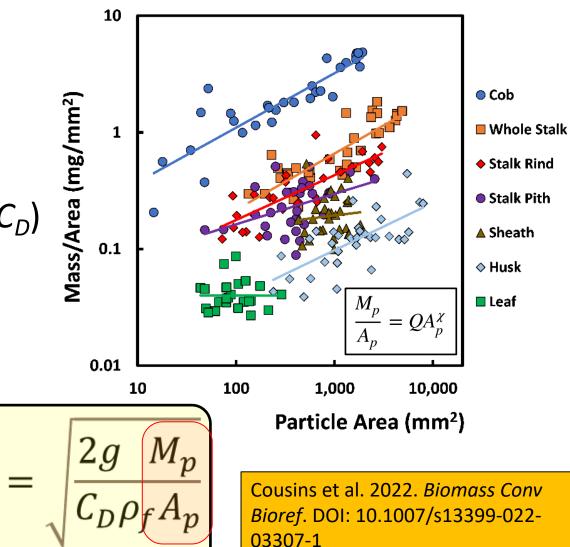
 $u_0$ 

### Subtask 2.2: Air classification for first stage of air classification

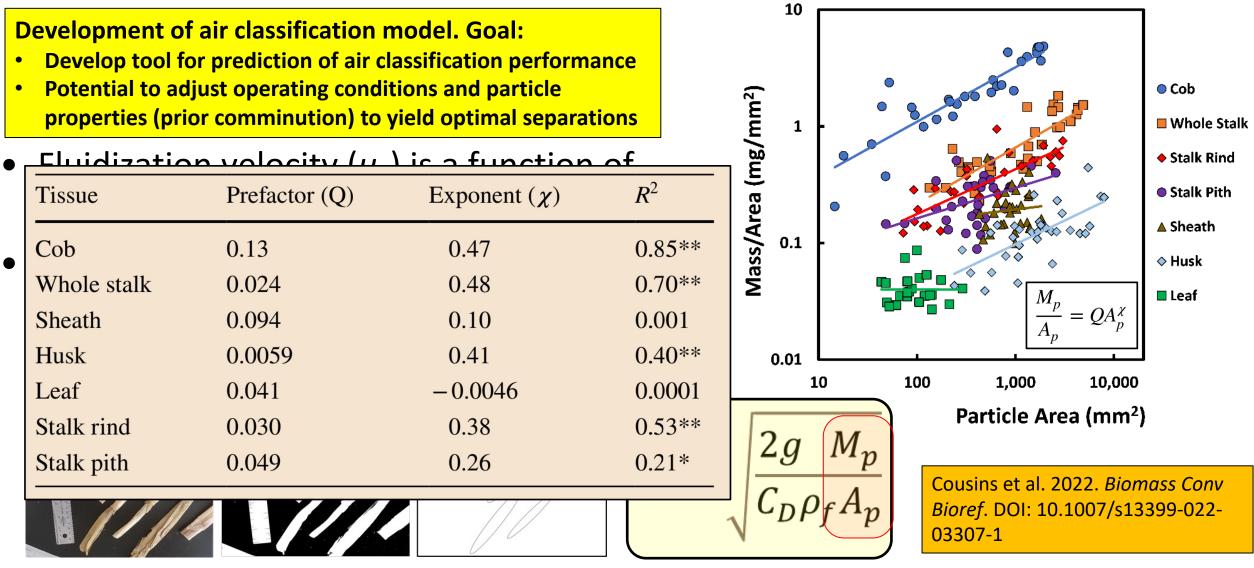
**Development of air classification model. Goal:** 

- Develop tool for prediction of air classification performance
- Potential to adjust operating conditions and particle properties (prior comminution) to yield optimal separations
- Fluidization velocity  $(u_0)$  is a function of mass/area ratio  $(M_p/A_p)$ , drag coefficient  $(C_D)$
- Can use automated image analysis to determine particle area, estimate  $M_p/A_p$



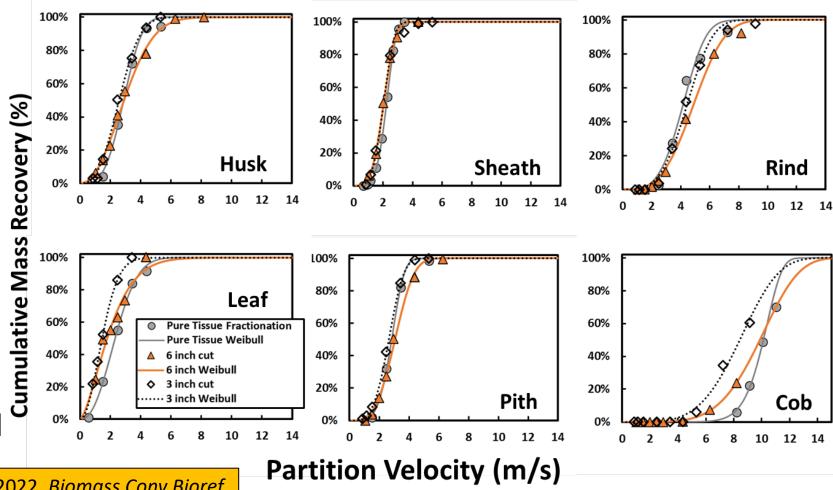


#### Subtask 2.2: Air classification for first stage of air classification



### Subtask 2.2: Air classification for first stage of air classification

- Three experimental data sets
  - Significant differences in particle size distributions
  - Parameters fitted for models for predicting mass partitioning during air classification
  - Differences in partition velocity indicate potential for separation



Cousins et al. 2022. *Biomass Conv Bioref*. DOI: 10.1007/s13399-022-03307-1

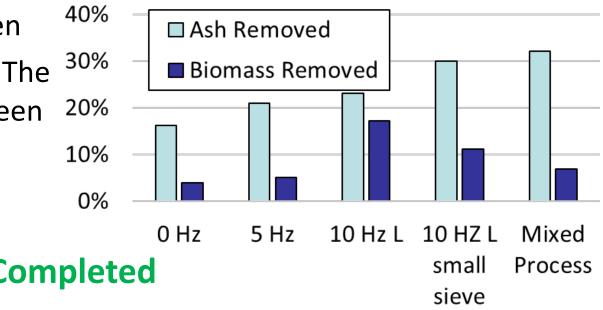
Subtask 2.2: Air classification for first stage of air classification

### Ash Reduction Optimization with a Dirty Bale

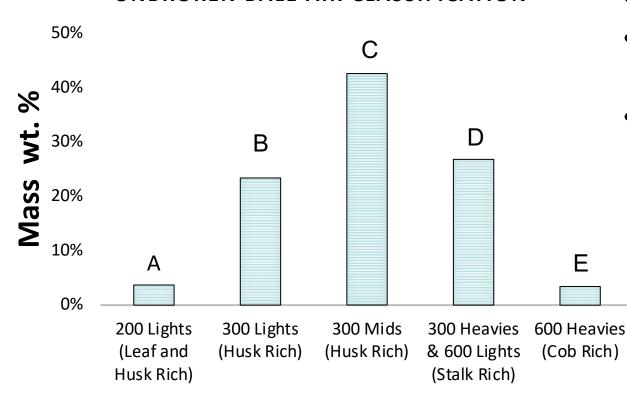
- 10.9% ash content in dirty bale
- 0 Hz air speed but 60 Hz vibration using Key Technologies air classifier
- At 5 Hz and 10 Hz the lights are removed
- The lights at 10 Hz are sieved using 6 mm screen
- The lights from 5 Hz and lower were removed. The <sup>30</sup> heavies at 10 Hz were sieved with 30 mesh screen <sup>20</sup> and the fines (72% ash) were removed.

**DP2.2.1.1** – Demonstrate ability to achieve target separations: removal of >30% of the ash in a high-ash leaf fraction with less than 10% loss of biomass





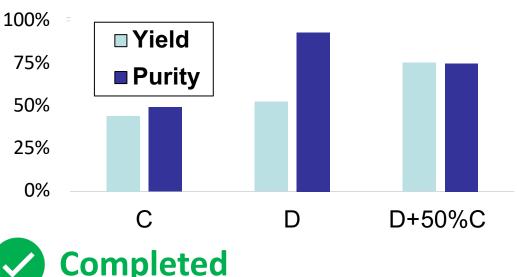
### Subtask 2.2: Air classification for first stage of air classification



UNBROKEN BALE AIR CLASSIFICATION

#### • Total recovery was 98.6 wt%

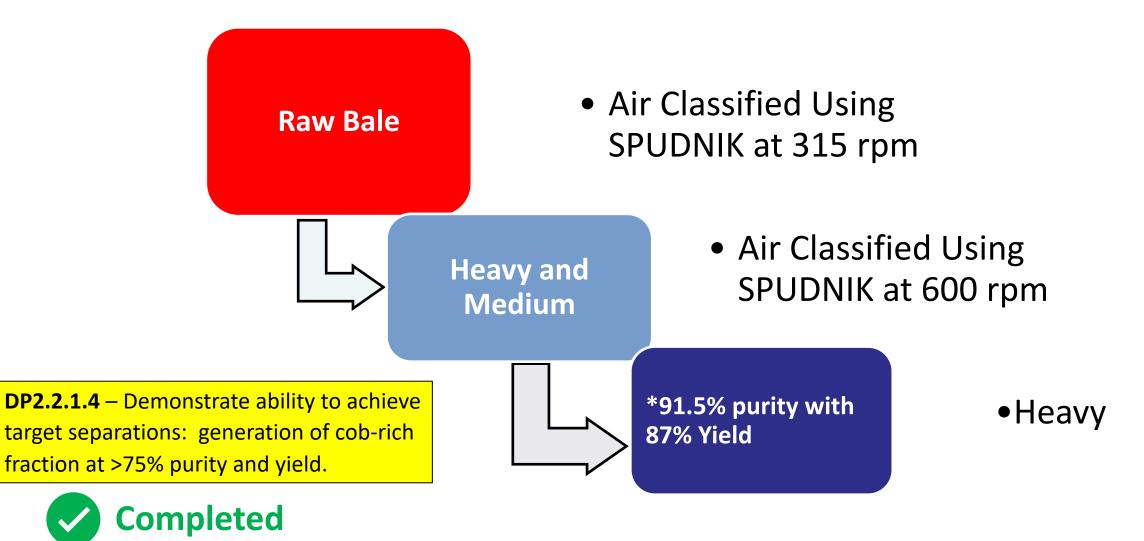
- Fractions defined by fan speed (rpm) of SPUDNIK and nature of resulting anatomical content
- Half of medium from 300 rpm were mixed with lights from 600 rpm



#### **Corn Stalk Purity and Yield**

**DP2.2.1.3** – Demonstrate ability to achieve target separations: generation of stem-rich fraction at >75% purity and yield

Subtask 2.2: Air classification for first stage of air classification



#### Task 3: Development and Assessment of Biomass Characterization Protocols Subtask 3.1: Development of tools for assessing composition and mass partitioning

**M3.1.1** – Determine feasibility of utilizing NIR characterization as supplement or replace wet chemistry compositional analysis

 Significant correlations apparent between many regions within the spectra and properties:

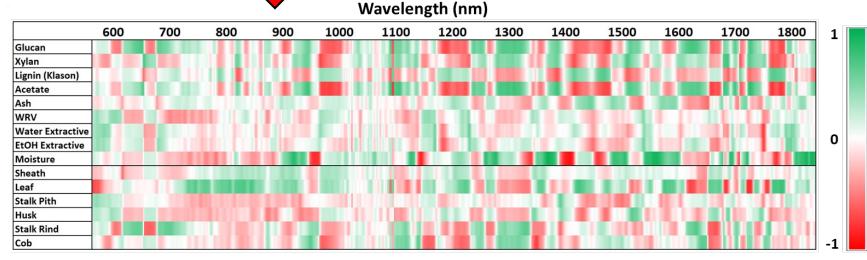
Composition and anatomical fraction Potential to build robust predictive models with this data set

- Developed empirical NIR models utilizing:
  - Partial Least Squares (PLS)
  - Gaussian Process Regression (GPR)
  - Neural Networks (NN)
- Prediction of:
  - Composition
  - Relative abundance of anatomical fraction
- Assessed model performance

#### Cousins et al. 2022. Front Energ Res 10, 836690



Wavelength (nm)

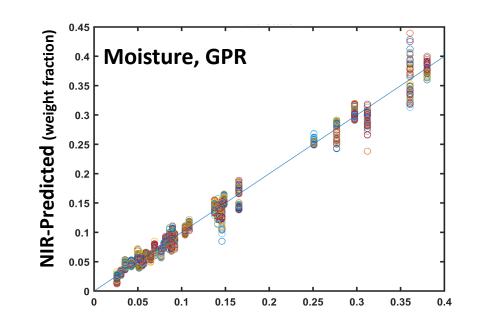


**Correlation Coefficient** 

### Task 3: Development and Assessment of Biomass Characterization Protocols Subtask 3.1: Development of tools for assessing composition and mass partitioning

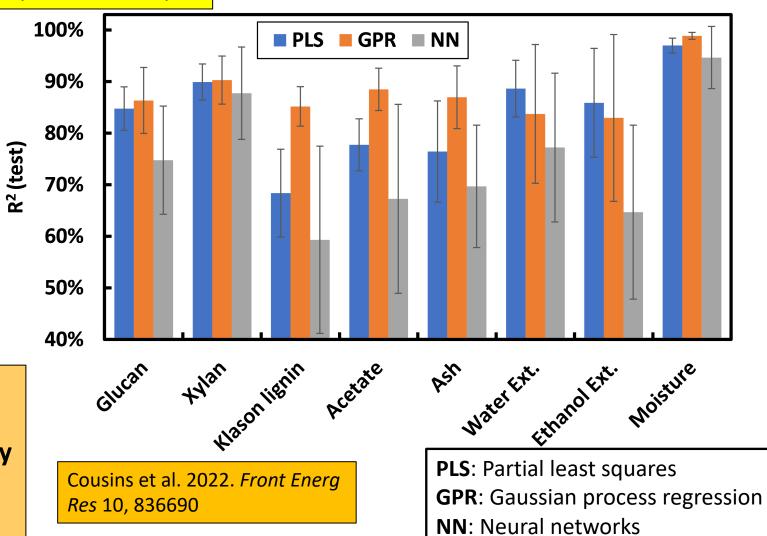
**M3.1.1** – Determine feasibility of utilizing NIR characterization as supplement or replace wet chemistry compositional analysis





Models for predicting <u>composition</u> from truncated NIR spectra developed

- 100 models developed for each category
- R<sup>2</sup> from cross-validation of greater than 80% using project samples



### Task 3: Development and Assessment of Biomass Characterization Protocols

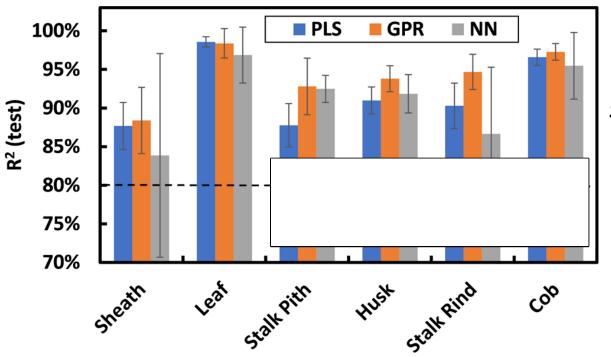
Subtask 3.1: Development of tools for assessing composition and mass partitioning

**M3.1.1** – Determine feasibility of utilizing NIR characterization as supplement or replace wet chemistry compositional analysis

**Completed** 

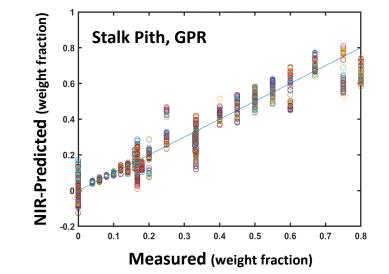
Models for predicting <u>anatomical fraction relative abundance</u> from truncated NIR spectra developed

- 100 models developed for each category
- R<sup>2</sup> from cross-validation of greater than 80% using project samples
- First demonstration of utilizing NIR for plant tissue prediction!



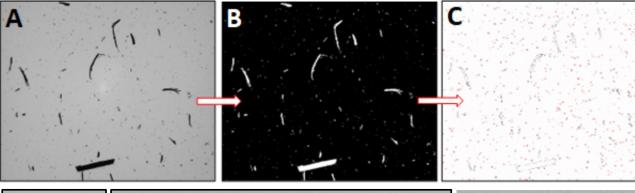
### **Significance**:

- Anatomical composition → mechanical conveyance (improve quality for handling), inform downstream unit operations for air classification
- Improved throughput analytical tool for assessing fractionation performance
- Potential to replace wet chemistry (composition) and/or manual particle classification/assessment

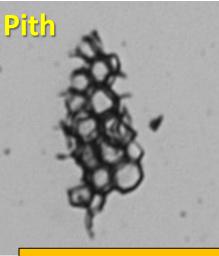


#### **Task 3: Development and Assessment of Biomass Characterization Protocols** Subtask 3.2: Development of tools for assessing and classifying particle morphology

M3.2.1 – Determine feasibility of adapting automated dynamic image analysis for quantification of pith abundance and classification by particle morphology in corn stover







Cousins et al. 2023. *Ind Crop Prod*. 193, 116153

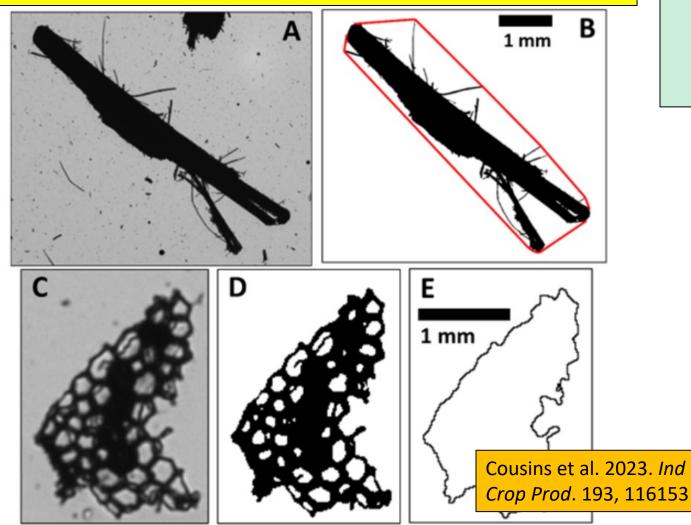
### Goals:

- Automated image analysis coupled with machine learning to classify corn stover particles
  - Assign 18 different features for particles
  - Characterize relative abundance of pith

| Particle Type | Bundle | Parenchyma | Fiber  |
|---------------|--------|------------|--------|
| Area          | 0.33   | -0.075     | -0.25  |
| Perimeter     | 0.27   | -0.18      | -0.094 |
| Width         | 0.31   | -0.18      | -0.12  |
| Height        | 0.23   | -0.25      | 0.028  |
| Major         | 0.38   | -0.31      | -0.069 |
| Minor         | 0.34   | 0.31       | -0.66  |
| Circularity   | 0.38   | 0.31       | -0.70  |
| Feret         | 0.29   | -0.32      | 0.029  |
| Minimum Feret | 0.29   | 0.22       | -0.51  |
| Aspect Ratio  | -0.18  | -0.51      | 0.69   |
| Roundness     | -0.033 | 0.71       | -0.67  |
| Solidity      | 0.43   | 0.25       | -0.68  |
| %Area         | 0.33   | -0.65      | 0.32   |

#### Task 3: Development and Assessment of Biomass Characterization Protocols Subtask 3.2: Development of tools for assessing and classifying particle morphology

M3.2.1 – Determine feasibility of adapting automated dynamic image analysis for quantification of pith abundance and classification by particle morphology in corn stover



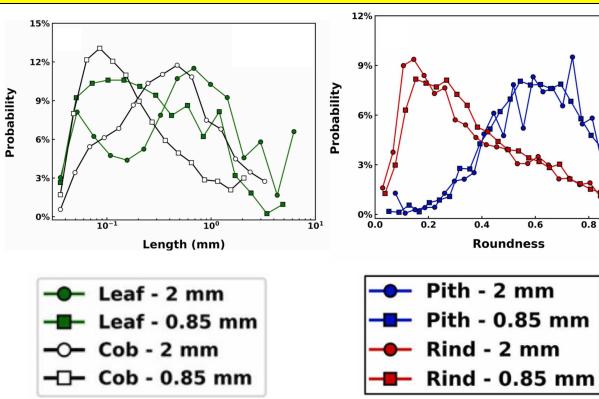
### Goals:

- Automated image analysis coupled with machine learning to classify corn stover particles
  - Assign 18 different features for particles
  - Characterize relative abundance of pith

| Particle Type | Bundle | Parenchyma | Fiber  |
|---------------|--------|------------|--------|
| Area          | 0.33   | -0.075     | -0.25  |
| Perimeter     | 0.27   | -0.18      | -0.094 |
| Width         | 0.31   | -0.18      | -0.12  |
| Height        | 0.23   | -0.25      | 0.028  |
| Major         | 0.38   | -0.31      | -0.069 |
| Minor         | 0.34   | 0.31       | -0.66  |
| Circularity   | 0.38   | 0.31       | -0.70  |
| Feret         | 0.29   | -0.32      | 0.029  |
| Minimum Feret | 0.29   | 0.22       | -0.51  |
| Aspect Ratio  | -0.18  | -0.51      | 0.69   |
| Roundness     | -0.033 | 0.71       | -0.67  |
| Solidity      | 0.43   | 0.25       | -0.68  |
| %Area         | 0.33   | -0.65      | 0.32   |

### **Task 3: Development and Assessment of Biomass Characterization Protocols Subtask 3.2: Development of tools for assessing and classifying particle morphology**

M3.2.1 – Determine feasibility of adapting automated dynamic image analysis for quantification of pith abundance and classification by particle morphology in corn stover



• Image-identified particle features can be used to distinguish anatomical fraction abundance



Cousins et al. 2023. *Ind Crop Prod*. 193, 116153

## Developed combined imaging,

analysis, and modeling methodology:

- Application of quadratic support vector machine (Q-SVM) to correctly classify (99.4% accuracy) pith vs. "fiber"
- First demonstration of automated image analysis for classification of non-wood fibers!

#### Significance:

- Knowledge of particle morphology can inform mechanical process operation (i.e. conveying, pumping) and chemical processing (i.e. reaction/diffusion limitations during hydrolysis)
- Application of this tool for assessing air classification performance

### Task 3: Development and Assessment of Biomass Characterization Protocols

25% RH

574 ms & T, = 621 ms

= 0.251 ms & T, = 736 ms

Completed

Husk log<sub>10</sub> T<sub>1</sub> 75% RH

•T\_ = 0.858 ms & T\_ = 398 ms

•T<sub>2</sub> = 0.210 ms & T<sub>1</sub> = 476 ms •T<sub>2</sub> = 1.25 ms & T<sub>1</sub> = 476 ms 100% RH

•T<sub>2</sub> = 4.10 ms & T<sub>4</sub> = 263 ms

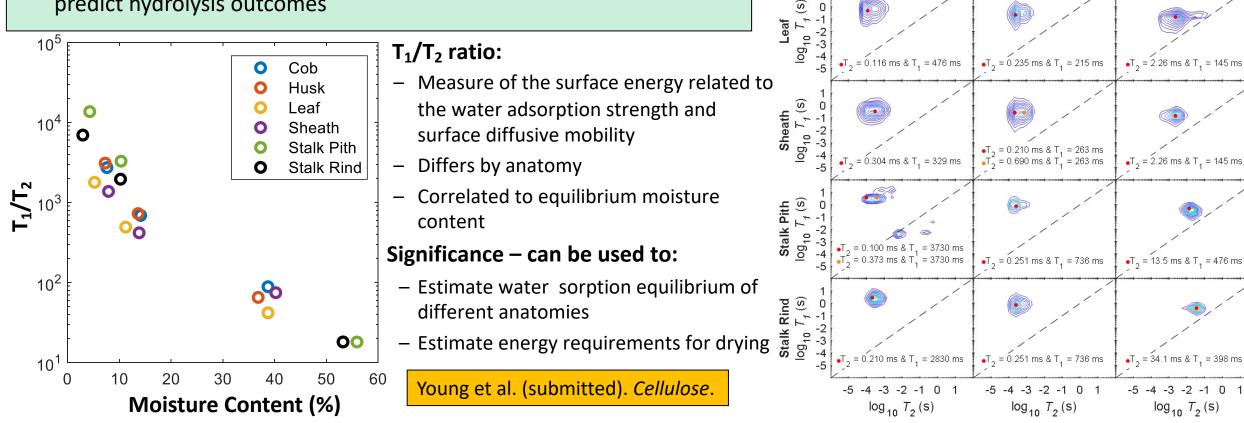
•T<sub>2</sub> = 4.10 ms & T<sub>4</sub> = 145 ms

#### Subtask 3.2: Sorbed Water Properties

M3.3.1 – Generate baseline high-field NMR relaxometry data set for select well-defined corn stover anatomical fractions

#### Goals:

 Correlate molecular dynamics (which indicate water distribution in solvation, adsorbed and pore scale populations) with glucose yields to predict hydrolysis outcomes

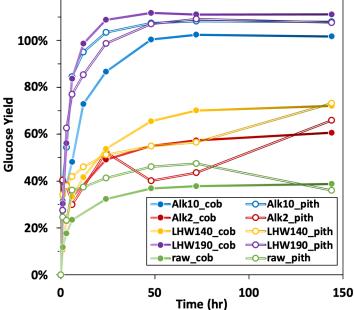


### **Task 3: Development and Assessment of Biomass Characterization Protocols**

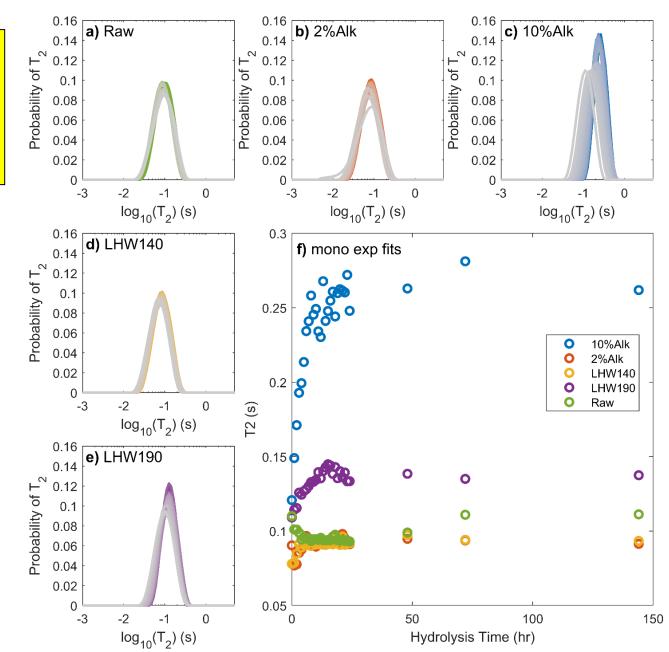
#### **Subtask 3.2: Sorbed Water Properties**

**M3.3.2** – Determine feasibility of utilizing low-field NMR relaxometry as a quantitative characterization tool based on development of significant correlations between NMRdetermined parameters and other quantified properties including pith content and response to enzymatic hydrolysis

Completed - For select pretreatments, low-field NMR can track enzymatic hydrolysis, Significance liquefaction of biomass



120%



#### **Task 5: Characterization of Physically Fractionated Corn Stover**

Completed

Α

**Predicted mass** 

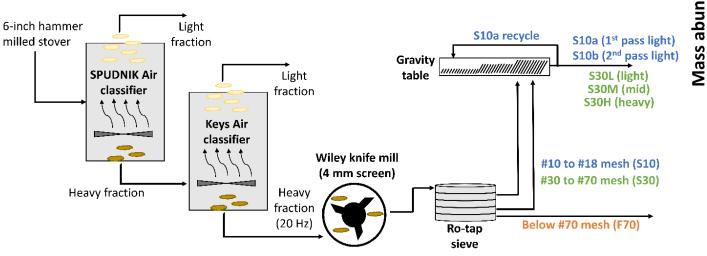
Β

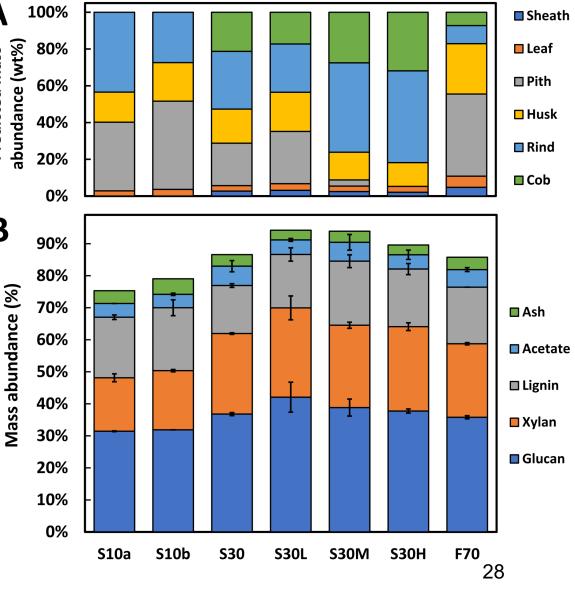
Subtask 5.1: Physical and Chemical Property Characterization

Goal: Generate comprehensive data sets on property characterization and response to processing for fractionated corn stover samples

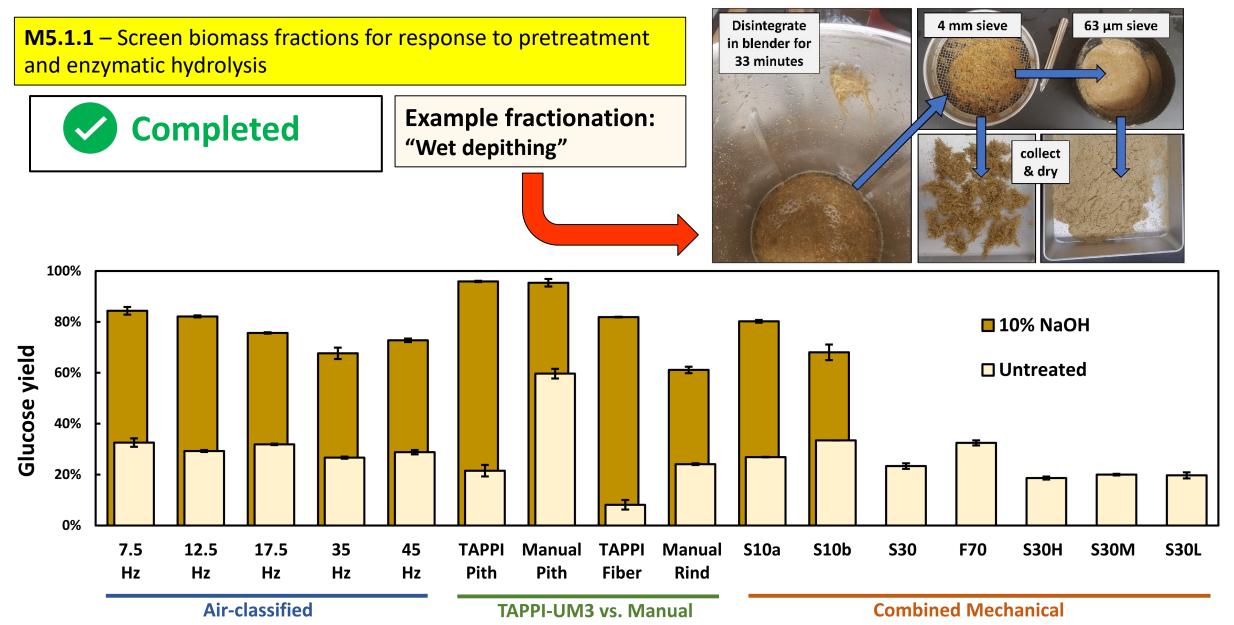
M5.1.1 – Determine complete chemical composition
 characterization profiles of fractionated corn stover.
 M5.1.2 –
 Apply image analysis to determine size and shape characterization
 profiles for fractionated corn stover sample sets

Example fractionation: Integrated air classification, sieving, gravity table





#### Task 5: Characterization of Physically Fractionated Corn Stover Subtask 5.2: Assessing Response of Fractionated Corn Stover to Processing



# 3 – Impact

### • Fundamental knowledge

 Developed comprehensive understanding of how corn stover properties impact preprocessing and conversion processes in a biorefinery, and inversely, how fractionation processing conditions impact the resulting biomass properties

### • Industry impacts

- Developed new analytical tools to better assess and characterize the heterogeneity within corn stover
- Applied these analytical tools in conjunction with empirical models to assess
  preprocessing performance and predict corn stover fraction responses to biorefining

### • Dissemination of project results

- Peer-reviewed publications: 3 published, 1 in review, 2 in preparation
- 10 presentations at national conferences

## Summary

- Demonstrated how physical fractionation of corn stover can yield key processing outcomes:
  - Decreased heterogeneity in chemical and physical properties
  - Ash removal
  - Streamlined processing
- Identified physical fractionation approaches to achieve key processing targets

 Developed and adapted characterization tools and models for assessing physical fractionation performance
 <sup>31</sup>

# **Quad Chart Overview**

#### Timeline

- Project State Date: 10 January, 2020
- Project End Date: 30 September, 2023

|                          | FY22<br>Costed | Total Award |
|--------------------------|----------------|-------------|
| DOE<br>Funding           | \$507,253      | \$1,300,000 |
| Project<br>Cost<br>Share | \$46,010       | \$325,000   |

TRL at Project Start:2TRL at Project End:4

#### **Project Goal**

- Develop "tunable" physical fractionation technologies for corn stover
- Develop new characterization tools for assessing feedstock performance in preprocessing and conversion operations

#### **End of Project Milestone**

Achieve target separations, develop and validate robust characterization tools that either singly or in combination can serve as proxy measurements for enzymatic hydrolysis yields following pretreatment. Provide final report to DOE that includes a summary of the key findings and recommendations from the project.

#### **Funding Mechanism**

DE-EE0008907 FY19 BETO MultiTopic FOA

#### **Project Partners**

• Idaho National Laboratory

# **Additional Slides**

## **Responses for Previous Peer Reviewers' Comments**

"Authors are asked to rank potential for newly defined cleaning/characterization technology to be scaled up for commercial use"

• **Response**: As the project progresses, we will commit to comparing and ranking potential new technologies relative to the benchmark case. While this has not been performed by the project team yet, this will be performed prior to project completion.

"Authors asked to rank the cost of the various commercial options ... This level of cost analysis may be beyond the scope of work for this study. However, it is valuable result for biorefinery design." and "Emphasis on valorizing these fractions would help to understand how much could practically be spent on pre-processing. For example, if the value justifies the extra-cost of pre-processing, or optimization of the down-stream process (can this be quantified?)."

Response: Although technoeconomic analysis (TEA) was not originally proposed for the project, we will commit
to performing TEA characterization of select biomass characterization and fractionation scenarios as one output
of this project. While this has not been performed by the project team yet, this will be performed prior to
project completion.

"It is not clear how the dataset for training or regression and the dataset for testing or validation will set up, such as the data set size, major data variables, modeling evaluation criteria. R<sup>2</sup>>0.8 is required for predictive models. Why 0.8 is a threshold? R2 is not the only criterion to judge the robustness and sufficiency of a model ... a paired test could provide the p-values of correlation significance of these paired variables"

Response: We are developing other models and means of relating characterization results to processing
outcomes. We presented results with respect to the R-squared threshold of 0.8 because this was a target metric
defined in the original FOA that we are addressing.

## Publications, Patents, Presentations, Awards, and Commercialization

#### **Peer-Reviewed Publications**

- 1. Young MC, Nelson ML, Cousins DS, Hodge DB, Seymour JD (submitted). NMR relaxometry characterization of water adsorption in corn stover anatomical fractions. *Cellulose*.
- Cousins DS, Otto WG, Pedersen KP, Rony AH, Lacey JA, Aston JE, Hodge DB (2023). Particle classification by image analysis improves understanding of corn stover morphological evolution during deconstruction. *Ind Crop Prod.* 193, 116153. DOI: 10.1016/j.indcrop.2022.116153
- Cousins DS, Rony AH, Otto WG, Pedersen KP, Hernandez S, Lacey JA, Aston JE, Hodge DB (2022). Predictive models enhance feedstock quality of corn stover via air classification. *Biomass Conv Bioref.* DOI: 10.1007/s13399-022-03307-1
- Cousins DS, Otto WG, Rony AH, Pedersen K, Aston JE, Hodge DB (2022). Near-infrared spectroscopy can predict anatomical abundance in corn stover. *Front Energ Res.* 10, 836690. DOI: 10.3389/fenrg.2022.836690

## Publications, Patents, Presentations, Awards, and Commercialization

#### **Presentations**

- 1. Cousins DS, Otto W, Rony AH, Aston J, Hodge DB, Enhanced Feedstock Characterization and Modeling to Facilitate Optimal Preprocessing and Deconstruction of Corn Stover. (Oral) AIChE Fall Meeting, November 13, Phoenix, AZ.
- 2. Cousins DS, Hodge DB (2022). Particle image analysis informs biomass feedstock quality and processing parameters. (Poster) Symposium on Biotechnology for Fuels and Chemicals, May 1, New Orleans, LA.
- 3. Otto W, Hodge DB (2022). Coupling Characterization Techniques for Analysis of Corn Stover Deconstruction Across Anatomical Components. (Poster) Symposium on Biotechnology for Fuels and Chemicals, May 1, New Orleans, LA.
- 4. Cousins DS, Otto W, Rony AH, Lacey J, Aston J, Hodge DB. (2022). Enhanced Feedstock Characterization and Modeling to Facilitate Optimal Preprocessing and Deconstruction of Corn Stover. (Oral) Symposium on Biotechnology for Fuels and Chemicals, May 1, New Orleans, LA.
- 5. Rony AH, Cousins D, Hodge DB, Lacy J, Aston J. Corn Bale Deconstruction Using Physical Techniques for Improved Anatomical Separation. AIChE Spring Meeting. (Oral). 12 April 2022. San Antonio, TX
- 6. Otto W, Cousins D, Hodge DB (2021). Water Retention Value as a Characterization Approach for Predictive Modeling of Corn Stover Deconstruction. (Poster) AIChE Fall Meeting, November 8, Boston, MA.
- 7. Cousins D, Aston JE, Lacey JA, Hodge DB (2021). Coupled Near Infrared Spectroscopy and Air Classification of Corn Stover for Improved Feedstock Quality. (Oral) AIChE Fall Meeting, November 8, Boston, MA.
- 8. Otto W, Cousins D, Hodge DB (2021). Water Retention Value as a Characterization Approach for Predictive Modeling of Corn Stover Deconstruction. (Poster) SIM SBFC Meeting, April 26, virtual.

36

- 9. Cousins D, Otto W, Hernandez S, Lacey JA, Aston JE, Hodge DB (2021). Modeling the air classification of corn stover anatomical fractions for enhanced feedstock quality. (Poster) SIM SBFC Meeting, April 26, virtual.
- Hodge DB (2021). Enhanced Feedstock Characterization and Modeling to Facilitate Optimal Preprocessing and Deconstruction of Corn Stover. DOE BETO 2021 Project Peer Review, March 10, virtual.