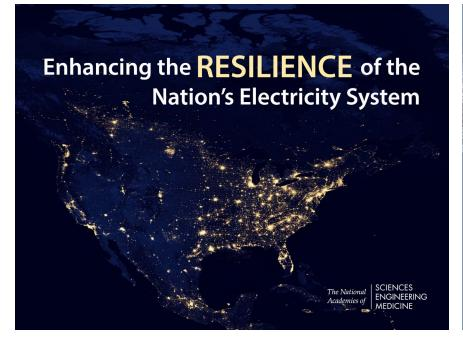
Electric system reliability and resilience: Discussion with the SEAB members July 26, 2022

- Granger Morgan, Carnegie Mellon University
- Anjan Bose, Washington State University
- Sue Tierney, Analysis Group

In our remarks today we will briefly:

- Summarize two National Academies' reports we helped to write.
- Identify strategies to increase electric-system resilience, noting limitations as to how well they will work.
- Note the challenges for better modeling/simulation tools for grid planning and operations in light of increasing uncertainties about the grid of the future.
- Talk about the urgent need for new policies, regulations, and strategies to maintain grid reliability and resiliency.

Two National Academies' studies on the grid





The Future of Electric Power in the U.S.

Download the report at nap.edu/25968

The National Academies of Academies of MEDICINE

2017 https://www.nap.edu/24836

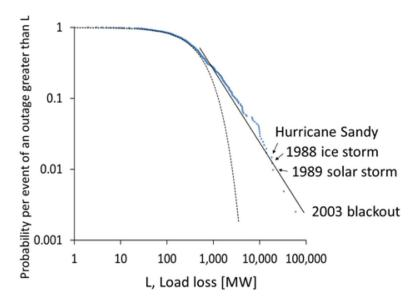
2021 https://www.nap.edu/25968

About the 2017 Study



Congressional request to DOE for the Academies to organize a study to identify technologies, policies, and organizational strategies to increase the resilience and reliability of the U.S. electricity system.

Our focus was wide-area outages of long duration (not the more common short-term outages).



Large, long-term outages occur more often that one might think.

Most visible reminder: Puerto Rico (after Maria)

60 days: 40% power restored 120 days: ~60% restored 180 days: ~90% restored



Resilience ≠ Reliability

Random House Dictionary definition of resilience:

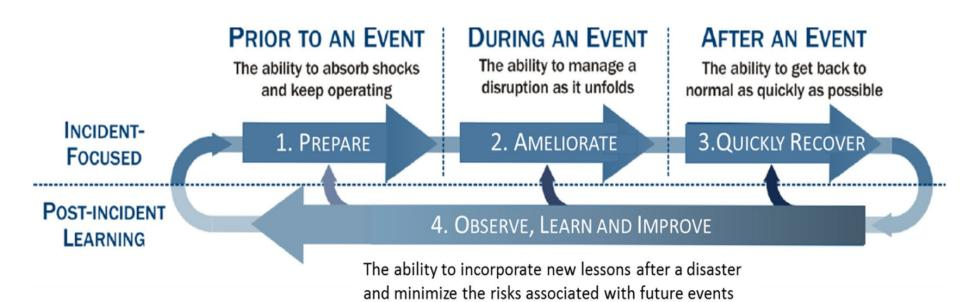
"the power or ability to return to the original form, position, etc. after being bent, compressed, or stretched . . . [the] ability to recover from illness, depression, adversity, or the like . . . [to] spring back, rebound."

A resilient system:

- Minimizes the likelihood of large-area, long-duration outages
- Acknowledges that large outages can occur and prepares for them
- Minimizes their impact while they are occurring
- Is able to restore service quickly
- Learns from the experience to improve future performance.

The Committee's framing of Grid Resilience

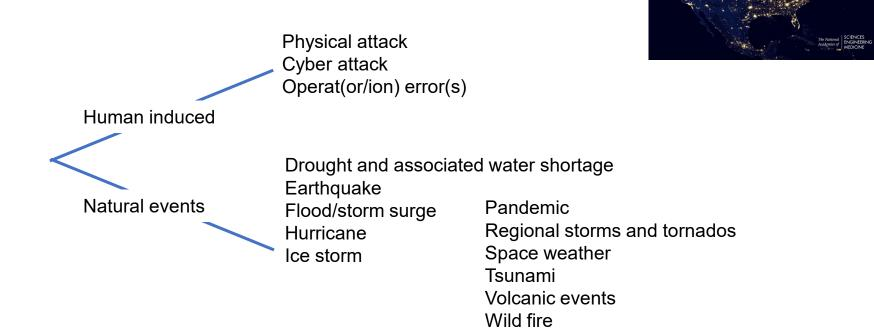
Enhancing the RESILIENCE of the Nation's Electricity System



The NASEM report addresses these various elements of the cycle and identifies strategies to address them.

Framework motivated by Flynn, Foreign Affairs (2008)

Many causes of grid failure



Enhancing the **RESILIENCE** of the

Nation's Electricity System

7

Different causes require different preparation and have different consequences

A few images can make this idea more real:



Examples of strategies for reducing harmful consequences from loss of grid power



Greater attention to assuring the reliably of existing back-up, especially in context of a long duration large area grid outage.





More work on advanced preparations for the use of non-traditional sources of back up.



Make it possible for those with roof top PV to obtain power during outages, and to use hybrid and fuel cell vehicles for distributed backup power



Turning now to the 2021 National Academies' Report

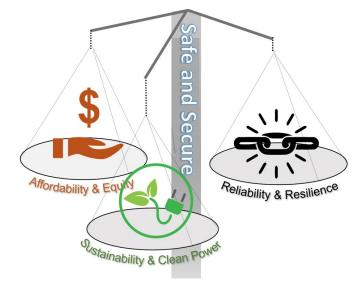
Congressional request to DOE for the Academies to "conduct an evaluation of the expected medium- and long-term evolution of the grid. This evaluation shall focus on developments that include the emergency of *new technologies, planning and operating techniques, grid architecture, and business models*."

We **do not** say how the grid **will** evolve.

We **do** lay out ways it **might** evolve.

We identify the core value of the grid: *continued safe and secure operations* Around this central pillar, other attributes should also be balanced:

- affordability and equity
- sustainability and clean power
- reliability and resilience





2021 Future of Power Report

Our report discusses: drivers of change; legal and regulatory issues; the problem of persistent under investment in electric power innovation; technologies and tools to enable arrange of future power systems; and issues related to creating a more secure and resilient power system.

We discuss five major needs and make 41 specific recommendations.

Our focus today will be on:

- Policy recommendations relating reliability and resilience (Sue)
- Tools for planning and operating for a reliable and resilient grid (Anjan)

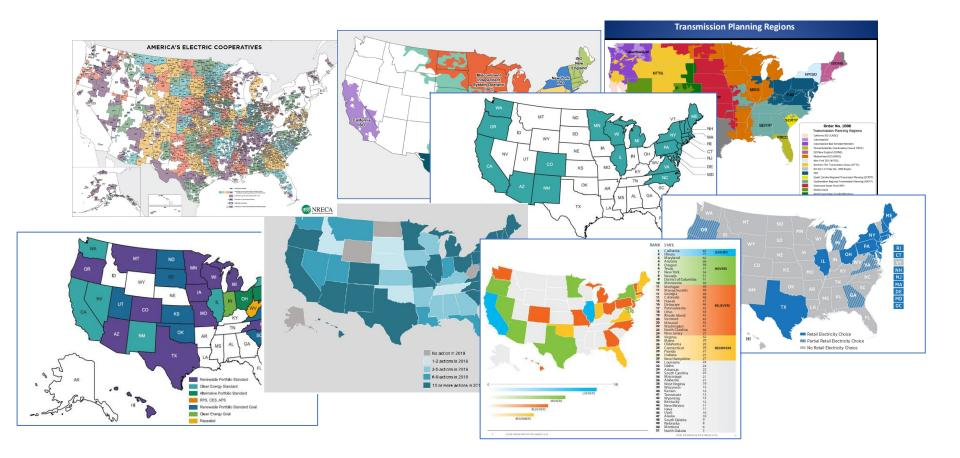
Each of us will also share some of his/her own insights about these issues.



The Future of Electric Power in the U.S. Download the report at nap.edu/25968

> The National Academies of MEDICINE

Mapping "the" electric system





Some policy-related findings from the 2021 report

- The jurisdictional lines between federal v. state regulation in the electric industry have shown signs of increasing tension in recent years, as the industry undergoes significant technological, economic and social change.
- The generation segment is evolving rapidly and will likely continue to do so.
- Transmission planning and expansion have not kept up with the operational and regional delivery needs anticipated in the future electric system.
- Local utility distribution systems are greatly affected by changes at the grid edge, and state regulatory policies and incentives, combined with traditional utility business models, can either enable or frustrate innovation.
- Policy innovation at both the transmission and distribution system levels is critical to enable the vibrant changes needed to assure a low-carbon, reliable, resilient, and accessible power system for the future.




Some policy-related recommendations from the 2021 report

Congress and the states should support the evolution of planning for and siting of regional transmission facilities in the U.S., with changes in federal law to:

- Establish a National Transmission Policy
- Direct FERC to expand on the policy bases for **regional transmission planning**
- Give FERC responsibility to designate new National Interest Electric
 Transmission Corridors and to approve interstate transmission lines in them
- Direct DOE to provide **funds** to states, communities, tribes to enable **meaningful participation in regional transmission planning and siting**.

Note: Infrastructure Investment & Jobs Act:

- Retained and expanded/clarified DOE's NIETC authority
- Clarified FERC authority to issue a permit when a state has denied one in a DOE-designated NIETC context.
 Note: FERC's 2022 NOPR on transmission



Additional policy-related recommendations from the 2021 report

- "State regulators... should accelerate their investigations into what changes in industry structure, security, rate design and other pricing approaches, and market design are needed to align with significant deployment of DER and to address equity issues in energy access and deployment of clean energy technologies."
- A new federal task force should be formed to identify whether any new legislative authority is needed so that the electric industry/regulators can **understand in a timely manner why a significant physical and/or cyber disruption occurred**.
- Congress should authorize FERC to designate a central entity to establish/enforce standards for the **reliability of the nation's natural gas delivery system**.
- Congress should provide federal funding (e.g., loans, grants) to encourage publicly owned utilities (e.g., municipal electric utilities, cooperatives, tribal utility authorities) to **invest in grid modernization**.

Note: Infrastructure Investment & Jobs Act:

- \$3b for smart grid investment and \$5b to fund resilience

Continuing challenges regulation of the grid – for reliability and resilience

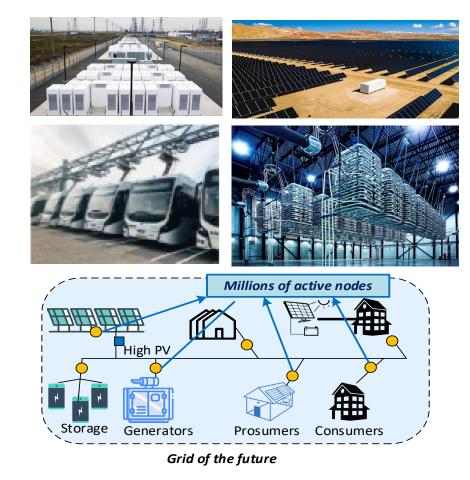


- There is a lot of clear authority for some specific issues but not in terms of directing/guiding/regulating how the many pieces of the increasingly integrated bulk power system/local grids fit together
 - Resilience standards are lacking
 - Consistent reliability standards do not exist relating to fuel delivery, local distribution operations/cyber
 - Generation-related planning remains highly fragmented and disconnected from transmission planning



Technology and tools

- Technology innovation is the *Foundation* of a robust electric grid.
- Key technologies Include:
 - Clean generation
 - Short and long-term energy storage
 - Power electronics, inverters, DC transmission, EVs, microgrids,
 - Advanced grid protection, control, communications, automation and simulation





Download the report at nap.edu/25968

Some findings re: technology and tools in the 2021 report

Clean Generation and Commercialization (5.1, 5.2)

 Government and Industry collaborate to develop, fund and de-risk new and critical technologies essential to the future grid (including generation, storage, and distributed energy technologies with no emissions).

Communication, Automation, and Simulation (5.3-5.8)

- Develop ICT secure and reliable technologies to support enhanced participation from grid connected devices to enable a flexible grid.
- Develop technologies to enable a high-level of automation and resilient system.
- Develop advanced *inter-compatible* simulation tools that can analyze the evolving grid architectures.
- Explore the use of large field experiments for new grid architectures.

Develop Workforce of the Future (5.9, 5.10)

Fund training and retraining of the current and future workforce.

Reliability metrics/calculations

- Generation adequacy
 - One day in 10 years (0.9997) Loss of Load Probability (LOLP)
 - Analytic calculation using probability distributions
 - Monte Carlo simulations using probability distributions
 - Old rule of thumb 15% reserve over max demand
- Transmission Reliability
 - Withstand single contingency (N-1 criterion)
 - Power network simulations
 - Probabilistic methods don't work
- Planning vs Real Time Operation
 - Use worst contingency for operation



Resiliency (for extreme weather)

As Granger noted...

- Resiliency is the ability to recover from outages after an extreme weather (or other) event
- Reliability is the measure of avoiding outages
- Resiliency depends on severity of weather event and restoration readiness
 Additionally:
- All utilities have restoration plans and practice drills
- As of now, there are no standard metrics or calculations for resiliency
- Resiliency depends more on the characteristics of the distribution system than the bulk power system



Challenges due to grid transformation

Generation Adequacy

- Availability characteristics of distributed generation less known (larger variance results in need for more reserve)
- More generators necessitates more Monte Carlo simulations

Network Reliability

- Generation contingencies have to be redefined
- Distribution-feeder contingencies must be added to N-1 lists
- Distribution system must be simulated for contingencies
- Standard models needed for new equipment (inverters, batteries, etc.)





Challenges for resiliency

- Extreme weather events are expected to increase
- Standards for restoration planning will be helpful
 - For pre-storm preparation
 - During storm
 - After storm restoration
- Some resiliency metrics for designing/planning of distribution feeders will be helpful

Standards = more important than math



- The analytical techniques, models and solution algorithms will require R&D and need to evolve
- More important: the adoption of standardized metrics so that everyone in an interconnection uses compatible metrics
- Also important: the standardization of the best models and analytical techniques so that the results obtained from them are compatible across the interconnection
- The bulk power system and the distribution system can no longer be analyzed separately as their impact on each other keeps growing

Insights from 3 CMU studies ...



24

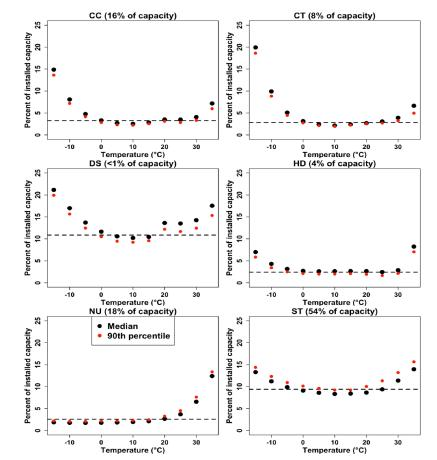
Recent PhD graduate Sunhee Baik (now at LBNL) For a large 10-day blackout during very cold winter weather...: "a sample of 483 residential customers... were willing to pay US\$1.7–2.3/kWh to sustain private demands and US\$19–29/day to support their communities."



Prof. Jay Apt and several of his recent PhD students have done extensive work on generation reliability – focusing especially on natural gas and on temperature extremes.

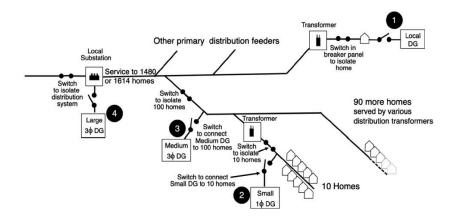
Here is one example based on 23 years of data for 1845 generators in PJM. The results show that by contrast to the usual assumption, outages are correlated.

Source: Murphy, S., Sowell, F., & Apt, J. (2019). A time-dependent model of generator failures and recoveries captures correlated events and quantifies temperature dependence. *Applied Energy*, *253*, 113513.



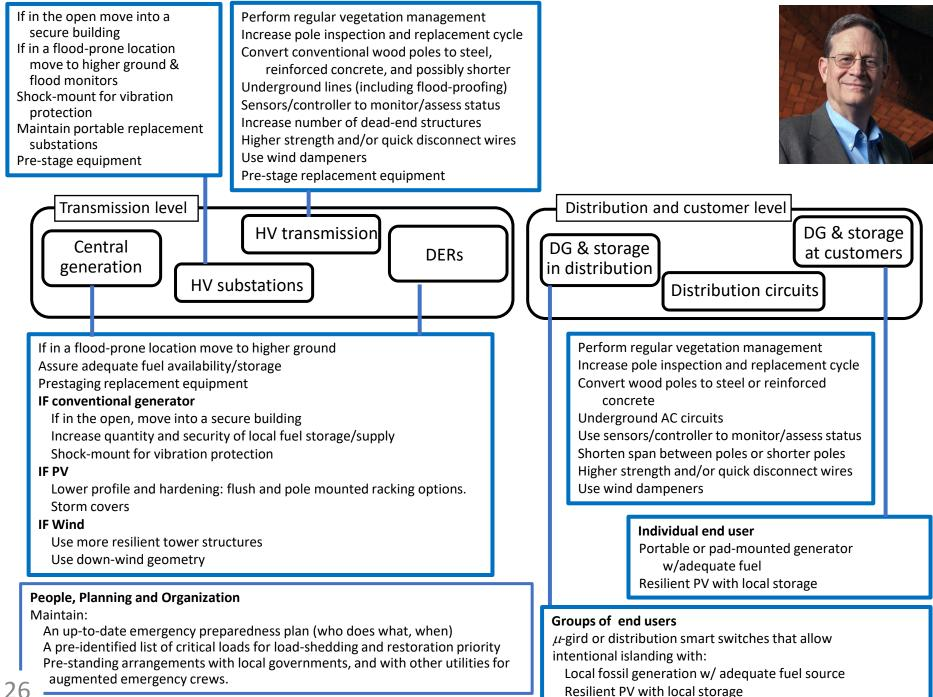
Insights from 3 CMU studies...

PhD student Angelena Bohman (who will join DOE when she graduates at the end of the year) has been working on a variety of issues related to increasing the resilience of the power system.



Working with LBNL she had built a summary and completed a literature review of strategies to improve resilience.

Risk Analysis, Vol. 42, No. 3, 2022	
	DOI: 10.1111/risa.13765
Indiana.	10/10/188.13765
Large Power Outages of	e Strategies to Limit the Impacts of Long Duration
Angelena D. B. L.	
S and D. Bonman ⁽⁹ , ^{1,*} Ahmed A	Abdulla [©] , ² and M. Granger Morgan ^{©1}
during a sin destring per load required (security and 20 days) in others as much as 10 to ado the sin security as power and the sin security power and the sin security power and the sin security to the sin security to the sin security and the sin security to the sin security the sin secu	vectors ever more dependent on the availability of electric power, the from individual and seeal a unarradially to large ortages of law data in the Daving such as outgass, enabled and the set of power we used in the set of the were to rearrest individual and colored and set of the set
-Dea	invitated energy resources; electric power resilience: and the
1. INTRODUCTION	
Most discriptions in electric power service are limited in sequences and duration. These are also due ones and and an anti-sequences and an anti- transfer and an anti-sequence and an anti- transfer and an anti-sequence and an anti- linear programment and an anti-sequence and an anti- linear programment and an anti-sequence and an anti- linear programment and an anti- linear programment and an anti- linear anti-sequence and an anti- any and an anti-sequence and an anti- damentary for an anti- any anti-sequence and anti- any anti- any anti-sequence and anti- any any	cur (National Academic), are possible and do no tential causes of LLD colorAcademic (MA), 2017. The po- tential causes of LLD colorAcademic (MA), 2017. The form of the second second second second form of the second second second second second cause (MA) and the second second second second cause (MA) and the second second second second large cover, transmission system, Such and the second coupled diminished metal second second second (NASEM, 2017). For example, in 1998 as in a form collapsed 770 help voltage transmission functions.
and the second	ers, and left 5.2-million customers across southern



Some summary thoughts:



Although we can identify strategies to enhance resilience, no one knows how effective each will be in the face of the various threats that climate change and extreme events present to the grid.

Unlike short term reliability, there is no adequate metric for resilience.

The only way we know how to assess resilience is through simulation studies. For the most part such studies have not been done. They should be a focus of work undertaken in the coming years by the DOE Office of Electricity.

Some summary thoughts:



While good electric-system reliability data are available, similar not exist for natural gas. Our recent NASEM study recommended that such reporting should be required. (Rec. 3.2)

Modeling and tools to support grid expansion planning will have limited value until existing authorities are expanded (and/or new authorities are established) so as to assure coherent, system-wide planning for both generation and transmission.

This issue will become even more challenging as distributed resources continue to grow.

DOE should give serious thought to what it might do, in coordination with its federal partners, to assure that the needed expansion of authority occurs.