

# Renewable Solar Energy at Rowdy Creek Fish Hatchery

Erika Partee- Natural Resources Director Tim Hoone - Planning Director Jennifer Jacobs - Fisheries Program Manager Jesse Nolan - Tribal Resource Specialist (Fisheries)





 Mission – to exert and protect the inherent sovereignty endowed upon the Tolowa Dee-ni Nation to promote our Tribal identity, and the well-being of our people, community and environment by building a strong foundation managing resources and perpetuating our cultural lifeways and legacy.



TDN ancestral lands extend north to the Sixes River in Oregon, east to the Applegate River drainage in Oregon, south to Wilson Creek in Del Norte California, and west to the sea stacks off the coast.



### Nvn-nvst-'aa~-ta



pertaining to the air, water, ocean, and cultural and other natural resources. The primary function of the Department is to gather data, and to evaluate and make recommendations to the Tribal Council regarding conservation and stewardship projects and policies.

### Rowdy Creek Fish Hatchery





www.tripadvisor.com



www.tripadvisor.com



www.californiathroughmylens.com



www.californiathroughmylens.com



### Project Overview:



Rowdy Creek Fish Hatchery rears and releases Chinook and steelhead supporting fishing opportunities in the Smith River



A reduction in operational costs needed to guarantee long term financial stability



Supplies Salmon in the Classroom and tours to the local schools



Rowdy Creek Fish Hatchery has an average electric operating expense of ~\$25,000 annually



Renewable energy use would contribute to the environmental sustainability



113.88KW Photovoltaic system includes:

· 312 x 365 watt solar panels

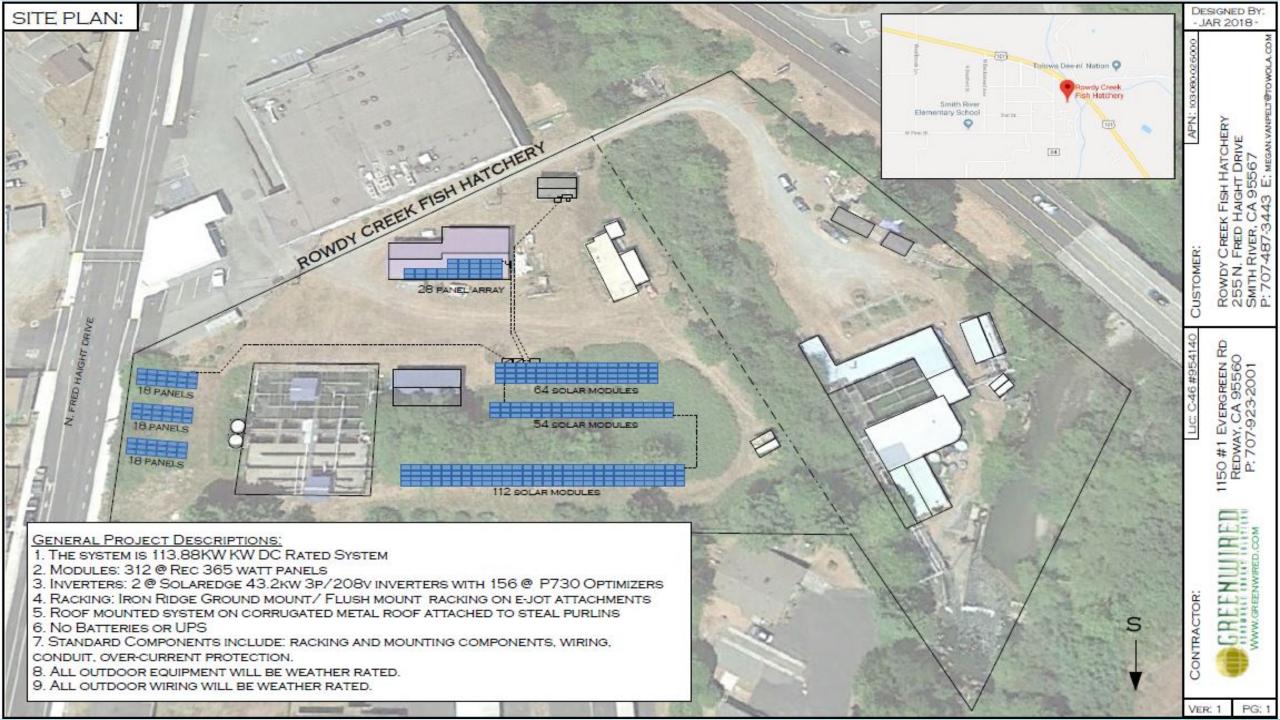
Installation of 28 panel roof mounted system

Installation of 284 panels on 6 different ground mounted solar arrays using ground mount racking system and trenching between solar arrays.

Installation of electric Balance-of-System from arrays to PV inverters

Removal of trees and vegetation in selected areas that will effect solar production.

Installation of landscaping material to impede vegetation growth beneath the arrays post construction and installation of landscaping materials to mitigate potential run off into waterways as a result of construction.



# Progress to Date

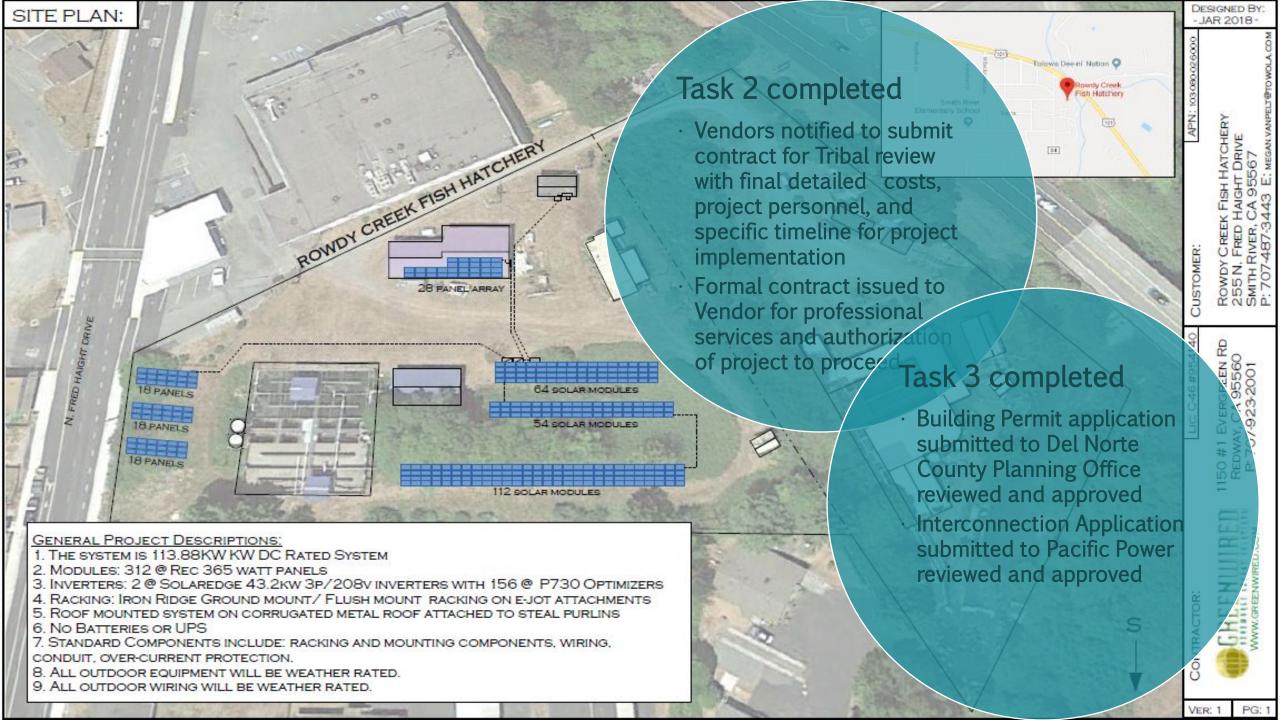
#### Task 1 completed

Completed pre-award negotiation process with DOE

- •Biological Assessment Completed
- •Elevation Certificate Submitted
- Contractor getting under contract
- Tribal administrative and fiscal responsibilities assigned
- Kickoff meeting convened
- OTribal Council informed on project progress







# Task 4 complete d

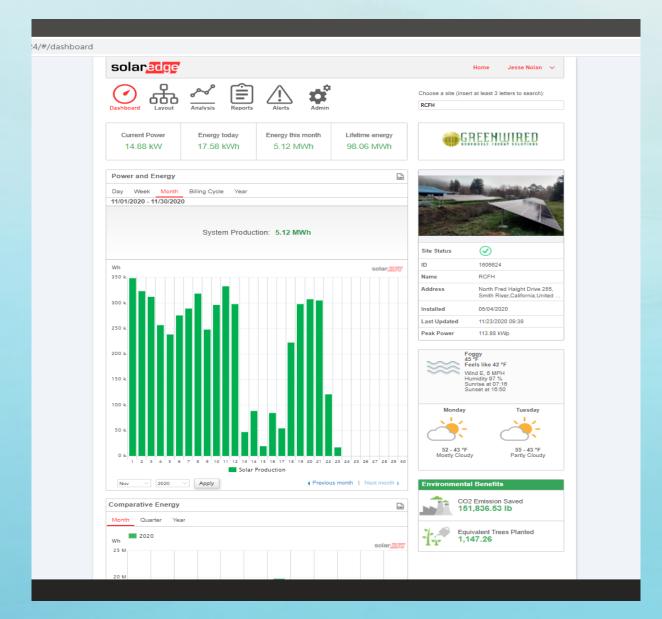
Rowdy Creek Fish
Hatchery project site
ready for project
implementation

- Heavy equipment brought in for removal of blackberry bushes, trees, and grading
- Debris removed from roof of building
- Trenches prepared to accommodate solar arrays





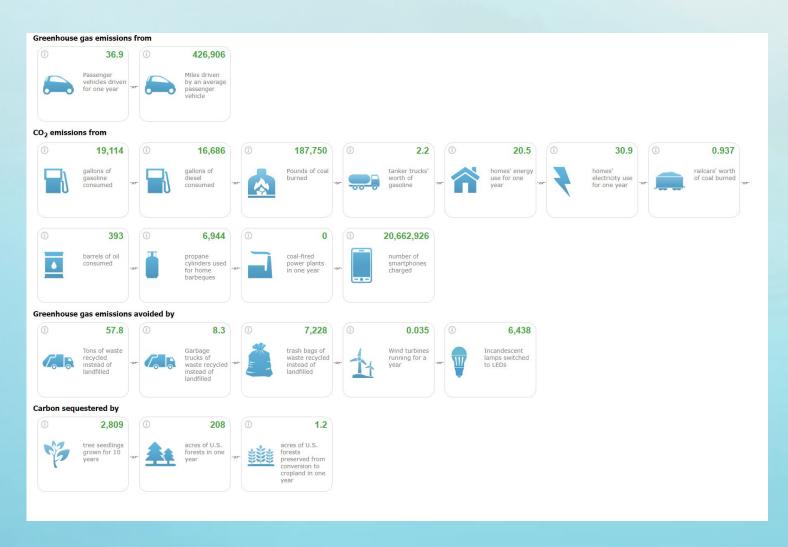
### SolarEdge's Monitoring Portal



Monitoring of the system is conducted via SolarEdge's online platform:

- ➤ Daily Solar Power Generation
- ➤ Monthly Power Generation
- Carbon Emissions
  Saved
- ➤ Equivalent Trees Planted
- ➤ System Overview


# Carbon Offsets Generated By Hatchery Solar



Offsets generated at the Hatchery through November 8<sup>th</sup> are 374,490 pounds of CO2



https://www.epa.gov/energy/greenhouse-gas-equivalencies-calculator




https://www.savetheredwoods.org/blog/forest/collaboration-for-conservation/

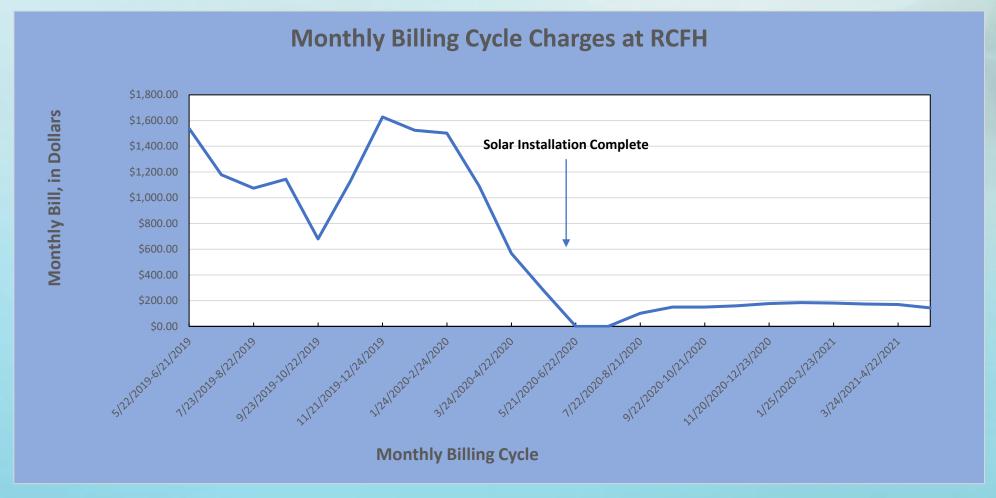
resulted in the equivalent of 2,829 trees planted

The number of trees per acre in a healthy forest vary by forest type, here in the Pacific Northwest the values range from ~50-150, which translates into roughly 28 acres of forest (ranges from 18-58) equivalent in just the first 18 months of the project

### Financial Benefits of Solar

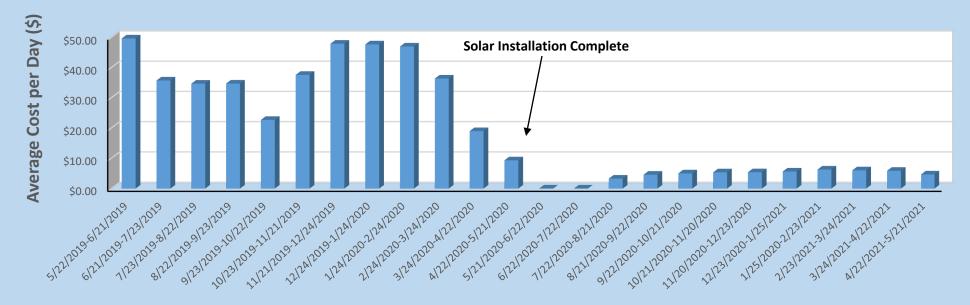


# Monthly Power Bills Pre and Post Solar Installation



Pre solar monthly power bills averaged \$1,110; after installation the average bill was \$132.

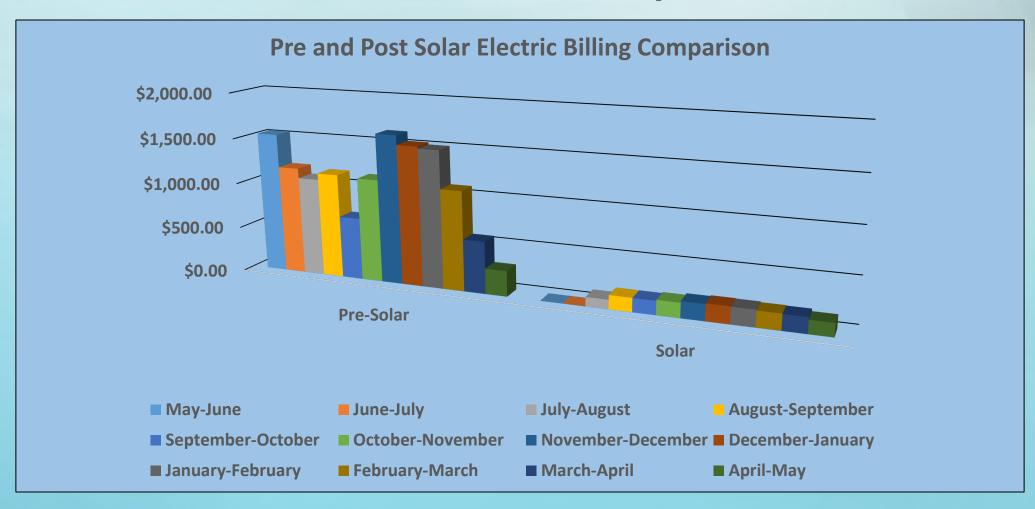




Average Cost per Day, in Dollars, by Billing Month Period, to Operate RCFH

Pre solar daily electric cost averaged \$35.15; after installation the cost dropped to \$4.33.

### Year over Year Comparison



### Financials... The Buck Stops Here

➤ Pre Solar Electric Bill Total: \$13,330.59

> Yearly Electric Bill with Solar: \$1,595.07

> Savings: \$ 11,734.89



www.pinterest.com

#### What Can We Do With The Money Saved On Electricity?

- The money saved by switching to solar can be used to buy fish food – a lot of it!
  - RCFH currently spends ~\$750 per year on fish food.
  - \$11,734.89 money saved by solar\$750 per year food costs
  - = over 15 years of fish food!

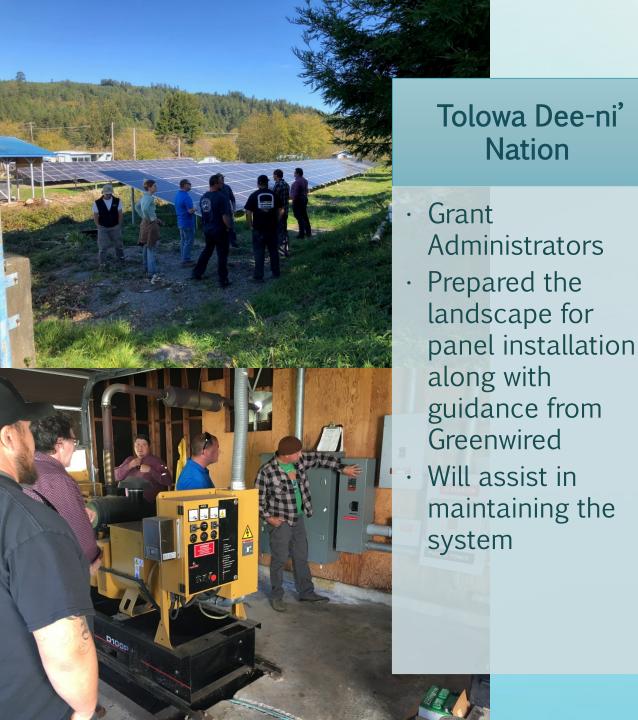
- The money saved could be used for payroll:
  - The hatchery spends ~\$55,000 per year on labor.
  - \$11,734.89 money saved by solar \$55,000 payroll per year
  - =2.1 months of payroll!



https://www.bio-oregon.com/



https://www.pymnts.com/



### Project Participants

#### Rowdy Creek Fish **Hatchery**

· Provided site knowledge to Greenwired

Tolowa Dee-ni'

**Nation** 

· Will assist in maintaining the system

#### Greenwired Renewable Energy **Solutions**

- · Designed and constructed the system
- · Assisted with getting the required permits
- Obtaining interconnection agreement with Pacific Power
- · Assisted with any additional needs required to construct and operate the PV system

### SPECIAL THANKS



## Office of Indian Energy







