Aleut Community Store

Refrigeration Efficiency Retrofit

2021 DOE Program Review
Presenter Patrick Baker, Executive Director

Project Summary Goals

- Replace refrigeration equipment and display cases with an energy efficient refrigeration system.
- Lower cost of energy and maintenance for Aleut Community Store by \$44,385 per year.
- Lower cost of Chill and Freeze goods by 10%

Project Estimate	Budget	Actual
Federal Funds	494,458	494,458
Local Cost Share	501,531	599,670
Total	995,989	1,094,128





TRIBAL GOVERNMENT OF SAINT PAUL



Tribal Stats				
Local Members	390			
Employees	80			
Economy	Fishing/Tourism			
Annual Budget	\$14M			
Government	50%			
Retail Sales	35%			
Construction/Maint	15%			
Offices	St. Paul & ANC			
Diesel, \$/gallon	\$3.65			
Electric, \$/Kw	\$0.49			

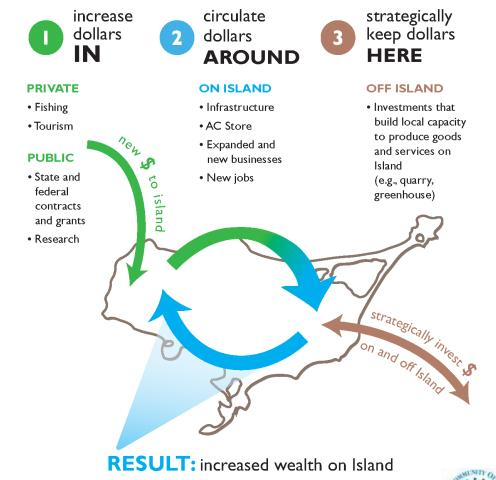
"Healthy Resilient People Working Together"



Store Acquisition 2017

- Self-Determination
- Increase Tribal Self-Sufficiency
- Coordination with Other Community Programs
 - Greenhouse, Reindeer, Food Bank
- <u>Economic Development</u>
- Business Diversification
- Growth
 - Expansion into Grocery, Hardware, Fishing Supplies
- Retain Economic Values
 - Jobs, Administration, Assets, and Earnings
- Improve Quality of Life
- More Product Offerings
 - Health and Home Improvement Sections
- Enhance the Facility & Shopping Experience
- Jobs with Benefits and Career Opportunities
- Building Customer Service and Community Pride

3 STEPS for BUILDING a POWERFUL LOCAL ECONOMY



Project Location





Project Location

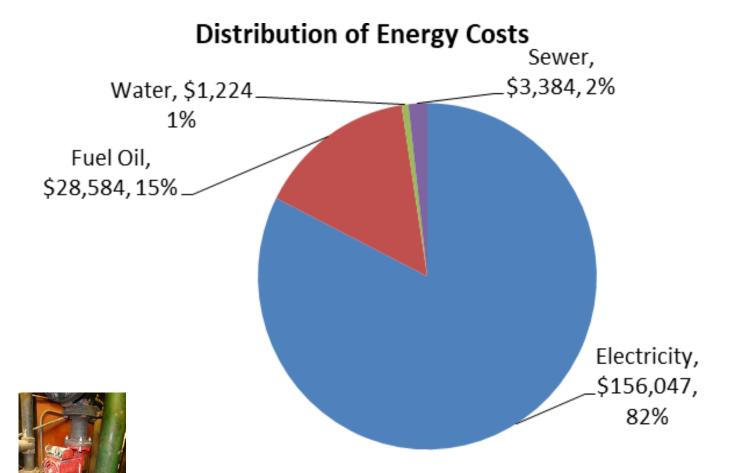








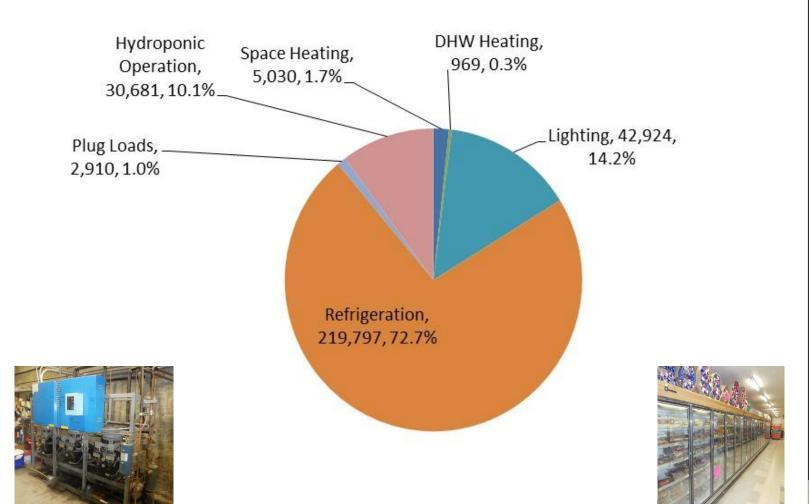
Aleut Community Store – Energy Audit





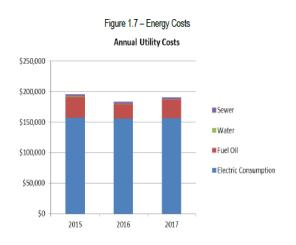
Aleut Community Store – Energy Audit

Distribution of Electric Consumption (kWh)

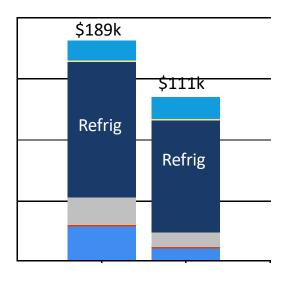




Aleut Community Store – Retrofit Cost/Benefit



Baseline Utility Data					
		Consumption	Annual Cost		
	Electricity (kWh)	302,132	\$156,047		
Aleut	Fuel Oil (gallons)	7,405	\$28,584		
Community Store	Water	< 120,000 gal	\$1,224 min.		
	Sewer	not measured	\$3,384		
	-ti-	Building Total	\$189,239		



	Installed Cost	Energy & Maint. Savings	Simple Payback (yrs.)
HVAC related	\$133,800	\$13,020	10.3
Lighting	\$23,349	\$9,654	2.4
Envelope	\$90,966	\$6,831	13.3
Refrigeration	\$814,270	\$48,319	16.9
Totals	\$1,062,385	\$77,824	13.7

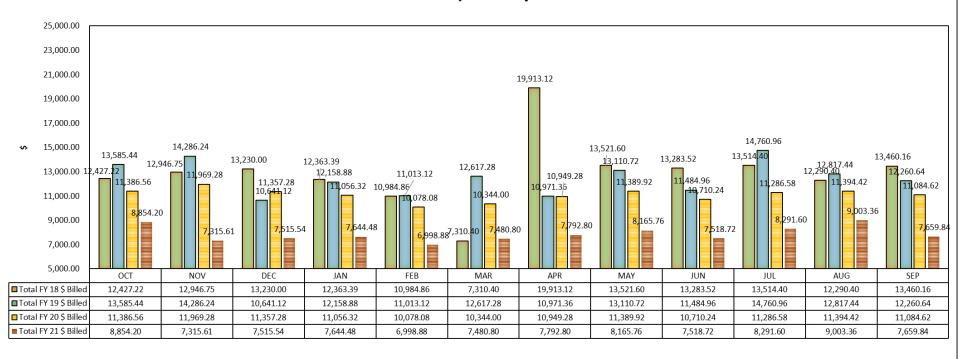
Project Status & Results

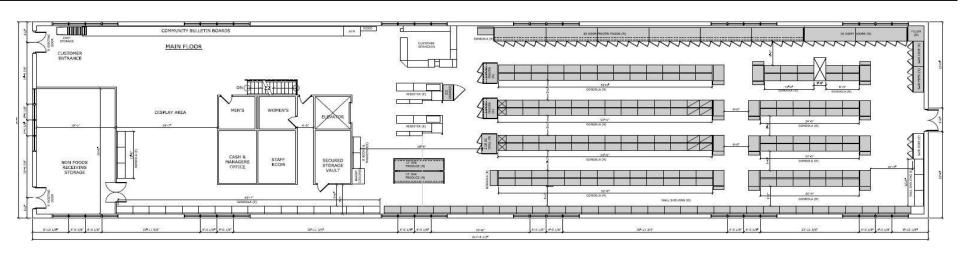
September 30, 2021: 99% Complete (Monitoring)

Store Electric by Fiscal Year					
Fiscal Year	Annual, \$	Annual, Kwh	S	avings,\$	Savings, %
FY18	150,574	307,294			
FY19	144,755	295,417		5,820	3.9%
FY20 (LED Project)	127,805	260,827		16,949	11.7%
FY21 (Refrig Project)	89,069	181,773		38,736	30.3%
Refrigeratin & LED			\$	55,686	
Electric Rate Remained Same @ \$0.49/kwh					

Store Fuel by Fiscal Year					
Fiscal Year	Annual, \$	Annual, Gal	Savings, \$	Savings, %	
FY20	35,703	9,782			
FY21 (Refrig Heat Recovery)	26,697	7,314	9,006	25.2%	
Fuel Rate Remained Same @			at NEW		

ALEUT COMMUNITY STORE ELECTRIC, KWH/COST





















Challenges & Lessons Learned

- 2018/2019 Gov't Shut Down
- Logistics
 - Remote Location
- Relocation of Heating Loop
 - Rehab Expanded Scope
 - Asbestos
- COVID19
 - 14-day Quarantine
 - Distancing
 - Cleaning
 - Airline Bankruptcy



