


Office of ENERGY EFFICIENCY & RENEWABLE ENERGY

Separate Sensible and Latent AC System



Oak Ridge National Laboratory Kashif Nawaz (Group Leader- Multifunctional Equipment Integration) 865-241-0792, nawazk@ornl.gov

Project Summary

<u>Timeline</u>:

Start date: October 2019

Planned end date: September 2022

Key Milestones

- Development of coated heat exchanger with at least 30% reduction in footprints
- 2. Demonstration of SSLC system based on DCHX with at least 20% higher COP

Budget:

	DOE funds	Cost share
FY20	250K	50K
FY21	270K	50K
FY22	300K	100K

Key Partners:







Project Outcome:

- Novel SSLC compatible for small scale deployments with unprecedented performance
- Demonstration of the system in a residential and light commercial platforms with 20% higher COP compared to the state-of-the-art technology.

A novel SSLC deployment for moisture management for improved efficiency and reduced CO₂ emissions (direct and indirect)

Project Team


- Oak Ridge National Laboratory
 - Kashif Nawaz (Sr. R&D staff)
 - Kai Li (R&D staff)
 - Lingshi Wang (Post Doc associate)
 - Kyle Gluesenkamp (Sr. R&D staff)
 - Ahmed Elatar (R&D staff)
 - Tony Gehl (Senior technical professional)
 - Zhenning Li (Post Doc associate)
- Johnson Controls Inc.
 - Roy Crawford (Executive Director R&D)
- Purdue University
 - Ming Qu (Associate Professor)
 - Tomas Venegas (Graduate Research Assistant)

















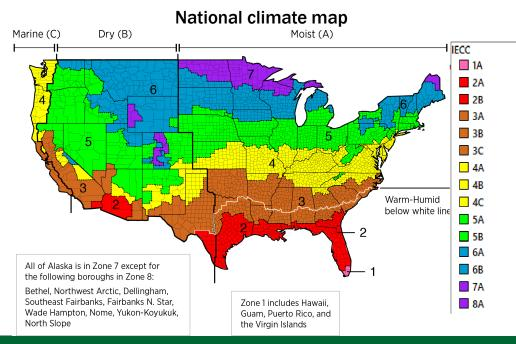






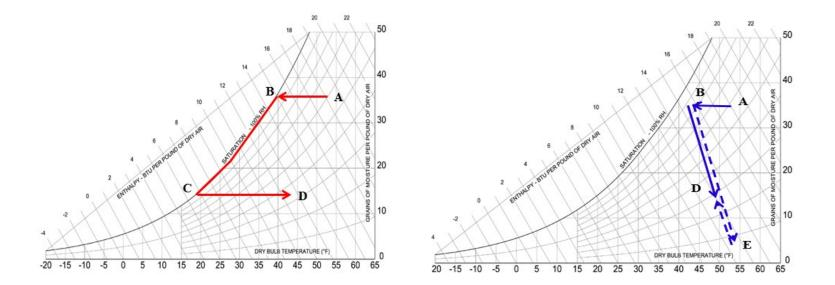
Challenge

- On average, ~33% of energy consumption is attributed to dehumidification processes.
- Separate sensible and latent cooling (SSLC) systems offer significant improvements in the overall performance of cooling/dehumidification systems compared with conventional vaporcompression air-conditioning systems.
- Key to the energy efficiency of such systems is the performance of the **heat and mass exchangers**, which provide sensible cooling and dehumidification.
- The proposed work focuses on developing a novel technology to handle sensible as well as latent loads for buildings: a heat and mass exchanger deploying a metal foam as the substrate, coated with appropriate desiccant materials.

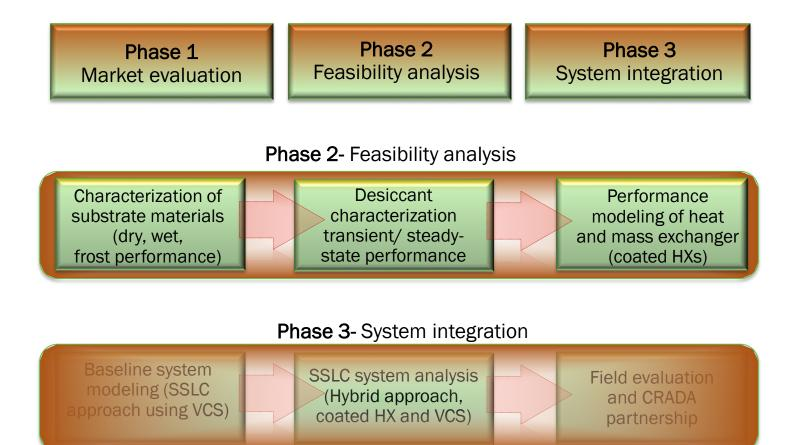


Challenge

• Conventional dehumidification technology relies on a single vapor compression system to handle both sensible and latent loads.

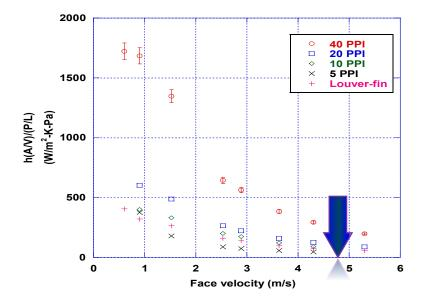



- <u>Desiccant-coated enthalpy wheels</u> have some inherent disadvantages, including large size, inefficient process, and no effective control mechanism.
- The substrate is merely a support structure (polymer-based materials).



Project Impact


- An improved dehumidification system deploying SSLC
 - Ultra-compact infrastructure to control the moisture content of supply air (>30% reduction in size)
 - At least 50% improvement in COP is expected compared with existing systems (single vapor compression).
 - At least 25% CO₂ emissions (>80 MMton) reduction due to improved performance
 - At least 40% cost saving compared to state of the art
- Enabling development for deployment of <u>small-scale residential systems</u>
 - Reduced cost of the working fluid
 - Reduced required maintenance due to compact design
- Implications for additional processes
 - Energy and water harvesting
- At least 800TBtu energy saving in air conditioning technologies
 - Aligned with BTO goal to develop energy efficient technology to cause 50% energy saving by 2030 compared to 2010 technologies and zero carbon foot-prints by 2050.






Heat exchangers developed at ORNL deploying high surface areas substrates


10 mm 5 PPT - fo PPL 20 PPH Improvement in Heat and Mass Transfer Coefficient



Improvement in Transfer Surface Area

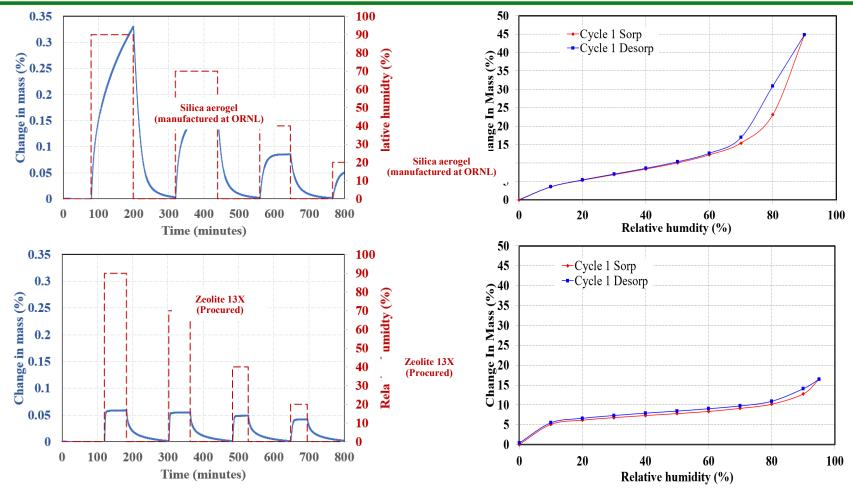
Metal foams with varying porosity (irregular porous media)





Coated vs. uncoated metal foam samples


$$\int f_{D_p} = \frac{\Delta P}{L} \frac{\overline{\rho}}{G^2} \frac{D_p}{2} = 1.975 \operatorname{Re}_{D_h}^{-0.1672} \left(D_p / D_h \right)^{-3.708}$$
$$j_{D_p} = \frac{h}{\overline{\rho} \overline{c}_p V} \frac{D_p}{D_h} \operatorname{Pr}^{2/3} = 2 \operatorname{Re}_{D_h}^{-0.5611} \left(D_p / D_h \right)^{0.3213}$$



Transient Response

Steady-state Response

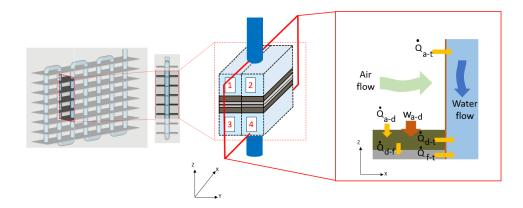
Project team has analyzed more than 15 materials including zeolites, aerogels, activated carbon fibers and hybrid materials!!



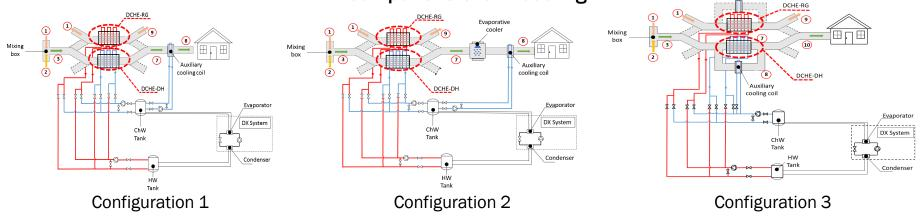
Uncoated and coated heat exchanger

Close-up views of coated heat exchangers

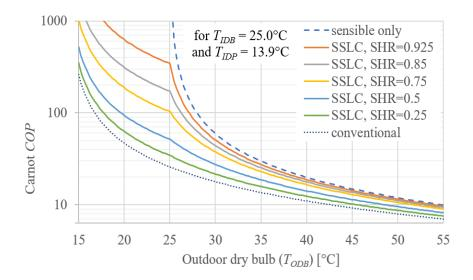
- Development of appropriate surface morphology for coating process
- Uniform coating without blocking the pores is critical for successful deployment
- The coatings should be durable in order to ensure sustainable process

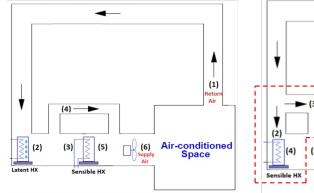


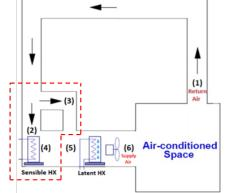
Component level modeling



System level modeling







Carnot COP limits for conventional, SSLC, and sensibleonly cooling Evaluation of various SSLC configuration

$$COP_{\max} = \frac{\frac{\Delta h_{tot}}{c_p}}{2\sqrt{T_{IDB}T_{ODB}(1+C_2)} - (T_{IDB} + T_{ODB} + C_2T_{LHX}) + \frac{C_1C_2}{c_p}}$$
$$C_1 = h_{fg}(w_{ID} - w_{LHX}) \qquad C_2 = \frac{T_{ODB} - T_{LHX}}{T_{LHX}}$$

Stakeholder Engagement

- Development of the technology
 - Selection and characterization of desiccants
 - Coating process on substrates materials
 - Process controls
 - Independent latent load management
- Meetings with experts at technical platform
 - ASHRAE (TC 8.5, TC 1.1)
 - Purdue
- Two of four GPRA milestones for FY 2021 (Q1 and Q2)
- More than seven journal articles published
- One non-provisional patent applications
- More than twelve conference papers and presentations!!
- New IEA Annex and workshop "Comfort and Climate Box solutions for warm and humid climates".
- OEM engagement with Daikin, Trane, Johnson Controls and Carrier Corp.









Major Tasks

Task name:	Task description:						
Desiccant characterization	This task will focus on the procurement, development, and deployment of various desiccants, and on evaluating their performance as solids and coatings.						
Test facility for heat/mass exchanger performance evaluation	A dedicated test facility will be established to conduct thermal- hydraulic testing of HXs. The same facility will be used for mass exchanger analysis as well.						
Thermal-hydraulic characterization of metal foam heat exchangers	Metal foam HXs will be tested under various operating conditions, and their performance will be summarized as correlations.						
Performance modeling	Based on findings from the previous tasks, a performance model will be developed to predict the performance of a coated mass exchanger.						
Thermal-hydraulic characterization of coated conventional and metal foam heat/mass exchangers	This task will focus on extensive experimentation in a wind tunnel to observe the moisture adsorption capacity of the coated mass exchanger. In addition, characteristics such as sensible heat transfer rate and regeneration process will be analyzed.						
Parametric analysis	Various parameters of the substrate and desiccant coating thickness will be investigated for potential effects on coated mass exchanger performance.						

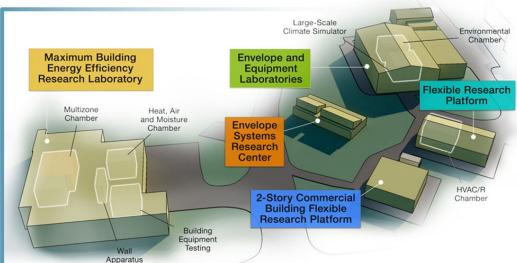
Moving the technology from TRL 2 to TRL 5!!

Thank you

Oak Ridge National Laboratory

Kashif Nawaz

(Group Leader- Multifunctional Equipment Integration) 865-241-0792, nawazk@ornl.gov



ORNL's Building Technologies Research and Integration Center (BTRIC) has supported DOE BTO since 1993. BTRIC is comprised of 50,000+ ft² of lab facilities conducting RD&D to support the DOE mission to equitably transition America to a carbon pollution-free electricity sector by 2035 and carbon free economy by 2050.

Scientific and Economic Results

238 publications in FY20125 industry partners27 university partners10 R&D 100 awards42 active CRADAs

BTRIC is a DOE-Designated National User Facility

REFERENCE SLIDES

Project Budget

Project Budget: \$820K, \$100K cost share Variances: None Cost to Date: \$480K Additional Funding: None

Budget History									
FY2019 - FY 2020		FY 2021	. (current)	FY 2022 (planned)					
DOE	Cost-share	DOE	Cost-share	DOE	Cost-share				
\$250K	\$50K	\$270K	\$50K	\$300K	\$100K				

Project Plan and Schedule

Project Schedule												
Project Start: 2020		Completed Work										
Projected End: 2023		Active Task (in progress work)										
		Milestone/Deliverable (Originally Planned)										
		Milestone/Deliverable (Actual)										
		FY2020 FY2021						FY2022				
Task	Q1 (Oct-Dec)	Q2 (Jan-Mar)	Q3 (Apr-Jun)	Q4 (Jul-Sep)	Q1 (Oct-Dec)	Q2 (Jan-Mar)	Q3 (Apr-Jun)	Q4 (Jul-Sep)	Q1 (Oct-Dec)	Q2 (Jan-Mar)	Q3 (Apr-Jun)	Q4 (Jul-Sep)
Past Work												
Desiccant characterization												
Test facility for heat/mass exchanger performance evaluation												
Thermal-hydraulic characterization of metal foam heat exchangers											-	
Performance modeling												
Thermal-hydraulic characterization of coated conventional and metal foam heat/mass exchangers												
Parametric analysis												
Scale up analysis												
Commercialisation analysis												