
Insulated Siding for Building Envelopes

2017 Building Technologies Office Peer Review









Energy Efficiency & Renewable Energy

Andre Desjarlais, desjarlaisa@ornl.gov
Oak Ridge National Laboratory

Project Summary

Timeline:

Start date: FY16

Planned end date: FY18

Key Milestones:

- 1. Address the joints in the selected siding profiles using numerical modeling; 3/17.
- 2. Develop MAI panels for the thermallyimproved MAI-siding composite designs; 6/17.

Budget:

Total Project \$ to Date:

DOE: \$380K

Cost Share: \$100K

Total Project \$:

• DOE: \$570K

Cost Share: \$150K

Building Envelope Core Funding

Key Partners:

Royal Building Products	Newport Partners						
NanoPore, Inc.							

Project Outcome:

Create insulated vinyl siding by integrating modified atmosphere insulation (lower-cost vacuum insulation) panels with commercial vinyl siding profiles achieving R10 with 1-inch of siding thickness.



Purpose and Objectives

Problem Statement:

Insulated siding has represented a small but growing share of the overall siding market. However, recent adoptions of more aggressive energy codes are accelerating the specification of continuous insulation in wall systems. The latest energy code now recognizes insulated siding as a form of continuous insulation. Existing technologies are limited to an R2. Higher R-value levels of continuous insulation create "safer" walls hygrothermally.

A higher performing technology could penetrate the new construction market by replacing the need for continuous insulation.

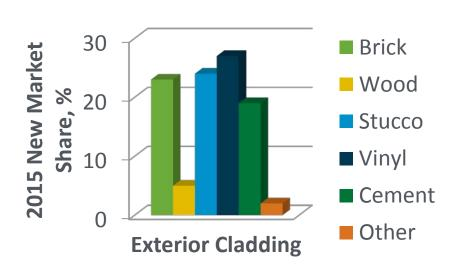
Target Market and Audience: Mainly older residential buildings needing siding replacement and/or insulation retrofit, but also new residential buildings (to meet newer building code insulation requirements).



Purpose and Objectives (cont.)

Impact of Project:

- According to the DOE Building Market Calculator, the market size for new and retrofit wall assemblies is 1.6 quads.
- Vinyl siding is the most popular new construction cladding.
 According to U.S. Census data, vinyl has a 27% market share (200,000 units).
- 2015 U.S. Census data shows
 1.1 million siding replacement
 projects implemented yearly.
- The National Association of Realtors cited vinyl siding replacement as one of the best long-term investments with an 83% cost recovery.





Today's Options





Sources: http://www.jmofnb.com/_media/image/wall.JPG; http://www.greenbuildingadvisor.com/blogs/dept/guest-blogs/window-installation-tips-deep-energy-retrofit;



Approach

Approach: After identifying industry partners, develop MAI panels that mate with the cross-section of typical vinyl siding profiles. Work with the vinyl siding manufacturer to redesign the joining technique to reduce the thermal bridging at the vinyl siding horizontal joints. Evaluate improvements using small scale experiments and computer simulations. Select best designs and evaluate in full scale using a guarded hot box.

Key Issues: Design systems that minimize impact of MAI panel failure. Address cutting of panels and thermal performance loss due to aging.

Distinctive Characteristics: Improving the energy efficiency of existing wall assemblies is clearly one of the most difficult envelope improvements to justify cost effectively. This project creates a product that is frequently used in retrofits that has a high cost recovery with the opportunity to satisfy new energy code requirements simultaneously.



Progress and Accomplishments

Accomplishments:

Work to date includes:

- 1. Identified Royal Building Products (vinyl siding manufacturer) to collaborate on this project.
- 2. Designed MAI-siding assembly achieving R10/inch using thermal modeling and small scale lab testing.
- 3. "Manufactured" full-scale composite MAI-siding assemblies and test thermal performance to verify R10/inch. Measured R11.7 for insulated siding assembly.




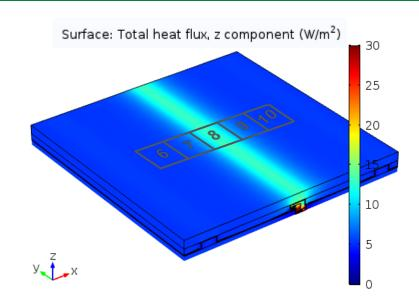




Progress and Accomplishments

- Parameter tuning to account for geometry-related approximations, imperfections at the joints and interfaces, etc.
- Assuming no convection in the air gap at the joint.



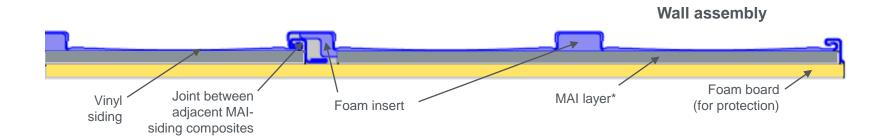


Comparison of measured and calculated heat fluxes

	HFT#	6	7	8	9	10
Upper Plate	Measured	6.4	7.4	12.3	7.9	6.1
Plate	Calculated	5.3	6.2	11.6	7.4	5.4
Lower	Measured	5.8	5.4	16.2	5.7	5.5
Plate	Calculated	5.3	5.0	15.9	4.6	5.2



Progress and Accomplishments



Market Impact:

Still in the product development phase. Information on the project shared with industry as part of "program overview" presentations.

Awards/Recognition: None.

Lessons Learned: None.





Project Integration and Collaboration

Project Integration:

Project staff provide connections to the manufacturing community (Royal Building Products and NanoPore) and the builders (Newport Partners).

Partners, Subcontractors, and Collaborators:

ORNL: Supply experimental and analytical tools for analyzing performance of the insulated siding composites and coordinate team efforts.

Royal Building Products: Provide vinyl siding manufacturing expertise.

Newport Partners: Provide expertise on market.

NanoPore: Develop non-planar MAI panels to mate with popular vinyl siding profiles.

Communications:

10

- Abstract titled "Thermal characterization of novel vacuum-insulated vinyl siding," submitted to the International Thermal Conductivity Conference and Expansion Symposium 2017, May 2017.
- Information on project shared with industry as part of "program overview" presentations.

Next Steps and Future Plans

Next Steps and Future Plans: During the balance of FY 2017, we will:

- Investigate how to improve the thermal performance of the composite siding using numerical simulations to address the joints, MAI coverage, etc.
- 2. Create MAI panels with non-uniform thickness to be compatible with a popular horizontal siding profile.
- 3. Develop and verify the thermal performance (>R10/inch) of full-scale MAI-horizontal siding composites.
- 4. Begin gathering cost data.

Vinyl (Standard)	Vinyl (Premium)	Poly- propylene	Fiber Cement (Painting included)	Brick	Stucco	Wood (Grade A Cedar with stain)	Insulated	LP Smartside (OSB)
\$3.24	\$4.46	\$8.04	\$6.13	\$18.89	\$9.39	\$9.36	NA	NA



REFERENCE SLIDES



Project Budget

Project Budget: \$190K per year for FY16-17

Variances: None

Cost to Date: \$270K

Additional Funding: \$50K per year of cost share.

Budget History									
FY 2016 (past)			2017 rent)	FY 2018 (planned)					
DOE	Cost-share	DOE	Cost-share	DOE	Cost-share				
\$190K	\$50K	\$190K	\$50K	\$190K	\$50K				



Project Plan and Schedule

Project Schedule												
Project Start: October 2015		Completed Work										
Projected End: December 2018		Active Task (in progress work)										
	•	Milestone/Deliverable (Originally Planned)										
	•	Milestone/Deliverable (Actual)										
		FY2	2016				017			FY2	2018	
Task	Q1 (Oct-Dec)	Q2 (Jan-Mar)	Q3 (Apr-Jun)	Q4 (Jul-Sep)	Q1 (Oct-Dec)	Q2 (Jan-Mar)	Q3 (Apr-Jun)	Q4 (Jul-Sep)	Q1 (Oct-Dec)	Q2 (Jan-Mar)	Q3 (Apr-Jun)	Q4 (Jul-Sep)
Past Work												
Identify Popular Siding Profile; Acquire Samples	•	•										
Use Modeling to Create Composite Designs				<u> </u>								
Test Full-Scale Prototype in the Laboratory				•	<u> </u>							
Current/Future Work												
Use Modeling to Improve Joint Design												
Create MAI-Siding Composite with Horizontal Siding Profile							L					
Test New Full-Scale Prototype in the Laboratory)			
Full-Scale Demonstration												4
Regulatory, Techno-Economic and Tech-to-Market Activities												4
Modify Assembly Line to Produce MAI-vinyl siding												