

Presentation Agenda

- Step 5: Project Operations and Maintenance (O&M)
- Post-procurement activities
- Drivers
- Technology examples
- Activity



Step 5: Operations & Maintenance Operations & Refinement Implementation Maintenance Purpose: Conduct or ensure ongoing operations and maintenance (O&M), including repair and replacement (R&R)* Task: · 0&M agreements Warranties · Monitoring system System performance Production guarantees · Buyout Options • Ensure responsible party carries out O&M/R&R* · Measuring and tracking success · Correlate with business plan and strategic energy plan · Contract compliance Reporting of generation · Met or exceeded energy and financial performance *Especially if owner - role of highest O&M risk Office of Indian Energy

Post-Procurement: Project O&M

- 0&M agreements
- Warranties
- Monitoring system
- System performance
- Production guarantees
- Buyout options



_

Drivers for Improved O&M

- Increase efficiency and energy delivery (kWh/kW)
- Decrease downtime (hours/year)
- Extend system lifetime (25–40 years)
- Reduce cost of O&M (\$/kW/year)
- Ensure safety and reduce risk
- Enhance appearance and image
- Often required in financing and warranty



Comprehensive O&M

Some systems already perform optimally, but others can be improved with comprehensive 0&M (overall average increase from 91% to 95%)

Under-Performing (lowest 25%)

- Little or no preventative 0&M
- Some corrective O&M
- Can be increased from 83% to 94%

Average (25-50%)

- Some preventative O&M
- Good corrective O&M
- Can be increased from 89% to 94%

Good (50-75%)

- Comprehensive asset management
- Good preventative O&M
- Good corrective O&M

Optimal (100%)

- Full robust quality assurance system in the planning and construction phases
- Comprehensive asset management
- Good preventative O&M
- Good corrective O&M



Analysis of 23,300 functional systems in Germany http://www.umweltampus.de/ucb/fileadmin/users/176_h.teheesen/dokumente/Ertragsstudie_Photovoltaik_2013 _Deutschland.pdf

SOLAR PV O&M

SOLAR PV O&M

Office of Indian Energy

Solar Property Color of Indian Energy

Solar Property Color of Indian Energy

Solar PV O&M Costs Depend On...

Location

- Remote
- Controlled access
- · Restricted hours of operation

System Type

- Roof
- **Ground-mount**
- Tracking vs. fixed

Components

- Number of modules
- Number of combiners
- Number/type of inverters
- Number of transformers

Warranty Coverage

Environmental Conditions

- Snow
- Pollen
- · Bird populations
- Sand/dust
- Humid
- Hot
- High wind
- Hail
- Salt air
- · Diesel soot
- · Industrial emissions
- · Construction site nearby
- · High insolation



0&M Activities

Administration

- Billing; accounting
- Hiring subcontractors
- Enforcement of warranties
- Management of budget and reserves

Monitoring

- Metering for revenue
- Alarms
- Diagnostics

Preventive Maintenance

- Scheduled and planned
- Expenditure is budgeted

Corrective Maintenance (repair)

- Unplanned or condition-based
- Possible expenditure is kept in reserve or line-of-credit
- Must be timely and effective





Solar PV 0&M Maintenance Plan Example

Task	As Required	Monthly	Semiannually
Inspect modules for damage			✓
Address array shading issues	✓		
Remove debris around array	✓		✓
Inspect array mounting system			✓
Adjust array tilt	✓		
Check inverter and/or charge controller for correct settings		✓	
Inspect battery enclosure		✓	
Inspect battery terminals and connections		✓	
Equalize batteries	✓	✓	
Water batteries	✓	✓	
Measure specific gravity of each battery cell	✓	✓	
Load-test batteries			✓
Capacity-test batteries			✓
Inspect and clean all electrical equipment			✓
Monitor system for voltage and current	✓	✓	

U.S. DEPARTMENT OF Office of Indian Energy

11

Solar PV 0&M Depends on System Size

· Small system

- On-site inspections, operational indicators ,and procedures (e.g., shade)
 responsibility of the off-taker; off-taker contacts provider if there is a problem
- Inspection of fleets on a sample rather than every system
- Performance guarantees consider insignificant corrections that can be deferred; consider degradation rates specific to module type

Large system

- Emphasize automated monitoring and analytics, remote reset, push reports to stakeholders
- Report loss of production daily; low production weekly (few false-positives)
- Monitoring system: transparent, auditable, maintainable, backup, secure
- On-site or remote sensing of environmental conditions (I, T) for large systems?

U.S. DEPARTMENT OF Office of Indian Energy

Warranties

Complete systems are often warranted by the installer for one year. After the first year, the manufacturer's warranty on the PV modules (up to 25 years) and inverter (up to 10 years) as well as on any other components transfer to the owner for enforcement.

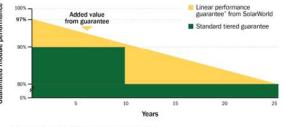
Stepped Warranty

- 90% power warranty for 12 years
- 80% power warranty for 25 years

Linear Warranty

- Starts at 97% in year one
- Maximum annual degradation rate is
 - ~ 0.5% to 0.7%/year

Linear Performance Guarantee Straightforward Security



Clear added value compared to standard tiered guarantee



13

Bird Populations







Bird netting

http://www.thesolarco.com/birds-and-solar-panels

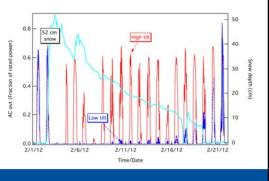
- Array design: reduce open cracks between panels where birds can build nests; use plastic "birdslides" to change flat surfaces to steep-sloped surfaces.
- Bird netting: seal areas under the panels with a wire or plastic mesh that clips directly
 to the solar panels and goes down to the roof completely around the array.
- Spikes: install bird spikes along the top edge of the array to prevent roosting.
- Fake birds of prey: Use plastic owl or falcon with swivel head to scare off birds.
- Schedule rooftop activities and removal of nests according to nesting season timing.



Snow Accumulation

- Design of array can increase or decrease snow accumulation (clearance to allow "scouring" of snow by wind)
- Snow generally sheds off panels at tilt >40°
- Snow removal is by powerful turbo-fan, not shovel or other mechanical means
- · Heating to melt snow is generally not cost-effective



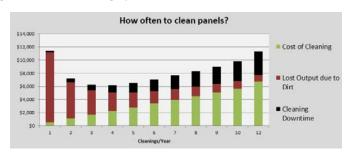




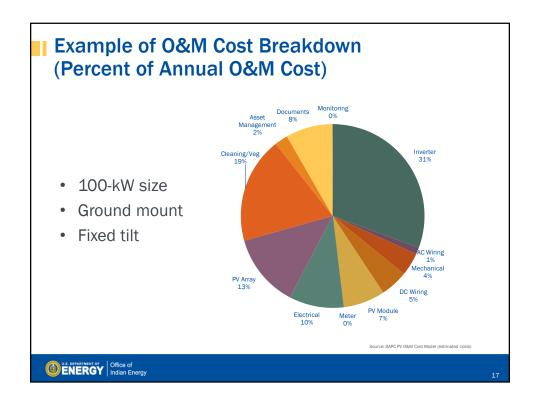
4 =

Cleaning Solar PV


- Most rely on rain to keep the array clean; no cleaning regimen
- Cleaning improves output by 6% [SMUD] or 7.4% [http://phys.org/news/2013-07-solar-panels-worth.html]; about 0.05% reduction in output per day due to dirt
- Depends on local sources of dirt (e.g., diesel soot, dust, construction, agriculture, industrial pollution)
- Optimize cost of cleaning versus improvement in performance (see example below)
- · Adapt cleaning schedule to rain, pollen season, bird season, etc.
- Clean PV modules with plain water or mild dishwashing detergent. Do not use brushes, any types of solvents, abrasives, or harsh detergents.
- Cleaning robots are available for large systems



U.S. DEPARTMENT OF Office of Indian Energy







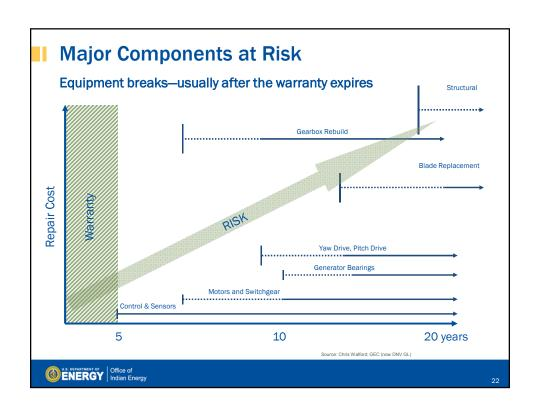
O&M Wind Energy Costs

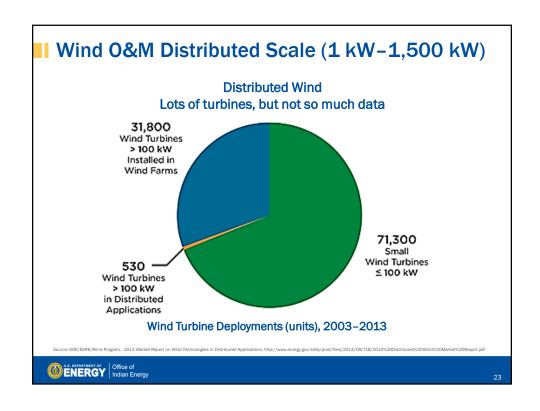
- Generally, the annual O&M costs increase over the life of the turbine, especially in later years of 20- to 25-year useful life
- Industry-recommended practices exist for all aspects of wind turbine maintenance:
 - Towers, rotors/blades/hubs, gearboxes, generators, balance of plant, data collection/reporting, end of warranty



U.S. DEPARTMENT OF Office of Indian Energy

O&M Wind Energy Costs Measured Annually O&M costs expressed as: - \$/kW/yr (capacity-based) - \$/MWh/yr or \$/kWh/yr (energy-based) - \$/yr (simple) William Form Project on the Campo Reservation. Producty Robert Gauge Office of Indian Energy Office of Indian Energy





■ Small Wind O&M Cost Estimates Vary Widely

Annual O&M Cost Estimates from Manufacturers and Installers

Turbine Size	O&M	O&M	O&M	
	Capacity Cost Range	Energy Cost Range	Annual Cost Range	
kW	\$ / kW	¢ / kWh	\$ / yr	
1-10		¢ 2.0 - 4.0 /kWh	~\$25-75 / yr	
100	\$30-35/kW/yr	¢ 2.0 - 2.5 /kWh	\$3,000 -3,500 / yr	
500-900	\$30/kW/yr	¢ 1.2 /kWh	\$15,000 - 27,000 / yr	

Preliminary Small Wind Annual O&M Cost Assumptions Used in JEDI (Tegen 2013)

Turbine Size	O&M	O&M	
	Capacity Cost Range	Annual Cost Range	
kW	\$ / kW	\$ / yr	
< 2.4	\$60-65 / kW	~ \$150 / yr	
2.5-10	~ \$10 / kW	\$25 - 100 / yr	
10.1 - 50	\$50-55 / kW	\$ 500 - 2,750 / yr	
50.1 - 100	\$20-25 / kW	\$1,000 - 2,500 / yr	


cource: DOE/EERE/Wind Program. 2012 Market Report on Wind Technologies in Distributed Applications, http://energy.gov/sites/prod/files/2013/12/15/2012_distributed_wind_technologies_market_report_0.pd



Small Wind O&M Activities

- Follow manufacturer/installer recommendations:
 - Schedule routine maintenance (semi-annual or annual) per manufacturer guidelines
 - If you find a good contractor, keep using the same one—experience and familiarity with a particular turbine is good
- If you are a "do-it-yourselfer" AND you can climb a tower or have a tilt-down turbine or small bucket lifter, semi-annually or annually (follow manufacturer recommendations):
 - Tighten screws and bolts—electrical and mechanical
 - Check for frayed wires
 - Check for insect or other debris build-up on blades and clean off (with water—no solvents)
 - Check for rust—remove using manufacturer's recommended lubricant





Biomass Post-Procurement: Project O&M

- 0&M agreements
- Fuel supply
- Warranties
- · Biomass plant operations (monitoring the system and fuel supply)
- System performance



Biomass 0&M

Purpose: Conduct or ensure ongoing O&M, including repair and replacement (R&R)*

O&M Costs:

- Biomass fuel
- · Equipment maintenance and upkeep
- Insurance
- · Extended warranty agreements

If leasing, lessor often manages maintenance

If PPA, vendor typically manages maintenance







^{*}Esp. if owner-role of highest O&M risk



Fuel Supply Greatly Affects O&M

- Biomass equipment needs clean fuel
 - Not landscape mulch
 - Not animal bedding
 - Not playground chips
- Biomass fuel suppliers may change
 - Know what your plant needs
 - Inspect new suppliers for quality





Biomass Operators

- · Skilled plant operating staff
- Operators monitor a clean fuel supply chain
 - Harvesting biomass
 - Processing into fuel
 - Storage
 - Consistent delivery
 - Plan for a backup fuel source
- Maintain machinery



21

Biomass Warranties

- Best warranty is guaranteed performance (also most expensive since vendor bears all risk)
- Warranties should cover premature failure of machinery
- Most industrial equipment carries a one-year warranty
- Make sure warranty period begins at startup, not receipt of equipment



Office of Indian Energy

Biomass Maintenance

Machinery maintenance:

- Build a maintenance plan with equipment sales team
- Verify O&M plan fulfills all warranty obligations
- Schedule regular maintenance according to your biomass equipment needs
- Contract a maintenance plan for multiple years if possible
- · Budget annually for scheduled maintenance



21

Biomass O&M Case Study on Fuel Supply Failure

- Business plan assumed \$38/ton biomass fuel
- Boiler could not tolerate low-grade fuel
- Cost to upgrade fuel exceeded budget at \$75 to \$100 per ton
- Locate biomass fuel you can afford first!
 - Key question: Is it available for life of project?
- *Then* choose combustion equipment



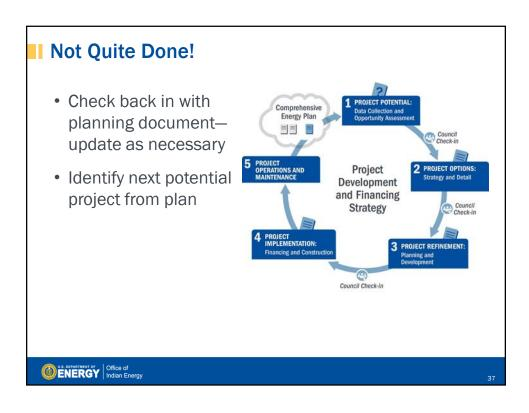
Biomass O&M Key Takeaways

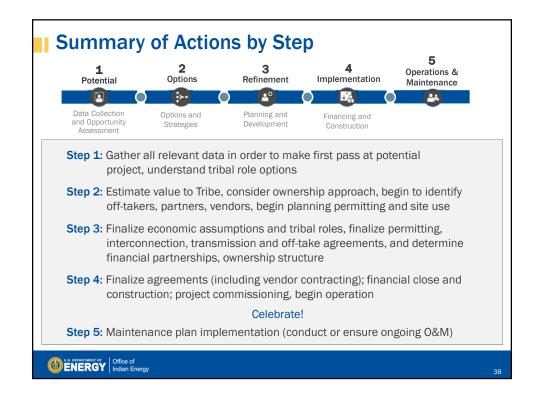
- Include O&M budgets and schedules early in the planning process
- · Be realistic about fuel costs
- Fuel supply quality should be closely monitored by plant operators with authority to reject loads
- Warranties should cover motors, drivers, controllers, and as many moving parts as possible, regardless of multiple vendors
- Clean fuel and machinery maintenance will determine system performance

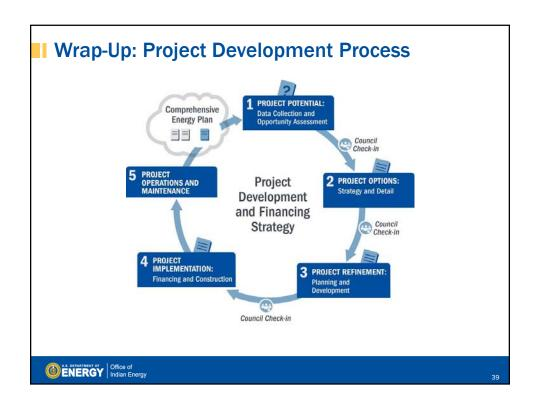


35

Project Risk: Community- and Facility-Scale Risk Assessment Phases Risks Post Step 5 · Poor or no renewable energy resource assessment Low: site picked Low: detailed model Not identifying all possible costs Unrealistic estimation of all costs Low: detailed model Development Incorrect estimation of long-term "community" energy use Low; final projection (energy efficiency first) Utility rules and ability to offset use with centralized production None; executed Structural (e.g. rooftop solar, wind loading, soil conditions) None; addressed Site • Installation safety (e.g., wind tower, hazard) None; addressed • Site control for safety/security purposes Low; site secure • Tribe-adopted codes and permitting requirements Low: complete Permitting Utility interconnection requirements None; complete Capital availability None; finalized **Finance** · Incentive availability risk None; finalized • EPC difficulties None; contracted Construction/ • Cost overruns None; construction complete Completion • Output shortfall from expected Being managed by Operating appropriate party • Technology O&M U.S. DEPARTMENT OF Office of Indian Energy









Community & Facility-Scale Renewable Energy Project Development and Finance Rancho Mirage, CA | February 9-11, 2016

1. List two things you liked about workshop activities (specific discussion or presentations).
2. List three things that you think need improvement or need more emphasis.
3. What could be added to the curriculum to assist your tribe in the development or implementation of renewable energy projects?
 4. What is your preference for delivery of this type of information? Please circle one a. Workshop (like this one) b. Live webinars with Q&A c. One-on-one technical assistance d. Other
5. How do you plan to apply this information when you return home? (e.g. specific project planning, proposal to tribal council, strategic energy planning)
6. Were your project development and finance questions answered at this workshop?
7. How did you hear about the workshop?
8. Other suggestions/feedback?
Continued on second page www.energy.gov/indianenergy



On a scale of 1 (lowest) to 5 (highest), please rate the overall usefulness of the workshop.

			Ques	tion/Ra	iting		Describe the reason for the rating:
Overall Workshop Rating.							
	1	2	3	4	5		
2. The speakers' ability to communicate relevant information.					nformation.		
	1	2	3	4	5		
Your knowledge gained of the Five Step Project Development Process				f the Fi	t		
	1	2	3	4	5		
4. How much has this workshop contributed to your ability to begin a renewable energy or energy efficiency project?							
	1	2	3	4	5		
5. How valuable was the workbook and materials offered?				rkbook	offered?		
	1	2	3	4	5		
6. How was the pace of the workshop?				worksh			
	1	2	3	4	5		
7. How likely are you to recommend this workshop to others?				mmend	to others?		
	1	2	3	4	5		

Notes

Notes