### **Manufacturing Process for OLED Integrated Substrate**

2015 Building Technologies Office Peer Review



OLED device with no Extraction Layer



Cheng-Hung Hung, PPG Industries hung@ppg.com

# **Project Summary**



#### Timeline:

Start date: 8/1/2013 Planned end date: 7/31/2016

#### Key Milestones:

- 1. On-line IEL capability, 12/14
- 2. Low cost sputtered anode, 4/15
- 3. IEL, EEL, IEL/EEL evaluation, 7/15
- 4. Process optimization, 7/16

#### Budget:

Total DOE \$ to date: \$841,351 Total future DOE \$: \$1,504,287 (Includes Budget Periods 1 and 2)

#### Target Market/Audience:

OLED Lighting panel manufacturers for solid state lighting products in consumer and commercial applications

#### Key Partners:

Universal Display Corporation

#### Project Goal:

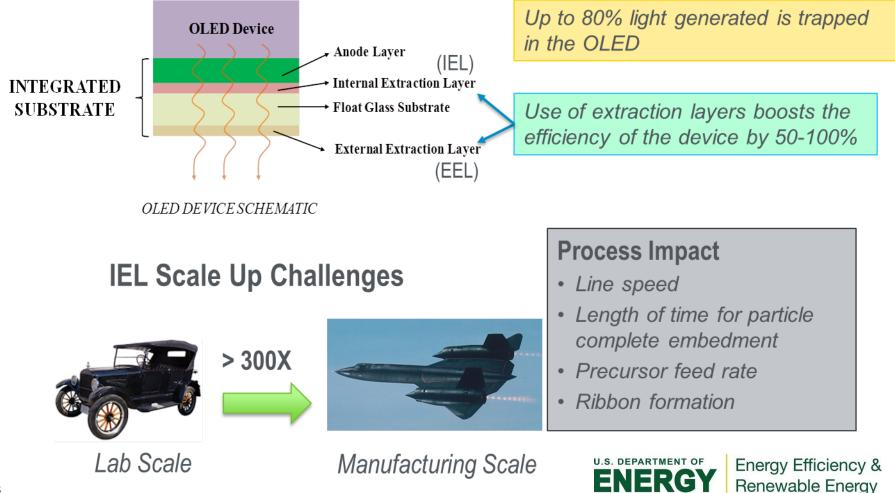
Manufacturing process for a large area and low-cost "integrated" float glass based substrate product for OLED solid state lighting.

- Cost Target: \$60/m<sup>2</sup> by 2015 and \$28/m<sup>2</sup> by 2020
- Performance Targets: 50% extraction efficiency; sheet resistance 10 Ω/□ for anode layers





**Problem Statement**: Optical index differences in the OLED structure cause low light out-coupling efficiency. A cost-effective manufacturing process is needed to improve out-coupling efficiency with integrated IEL and EEL structures.



# **Purpose and Objectives (cont.)**



**Target Market and Audience:** Large volume manufacturing process required for producing integrated substrates for OLED Lighting panel manufacturers

Potential U.S. Energy Savings in Quads								
Scenario	2015	2020	2025	2025 2030 Cumulat				
OLED	0.01	0.36	0.96	1.51	10.49			
\$ Saving* (Billion)	0.085	3.06	8.16	12.84	89			

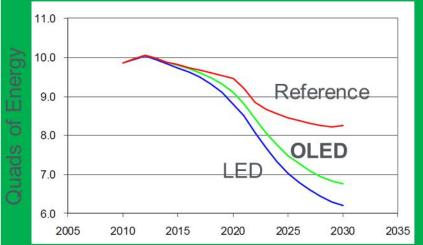
\*Assumption: 1 Quad Production~ \$8.5 Billion

~3,000MM ft<sup>2</sup> OLED panels<sup>#</sup> saves 1 Quad/yr

Enough to cover up 52,000 football fields



<sup>#</sup> Calculations based on 0.17 ft<sup>2</sup>/w, 120 lm/W, and 50% efficiency improvement



Source: DoE Report- Energy Savings Potential of SSL in General Illumination, 2010

A typical float glass line produces ~300MM ft<sup>2</sup> glass per year.



# PPG

#### Impact of Project:

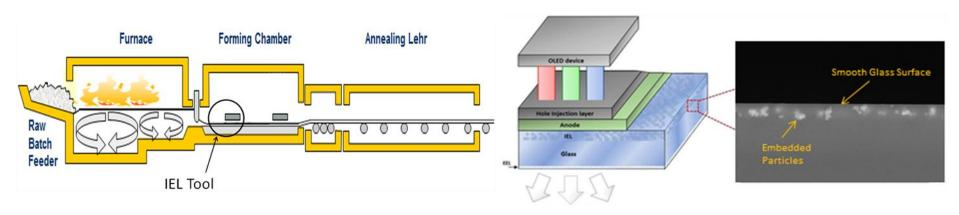
- 1. Output: Large area OLED integrated glass substrates meeting DOE cost and performance targets
- 2. Impact path:
  - a. Near term: Evaluation of integrated substrates by OLED device manufacturers
  - b. Intermediate term: OLED device manufacturers use integrated substrates to produce reduced-cost OLED lighting panels
  - c. Long term: Market acceptance of OLED drives further scale up in substrate size, performance improvement, and further cost reduction



Sketch of float glass manufacturing process

#### Approach:

**Internal Extraction Layer (IEL):** *In-situ* generation of nano-sized high optical index particles in a float glass manufacturing process without reheating the glass. Particles embedded in the glass with smooth surface for redirecting the light.



Sketch of IEL in OLED device

#### On-line IEL Layer Applied in a Low-cost Float Glass Manufacturing Process.





# Approach (cont.)

#### Approach:

**Anode Layers:** A sputtered process using metal/conductive oxide layers for providing low sheet resistance, high transmittance, and corrosion resistance.

#### **External Extraction Layer (EEL):** Use of

off-line patterning to generate texturedtype EEL with high durability.

U.S. DEPARTMENT OF

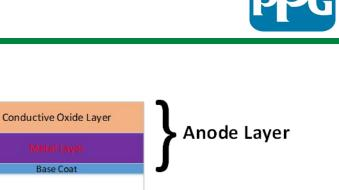


Glass



C

D





Clear glass processed with EEL in different haze level.

#### Key Issues:

- Complete particle embedment with high particle concentration and desired particle size and depth of penetration
- Reduced defects and low surface roughness on anode layer to prevent dark spots and short circuiting in OLED device
- Optimized light out-coupling performance with combined IEL and EEL

#### **Distinctive Characteristics**:

<u>IEL</u>

- Uniform distribution of particles in the glass
- An energy saving approach without reheating the glass
- Large area and low cost

#### <u>Anode</u>

Low cost

#### <u>EEL</u>

Low cost and durability






#### Lessons Learned:

- Scale up from laboratory to manufacturing was more challenging than expected.
  - Achieving high particle density in the glass required high starting material feed rate and high deposition efficiency into hot glass surface.
  - Stretching and compression in glass-forming chamber resulted in cracking line defects.

#### Key Accomplishments:

• IEL

Progress on Incorporating Particles in Glass



Photos of typical IEL samples illuminated with a 6" edge light from left side of the samples showing light scattering of particles. Higher particle density resulted in higher scattered light intensity.

# Photo of glass with IEL Photo of glass with IEL Image: Photo of glass with IEL<

Surface quality was improved through process optimization

On-line IEL Process Demonstrated at High Line Speeds with Measured Haze >70%, Surface Roughness (Rq) <2nm.

#### Surface Quality Improvement





# **Progress and Accomplishments (cont.)**

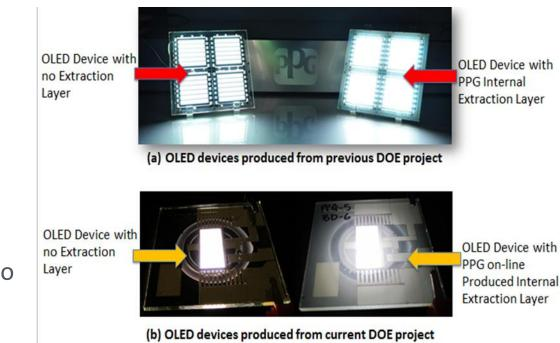


#### Key Accomplishments:

- Anode achieved sheet resistance (<10 ohm/□), high transmission (>85% weighted in the visible), and surface roughness (Rpv) <12 nm.</li>
- EEL targeted haze 20% to 50% achieved with measured pattern depth (Rq) 180nm to 1µm.

#### Market Impact:

 PPG is working with OLED lighting manufacturers for evaluation of early stage products.



OLED light extraction evaluation of (*a*) off-line produced IEL substrate (UDC device) and (*b*) PPG on-line produced IEL substrate (OLEDWorks device).

Preliminary Results Showed Comparable Light Extraction Enhancement for the On-line Produced IEL.



## **Project Integration and Collaboration**

#### **Project Integration**:

- PPG Glass Business and Development Center (GBDC) leads project.
- GBDC collaborates with manufacturing plants to develop processes, optimize product properties, and generate prototype samples.

#### Partners, Subcontractors, and Collaborators:

 UDC as partner in OLED device fabrication and testing



#### **Communications**:

- Presentation made at project review/DOE visit
- Project results reported monthly and annually to DOE staff
- Presentation and posters made at DOE SSL workshops
- Presentation made at OLED project peer review
- Presentation and poster made at PPG cross group meeting





# PPG

#### **Next Steps and Future Plans**:

- Continue on-line IEL manufacturing process development
- Complete sputtered anode manufacturing development
- Evaluate efficiency of textured glass EEL, IEL, and combined IEL/EEL
- Fabricate and characterize OLED panels with UDC
- Develop commercialization plan
- Optimize process and manufacture large area panels



# **REFERENCE SLIDES**



# **Project Budget**



**Project Budget**: The project spend is significantly under budget, due to delays in achieving initial technical results and subcontractor issues that combined to necessitate a major change to the project plan and schedule.

**Variances**: Budget Period 1 received an initial 9-month extension and an additional 3 months has also been granted. The planned spend from subcontractor Solvay is being redirected to alternate in-house anode manufacturing process development.

**Cost to Date**: Current spend is 61% of Budget Period 1 total.

**Additional Funding**: PPG is providing substantial unplanned funding to support this project through a major internal realignment.

Budget History									
8/1/2013 – 2/28/2015 (Budget Period 1 to date)			-7/31/2015 od 1 Remaining)	8/1/2015 – 7/31/2016 (Planned Budget Period 2)					
DOE	Cost-share	DOE	Cost-share	DOE	Cost-share				
\$841,351	\$841,351	\$531,745	\$531,745	\$972,541	\$972,541				



## **Project Plan and Schedule**



Project Schedule												
Project Start: 8/1/13	Completed Work											
Projected End: 7/31/16		Active Task (in progress work)										
		Milestone/Deliverable (Originally Planned)										
	Milestone/Deliverable (Actual)											
		FY2014				FY2015			FY2016			
Task	Q1 (Oct-Dec)	Q2 (Jan-Mar)	Q3 (Apr-Jun)	Q4 (Jul-Sep)	Q1 (Oct-Dec)	Q2 (Jan-Mar)	Q3 (Apr-Jun)	Q4 (Jul-Sep)	Q1 (Oct-Dec)	Q2 (Jan-Mar)	Q3 (Apr-Jun)	Q4 (Jul-Sep)
Past Work			•	>								
Program management plan		$\blacklozenge$										
On-line IEL manufacturing				(Site	1)	(S	ite 2)					
FTO anode development												
Current/Future Work												
IEL evaluation												
Sputtered anode development												
Texture glass EEL												
OLED devices								•				
Commercialization plan												
Go/No go decision												
Process optimization												
Final OLED devices												