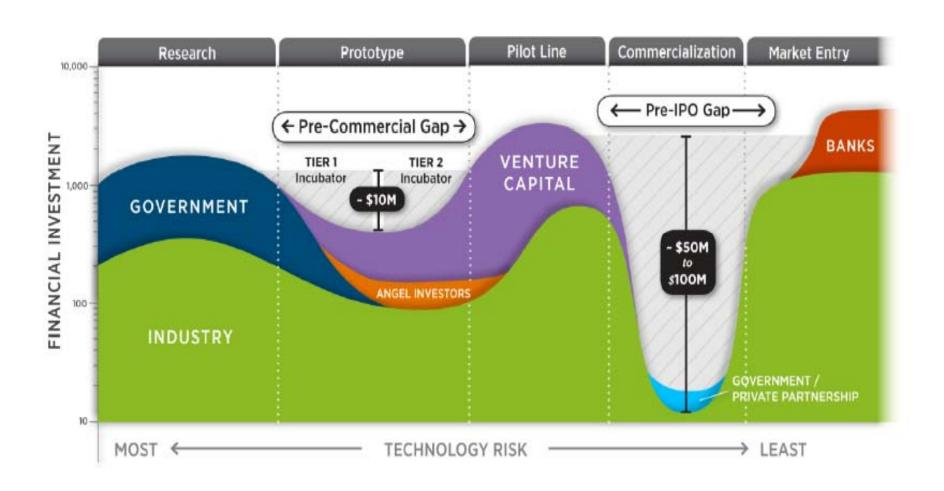


#### Oregon's Solar Advantage

Bruce Laird
Clean Technology Recruitment Officer
Oregon Business Development Department

#### Valley of Death






### US Incentive Averages State & Local -- Cash

 Very High—Over 25% of initial CapX

 High---15% to 20% of initial CapX


 Average—Good Project— Below 15%



### Oregon's Solar Industry Incentives

Company	Туре
SolarWorld	Ingots to Modules
Solexant	Thin Film
Solaicx/MEMC	Ingots/Wafers
Sanyo Solar Oregon	Ingots/Wafers
Peak Sun	Polysilicon
SoloPower	Thin Film CIGs





## Solar Supply Chain Incentives

Company	Туре
PV Powered/Advanced Energy	Inverters
FT Solutions (Ferrotec)	Crucibles
Oregon Crystal	Crystal growing
SiC Processing	Silicon Recycling
PV Trackers	Solar Trackers
Solar Bus Wire	Pending





# BETC Business Energy Tax Credit


- \$200 Million budgeted every 2 years State tax credits or around \$134 million cash value
- Approved projects yield around 33.5% of the first \$40 million in capital investment or \$13.4 million cash.
- Pay at completion of each project phase
- Actual Example: Project investment \$85
  million yielded \$26.8 million in cash (31.7%
  yield)



### Direct Loans to Qualified Companies

- State Energy Loan Program (SELP)
  - Up to \$25 million fixed asset
  - Secured Collateralized financing.
  - Can be used with state BETC and federal incentives.





busines

#### Secured Loans Tools

- TIF or Tax Increment Guaranty/Incentive
  - Pull forward or leverage tax increment value
- Community Loan Guaranty
  - Direct Guaranty of any deficient loan balance
- USDA Business & Industry Loan Guaranty
- VC/Private Equity Bridge



For more information on why

Oregon makes solar sense

Mr. Bruce A. Laird
Clean Technology Recruitment
Officer

**Business Oregon** 

Bruce.a.laird@state.or.us

www.oregon4biz.com

#### The Hydrocarbon Age

"... a thin flame in a long, dark night"

