DOE/OE Transmission Reliability Program

Synchro-phasor Data Conditioning and Validation

Jim Thorp Virginia Tech jsthorp@vt.edu 27/28 June 2013 Washington, DC





Project objective

- Premise: Each synchrophasors measurement, whether used for state estimation, control, or alarms, can be subjected to the same preprocessing as the linear estimator to be demonstrated in Aug'13 by Dominion Virginia Power. The proposed solution is in general a low cost solution. The open PDC is open source and freely distributed and Dominion already possesses a fully functional linear estimator in the openPDC platform. Even if a state estimator is not desired, the linear estimator can be thought of as part of the data conditioning algorithm in that it detects bad data, finds the best estimate, and increases the observability of the network.
- Deliverable C# openPDC software, recommendation, and functional specifications
- Dominion is planning on putting the linear estimator in the Grid Solutions open source applications library maintained by GPA (Grid



Protection Alliance)



Major technical accomplishments that will be completed this year—stage in RD&D cycle

brief task statement list-details in proposal

Task

- 1. Prototype Development Recommendations on synchrophasor infrastructure
- 2. Commissioning process
- 3. Algorithms for online determination of Signal to Noise Ratio (SNR) of the PMU data
- 4. Recommendations for the central PDC architecture design and the ESOC architecture design (ESOC) Emergency System Operation Center
- 5. Optimized PMU placement scheme





Major technical accomplishments that will be completed this year—stage in RD&D cycle

6 Provide algorithms for:

- a) Loss of data from one or several PMUs
- b) Loss of signals in a PMU
- c) Stale (non-refreshing) data
- d) Inconsistent data, data rates and latencies
- e) Off-sets in signal magnitude and phase
- f) Corrupted and drifting signals in a PMU
- g) Corrupted and drifting time reference in one or several PMUs
- h) Combination of several issues described above
- i) Combination of several issues described above
- j) The failure of the topology processor and/or bad/incomplete topology information

j) A recommendation but implementation is not part of the proposed work.





Major technical accomplishments that will be completed this year—stage in RD&D cycle

- Task 2A: Demonstration at Dominion
- Test Algorithms on Dominion System
- Task 3: Develop Functional Specifications
- Deliverable C# Open PDC software, recommendation, and functional specifications
- Dominion is planning on putting the linear estimator in the Grid Solutions open source applications library maintained by GPA (Grid Protection Alliance)





Deliverables and schedule for activities to be completed under FY13 funding

Task 1	Task Name	Deliverables (please name the reports and clarifly other deliverables)	Planned Start Date	Actual Start Date	Planned End Date	Actual End Date
1.1	Prototype Development Recommendations on synchrophasor infrastructure	Report #1	4/13	4/13	9/13	
1.2	Commissioning process	Report #2	4/13	4/13	9/13	
1.3	Signal to Noise Ratio(SNR) of the PMU data	Report #3	5/13		10/13	
1.4	Recommendations for the central design PDC architecture design and the ESOC architecture	Report #4	5/13		10/13	
1.5	Optimized PMU placement scheme	Report #5	9/13		2/14	
1.6	Algorithms	Report #6	4/13	4/13	11/13	
2A.	Demonstration at Dominion	Report #7	9/13		4/14	
3	Functional Specifications of the Data Validation System	Report #8	11/13		4/14	



DOE Demonstration Aug 17, 2013



6

Risk factors affecting timely completion of planned activities as well as movement through RD&D cycle

- Late start- solution two students at Dominion starting May 15th
- The unknown-during the Demonstration project PMU installation has been negatively effected by
 - A tornado
 Dumpster thrown into a 500kV substation
 - An earthquake
 -Nuclear unit shut down
 - A hurricane -large amounts of the service area flooded

And 30 Billion Cicadas are threatened for this summer





Task 2B: Demonstration elsewhere

- With or without a linear estimator
- The host utility would have to do some front end work for a linear estimator
- Does not assume open PDC but only measurements from a PDC at 30 per sec





- A phasor only three phase- state estimator is being installed on the Dominion Virginia Power 500kV system as part of a DOE demonstration project DE-0E0000118 led by Virginia Tech.
- By summer of 2013 a total of more than 600 measurements from twenty one 500kv stations, five 230kv stations, and one 115kv station will give an estimate at a rate of 30 times a second of the three phase complex voltages on the 500kV network. Both bus voltage and line currents are measured and communicated through a SONET network to the Control Center in Richmond. There is a PDC in each substation and a PDC in the control center. The application software was implemented in C# on an openPDC platform in the Dominion Control Center



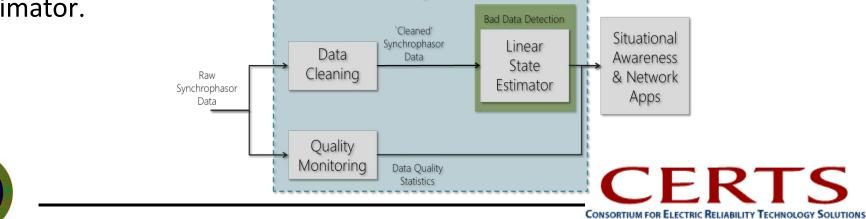


In complex (or rectangular) form the measurements are linear functions of the complex bus voltages.

$$z = Hx$$
, $\hat{x} = Mz$

Where M is fixed and only changes as the network topology changes. The tripping of a line who's current is in the measurement set can be detected by the time tagged breaker status from the dual use linerelay/PMU or treated as missing data. Either way a front end is a

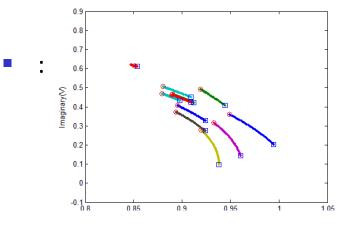
required component of the Conditioning & Validation estimator.



Auto-Regressive Modeling

We are only looking at the 500kV subsystem essentially no injections are measured

- Try to predict next set of measurements based on prior measurements: $\hat{y}_t = \alpha_1 y_{t-1} + \alpha_2 y_{t-1} + \cdots + \alpha_m y_{t-m} + \omega_t$ $t = m + 1, \cdots n$
- Morning load pickup: 60% increase in load in an hour



These are load flow solutions every time step as load increases. (no approximation) The trajectories are quadratic in the sense $a_k b_k$ and c_k are complex numbers Quadratic fit is very close~10⁻⁵

 $V_k(\lambda) = a_k + b_k \lambda + c_k \lambda^2$ where $Load_{new} = Load_{old} + \lambda \Delta L$



Nose curve model



Coefficients used for Prediction Vandermonde matrix

If y(t) be an n^{th} order polynomial, sampled at time t,

$$y(t) = \alpha_n t^n + \alpha_{n-1} t^{n-1} + \alpha_{n-2} t^{n-2} + \dots + \alpha_1 t + \alpha_0$$

• Then, for equally spaced samples

$$\begin{bmatrix} y(n) \\ y(n-1) \\ \vdots \\ y(1) \\ y(0) \end{bmatrix} = \begin{bmatrix} 1 & n & n^2 & \dots & n^n \\ 1 & (n-1) & (n-1)^2 & \dots & (n-1)^n \\ 1 & \vdots & \vdots & \ddots & \vdots \\ 1 & 2 & 2^2 & \dots & 2^n \\ 1 & 1 & 1 & \dots & 1 \end{bmatrix} \begin{bmatrix} \alpha_0 \\ \alpha_1 \\ \vdots \\ \alpha_{n-1} \\ \alpha_n \end{bmatrix} = V\alpha$$

• The first row of V^{-1} gives the desired coefficients [3]:

 $y = V\alpha$ $V^{-1}y = \alpha$ $b^T y = \alpha_0 = y(0)$

$$b_n y(n) = -b_{n-1} y(n-1) - b_{n-2} y(n-2) \dots - b_1 y(1) + y(0)$$

Where, $b^T = \begin{bmatrix} b_n & b_{n-1} & \dots & b_2 & b_1 \end{bmatrix}$ is the first row of V^{-1}

If x(n) is a complex 500kV voltage

$$\begin{bmatrix} \hat{x}(n) \\ x(n-1) \\ x(n-2) \end{bmatrix} = \begin{bmatrix} 3 & -3 & 1 \\ 1 & 0 & 0 \\ 0 & 1 & 0 \end{bmatrix} \begin{bmatrix} x(n-1) \\ x(n-2) \\ x(n-3) \end{bmatrix} + \begin{bmatrix} 1 \\ 0 \\ 0 \end{bmatrix} w(n) \quad z(n+3) = \begin{bmatrix} 1 & 0 & 0 \end{bmatrix} \begin{bmatrix} x(n+3) \\ x(n+2) \\ x(n+1) \end{bmatrix} + r(n+3)$$

w (σ_w =10⁻⁵) and r (σ_r =10⁻³) random, white, and independent, can predict the state and the next measurement and form the observation residual. To make a state equation add and subtract

$$\begin{bmatrix} \hat{x}(n) \\ x(n-1) \\ x(n-2) \end{bmatrix} = \begin{bmatrix} 3 & -3 & 1 \\ 1 & 0 & 0 \\ 0 & 1 & 0 \end{bmatrix} \begin{bmatrix} \hat{x}(n-1) \\ x(n-2) \\ x(n-3) \end{bmatrix} + \begin{bmatrix} 3 \\ 1 \\ 0 \end{bmatrix} \begin{bmatrix} x(n-1) - \hat{x}(n-1) \end{bmatrix}$$
Observation residual

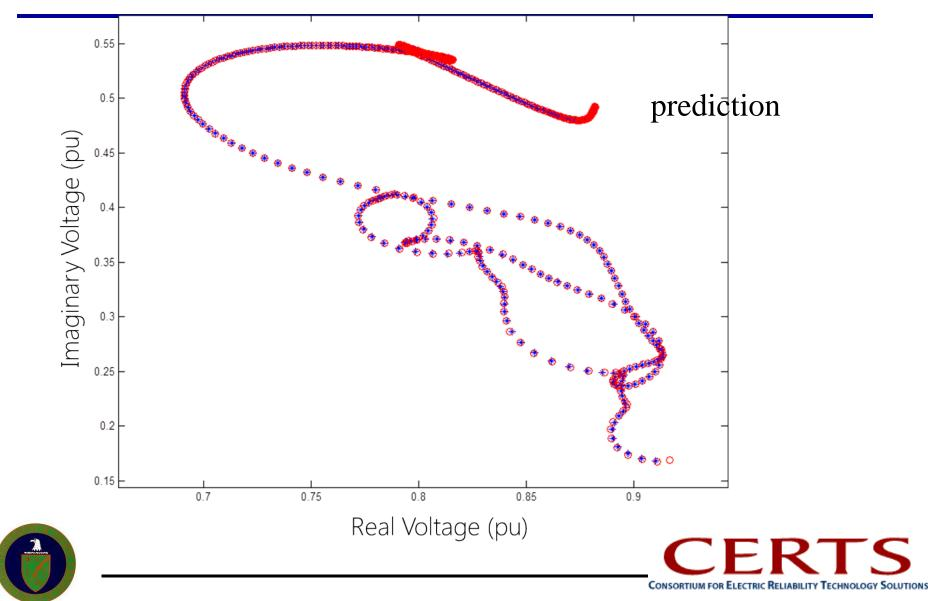
CONSORTIUM FOR ELECTRIC RELIABILITY TECHNOLOGY SOLL

The added term is the "Kalman gain" multiplying the observation residual. This is the steady state Kalman gain for all covariance in w if the covariance of r is zero. For $\sigma_w = 10^{-1}$, $\sigma_v = 10^{-2}$ K=[2.8793 .9915 .0244]^TIn general K depends on the ratio of the two covariances



Next slide –field data measurements + and estimate o formed by the last 3 values of this voltage using a Kalman Filter based on model on slide 15

Complex Voltage Trajectory During Loss of Excitation



Observation Residuals for Voltage Magnitudes

02	neg stadovsta výslava de de jes kurturu voru se se								
02	unge salan banda wija da wag dika gida jana da ata sa sana ange sana								
02	and a state of the								
ny yereda karal karala	a dia mandri mandri mandri da mandri di di saka yang di saka di kana sa								_
	ann a' chuire an 1977 ann an 1986 a' chuire ann an 1987 ann ann an 1988 an 1989 ann an 1989 ann an 1989 ann an	nnagelisäiganiteinäityyttisääjälisellä aspaihändenagtiseenendapäevälteety	ngalingilidasi, brahispoden daga dagililan operatori Man	nanda ayunlargan bir nya Mandan, madalar dagar dan saft	nadin diaternatya diselenden dari kata d	ynigentigesyntellersyntystean plifepung yr ywnol Hymganethy	Jung na mananang manghang juli an na ang sang ang sang ang kina mang mang pang pang pang pang pang pang pang p	n fan en gegene felar felst ek en felst sel fan an en blande skinder fel sakkinet stor af an alle ander sjol fe I	MT .
and the state of the	alfeder se jeste ski je sjedova bled staljev sji do gle pilo pototika en		and a state of the	n a tradition a far an air an tradition a far an tradition a far an far an tradition a far an far an tradition Tha tradition a far an an tradition a far an tradition a far an far an tradition a far an far an tradition a fa	tan ya a fara da fara ingin a sa an ang li sana ang ang ang ang ang ang ang ang ang	unaniput, garga-andariba-artispitatig A-artispitati	anaran (nisista dan bayar kanalika sa ta		4M
15	en esta anti-turen (1964) esta esta ata angli angla a	enderste den se sterne faktion se sterne	ertenti parti planti ile transfili tilente i en parti d	ing directly and group to a still some system of the only of the standard of the standard of the	a parta de la desta de la d	91 - Yahan 193 Yan yang bara da karang bara sa karang barang barang barang barang barang barang barang barang b	Nan yang bara sa bala palanan ng bahan na ng bahan ng bahan ng bahan sa bahan ng bahan ng bahan ng bahan ng ba	in in the second product in the second s	
		15 x 3 v	oltages.	8 measu	ured station	ons. 10			
		observe	d station	IS					
01									_
an fairt an fair an an thair an		n di se la gala di anga sinta se serina di sengani sa pani sa pelangan Anga di sengan di sengan serina se inga se serina se serina se serina di sengan se serina di sengan se serina s Anga di sengan serina se serina					an a		*
1996-1997 - 1997 - 1997 - 1997 - 1997 - 1997 - 1997 - 1997 - 1997 - 1997 - 1997 - 1997 - 1997 - 1997 - 1997 - 1	alalan mang dipinang sanaki na king nang mang mang mang salah sa king salah sa king salah sa king salah salah s Ing kana diminisi dipinang salah s	in and property and the second se		autorati kandrasti filmati artis oly ang katika katika bada sada pan Manja katika filma na katika sa ang katanin sing katika pang katika pang katika pang katika pang katika pang ka	ala di dalam den gan di segun di seran di seran Mangha nga di seran d	nyakanya da pakapatén nyana danakatén da papatén ang Nang pang pang pang terung sa pang t	4996-9999 - 1999 - 1999 - 1999 - 1999 - 1999 - 1999 - 1999 - 1999 - 1999 - 1999 - 1999 - 1999 - 1999 - 1999 - 1 1997 - 1997 - 1997 - 1997 - 1997 - 1997 - 1997 - 1997 - 1997 - 1997 - 1997 - 1997 - 1997 - 1997 - 1997 - 1997 -	i fa sudi fulli hara da sa ga sa anga sa na mana sa na hara na sa na fulli sa sa sa sa fulli sa sa Na mangana sa	iyan Alay
5	en er skier skonsti ska er er stat i i sed a sin men et smanla statek	na poli di pone diferito por serio por poste del la contri del	dala interditi di stato di st	n di Aleman da Una kaudan di dan 19 kauda ang	entilingente besteringen eine einen besteringen einen eine	aline data best and a second special time have been a			-
	alamata a sa								
0		i de provincie de la constante de la constante I			later open at the second they are not a second solid inte-		nand hat analysis in the second stand of a second state of the h	T.	
	1001	2001	3001	4001	5001	6001	CE		S

- Generally in Kalman Filters applications the observation residuals have zero mean. The means on the previous slide are because of uncorrected ratio errors in CCVTs and CTs.
- The assumed measurement matrix is H, the actual measurement matrix is H_r, the Kalman Filter steady state gain is K, The mean of x is X which is constant in the previous slide. The mean of the residual is then

$$\overline{z} = H_r \overline{x}$$
 $\overline{\hat{z}} = H \overline{x}$ $\overline{(z - \hat{z})} = (H_r - H) \overline{x}$

- For example if measuring a voltage that row of H would be
- [0010...0] but that row of H_r would be
- $[00\alpha 0...0] \alpha = 1.015e^{j\phi}$





Oscillation, Complex Voltage, 30% Dropouts

