DOE OFFICE OF INDIAN ENERGY Foundational Courses Renewable Energy Technologies DIRECT USE FOR BUILDING HEAT & HOT WATER

Presented by the National Renewable Energy Laboratory







Course Outline

What we will cover...

- About the DOE Office of Indian Energy Education Initiative
- Course Introduction
- Solar Thermal and Solar Ventilation Air Pre-Heat
 - Resources, Technology, Examples & Cost, and References
- Biomass Heat
 - Resources, Technology, Examples & Cost, and References
- Geothermal Building Heat
 - Resources, Technology, Examples & Cost, and References
- Additional Information & Resources





Introduction

The U.S. Department of Energy (DOE) Office of Indian Energy Policy and Programs is responsible for assisting Tribes with energy planning and development, infrastructure, energy costs, and electrification of Indian lands and homes.

As part of this commitment and on behalf of DOE, the Office of Indian Energy is leading *education* and *capacity building* efforts in Indian Country.





Training Program Objective & Approach

Foundational courses were created to give tribal leaders and professionals background information in renewable energy development that:

- Present foundational information on strategic energy planning, grid basics, and renewable energy technologies;
- Break down the components of the project development process on the commercial and community scale; and
- Explain how the various financing structures can be practical for projects on tribal lands.






NREL's Presenter on Direct Use for Building Heat and Hot Water

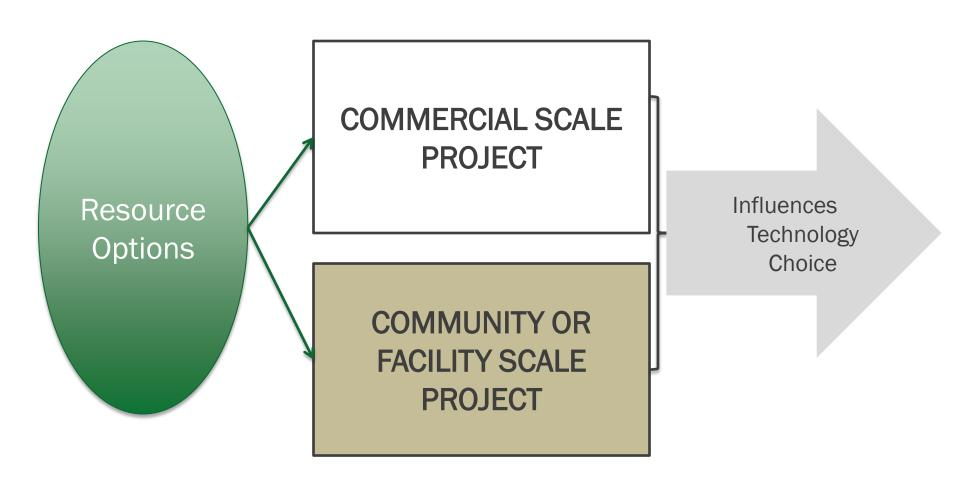
Amy Hollander

Amy.Hollander@nrel.gov





Community or Facility Scale?







Why Renewable Energy for Building Heat and Hot Water?

Advantages of Direct Use (Heating & Hot Water) Renewables



- Energy cost savings (\$/year)
- Avoid cost of infrastructure (power line extension, upgrade)
- Reduce environmental emissions (tons of CO₂ per year)
- Reduce energy cost volatility (fuel adjustment charges)
- Hedge against rate increases (%/year)
- Fuel supply shortage/interruption
- Redundant and/or backup energy supplies
- Employ local trades for install and operations and maintenance (O&M)



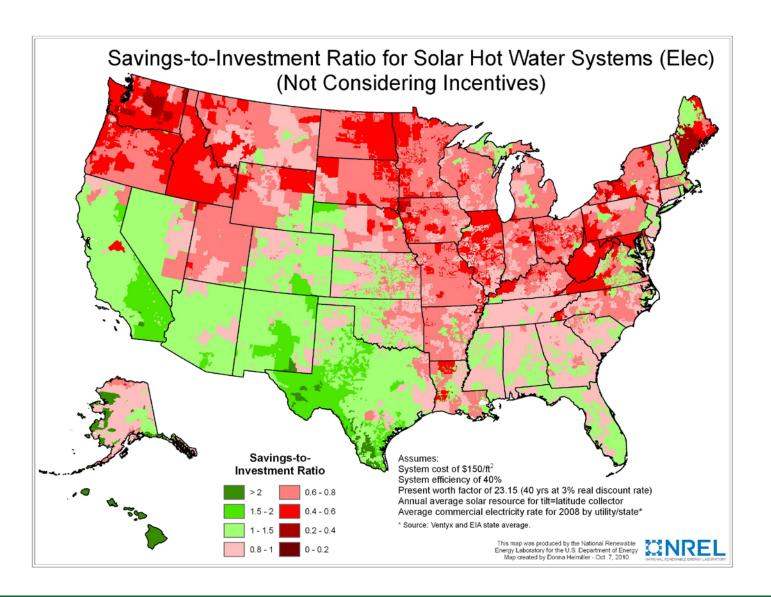
Course Outline

What we will cover...

- About the DOE Office of Indian Energy Education Initiative
- Course Introduction
- Solar Thermal and Solar Ventilation Air Pre-Heat
 - Resources, Technology, Examples & Cost, and References
- Biomass Heat
 - Resources, Technology, Examples & Cost, and References
- Geothermal Building Heat
 - Resources, Technology, Examples & Cost, and References
- Additional Information & Resources



Solar Hot Water Resource and Economics

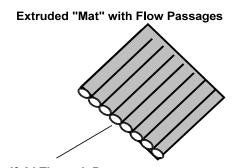






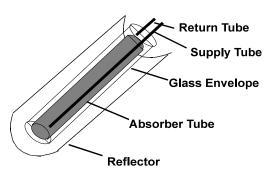
Solar Thermal Collector Types

Unglazed EPDM Collector

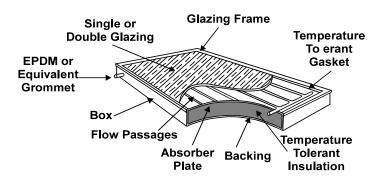


Flow from Manifold Through Passages

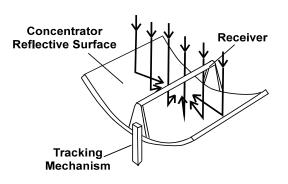
Evacuated Tubes



Flat Plate



Parabolic Trough

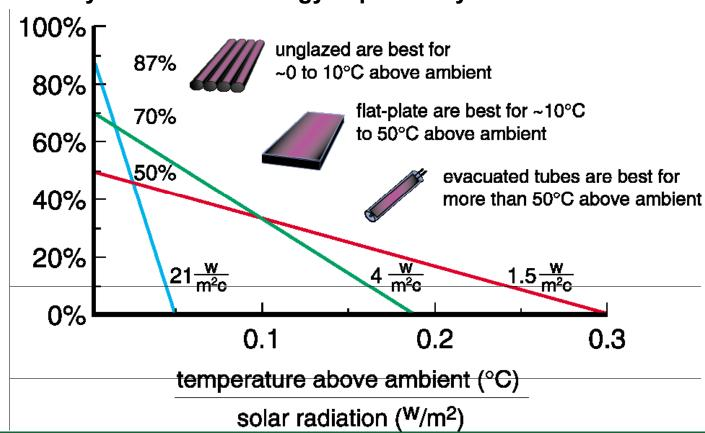




Which Collector is Best?

Depends on Temperature!

Efficiency = % of solar energy captured by collector







Solar Water Heating Technology Applications

Water Temperature Above Average Ambient Air Temperature	System Applications	Collector Technology
Low 0 to 10°C 0 to 18°F	Swimming pool heating	Unglazed mats
Medium 10 to 50°C 18 to 90°F	 Domestic water and space heating Facility cafeterias, laundries, hotels 	Glazed and insulated collectors
High > 50°C > 90°F	Industrial process heatingElectricity generation	Evacuated tubesFocusing collectors or parabolic troughs





Solar Thermal Market Sector Applications

- Residential Facility
 - Domestic hot water
 - Space heating and cooling
 - Swimming pool heating
- Facility or Community
 - Service hot water for hotels, motels, multifamily buildings, hospitals, recreation centers, swimming pools, and casinos.
- Industrial
 - Food or chemical processing
- Water Purification
 - Desalination
 - Pasteurization









Solar Water Heating System Types

Passive Systems	Active Systems
 Integral Collector Storage (ICS) Minimal freeze protection Minimal hard water tolerance Lower maintenance 	Open Loop, Pumped Direct • No freeze protection • Minimal hard water tolerance • High maintenance
ThermosyphonNo or minimal freeze protectionMinimal hard water toleranceLower maintenance	 Open Loop, Direct with Drain Down Freeze protection Minimal hard water tolerance High maintenance
	 Closed Loop, Antifreeze, Indirect Excellent freeze protection Good hard water tolerance High maintenance
	 Closed Loop, Drain Back, Indirect Excellent freeze and overheat protection Good hard water tolerance High maintenance
	Recirculation Loop (for larger facilities) Requires well-insulated collector (evacuated tube)





Solar Water Heating: Simple Evaluation Procedure

- Estimate daily water heating load
- Determine solar resource
- Calculate solar system size
 - Meet load on sunniest day
 - Undersize rather than oversize
- Calculate annual energy savings
- Calculate annual cost savings
- Estimate system cost
- Calculate savings-to-investment ratio as well as simple payback period
- Analyze in RETScreen <u>www.retscreen.net</u>
- Levelized cost of energy (LCOE): 1 kilowatt-hour (kWh) is \$.12 to \$.20 (Source: SunShot 2012)





Case Study: Arizona Recreation Center

Financing (2010)

\$192,000	Total System Cost (includes	
	full service, parts, delivery,	
	installation, warranty)	

\$117,000 System Price Post Rebate

(19,200) State tax credit

\$ 22,800 Net Cost w/ Tax Benefits

\$ 151,800 Total rebates/grants

- Solar company owned system for 1 year
- System then sold to the city for the discounted price of \$22,800
- The solar installation company collected the rebates and incentives.

The Solar Thermal System

- The solar panels heat water for the swimming pool, spa, domestic water supply, and building space heat
- The recreation center solar thermal heats water for the pool and hot tub.



NREL/PIX 05183



Example: Solar Thermal with PV and Efficiency



Statistics over 30 Days

Energy Used: 40.4 megawatt-hours (MWh) (\$5,246 used)

Energy Generated: 8.94 MWh (\$1,163 saved)

Net Utility Energy Bought: 31.4 MWh (\$4,083.33 spent)

Other Efficiency Measures Taken:

- Installed variable frequency drives that will adjust circulation automatically to meet needs versus running 24 hours a day for items like pool pumps and heating, ventilating, and air conditioning (HVAC) fan motors
- Replaced chillers and boilers and added controls that address building comfort levels
- Weatherized building with insulation and air sealing
- Replaced existing water fixtures with low-flow devices





Example: Colorado Recreation Center

Solar Thermal System

- Rated output: 7,400 therms
- Number of panels: 144 (ground-mounted)
- Annual energy savings: 9,360 therms
- System cost: \$360,000
- Installed Oct. 2011
- Building energy load offset:
 23%
- Carbon reduced: 109,587 lbs
- Annual cost savings: \$8,854

Solar PV System

- Rated output: 72 kilowatts (kW)
- Number of panels: 319 (roof-mounted)
- Annual energy savings: 86,537 kWH
- System net cost: \$209,935
- Installed Feb. 2011
- Building energy load offset: 16%
- Carbon reduced: 147,199 lbs
- Annual electric cost savings and renewable energy credits: \$10,591





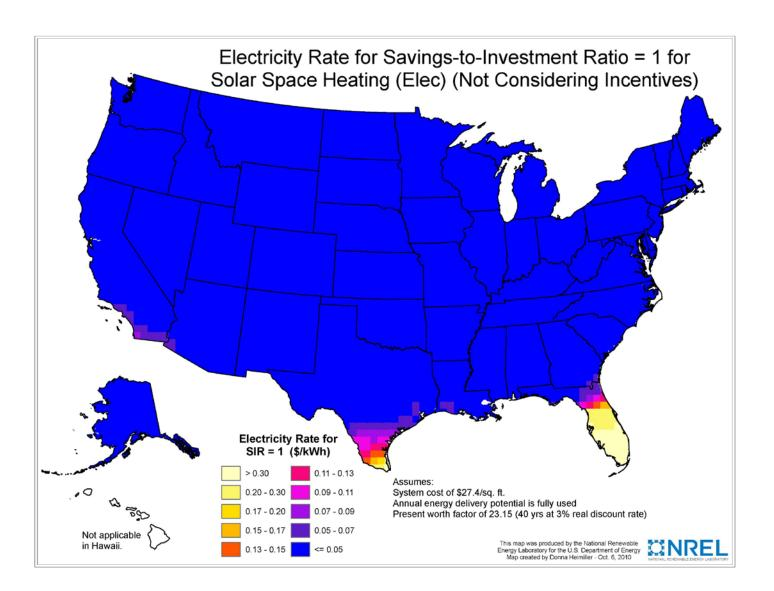
Solar Water Heating References

- American Society of Heating, Air Conditioning and Refrigeration Engineers (ASHRAE)
 - ASHRAE 90003 -- Active Solar Heating Design Manual
 - ASHRAE 90336 Guidance for Preparing Active Solar Heating Systems Operation and Maintenance Manuals
 - ASHRAE 90346 Active Solar Heating Systems Installation Manual
- Solar Rating and Certification Corporation (SRCC)
 - SRCC-OG-300-91 Operating Guidelines and Minimum Standards for Certifying Solar Water Heating Systems
- National Renewable Energy Laboratory (NREL)
 - Resource Maps: http://www.nrel.gov/gis/maps.html





Solar Vent Preheat Resource and Economics

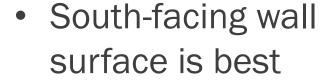






Solar Vent Preheat

- A preheating air system
- Sunlight strikes south facing vertical box wall.



45° of south gives80%



NREL/PIX 09173



NREL/PIX 09355





Project Considerations

- Panels are aluminum or steel
- Roll-punch slots with three porosity options
- Corrugated to increase structural rigidity
- High outdoor air ventilation requirement in heating dominated climate



Solar air collector material. NREL/PIX 09212



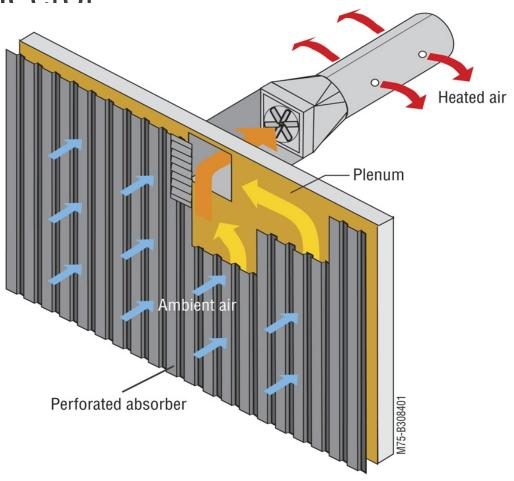
NREL/PIX 00599





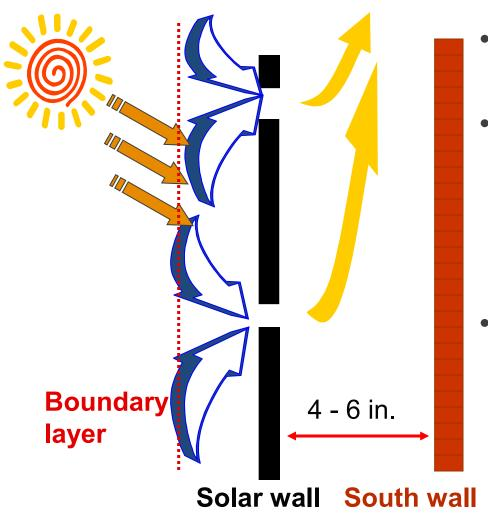
System Components

- Transpired solar collector
 - Perforated sheet of
- Air distribution
 - Ductwork, fan, and
- Controls
 - Temperature and ti
 Management Contr





Solar Vent Preheat Principle



- Sun warms the collector surface
- Heat conducts from collector surface to thermal boundary layer of air (1 millimeter [mm] thick)
- Boundary layer is drawn into perforation by fan pressure before heat can escape by convection



Advantages of Solar Vent Preheat

- Relatively low cost for on-site renewable energy utilization
- Reliability of equipment and system
 - Only moving part is the fan
 - Operates at ambient temperature
- Very low maintenance
- High efficiency
- No storage





NREL/PIX 17424

NREL/PIX 178254





Generic Cost Example

Building Occupancy	Daytime/7 days/week
Collector Area	30 feet (ft) x 60 ft
Energy Savings	150 kilowatt British thermal unit (kBtu)/square feet (ft ₂) x 1800 ft ₂ = 270 one million British thermal units (MMBtu)
Collector Cost	\$19,800
State Tax Credit	\$6,534 (33%)
Federal Tax Credit	10% = \$1,980
Accelerated Depreciation	Varies 10% up to \$2,000
Net Cost	\$10,000
Simple Payback	4 years
Heating Efficiency	70%



NREL/PIX 00957

Solar Vent Preheat



Photo from Rapid City, South Dakota, Recreation Center





Useful Solar Resources for PV and Vent Preheat

PROJECT DEVELOPMENT & FINANCE "GENERAL"

- For General Project Development & Finance: http://www.nrel.gov/applying_technologies/financing.html
- Tribal Business Structure Handbook (Nilles, Kathleen, NAFOA): www.nafoa.org

PROJECT DEVELOPMENT "RESOURCES"

- NREL Learning About Renewables:
 http://www.nrel.gov/learning/re_photovoltaics.html
- Renewable Energy Atlas: http://maps.nrel.gov/re_atlas
- In My Backyard (IMBY): http://www.nrel.gov/eis/imby/
- PVWatts: http://www.nrel.gov/rredc/pvwatts/

PROJECT DEVELOPMENT "OFF-TAKE"

- Power Purchase Agreement Checklist: http://www.nrel.gov/docs/fy10osti/46668.pdf
- Renewable Portfolio Standards:
 http://apps1.eere.energy.gov/states/maps/renewable_portfolio_states.cfm



Useful Solar Resources for PV and Vent Preheat

PROEJCT DEVELOPMENT "PERMITTNG"

- Federal Energy Management Program Environmental Siting Guide: http://www1.eere.energy.gov/femp/technologies/derchp_envsiting.html
- http://www1.eere.energy.gov/tribalenergy/guide/permitting_licensing.html.
- http://www1.eere.energy.gov/tribalenergy/guide/regulatory_agencies.html.

PROJECT DEVELOPMENT "TECHNOLOGY"

- Tribal Energy and Environmental Information Clearing House: http://teeic.anl.gov/er/index.cfm
- Renewable Energy Resource Assessment:
 http://www1.eere.energy.gov/tribalenergy/guide/assessing_energy_resources.html.

PROJECT DEVELOPMENT "CAPITAL"

 General Project Development & Finance: http://www.nrel.gov/applying_technologies/financing.html





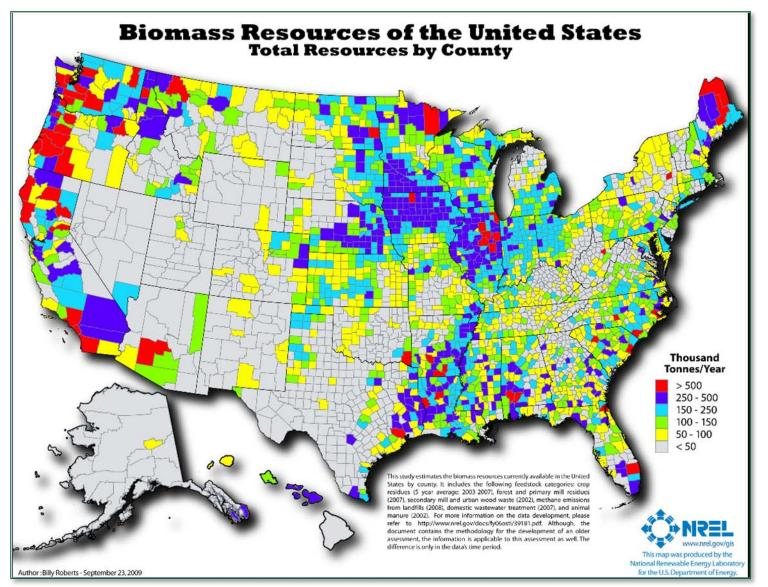
Course Outline

What we will cover...

- About the DOE Office of Indian Energy Education Initiative
- Course Introduction
- Solar Thermal and Solar Ventilation Air Pre-Heat
 - Resources, Technology, Examples & Cost, and References
- Biomass Heat
 - Resources, Technology, Examples & Cost, and References
- Geothermal Building Heat
 - Resources, Technology, Examples & Cost, and References
- Additional Information & Resources



Biomass Resource - GIS Map








Range of Bio-Energy

Biomass Feedstock



- Trees
- Grasses
- Agricultural Crops
- Residues
- Animal Wastes
- Municipal Solid Waste
- Algae
- Food Oils, Waste Oils

Conversion Process



- Combustion
- Gasification
- Pyrolysis
- Co-firing
- Enzymatic Fermentation
- Gas/liquid Fermentation
- Acid
 Hydrolysis/Fermentation
- Trans-esterification

Products

Fuels

- Ethanol
- Biodiesel
- "Green" Gasoline & Diesel

Power

- Electricity
- Heat

Chemicals

- Plastics
- Solvents
- Chemical Intermediates
- Phenolics
- Adhesives
- Furfural
- Fatty Acids
- Acetic Acid
- Carbon Black
- Paints
- Dyes, Pigments, and Ink
- Detergents
- Etc.

Food and Feed





Biomass Energy

- Biomass heating is a form of renewable energy generation
- Considered carbon-neutral in the nearterm
- It is a base-load (dispatchable) source of power and heat
- Intermediate products include pellets and torrefied biomass
- Industrial boilers can produce 100 to 10,000 boiler horse power (BHP) for:
 - Steam
 - Hot water
 - Thermal oil
 - Hot gas production



NREL/PIX 16161



Types of Biomass

 Residential stoves or boilers use chips, pellets, or logs

 Commercial or institutional heating boilers



Industrial








NREL/PIX 19255

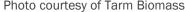




Residential Pellet Fuel Appliances

- Pellet Stoves
 - Have heating capacities that range between 8,000 and 90,000 Btu per hour
 - Suitable for homes as well as apartments or condominiums
- Freestanding stoves or fireplace inserts
- Pellet-fired furnaces and boilers
- Pellet fuel hoppers store the pellets until needed for burning. Most hoppers hold between 35 to 130 pounds (16 and 60 kilograms) of fuel, which will last 15 to 20 hours per day
- For More Information: see the Energy.gov Web page on wood and pellet heating in homes, including system selection, installation, chimney placement and sizing, maintenance, and fuels.







NREL/PIX 19254





Biomass Efficiency for Facility

- Typical biomass facility or residential boiler operating on wood fuel with a moisture content of 40% has a net efficiency of about 60%-65%
- LCOE can be \$0.05 to \$0.94/kWh. This strongly depends on feedstock cost. A more typical range is \$0.08 to \$0.20/kWh
- A pellet stove residential boiler will have higher efficiency because pellets have low moisture and ash content
- Efficiency is influenced by:
 - Moisture content of the biomass
 - Combustion air distribution and amounts (excess air)
 - Operating temperature and pressure
 - Flue gas (exhaust) temperature





Biomass for Community

- Reliability and cost of biomass supply is critical
- Residential and Commercial are proven technologies
- New, highly-efficient technologies making headway in U.S. and around the world



Biomass Heat Exchanger NREL/PIX 03447

Emissions

- Air emissions from a biomass system depend on:
 - System design
 - Fuel characteristics
 - Operation and maintenance factors
- This table shows typical emissions for a biomass heating system (based on Chiptec gasifier data) operating on 40% moisture content pine (lb/green ton)

Constituent	PM10	NOx	VOC	СО
Typical biomass system emissions [lb/green ton burned]	2.1	2.8	0.6	1.7
[ib/green ton burned]				



Biomass Siting

Depends on:

- Availability and cost of each type of biomass (chips, pellets, or logs)
- Competing fuel cost (e.g. fuel oil, natural gas, etc.)
- Peak and annual thermal load
- Building size and type
- Space availability
- Operation and maintenance staff availability and experience
- Local emissions regulations



Biomass Costs

- Residential
 - Pellet stoves range from \$1,750 to \$5,000 plus installation
 - Boilers range from \$10,000 to \$14,000 plus installation (80k to 200k Btu/hour) (some incentives are available)
- Commercial or community operation and maintenance costs include:
 - Fuel
 - Labor (2-5 hours per week, including fuel ordering and a daily walk-through)
 - Repair and replacement of mechanical parts
 - Ash disposal
- Thermal Heating Plants
 - Average \$350,000 per MMBtu/hr
 - Smaller plants have higher cost intensity than larger ones





Levelized Cost of Energy for Biomass

- The LCOE of biomass-fired power plants ranges from \$0.06 to \$0.29/kWh
 - Dependent on capital costs and feedstock costs, where low-cost feed-stocks are available
 - Dependent on capital costs. If modest, biomass can be a very competitive power generation option
 - Depending where low-cost agricultural or forestry residues and wastes are available, biomass can often compete with conventional power sources, even where feed stocks are more expensive
- Even with a large LCOE range, biomass is still more competitive than diesel-fired generation, making biomass an ideal solution for off-grid or mini-grid electricity supply

Source: The International Renewable Energy Agency (IRENA)



Biomass Success in Kodiak, AK

- Wood pellets in Coast Guard boilers are used in place of expensive fuel oil
 - Source of pellets: wood waste and second-growth trees from Tongass National Forest
- Benefits
 - Reduce fuel costs
 - Improve operations and resiliency
 - Support energy independence
 - Foster environmental stewardship





Source: The U.S. Department of Homeland Security





NREL Biomass Heating Plant

- Heats 9 million Btu/hr using pine beetle waste wood
- Tied into an existing hot water distribution system
- Cost was \$3.3 million in 2008.
 Financed by an ESPC (Energy Savings Performance Contract)
- Savings is approximately \$400,000 yearly, offering a simple payback of 8.25 years
- During cold weather: 1 truckload of wood chips/day produces 600 gallons of hot water per minute
- Storage capacity: 4 truckloads of wood chip fuel

Heats 725,000 ft₂



NREL/PIX 16579





State Biomass Policy

- Renewable Portfolio Standards:
 - 30 states have enacted a renewable portfolio standard (RPS) within which some kind of biomass is eligible. Mostly electric power, but some states include thermal
- As with biofuels, many biopower incentives have been passed on a state level to encourage biopower production
- For information on your state: http://www.dsireusa.org





Federal Biomass Policy

- Relevant Federal Legislation
 - USDA Farm Bill
 - Healthy Forests Act (HFRA)
 - U.S. Energy Initiative
 - National Energy Policy Act of 2005
 http://www1.eere.energy.gov/femp/regulations/
 epact2005.html





Useful Biomass Resources

RESOURCE

 NREL geographic information system (GIS) maps: <u>www.nrel.gov/gis/maps.html</u> <u>rpm.nrel.gov/biopower/biopower/launch</u> <u>maps.nrel.gov/biomass</u>

TECHNOLOGY

 Woody Biomass Utilization Desk Guide: <u>www.forestsandrangelands.gov/Woody_Biomass/documents/biomass_deskguide.pdf</u>

POLICY

 A supply chain analysis framework for assessing state-level forest biomass utilization policies in the United States:
 www.sciencedirect.com/science/article/pii/S0961953410002540



Course Outline

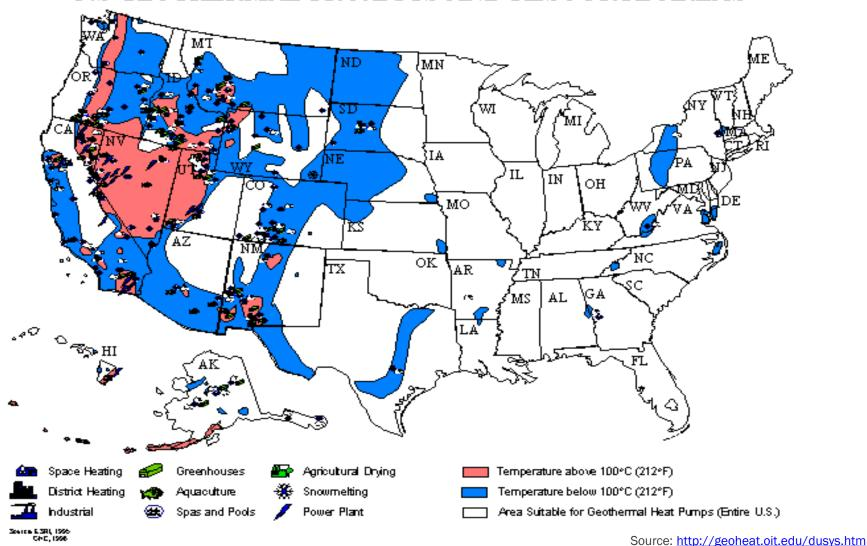
What we will cover...

- About the DOE Office of Indian Energy Education Initiative
- Course Introduction
- Solar Thermal and Solar Ventilation Air Pre-Heat
 - Resources, Technology, Examples & Cost, and References
- Biomass Heat
 - Resources, Technology, Examples & Cost, and References
- Geothermal Building Heat
 - Resources, Technology, Examples & Cost, and References
- Additional Information & Resources



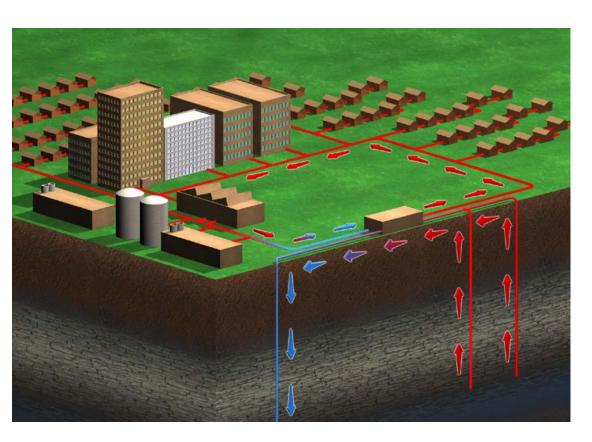
Geothermal Resource

U.S GEOTHERMAL PROJECTS AND RESOURCE AREAS





Community Scale



Direct Use

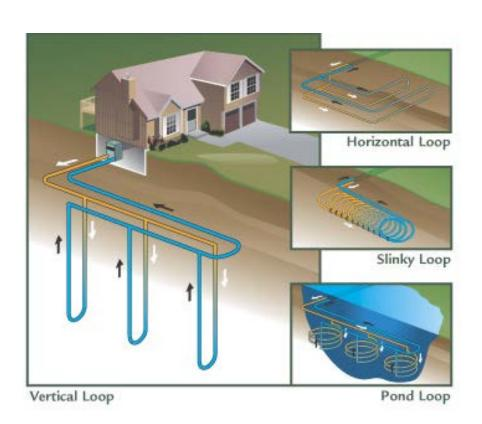
Uses low-temperature resources:

- District Heating
- Process Heat
- Agriculture
- Aquaculture



Residential Geothermal Heat Pumps

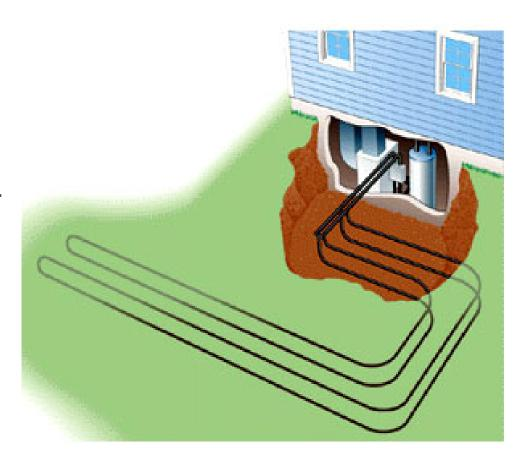
- Highly efficient method of providing <u>heating</u> and cooling
- Work by using ground temperature as a renewable resource for pumping heat in winter and rejecting heat in summer
- Cost effective
- Economic and environmental benefits





Hot Water Facility-Scale Geothermal

- Can provide all or part of a facility's hot water
- An auxiliary heat exchanger uses waste heat from the geothermal compressor (superheated gases) to heat water
- Uses excess heat that would otherwise be expelled to the loop





Low-Temperature Geothermal Example

Chena Hot Springs Resort in Alaska



- Commissioned in 2006
- Off-grid sustainable geothermal power and heat for multiple applications
- Commercial Power Production: Lowest in the world at 165°F



Photos from Chena Hot Spring Resort





Case Study: Citizen Potawatomi Geothermal

Fire Lake Project in Shawnee, Oklahoma: Two Buildings and Greenhouse



Geothermal Pond
Photo from Citizen Potawatomi Nation

- Commissioned in 2005, completed in 2007
- Project will offset 50% of HVAC operating costs
- Reduced maintenance costs and recovery of waste heat

Six Part Construction

- Construction of geothermal pond (a water source heap pump application)
- Construction of heat exchanger and vault header system
- Piping network connects pond loops to building
- Ground source heat pump system for Cultural Heritage Center



Case Study: Citizen Potawatomi Geothermal

Grand Casino completed in August 2007



Photo from Citizen Potawatomi Nation

Sustainable Business Venture:

- Geothermal plant and the Grand Casino provides community jobs
- Project costs were minimal at \$476,130
- Project spawned self funded 2011 and 2012 projects:
 - Bowling Center
 - Arena Building
 - Housing Units (70)



Case Study: School

- Facility:
 - 122,989 ft₂ school near Montreal
- System Description:
 - 167 ton multiple-energy (hybrid) horizontal closed loop system
 - System includes a solar wall and natural gas fueled fresh air preheating system
- Installation Costs:
 - Ground source heat pump (GSHP) = \$589K
 - Est. conventional system costs = \$800K
- Energy Savings:
 - 8% reduction in energy use compared to conventional systems operating at other schools in the area





Cost of Geothermal

- Residential (single family)
 - New Construction \$15,000 to \$20,000 for heating and cooling
 - Remodel \$15,000 to \$30,000 for heating and cooling
- Community
 - 107,000 ft₂ Middle School (600 students) GSHP built in 2011 \$1.3 million
 - Community College: \$860,000 GSHP
 - Geothermal Power Plant in Nevada: \$4.4 million
- Note that hybrid systems (coupled with a cooling tower or boiler) can make geothermal more cost effective



Geothermal Cost Effective? Yes!

	Electrical Generation	Geo Exchange Systems (Geothermal Heat Pumps)			
LCOE = \$42 to \$60/MWh		Residential	Commercial	Schools	
Cost/Megawatt	\$2,000,000 \$3,000,000				
Building Size		3,000 ft ²	7,200 ft ²	55,000- 112,000 ft ²	
Install Cost		\$15,000 - \$20,000	\$408,000	\$240,000 - \$1,090,000	
Annual Savings		\$600-\$1,500	\$ 2,098,000	\$20,000- \$42,000	
Cost/Ton			\$1,500	\$1,500	





Useful Geothermal Resources



NREL geographic information system (GIS) maps: www.nrel.gov/gis/maps.html

TECHNOLOGY

Geothermal Resources Council

POLICY

A supply chain analysis framework for assessing state-level forest biomass utilization policies in the United States:

www.sciencedirect.com/science/article/pii/S0961953410002540





Resources & Maps

- NREL Geothermal: http://www.nrel.gov/gis/geothermal.html
- DOE Geothermal Technologies Program: <u>http://www1.eere.energy.gov/geothermal/faqs.html</u>
- Western Area Power Administration:
 http://www.wapa.gov/es/pubs/fctsheet/GHP.pdf



Thank You & Contact Information

For Technical Assistance:

IndianEnergy@hq.doe.gov.

DOE Office of Indian Energy Website:

www.energy.gov/indianenergy

NREL Technology Websites:

www.nrel.gov/learning/re_basics.html

Amy Hollander

Amy.hollander@nrel.gov





INFORMATION ON THE CURRICULUM PROGRAM & OFFERINGS





Curriculum Structure & Offerings

Foundational Courses

 Overview of foundational information on renewable energy technologies, strategic energy planning, and grid basics

Leadership & Professional Courses

 Covers the components of the project development process and existing project financing structures



Foundational Courses

Energy Basics

Assessing Energy Needs and Resources

Electricity Grid Basics

Strategic Energy Planning

Renewable Energy Technology Options

Biomass

Building Heat & Hot Water

Geothermal

Hydroelectric

Solar

Wind

All courses are presented as 40-minute Webinars online at www.energy.gov/indianenergy

