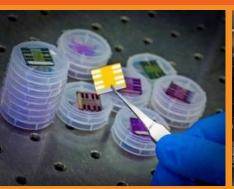


#### SOLAR ENERGY TECHNOLOGIES OFFICE











#### Solar Energy Technologies Office

Quarterly Stakeholder Webinar

Solar Energy Technologies Office

#### **Solar Energy Technologies Office**



Dr. Charlie Gay



Dr. Becca Jones-Albertus

Deputy Director and Acting

Soft Costs Program Manager



Dr. Elaine Ulrich
Acting Senior Advisor



Ebony Brooks
Operations Supervisor



Dr. Lenny Tinker

Photovoltaics Program

Manager



Dr. Avi Shultz
Concentrating Solar-Thermal
Power Program Manager



Dr. Guohui Yuan
Systems Integration
Program Manager



Garrett Nilsen
Technology to Market
Program Manager

#### **Agenda**

#### **SETO Overview and Updates**

Becca Jones-Albertus, Deputy Director, Solar Energy Technologies Office

#### **American-Made Solar Prize**

Garrett Nilsen, Program Manager, Solar Energy Technologies Office

#### **Solar Energy Innovation Network**

Becca Jones-Albertus, Deputy Director, Solar Energy Technologies Office Guest Speaker, Luis Reyes, CEO, Kit Carson Cooperative

#### **Solar Energy Technologies Office**

#### WHAT WE DO

The Solar Energy Technologies Office funds early-stage research and development in three technology areas: photovoltaics, concentrating solar power, and systems integration with the goal of improving the affordability, reliability, and performance of solar technologies on the grid.

#### HOW WE DO IT

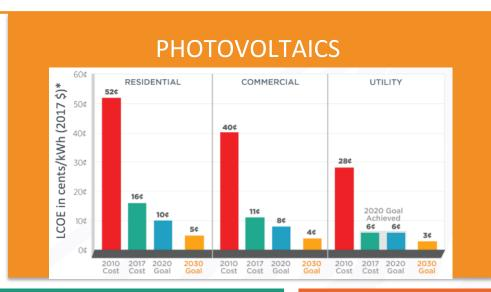
Cutting-edge **technology development** that drives U.S
leadership and supports a growing
and skilled workforce.

Research and development to address integration of solar to the nation's electricity grid.

**Relevant and objective technical information** on solar technologies to stakeholders and decision-makers.

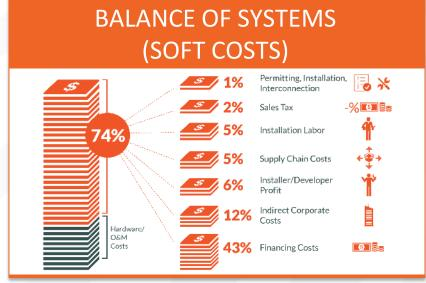


#### **SETO Subprograms**





# Sensors throughout the grid system allow grid operators to better understand how energy moves along the grid. Line Sensor ((Remote Intelligent Switch ))) ((Remote Fault Indicator Additional Situational Awareness Tools Substation Automation Wireless Neighborhood Communication Network Voltage Regulator Advanced Inverter With Energy Savings Counter Heat Pump / AC Unit Thermostat Smart Appliances Battery Smart Appliances Plug Smart Appliances Plug Smart Appliances Restery Stronge Flectric Water Heater Thermal Energy Spring Smart Appliances Plug





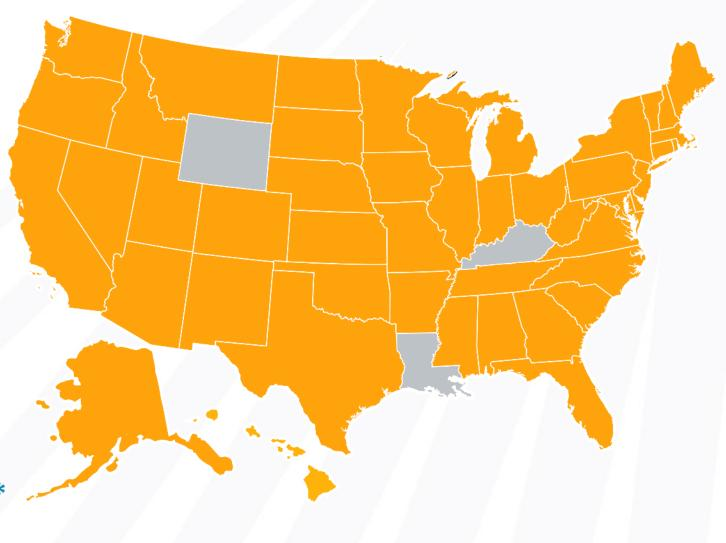
#### **DOE Solar Office Funds 350+ Active Projects**

Projects and partners in 47 states plus the District of Columbia









#### **SETO Budget**

SETO SUBPROGRAM	2016	2017	2018	2019
Concentrating Solar Power	\$48,400,000	\$55,000,000	\$55,000,000	\$55,000,000
Photovoltaic R&D	\$53,152,000	\$64,000,000	\$70,000,000	\$72,000,000
Systems Integration	\$52,447,000	\$57,000,000	\$71,200,000	\$54,500,000
Balance of Systems (Soft Costs)	\$34,913,000	\$15,000,000	\$11,000,000	\$35,000,000
Innovations in Manufacturing (Technology to Market)	\$43,488,000	\$16,600,000	\$34,400,000	\$30,000,000
NREL Facility Support	\$9,200,000			
TOTAL	\$241,600,000	\$207,600,000	\$241,600,000	\$246,500,000

#### **Update of SETO Activities in Q2-Q3 2019**

- Announced \$130M for <u>SETO Fiscal Year 2019 Funding Opportunity</u>
- Shared NREL's Success in Silicon Module Performance Measurements

## What's next wor SOLAR?

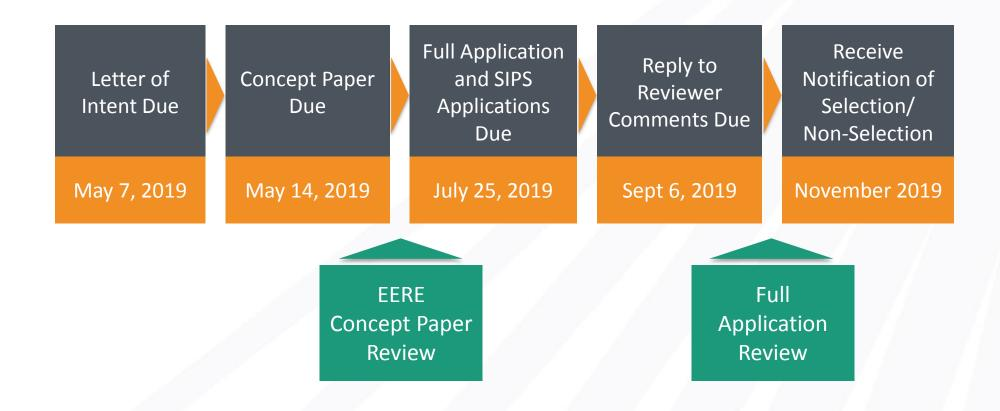
#### **Solar Energy Technologies Office FY2019 Funding Program** \$130 Million for Advanced Solar Energy Research

The U.S. Department of Energy Solar Energy Technologies Office is looking to fund up to 80 projects that lower the cost of photovoltaic and concentrating solar-thermal power technologies, improve grid integration, develop manufacturing solutions, and lower soft costs by reducing regulatory burdens.

#### **Funding Opportunity Topic Areas**

- Photovoltaics Research and Development
- Concentrating Solar-Thermal Power Research and Development
- Balance of Systems Soft Costs Reduction
- Innovations in Manufacturing Hardware Incubator
- Advanced Solar Systems Integration Technologies

#### **FY 2019 FOA Timeline**



Expected Timeframe for Award Negotiations: November 2019 - February 2020

#### **Technical Merit Review Criteria**

#### Full Applications will be evaluated against the merit review criteria shown below:

#### **Criterion 1: Innovation and Impact** (50% weight)

The project is innovative and impactful, assuming the stated outcomes can be achieved as written. The project is differentiated with respect to existing commercial products, solutions, or technologies. If successful, the project is scalable to have a broader impact and maintained at a sufficiently large scale after project completion.

#### **Criterion 2: Quality and Likelihood of Completion of Stated Goals** (30% weight)

The application demonstrates an understanding and appreciation of project risks and challenges the proposed work will face and incorporates reasonable assumptions related to the execution of the project (i.e. market size, customer participation, costs, speed of proposed scale-up or adoption). The information included for the project is validated through customer trials, data from prior work, report references, technical baselines established, etc. The stated goals of the project are SMART (Specific, Measurable, Achievable, Relevant, and Timely) and likely to be accomplished within the scope of this project. The proposed budget is reasonable to achieve the objectives proposed.

#### **Criterion 3: Capability and Resources of the Applicant/Project Team** (20% weight)

The team is well qualified and has the capability and resources necessary to successfully complete the project. The team (including proposed subrecipients) have the training and experience to achieve the final results on time and to specification. The project team is fully assembled and committed to the project (verified through letters of support) and has a demonstrated record of successful past performance.

Learn more about the funding process.

## Success Story: NREL Achieves World's Most Accurate Silicon Module Performance Measurements



#### **BACKGROUND**

- Module ratings estimate how much electricity a panel can create from the sun; project developers and plant owners use these ratings to know how many panels they need to buy and the total cost of their system.
- The precision of this measurement affects module prices and manufacturers' revenue.

#### **SUCCESS**

- In 2015, NREL researchers recently configured the world's most precise performance measurement for silicon modules. They reduced the uncertainty from 3% to within 1.1%.
- For a PV manufacturer, the 3% to 1.1% difference could increase profits by up to about \$5 million per gigawatt of modules produced.

#### **Update of SETO Activities in Q2-Q3 2019**

- Announced \$130M for <u>SETO Fiscal Year 2019 Funding Opportunity</u>
- Shared NREL's Success in Silicon Module Performance Measurements
- Announced the <u>second round of the American-Made Solar Prize</u>
- Announced the <u>Round 1 finalists for the American-Made Solar Prize</u>
- Announced the <u>winners of the Solar in Your Community Challenge</u>
- Announced a new collegiate challenge, the Solar District Cup



#### American-Made

## SOLARPRIZE

Up for the challenge? Visit herox.com/Solar Prize to compete.

#### What is the Solar Prize?



An open prize competition that allows entrepreneurial teams to compete, through a series of progressive contests, to build and develop new ideas, products, and solutions that will lead to the creation of:

- New domestic businesses and jobs
- Innovative solar solutions and products
- Improved manufacturing processes
- Public-private partnerships that will accelerate innovation

#### **Solar Prize**

The potential for innovation is all around us, but many thought-leaders need a kick-start to build connections and secure investments to advance their ideas.

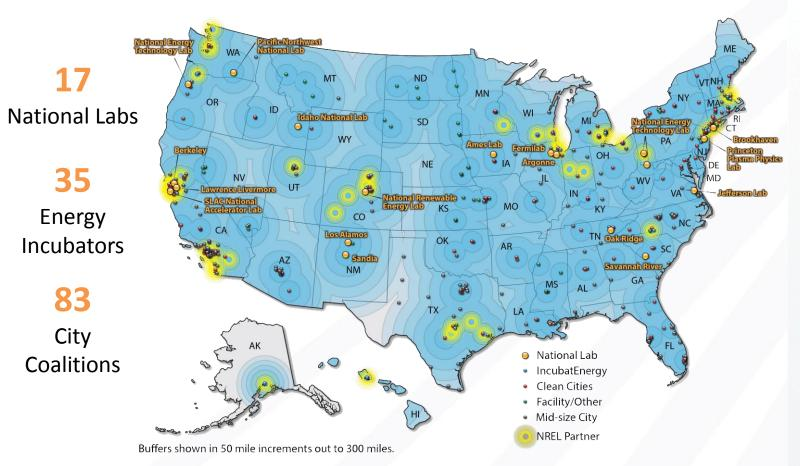
#### The Solar Prize will:

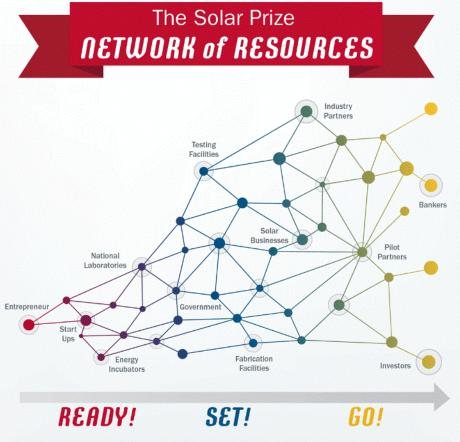
- Provide serious prize opportunities to accelerate new innovation
- Make invaluable expert connections that could not easily be made without this competition
- Tap into national laboratory expertise and IP opportunities
- Provide opportunities for teams and investors to connect at the early stages of business and product development





#### **Activating the American-Made Challenges Network**





generates more connections for entrepreneurs and supports their success

The American-Made Network expands throughout the competition and increasingly

#### **Solar Prize Round 1 Finalists**



#### **Solar Prize Round 2**

- The Ready! Contest opened on March 22, 2019.
- The Ready! Contest submission deadline was July 16, 2019.
- Semifinalists will be announced in September 2019.
- The Set! Contest will open in September 2019. Finalists will be determined at a demo day in early 2020. This will mark the beginning of the final Go! Contest period.
- The final winners will be determined at a demo day in late 2020.

#### **Solar Power International**

#### Join SETO for a few events at SPI!

Tuesday, September 24, 2019

- Solar Prize Go! Contest Demo Day Pitch 9:00-11:00 a.m. on the main stage immediately following the general session
- **Solar in Your Community Challenge Panel** 2:30-3:30 p.m. on the show floor
- Power Hour American Made Challenges Solar Prize 5:00-6:00 p.m. at the Innovation Theater
  - We will announce the two Round 1 Go! Contest winners and plan to announce the Round 2 Ready! Contest semifinalists.

#### **Solar District Cup**

The <u>Solar District Cup</u> prepares students to become leaders in the next generation of distributed solar energy. As competitors, students will:

- Engage with industry leaders and industry professionals to forge mentorships and connections that will aid their transition to the solar energy workforce upon graduation
- Incorporate real-world electricity data and energyuse constraints in the development and design of their energy systems
- Create conceptual physical and electrical layouts, build financial models, perform data analysis, and evaluate for land use, permitting, and other regulations
- Build experience with real-life examples of innovative, integrated renewable energy design in the marketplace
- Compete to win a Solar District Cup division!



#### **Update of SETO Activities in Q2-Q3 2019**

- Announced \$130M for <u>SETO Fiscal Year 2019 Funding Opportunity</u>
- Shared NREL's Success in Silicon Module Performance Measurements
- Announced the <u>second round of the American-Made Solar Prize</u>
- Announced the <u>Round 1 finalists for the American-Made Solar Prize</u>
- Announced the <u>winners of the Solar in Your Community Challenge</u>
- Announced a new collegiate challenge, the Solar District Cup
- Hosted the <u>SETO CSP Program Summit 2019</u> in California

## **Upcoming Request for Information: Modeling and Analytics for Solar Grid Integration**

The Planning and Operation Models and Data Analytics for Solar Grid Integration RFI will inform strategies relating to the modeling, monitoring, predicting, and controlling of solar photovoltaic (PV) systems. As the penetration of solar PV on the grid grows, these activities will become more important as grid operators consider how solar adoption impacts grid planning and operations technologies.

#### This RFI covers three broad categories:

- Real-time and forecasted data acquisition and ingestion for high penetration of PV
- Distribution network analysis for high penetration of PV
- Power system stability for high penetration of PV

Subscribe to our newsletter at <a href="mailto:energy.gov/solar-newsletter">energy.gov/solar-newsletter</a> to be informed!

#### **Interested in Joining Us?**



Join our team. Design national R&D strategies across:





**Systems Integration** 



Technology to Market



Concentrating Solar-Thermal Power



Balance of Systems (Soft Costs)

#### **SETO Newsletter – Stay in Touch**

The SETO newsletter highlights the key activities, events, funding opportunities, and publications that the solar program has funded.



**SIGN UP NOW:** energy.gov/solar-newsletter

## QUESTIONS?

Please use the Q&A feature to ask your questions.



#### **Solar Energy Innovation Network**

The <u>Solar Energy Innovation Network</u> is a collaborative research program that supports multi-stakeholder teams to research and share solutions to real-world challenges associated with solar energy adoption.

#### **APPROACH**

- Teams identify local and regional challenges, and receive technical and financial assistance to formulate and test innovations, and validate new models
- Teams meet in person for several multiday work sessions to further refine solutions and learn from other teams
- Research and innovative solutions shared through peer network

#### **OBJECTIVE**

 Develop innovative solutions that make solar energy adoption easier and enable stakeholders across the United States facing similar challenges to replicate them.









#### **Innovation Network – Round 1**



#### ROUND 1 TOPICS (January 2018–June 2019)

- Improving Reliability and Affordability of Solar Energy through Options Analysis and Systems Design
  - Grid impacts and costs anticipated for various penetration levels of solar and other DERs
- Improving Grid Flexibility and Resiliency through Advanced Siting and Operations of Solar + DER
  - Value of combining solar and other DERs, such as storage, for grid flexibility, reliability, and resiliency

#### **ACTIVITIES**

- Identified solar potential on a city-wide scale to inform planning
- Modeled the economics of novel applications of PV, such as pairing it with electric vehicle charging at workplaces or with storage for peak demand reduction
- Produced a distribution system modeling tool to support distribution utility decisions by identifying the benefits and impacts of adding DERs to specific locations on the grid
- Worked with stakeholders to prioritize energy goals and design pilot projects that demonstrate novel, costeffective solar and DER solutions
- Assessed the resiliency value of DERs and other value streams.

#### **Innovation Network – Round 1 Participants**



Utilities and ISOs	Industry	Non-Profits	Universities	State and Local Governments
Kit Carson Electric Cooperative Rocky Mountain Power Xcel Energy PJM Interconnection Holy Cross Energy Glenwood Springs Municipal Utility Aspen Municipal Utility Redwood Coast Energy Authority New York Power Authority Orlando Utility Commission Lancaster Choice Energy Peninsula Clean Energy Illinois Community Choice Aggregation Network	ZEF Energy Guzman Renewable Energy Partners Converge Strategies Chris Cone Consulting TerraVerde Energy, LLC Extensible Energy Cliburn and Associates The Greenlink Group The Energy Authority Renewable Taos, Inc. Community Office for Resource Efficiency	Montana Renewable Energy Association (MREA) Utah Clean Energy Center for Climate Protection Clean Energy States Alliance Great Plains Institute National Association of Regulatory Utility Commissioners (NARUC) Florida Renewable Energy Association Seven Generations Ahead Clean Coalition Clean Energy Economy for the Region Yellowstone-Teton Clean Cities Minnesota SEIA Center for Energy and Environment	University of Central Florida University of Hawaii at Manoa University of Montana Humboldt State University	Connecticut, District of Columbia, Florida, Hawaii, Minnesota, Montana, New Hampshire, New Mexico, Rhode Island, Washington, Wisconsin  Bozeman MT, Chicago IL, Eagle County CO, Garfield County CO, Humboldt County CA, Missoula MT, Moab UT, Oak Park IL, Orlando FL, Park City UT, Pitkin County CO, River Forest IL, Saint Paul MN, Salt Lake City UT, San Diego CA, Whitefish, MT



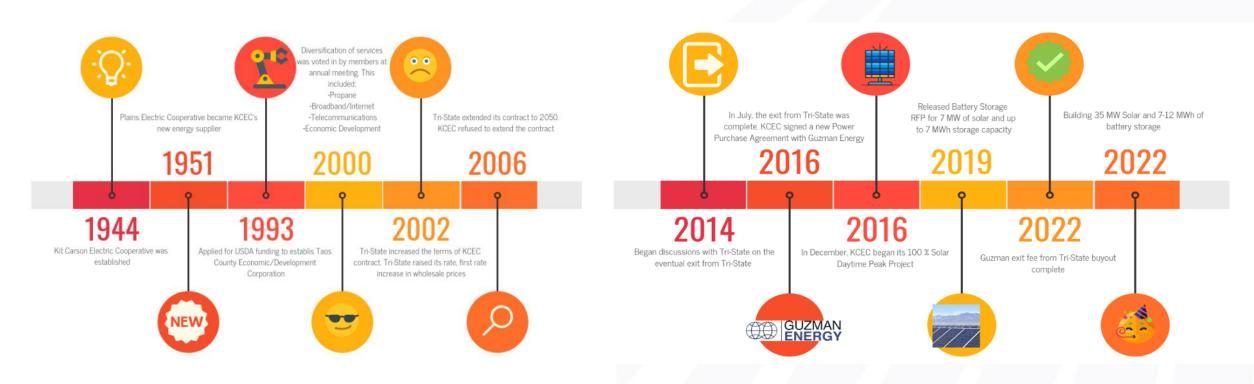
## Kit Carson Electric Cooperative

...and the Solar Energy Innovation Network

Luis A. Reyes, Jr.

CEO Kit Carson Electric Cooperative, Inc.

#### **Kit Carson Electric Cooperative**





9,000 broadband connections

3,200 propane customers

29 communities



2,900 miles of electric and highspeed fiber optic lines

183 critical facilities

20,500 households



3,600 businesses



SOLAR ENERGY TECHNOLOGIES OFFICE

Office of ENERGY EFFICIENCY ENERGY & RENEWABLE ENERGY

#### The Challenge Brought to the Solar Energy Innovation Network

How to model DER integration into the grid?

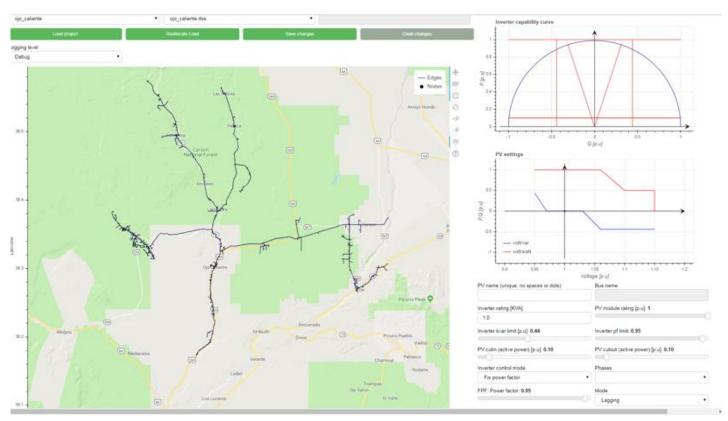
- Integrating legacy infrastructure
- Front-of-the-meter utility scale solar installations
- Behind-the-meter rooftop solar installations
- Battery storage
- Electric vehicles

Thereby, determining cost-effective, strategic siting for proposed DER installations.



The (DG)<sup>2</sup> Tool

#### (DG)<sup>2</sup> Tool – Distributed Energy on Distribution Grids



A screenshot of the tool

#### The Tool

- (DG)<sup>2</sup> was developed by NREL
- Open-source tool with a licensing agreement
- The primary audience are the 900 U.S.
   cooperatives and municipal energy utilities
- It addresses core utility challenges:
  - Strategic siting Renewable Energy Zones
  - Modeling the economic value DERs
  - Conducting a base-case analysis and a system impact study
  - Identifying lowest-cost grid infrastructure upgrades and/or cost-deferral opportunities
  - Answering technical questions:
    - What system weaknesses do we have?
    - Does it meet our engineering standards, create any backflow to transformers or transmission lines, create a voltage/disturbance issue, require upgraded equipment, etc.

#### Benefits of Participating in the Innovation Network

- Addressed the core utility challenges
  - Strategic siting is a new process
- Developed Renewable Energy
   Zones for strategic planning
  - Enabling land lease negotiations with substantive data
- High quality expertise of the NREL staff and its partners; e.g., RMI

- Encouraged KCEC's towards future planning
  - Improved KCEC's processes and systems
- Integrated Kit Carson's Partners
  - Guzman Energy
  - Others
- Established long term partnerships

Thank You!

#### Innovation Network – Round 2 Open Solicitation



#### **ROUND 2 TOPICS**

#### Solar in Rural Communities

- Proposals will support cooperative utilities, counties and other rural community stakeholders by analyzing and testing the potential for solar PV to improve energy affordability and resilience in rural contexts.
- Topic includes solar in combination with other technologies, such as storage, and in microgrids.

#### Commercial-Scale Solar

- Proposals will address barriers and how to reduce the costs of solar energy for the commercial-scale solar market, which includes commercial buildings (e.g., offices, warehouses, hospitals, hotels, retail stores, schools, or higher-education facilities) and multifamily residential buildings.
- Topics on rooftop PV and community solar are eligible.

#### APPLICATION DEADLINE

• Stage 1 Proposals (Concept Papers) due no later than 4:00pm MDT on September 4, 2019

## QUESTIONS?

Please use the Q&A feature to ask your questions.



#### **Next Webinar**

The next SETO Quarterly Webinar will be in October 2019. Sign up for our newsletter at <a href="mailto:energy.gov/solar-newsletter">energy.gov/solar-newsletter</a> to be the first to know!

