

Proudly Operated by Battelle Since 1965

# Challenges and Opportunities for Wet-Waste Feedstocks – Resource Assessment

#### CORINNE DRENNAN

Energy and Environment Directorate corinne.drennan@pnnl.gov

Bioenergy 2015 24 June 2015



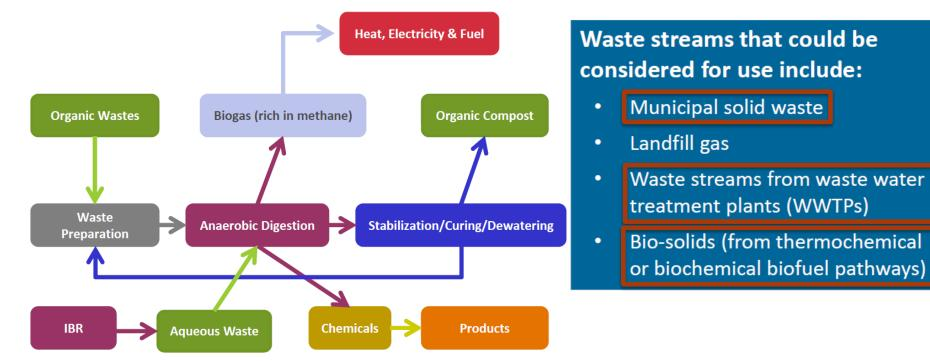
## **BETO Waste-to-Energy Efforts**



2

There is a significant near-term market entry opportunity to develop WTE technologies in the U.S., specifically with regard to anaerobic digestion at landfills to recycle organic waste biomass into renewable energy, thereby enabling a national network of distributed power and biofuel production sites.

#### Waste-to-Energy Cycle

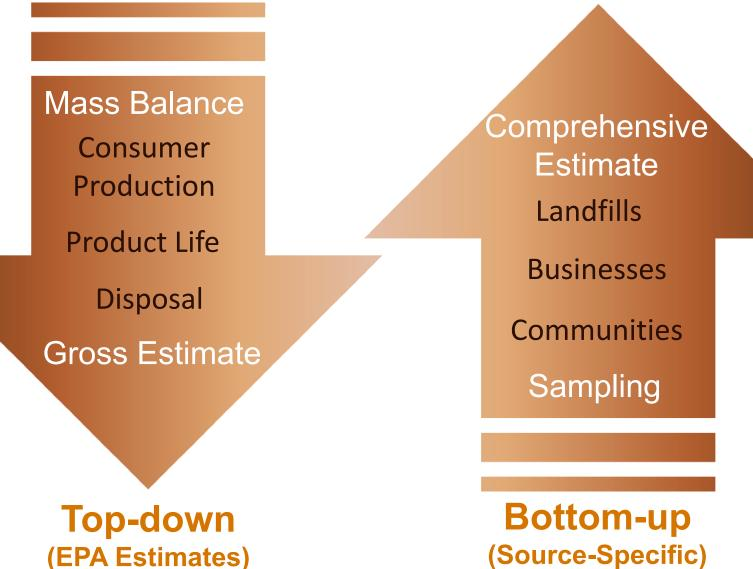


\*From presentation by Jonathan Male at Waste-to-Energy Workshop on 11/05/2014

#### **Resource Assessment Approaches – MSW**



Proudly Operated by Battelle Since 1965



### **MSW Top-Down Approach – Results**



Proudly Operated by Baffelle Since 1965

	Massa Osmanatad	Percent of
Materials	Mass Generated (MM sTon)	Total Generation
Paper and Paperboard	85.3	33.9
Glass	13.2	5.3
Metals		
Ferrous	14.2	5.7
Aluminum	3.26	1.3
Other Nonferrous	1.65	0.7
Total Metals:	19.1	7.6
Plastics	29.5	11.7
Rubber and Leather	6.54	2.6
Textiles	11.8	4.7
Wood	13.9	5.5
Other Materials	4.55	1.8
Total Materials in Products:	164.79	73.2
Other Wastes		
Food Scraps	31.3	12.4
Yard Trimmings	32.4	12.9
Miscellaneous Inorganic Wastes	3.72	1.5
Total Other Wastes:	67.42	26.8
Total MSW:	251.31	100

#### Bottom Line 31 M stons →WTE 82 M stons → Recycled 138 M stons → Landfill

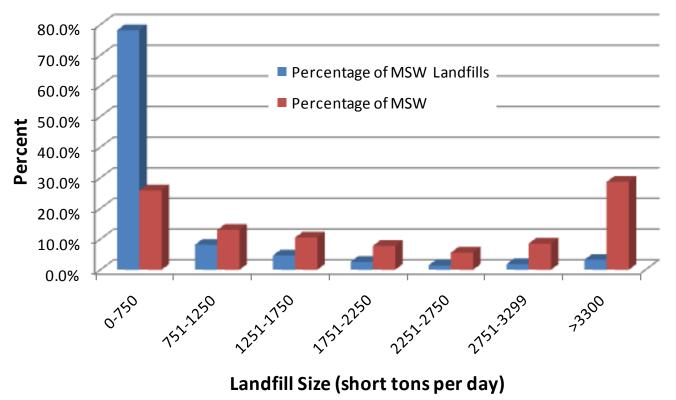
Franklin Associates, EPA 2007

### **MSW Bottom-Up Approach – Results**



Proudly Operated by Baffelle Since 1965

- Landfill site-specific data available in 44 states
  - Missing: Alaska, Kansas, Montana, Rhode Island, Wyoming, Florida
  - Result: 341 M stons (2006)



#### **Nation-Wide Landfill Distribution**

## Why The Discrepancies?

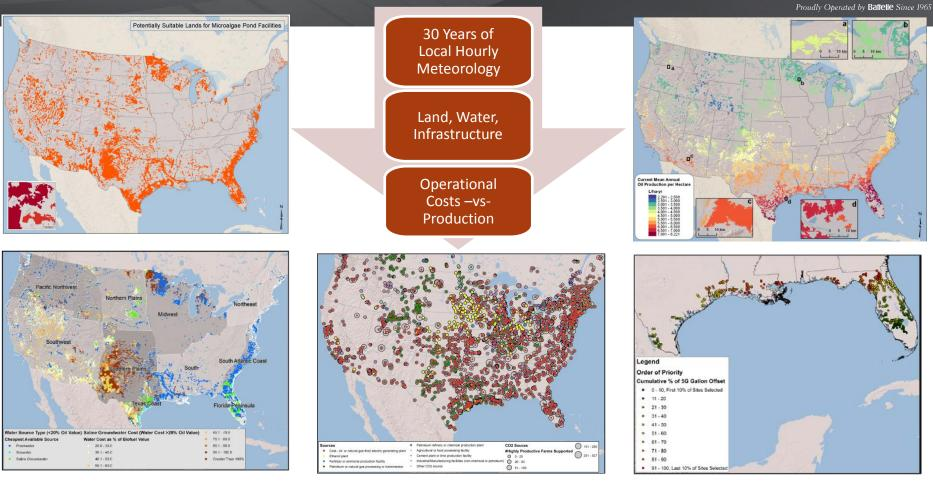


- Bottom-up estimate (341 M stons) is more than 35% greater than top-down estimate total (251 M stons) and 147% greater than top-down estimated to be actually available (138 M stons)
  - Non-MSW
    - C&D debris
    - Agricultural residues
    - Biosolids: 20% of 8 M dry stons handled by landfills (EPA-530-R-99-009 1999, EPA-832-R-06-005 2006)
  - Estimation methods at landfill sites (scales, volumetric reporting)
  - Uncertainty of post-landfill diversions
  - Similar discrepancy in other studies (Simmons, 2006)
- Wet resources impacted by of spatial and seasonal variability

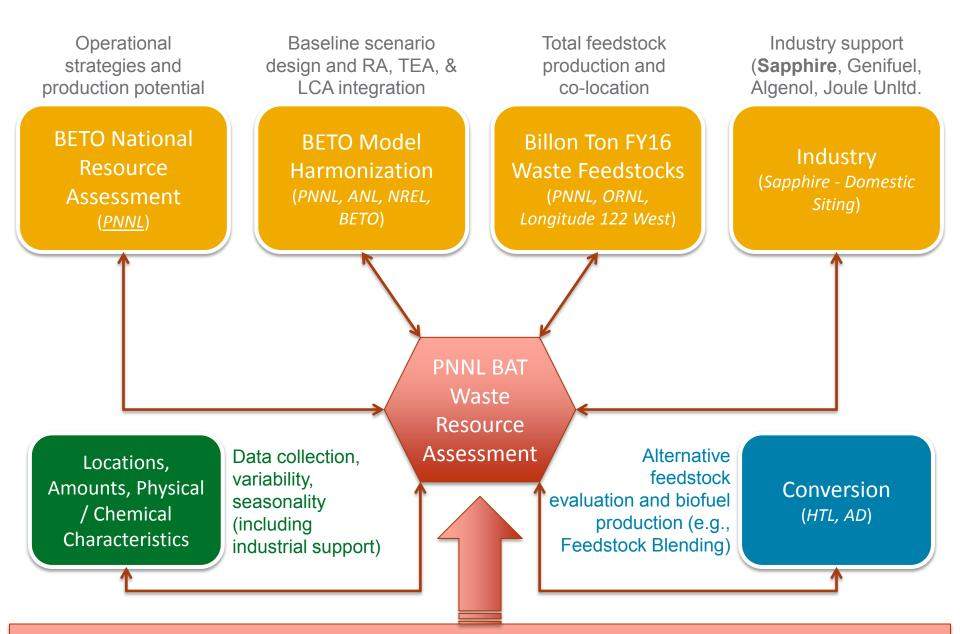
Site-specific resource analysis necessary for understanding potential

### Site-Specific Resourcing & Conversion

Pacific Northwest



Biomass Assessment Tool (BAT) Fine temporal and spatial scale for site potential, risks, and ranking



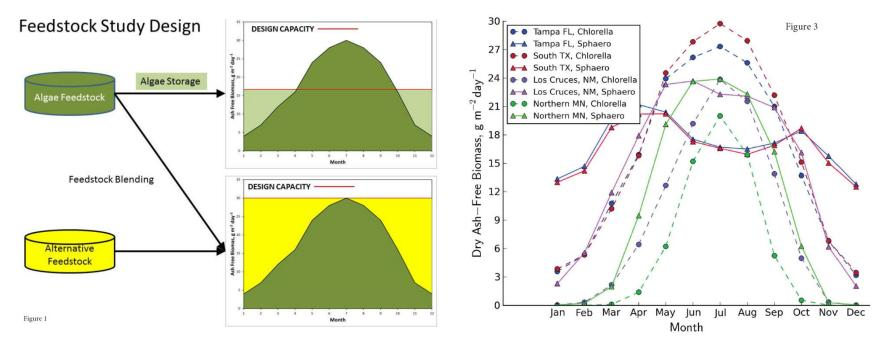
The BAT provides a high-resolution analysis tool for linking key BETO & industry research activities to achieve high-impact objectives

# Alternative Feedstock Evaluation and Biofuel Production (e.g., Waste to Energy)



Proudly Operated by Baffelle Since 1965

#### Key Risk for Algal Biomass Production: Spatial/Temporal Variability



- Regional, seasonal, and short term algal production variability introduce considerable inefficiency and uncertainty to algal biofuel enterprise design and operations.
- Blending w/alternative feedstocks having superior storage and transportation properties (MSW, Biosolids, animal manure, etc.) offers potential for stabilizing feedstock throughput.

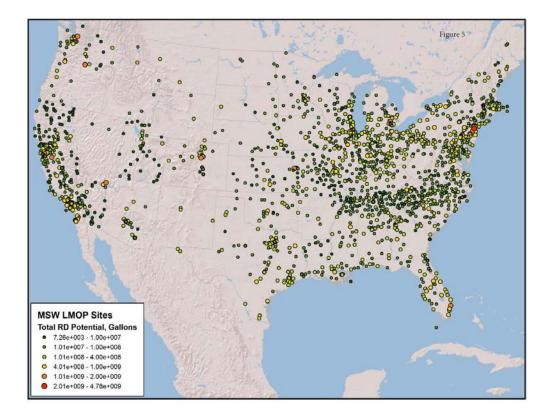
# First Step: Broadly Assess Potential for Blending of Individual Feedstocks



Proudly Operated by Baffelle Since 1965

#### Municipal Solid Waste

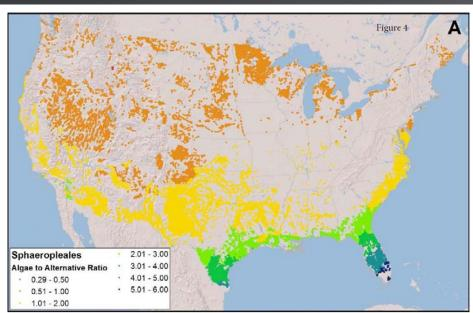
- Two Sources
  - Legacy (in-place waste)
  - Collections
  - Multiple components w/high carbon content (e.g., paper, wood, yard and food waste)
  - Challenge:
    - Sorting and pre-processing
    - Analysis:
      - EPA Landfill Methane Outreach Program (LMOP)
      - 2,235 landfills were generally geolocated

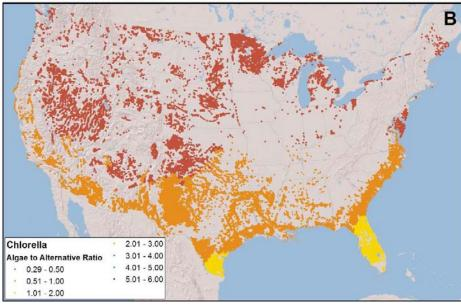


## Algae – MSW Feedstock Blending Opportunity

Proudly Operated by Battelle Since 1965

- Specify processing design capacity at maximum monthly mean algal production
  - Satisfy algal biomass shortfall via MSW
- Sphaeropleales with blending:
  - 15.2 BGY RD
  - Land requirement reduced by 34%
  - Slight decrease in water use
- Chlorella with blending
  - 16.9 BGY
  - Land requirements reduced by 50%
  - Water consumption reduced by 62%
- Reduction in nutrients

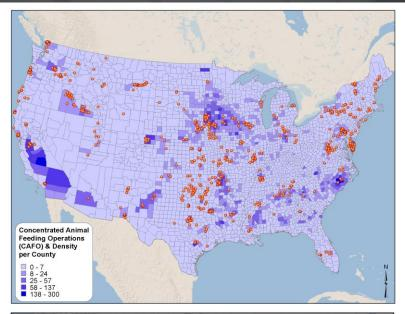


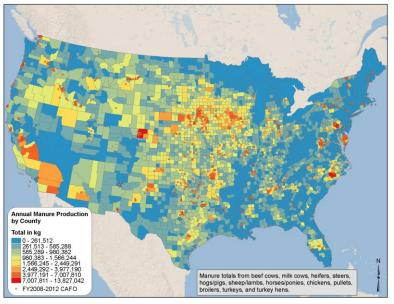


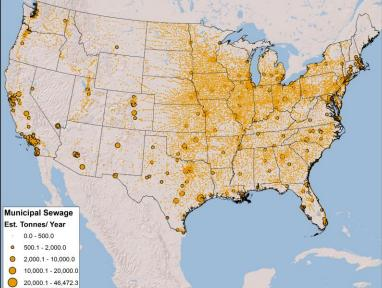
### **Other Candidate Feedstocks**



Proudly Operated by Battelle Since 1965









## Hydrothermal Liquefaction (HTL) Overview

Proudly Operated by Battelle Since 1965

13

#### Hydrothermal Liquefaction (HTL)

 Conversion of a biomass slurry (e.g., wood, algae, other) to bio oil and aqueous product

■ ~ 350°C

📕 ~ 3000 psig

Slurry Feedstock HT Bio oil Aqueous Product Product (contains organics) Catalytic Catalytic Hydrotreatment Hydrothermal Gasification (CHG) Clean Aqueous Hydrotreated Product

Current PNNL Efforts:

Bio oil product is refined via **Catalytic Hydrotreament** and fractionated by **Distillation** to gasoline, diesel, jet fuel, and bottoms



# Pairing Resources with Conversion – Hydrothermal Liquefaction (HTL)



Proudly Operated by Baffelle Since 1965

- Moisture Content
  - HTL requires feedstock to be 20% to 35% dry solids
  - Secondary sludge and algae can be as low as 2% dry solids
  - Typically need to dewater algae and biosolids in pre-treatment
  - Some MSW components can be relatively low in moisture content
    - Paper (6% ~34% of MSW), cardboard (5%), textile (10%), wood (20%)
  - Blending to achieve moisture content requirements can avoid the need for energy intensive dewatering (e.g., algae + paper + wood)

Co-location can be designed to minimize transportation

HTL conversion + landfill + algae production + municipal biosolids



Source: Municipal Solid Waste in the United States: 2009 Facts and Figures, EPA

### **Additional Considerations**

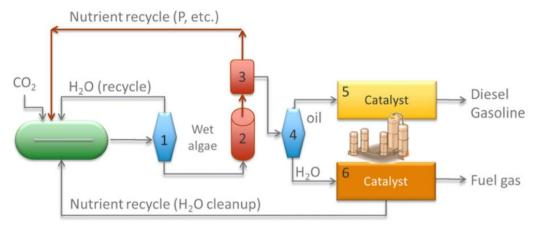


Proudly Operated by Baffelle Since 1965

#### Environmental sustainability potential

- Reduced water and land impacts per unit biofuel
- Nutrient recycling
- Extended landfill life due to recycling
- Reduced environmental N, P
- Considerable uncertainty
  - HTL conversion R&D is preliminary and has been limited to individual feedstocks
    - Conversion efficiency
    - Product quality
    - Residuals





Elliott et al., 2013 Process development for hydrothermal liquefaction of algae feedstocks in a continuous-flow reactor. Algal Research, 2(4):445-454.

# What is the Opportunity?



Proudly Operated by Baffelle Since 1965

## = 2.7 billion barrels of oil equivalent per year

40% of our crude oil usage each year

# What Are the Localized Scales?



Proudly Operated by Baffelle Since 1965

Envisioned local facili	ty	
Local sources of food, agricultural, and forest waste	2-20 BOE/D	
Local sources of animal waste	4-150 BOE/D	
CO <sub>2</sub> from dry mill	10-300 BOE/E	
Local sources of municipal and industrial solid waste	70-1500 BOE/	



Proudly Operated by Baffelle Since 1965

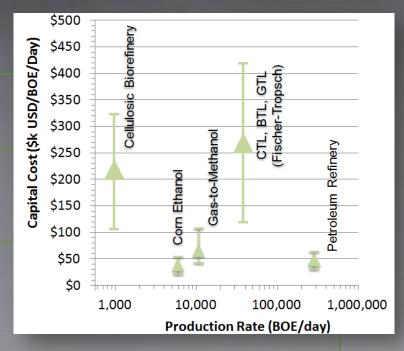
# How Do We Get Cost-Competitive?

#### Goal

Goal is to achieve parity on capital cost on a per unit basis—\$50k per (BOE/day)

#### Why can it be economical?

- Savings through mass production
- Risk reduction at small scale
- Low cost feeds
- New science and technologies that scale linearly with cost



### echnologies that scale up often do not economically scale down

### Acknowledgements



Proudly Operated by Baffelle Since 1965

#### The BAT Team

Rick Skaggs, André Coleman, Mark Wigmosta

#### The Wet Waste HTL Team

 Doug Elliott, Rich Hallen, Andy Schmidt, Justin Billing, Todd Hart, Gary Maupin, Karl Albrecht

#### And,

• John Holladay, Cynthia Jenks

# Appendix



Proudly Operated by Battelle Since 1965

## **History of HTL Technology**



Proudly Operated by Battelle Since 1965

- Developed in 1930s for coal
- Developed in 1970s for biomass
- Albany, OR pilot-scale (1 ton/day) demonstration
  - Douglas fir chips
  - PERC biocrude recycle with CO as reducing gas
  - LBL aqueous process, acid pretreatment, no recycle, 18 wt% slurry
- Limited pilot-scale testing in US, Canada, and Europe
  - Shell HTU (1980s) aqueous process, thermal softening, no alkali
- No commercial-scale HTL operations

PNNL has been at cutting-edge of HTL efforts for biomass conversion. It is now possible to develop efficient, scalable, affordable HTL systems.

### **NAABB-Reliance-PNNL-Genifuel**





- 2012 present
- NAABB leverages results from NABC
- One of several HTL piloting efforts with algae feedstocks

Approx Skid Dimensions: 16'(L) x 7'(W) x 8'(H)

Continuous 1 metric ton/day (40 L/hr) pilot HTL/CHG pilot system for algal feedstock; NAABB-Reliance-PNNL-Genifuel Hydrothermal System 2014



#### From RFS2: 40 CFR 80.1401

Renewable biomass means each of the following (including any incidental, de minimis contaminants that are impractical to remove and are related to customary feedstock production and transport):

(1) Planted crops and crop residue harvested from existing agricultural land cleared or cultivated prior to December 19, 2007 and that was nonforested and either actively managed or fallow on December 19, 2007.

(2) Planted trees and tree residue from a tree plantation located on non-federal land (including land belonging to an Indian tribe or an Indian individual that is held in trust by the U.S. or subject to a restriction against alienation imposed by the U.S.) that was cleared at any time prior to December 19, 2007 and actively managed on December 19, 2007.

#### (3) Animal waste material and animal byproducts.

(4) Slash and pre-commercial thinnings from non-federal forestland (including forestland belonging to an Indian tribe or an Indian individual, that are held in trust by the United States or subject to a restriction against alienation imposed by the United States) that is not ecologically sensitive forestland.

(5) Biomass (organic matter that is available on a renewable or recurring basis) obtained from the immediate vicinity of buildings and other areas regularly occupied by people, or of public infrastructure, in an area at risk of wildfire.

(6) Algae.

(7) Separated yard waste or food waste, including recycled cooking and trap grease, and materials described in § 80.1426(f)(5)(i).

# Feedstock Evaluation and Biofuels Production Potential (Waste-to-Energy)

#### Background

RA has demonstrated impacts of spatial and seasonal variability / uncertainty in feedstock production on biorefinery location, design, and operations.

Pacific Northwes

NATIONAL LABORATORY
Proudly Oberated by **Battelle** Since 1965

#### Premise

Feedstock production risk (e.g., algae) can be mitigated by blending of multiple biomass sources coupled with a robust direct liquefaction biofuel conversion technology (e.g., HTL).

#### **Guiding Questions**

- What are critical conversion technology (e.g., HTL) feedstock requirements and limitations for prescribed products and co-products?
- What are critical physical/chemical characteristics for blending of algae, energy crops, and alternative feedstocks including MSW, biosolids, agricultural residues, forest resources pathways, and food processing waste?
- What regional/site-specific blends of alternative feedstocks are needed to meet sustainable throughput design specifications at a given biorefinery?
- Considering both spatial and temporal variability in feedstock production, where should biorefineries be located and at what scale to fully utilize feedstock resources to achieve biofuel production goals?
- What are the economic and environmental benefits and risk reductions derived from recycling waste materials for feedstock blending?