# 2007 Annual Plan for the Ultra-Deepwater and Unconventional Natural Gas and Other Petroleum Resources Research and Development Program

DOE/NETL-2007/1294



# Provided in Response to Energy Policy Act of 2005 Section 999, Subtitle J

**January 2008** 





#### DISCLAIMER

The Administration has submitted a legislative proposal to repeal the Ultra-Deepwater and Unconventional Natural Gas and Other Petroleum Resources Research Program. However, the Department of Energy is currently implementing the Subtitle J program according to the requirements of the law and will continue to do so unless the law is repealed.

# 2007 Annual Plan for the Ultra-Deepwater and Unconventional Natural Gas and Other Petroleum Resources Research and Development Program

DOE/NETL-2007/1294

# Provided in Response to Energy Policy Act of 2005 Section 999, Subtitle J

January 2008

**NETL Contact:** 

Brad Tomer Director Strategic Center for Natural Gas & Oil

**Prepared by:** 

National Energy Technology Laboratory www.netl.doe.gov

**Prepared for:** 

Assistant Secretary for Fossil Energy U.S. Department of Energy This page intentionally left blank

# TABLE OF CONTENTS

Executive Summary	
1. Background	
1.1 Energy Policy Act of 2005: Section 999	
1.2 Overall Implementation Scheme	
A. Consortium Selection	9
B. Planning Process	9
C. RPSEA Structure and Consortium Plan Development	
2. Consortium R&D Plan	14
2.1 Ultra-Deepwater Program Element	
A. Mission	
B. Goals	
C. Objectives	
D. Implementation Plan	
E. Metrics	
F. Milestones	
2.2 Unconventional Natural Gas and Other Petroleum Resources Pr Element	0
A. Mission	
B. Goal	
C. Objectives	
D. Implementation Plan	
E. Metrics	
F. Milestones	
2.3 Small Producer Program Element	
A. Mission	
B. Goal	
C. Objectives	
D. Implementation Plan	
E. Metrics	

F. Milestones	38
2.4 Solicitation Process	39
A. Eligibility	39
B. Organizational/Personal Conflict of Interest	39
C. Solicitation Approval and Project Selection Process	40
D. Selection Criteria	41
E. Schedule and Timing	41
F. Proposal Specifications	41
G. Funding Estimates	41
H. Advertising of Solicitations	42
I. Additional Requirements for Awards Specified in Section 999	42
2.5 Project Management	43
2.6 Program Benefits Assessment and Performance Metrics	45
A. Quantifying Long-Term Benefits	45
B. Monitoring Shorter-Term Performance Metrics	46
C. Monitoring and Reporting Program Management Performance and Budget Metrics	47
Acronyms	49
Appendix A: EPAct 2005 - Section 999	50
Appendix B: RPSEA Membership and Committee Lists	60
Appendix C: RPSEA Draft Annual Plan	67
Appendix D: Federal Advisory Committee Comments	180

# **Executive Summary**

This document is the 2007 Annual Plan for the Ultra-Deepwater and Unconventional Natural Gas and Other Petroleum Resources Research and Development Program (Program) established pursuant to Subtitle J, Section 999, of the Energy Policy Act of 2005(EPAct).

Subsection 999F contains a general sunset provision for the entire subtitle which expires on September 30, 2014.

The Department of Energy (DOE) contracted with a consortium (Consortium) to administer three elements of the Program pursuant to an annual plan. A fourth program element of complementary research will be performed by the National Energy Technology Laboratory (NETL). NETL is also tasked with managing the Consortium.

Pursuant to Section 999B (e)(2)(A) of EPAct, the Consortium provided its recommendations for the 2007 Annual Plan in the form of a "draft annual plan" (DAP). These recommendations were the basis for the 2007 Annual Plan which was presented to the Ultra-Deepwater Advisory Committee (UDAC) and the Unconventional Resources Technology Advisory Committee (URTAC) for review and comments. These comments were considered in the final development of the 2007 Annual Plan.

In order to accommodate the Section 999 requirement to publish all written comments, the Consortium's DAP and the Advisory Committee reports are appended to this the 2007 Annual Plan. No other written comments were received.

In 2006, NETL awarded a contract to the Research Partnership to Secure Energy for America (RPSEA), to function as the Consortium. NETL worked closely with RPSEA in the development of its DAP, which frames their goals for the first two years of the program. RPSEA gathered extensive input through industry workshops, roadmapping sessions, and expert opinion to develop its first DAP, and identified the priority areas for the investment of \$50 million per year including management and administration costs.

EPAct identifies three program elements to be administered by the Consortium: ultradeepwater architecture and technology, unconventional natural gas and other petroleum resources exploration and production technology, and technology challenges of small producers (Figure 1).

In the 2007 Annual Plan, the Ultra-Deepwater Program Element is divided into theme areas based on four generic field types that represent the most challenging field development scenarios facing deepwater operators (Table 1). The Consortium will solicit research and development (R&D) projects that seek to develop technologies that will facilitate development of these field types. Additionally there are eight crosscutting challenges that represent the areas where new technologies are needed to advance the pace of ultra-deepwater development for all fields. The Consortium will also solicit

projects that seek to advance technologies in each of these areas as components of an integrated system.

The Unconventional Natural Gas and Other Petroleum Resource Program Element is divided into three theme areas that target gas shales, water management for both coalbed methane and gas shales, and tight sands (Table 2). The *2007 Annual Plan* focuses on unconventional natural gas rather than "other petroleum resources" (e.g., shale oil, oil sands, deep gas).

The Small Producers Program Element targets advancing technologies for mature fields, which primarily cover the technology challenges of managing water production, improving recovery, and reducing costs. Mature fields are the domain of small producers, and they face these three challenges on a daily basis.

For each of these program elements, a number of "sub-themes" have been developed to help guide the Consortium through their solicitation process. These sub-themes and the prioritization process are provided in greater detail in Sections 2.1, 2.2, and 2.3 of the 2007 Annual Plan. The solicitation process that will be followed to generate the portfolio of R&D projects to address these themes is described in Section 2.4.

Technology transfer will be a continually evolving function. To date, there are no active projects, therefore, the focus of the *2007 Annual Plan* is to release solicitations and establish R&D projects. Technology transfer will be an integral part of each Consortium-administered award, as Section 999 C (d) of EPAct mandates that each award recipient use 2.5 percent of their award for technology transfer. RPSEA and NETL have been and will continue to work together to develop a technology transfer plan that provides a systematic approach for development of an integrated technology transfer program.

Section 999 H (a) of EPAct provided that the Ultra-Deepwater and Unconventional Natural Gas and Other Petroleum Research Fund will be funded at \$50-million-per-year, with funds generated from Federal lease royalties, rents, and bonuses paid by oil and gas companies. The Consortium receives 75 percent of those funds. After allocations for program management by NETL and R&D administration by RPSEA, the amounts to be invested in Consortium R&D total \$32.06 million per year.

Under the Stage/Gate approach described on page 43, all projects will be fully funded to the completion of the appropriate decision point identified in each contract, which may include multiple stages. If a decision is made to move to the next stage or decision point or to gather additional data, additional funding will be provided from available funds.

The NETL Strategic Center for Natural Gas and Oil is responsible for overall management of the consortium. Complementary R&D will be carried out by NETL's Office of Research and Development. Planning and analysis related to the program, including benefits assessment and technology impacts analysis related to program direction, will be carried out by NETL's Office of Systems, Analysis, and Planning.

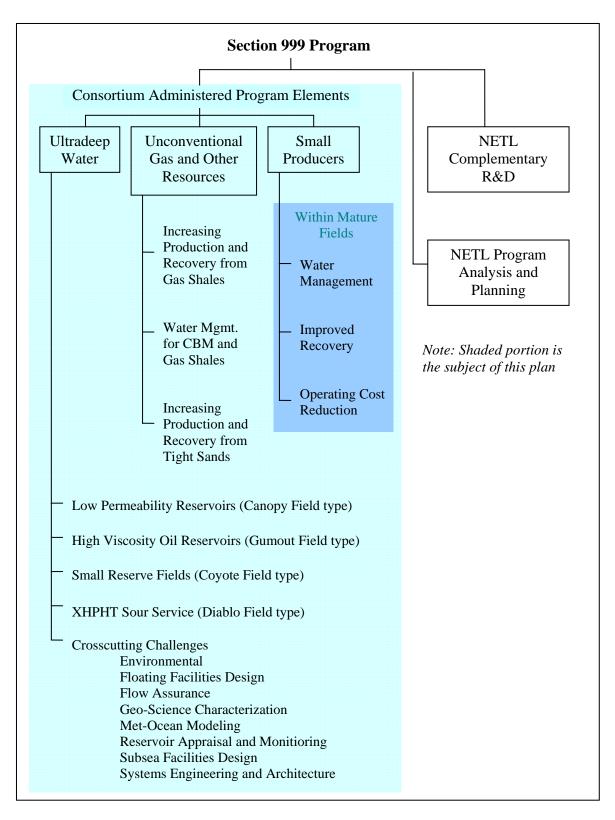


Figure 1: Section 999 Research Areas

Section 999 Area	Field / Resource Area	Technology Challenge	Themes
	Canopy Field	Low permeability reservoir	<ul> <li>Completion of long reservoir sections.</li> <li>Deep reservoir stimulation technology.</li> <li>Formation Integrity at Commercial Production Conditions.</li> </ul>
Gumout Field		High Viscosity Oil	<ul> <li>Intervention strategies and well architecture for downhole equipment maintenance (e.g., pumps).</li> <li>Viscous Oil Production Technology.</li> </ul>
	Coyote Field	Small Reserve Fields	Drilling with small margin between overburden and fracture pressure.
	Diablo Field	XHPHT Sour Service	<ul> <li>Materials Sciences for UDW Risers and Moorings, tubulars, tools, instrumentation, and completion equipment.</li> <li>HPHT Flow Assurance Technologies.</li> <li>HPHT Formation Evaluation.</li> </ul>
		Environmental	<ul> <li>Safety Barrier Testing and Validation Criteria.</li> <li>Environmental and Regulatory Impact of Emerging Technologies.</li> <li>Deepwater Produced Water Management.</li> </ul>
Ultradeepwater		Floating Facilities	<ul> <li>Optimized UDW Field Development Concepts for Improved Economics.</li> <li>Improved Design and Analysis Methods.</li> <li>Mooring and Riser Integrity Management.</li> </ul>
		Flow Assurance	Organic, Inorganic and Solids Management.
		Geo-Science	<ul> <li>Subsalt Imaging &amp; Geo-mechanics.</li> <li>Reservoir &amp; Fluid Characterization.</li> <li>Economics.</li> </ul>
	Crosscutting	Met-ocean	<ul> <li>Effect of changing weather patterns on hurricane severity.</li> <li>Operational 3-D current forecast model capable of simulating the Loop/eddies.</li> <li>Modeling for strong near-bottom currents along the Sigsbee Escarpment.</li> </ul>
		Reservoir	<ul> <li>Appraisal.</li> <li>Field development.</li> <li>Production and Reservoir Surveillance.</li> </ul>
	Subsea Facilities Systems Engineering and Architecture	Subsea Facilities	<ul> <li>Subsea Production Equipment Enhancements.</li> <li>Mature Subsea Processing Technology.</li> <li>Pipeline, Flowline and Umbilical Technology.</li> <li>Subsea Well Intervention Tech. improvement.</li> </ul>
		Systems Engineering and Architecture	<ul> <li>Design Criteria for the Base Cases.</li> <li>System impact of proposed technologies on the field development scenarios.</li> <li>Grand Challenge projects</li> <li>Small Business Initiatives</li> </ul>

 Table 1: Ultradeepwater R&D Themes

Section 999 Area	Field / Resource Area	Technology Challenge	Themes
		Rock Properties / Formation Evaluation	<ul> <li>Characterization of geologic, geochemical, geophysical, and operational parameters that differentiate high performing wells.</li> <li>Development of methods to accurately assess the potential of a shale for gas production from common industry petrophysical measurements.</li> </ul>
		Fluid Flow and Storage	<ul> <li>Development of methods to plan, model and predict the results of gas production operations</li> <li>Accurate delineation of the natural fracture system for guiding horizontal wells to intersect a large number of open fractures</li> </ul>
	Gas Shales Barnett Appalachian Permian	Stimulation	<ul> <li>Development of extra-extended single and multi-lateral drilling/stimulation techniques.</li> <li>Development of steerable hydraulic fractures.</li> <li>Development of suitable low-cost fracturing fluids and proppants; e.g., non-damaging fluids and/or high strength low density proppants.</li> </ul>
	Woodford-OK Trenton-Black River Permian-Woodford Green River	Surface Footprint	<ul> <li>Develop advanced drilling, completion and/or stimulation methods that allow a greater volume of reservoir to be accessed from a single surface location and decrease the environmental impact</li> </ul>
Unconventional Gas Coalbed Methane Wyoming	Water Management	<ul> <li>Develop stimulation methods that require less water and other fluids to be injected into the subsurface.</li> <li>Develop stimulation methods that result in a lower volume of treatment fluids produced to the surface.</li> <li>Develop approaches for improved treatment, handling, re-use and disposal of fluids produced and/or used in field operations.</li> <li>Extending the commercial life of a producing well through reduction of the initial drilling and completion costs, elimination of workovers and recompletions, as well as reduction of production costs particularly those associated with water disposal and management.</li> </ul>	
		Produced Water Management	<ul> <li>Develop methods for the treatment of produced water.</li> <li>Develop methods for the sustainable beneficial use of produced water.</li> <li>Develop methods to deal with produced water and control fines.</li> <li>Develop techniques to minimize the volume of water produced to the surface.</li> <li>Develop water management methods to reduce drilling and completion costs.</li> <li>Develop technologies for effective development of multiple thin bed coal seams.</li> </ul>
		Sweet Spots / Formation Evaluation	Characterization of geologic, geochemical, geophysical, and operational parameters that differentiate high performing wells
		Natural Fractures	<ul> <li>Accurate delineation of the natural fracture system for guiding horizontal wells to intersect a large number of open fractures.</li> </ul>
	<i>Tight Sands</i> Green River South Texas Uinta Deep Uinta	Wellbore - Reservoir Connectivity	<ul> <li>Development of extra-extended single and multi-lateral drilling techniques.</li> <li>Development of steerable hydraulic fractures.</li> <li>Development of suitable low-cost fracturing fluids and proppants; e.g., non-damaging fluids and/or high strength low density proppants.</li> </ul>
	Piceance Deep Piceance Western Oregon Washington	Surface Footprint	<ul> <li>Develop advanced drilling, completion and/or stimulation methods that allow a greater volume of reservoir to be accessed from a single surface location and decrease the environmental impact.</li> </ul>
	Water Management		<ul> <li>Development of efficient and safe water management schemes.</li> <li>Extending the commercial life of a producing well through reduction of initial drilling and completion costs, elimination of workovers and recompletions, as well as reduction of production costs, particularly those associated with water disposal and management.</li> </ul>
Small Producers	Mature Fields	Increasing commercial production and ultimate recovery from established mature fields, including both currently producing and inactive fields	<ul> <li>Development of approaches and methods for water management, including produced water shutoff or minimization, treatment and disposal of produced water, fluid recovery, chemical treatments and minimizing water use for drilling and stimulation operations.</li> <li>Development of methods for improving oil and gas recovery and/or extending the economic life of reservoirs.</li> <li>Development of methods to reducing field operating costs, including reducing production related costs as well as costs associated with plugging and abandoning wells and well site remediation. Consideration will be given to those efforts directed at minimizing the environmental impact of future development activities.</li> <li>Development of cost-effective intelligent well monitoring and reservoir modeling methods that provide operators the information required for efficient field operations.</li> <li>Development of improved methods for well completions and recompletions, including methods of identifying bypassed pay behind pipe, deepening existing wells, and innovative methods for enhancing the volume of reservoir drained per well through fracturing,</li> <li>cost-effective multilaterals, in-fill drilling or other approaches.</li> <li>Implementation and documentation of field tests of emerging technology that will provi operators with the information required to make sound investment decisions regarding to application of that technology.</li> <li>Collection and organization of existing well and field data from multiple sources into a readily accessible and usable format that attracts additional investment.</li> </ul>

Table 2: Unconventional Gas and Small Producer R&D Themes

# 1. Background

#### 1.1 Energy Policy Act of 2005: Section 999

The Energy Policy Act of 2005 (EPAct) Section 999 supports oil and gas R&D. The complete text of Section 999 is included in Appendix A.

A portion of the funding is to be directed towards cost-shared research partnerships, while another portion is to be used by NETL to carry out complementary R&D.

EPAct Section 999 states in Section 999A(a), Section 999B(a), "[T]he Secretary shall carry out a program under this subtitle of research, development, demonstration, and commercial application of technologies for ultra-deepwater and unconventional natural gas and other petroleum resource exploration and production ... to maximize the value of natural gas and other petroleum resources of the United States, by increasing the supply of such resources ...." The legislation identifies NETL as the DOE entity responsible for review and oversight of the resulting Ultra-Deepwater and Unconventional Natural Gas and Other Petroleum Resources Program. The legislation further states in Section 999B(c) that "[T]he Secretary shall contract with a corporation that is structured as a consortium to administer the programmatic activities ...."

Section 999 sets the funding for this program at a level of \$50-million-per-year provided from Federal lease royalties, rents, and bonuses paid by oil and gas companies. The funds are to be directed towards research specifically targeting four areas: ultra-deepwater resources, unconventional natural gas and other petroleum resources, technology challenges of small producers, and fundamental research complementary to these areas. The complementary research is to be performed by NETL, while all other research is to be administered by the consortium overseen by NETL. See Table 1.1 for breakdown of funding as directed by Section 999.

The Administration's priority is to enable potentially high-payoff activities that require a Federal presence to attain long-term national goals, especially national security and energy independence.

#### 1.2 Overall Implementation Scheme

NETL is responsible for managing the Ultra-Deepwater and Unconventional Natural Gas and Other Petroleum Resources Program. Within NETL, the responsibility for overall program management has been assigned to the Strategic Center for Natural Gas and Oil (SCNGO). Complementary R&D will be carried out by NETL's Office of Research and Development (ORD). Planning and analysis related to the program including benefits assessment and technology impacts analyses related to program direction will be carried out by NETL's Office of Systems, Analysis and Planning (OSAP).

# A. Consortium Selection

NETL contracted with the Research Partnership to Secure Energy for America (RPSEA), a 501(c)(3) not-for-profit corporation consisting of over 100 member organizations, to administer the distribution of about \$32 million per year in R&D contracts (Table 1.1). The Federal Government will maintain management oversight of the program, and RPSEA's administration costs are limited to no more than 10 percent of the funds.

Area	Allocation	Area Funds	NETL Mgmt. 5%	RPSEA Admin. 10%	R&D Funds for Distribution
Ultra-deepwater	35%	17,500,000	875,000	1,662,500	14,962,500
Unconventional and Other	32.5%	16,250,000	812,500	1,543,750	13,893,750
Small Producers	7.5%	3,750,000	187,500	356,250	3,206,250
Consortium Total		37,500,000	1,875,000	3,562,500	32,062,500
Complementary	25%	12,500,000	0	0	12,500,000
Sec 999 Total	100%	50,000,000	1,875,000	3,562,500	44,562,500

#### Table 1.1: Distribution of Funds as Directed by Section 999 (US\$)

RPSEA has a broad membership base that includes representatives from all levels and sectors of both the oil and gas E&P and oil and gas R&D communities. For a complete list of consortium members see Appendix B. Roughly 16 percent of the RPSEA membership is made up of smaller oil and gas producers, 5 percent are large producing companies, 23 percent are universities, 26 percent are technology development companies of all sizes, and 9 percent are national labs or research institutes. This breadth of membership will help ensure that consortium-administered R&D funds are directed towards key problems in ways that leverage existing industry efforts. A variety of advisory committees drawn from this membership will also be incorporated into RPSEA's planning process, as well as in the selection of R&D projects and the review of project results.

The companies, universities, and other organizations that receive funds through this program will provide cost-share contributions of at least 20 percent of total project costs. The involvement of industry partners in all phases of the oil and gas R&D process increases the likelihood that technologies developed by the program will move into the marketplace.

# **B.** Planning Process

In late 2006 NETL contracted with RPSEA to begin its work with an effective date of January 4, 2007. RPSEA immediately began preparing its first Draft Annual Plan (DAP), which was submitted to DOE on April 3, 2007. The RPSEA DAP, as received, is attached as Appendix C. Key elements of that draft and the recommendations in it have been incorporated into Section 2 of this document, with some modification.

Also in late 2006, NETL began a process to develop a plan for carrying out the complementary research specified by Section 999, as well as a management and oversight plan for overseeing both the consortium and the complementary in-house R&D activities. The results of this effort are contained in a separate document.

The DAP, incorporating the consortium-administered research, must be approved by the Secretary of Energy before the solicitation of R&D project proposals can begin. Prior to submitting the DAP to the Secretary, the legislation calls for DOE to gather input on the DAP from two Federal advisory committees formed by DOE, as well as from other industry experts. These two committees are the Ultra-Deepwater Advisory Committee and the Unconventional Resources Technology Advisory Committee. DOE's Office of Fossil Energy is responsible for organizing both of these committees. This approach is designed to bring together a broad range of ideas. The comments received from these advisory committees are included in Appendix D.

Upon his approval of the annual plan, the Secretary of Energy must transmit the plan to Congress, along with the recommendations of the consortium, the advisory committees, and any other experts from whom comments have been received.

Subsequent years' DAPs must include details of ongoing activities, a list of solicitations (including topics of R&D, selection criteria, duration of awards, and anticipated funds), a list of awards made, and a risk-adjusted estimate of the cumulative increase in Federal royalties that can be expected from the ultimate application of the results, based on research results provided by RPSEA and NETL.

# C. RPSEA Structure and Consortium Plan Development

Key features of RPSEA's organization are illustrated in Figure 1.1. The make up of the Board of Directors (BOD) and the external advisory committees and groups are provided in Appendix B, and their respective roles are described below:

**Board of Directors (BOD)** - In addition to operational oversight, the BOD provides significant input and direction to the preparation of the RPSEA DAP.

*Strategic Advisory Committee (SAC)* - RPSEA established the Strategic Advisory Committee (SAC) to provide strategic direction, advice on the shape of the research portfolio, and long-range planning recommendations to the BOD. The SAC is comprised of a group of industry leaders in the energy field, including both RPSEA members and non RPSEA members. The SAC provided guidance regarding the process used to develop the RPSEA DAP, the proposed R&D portfolio, and the metrics to be used to track progress toward program goals.

*Environmental Advisory Group (EAG)* - The Environmental Advisory Group (EAG) is designed to provide all program elements with advice regarding environmental issues. The EAG will organize and bring together key individuals from academia, regulatory

entities, non-governmental organizations and industry for roadmapping exercises to identify key regulatory barriers/issues.

**Program Advisory (PACs) and Technical Advisory (TACs) Committees -** The roles of the PACs and the TACs are described in Section 2 of this document, as they are specific to their program element. Generally, the PACs provide recommendations on elements of the proposed plan, review proposals and recommend project selections. The TACs provide subject specific technical advice on the development of the proposed plan and on proposal reviews at the direction of the PACs.

*Small Producers Research Advisory Group (RAG)* - The Small Producer program element will receive guidance from a Small Producer Research Advisory Group (RAG) consisting of industry and academic representatives that are closely tied to the national small producer community. The RAG will follow each project's progress, plans and results and especially technology transfer. All projects will be reviewed by the RAG semi-annually.

While the RAG will be responsible for directing the Small Producer program, the Unconventional Onshore PAC will remain responsible for oversight of the entire onshore program, which includes the small producer program element.

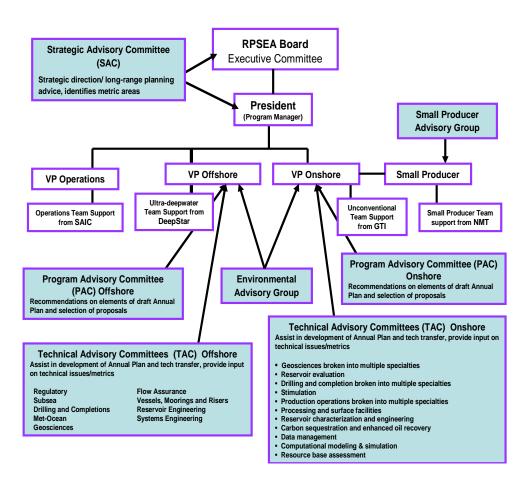


Figure 1.1: Organization of RPSEA and Advisory Committee Relationships

RPSEA has been operating as a consortium for almost 5 years. Additionally, RPSEA has contracted with four organizations, the Chevron adminstered DeepStar Consortium (DeepStar), Gas Technology Institute (GTI), SAIC, and New Mexico Tech University (NMT), as its management team.

During development of its DAP, RPSEA received input from its member organizations as well as from a broad spectrum of additional experts. Input was solicited and/or developed from:

- 11 RPSEA Member Forums held in various regions of the country. While RPSEA members hosted the forums, participation was not limited to RPSEA members. Member Forums included 613 individual participants representing 193 organizations with interests in technologies to enhance domestic natural gas and oil production.
- The Academic Community. Universities served as hosts of all the RPSEA Member Forums. Nearly 50 individuals representing over a dozen universities have registered or participated in TAC meetings, and universities are represented on the Unconventional Onshore PAC.
- Multiple individual meetings and contacts with individual RPSEA members.
- RPSEA's Offshore and Onshore PACs and the Small Producer RAG for general guidance, the various Technology Advisory Committees, and the Strategic Advisory Committee.
- Multiple roadmapping exercises conducted by DOE, RPSEA, and others prior to 2007.

The process on integrating these inputs is illustrated in the schematic shown in Figure 1.2.

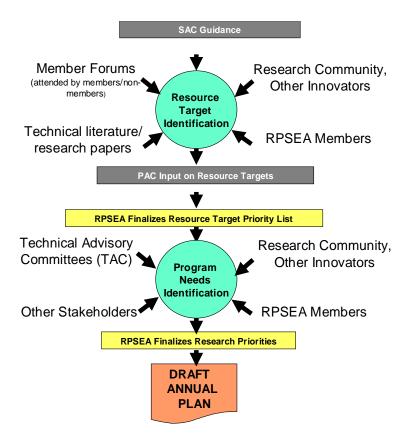


Figure 1.2: Process Leading to RPSEA Draft Annual Plan

# 2. Consortium R&D Plan

Section 999 of EPAct specifies that the Consortium selected by DOE is to administer a program of research, development, demonstration, and commercial application in three natural gas and petroleum resource areas:

- *ultra-deepwater* (UDW) areas of the Outer Continental Shelf,
- *unconventional natural gas and other petroleum resources*, with unconventional being defined as "economically inaccessible," and
- the unique *technology challenges of small independent producers*.

Further, cross-cutting all elements of the program is a focus on the environment, including projects that minimize or mitigate environmental impact or risk, mitigate water usage, reduce the "footprint," of E&P operations and lower emissions.

Each of these three Program Elements is individually outlined in the plan that follows.

# 2.1 Ultra-Deepwater Program Element

## A. Mission

The mission of the Ultra-Deepwater (UDW) element of the consortium-administered R&D program is to identify and develop economically viable (full life cycle), acceptable risk technologies, architectures, and methods to explore for, drill for and produce hydrocarbons from UDW and formations in the Outer Continental Shelf (OCS) deeper than 15,000 feet.

This mission of technology development encompasses (not in order of priority):

- Extending basic scientific understanding,
- Developing "enabling" technologies,
- Enhancing existing technologies to help lower overall cost and risks, and
- *Pursuing "Grand Challenges"* (transformational technologies which, if successfully developed, are capable of "leapfrogging" over conventional pathways).

The emphasis of the program will be on "Grand Challenges", on long-term, high-risk research, on applied science, and on key leveraging and cross-cutting technologies, rather than on short-term, incremental advancements, product development activities, and field-specific needs.

Relevant EPAct definitions for the UDW program element include:

- *Deepwater* -- a water depth that is greater than 200 but less than 1,500 meters.
- *Ultra-deepwater* -- a water depth that is equal to or greater than 1,500 meters.

- *Ultra-deepwater architecture* -- the integration of technologies for the exploration for, or production of, natural gas or other petroleum resources located at UDW depths.
- *Ultra-deepwater technology* -- a discrete technology that is specially suited to address one or more challenges associated with the exploration for, or production of, natural gas or other petroleum resources located at UDW depths.

# **B.** Goals

The goals of the UDW program element are to increase the size of the UDW resource base and to convert currently identified (discovered) resources into economic recoverable (proven) reserves while protecting the environment. These goals will be achieved by:

- 1. Reducing the costs to find, develop, and produce such resources,
- 2. Increasing the efficiency of exploration for such resources,
- 3. Increasing production efficiency and ultimate recovery of such resources,
- 4. Improving safety, and
- 5. Improving environmental performance, by reducing any environmental impacts associated with UDW exploration and production.

Goal	Target Metric
Increase the size of the UDW technically recoverable resource base through new technology development and dissemination.	The 2000 MMS Assessment indicated that more than 50 billion recoverable barrels oil equivalent (BOE) remains to be discovered. The goal over the course of the program is to develop technologies to help identify and discover more of this potential. Specific targets for measuring performance of the program will be developed for the FY 2008 annual plan.
Convert currently identified (discovered) resources into economically recoverable resources.	The MMS 2006-022 Report identifies a gap of 9 BBOE between proven reserves and the discovered resource base (Figure 2.1). The program goal is to add to the economically recoverable resource. Specific targets for measuring performance of the program will be developed for the FY 2008 annual plan.

#### Table 2.1: Goals and Target Metrics for the UDW Program

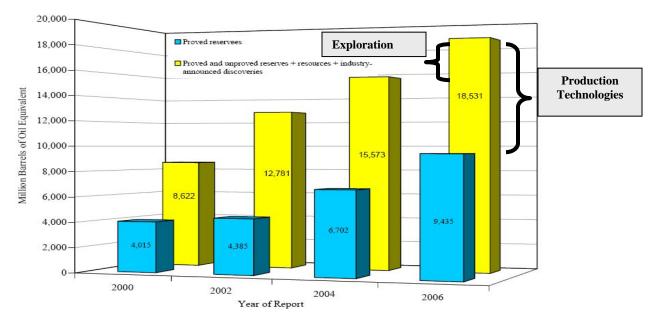


Figure 2.1: Illustration of increases in proved reserves and discovered volumes of deepwater hydrocarbons since 2000 (MMS 2006-022 Report, Figure 78). Exploration technologies have resulted in 3 BBOE additional resource between 2004 and 2006, while the target for new production technologies designed to move discovered resource to proven reserves, has grown to 9 BBOE.

# **C. Objectives**

To meet the goals of converting the UDW resource base to economically recoverable reserves, the program intends to build new planning and analytical models; design and manufacture new equipment; and demonstrate that the equipment is dependable and reliable. The program intends to achieve this by meeting the following near-term and mid-term objectives.

#### Near-Term

<u>Objective #1:</u> *Technology Needs Assessment* – Complete the ongoing process to identify and prioritize the specific technologies that carry the greatest potential for adding to the UDW reserve base and report results and conclusions. During this process, take special care to identify and highlight for special attention those transformational technologies that crosscut a variety of field types and technology themes and, if successfully developed, are capable of "leapfrogging" over conventional pathways and advancing the ability of the industry to achieve the goals outlined above.

<u>Objective #2:</u> *Cost-Share Development* – Network with academia, industry, capital markets, and other key stakeholders to identify and capture cost-share funding for development of new technologies and report recommendations.

<u>Objective #3</u>: *Ultra-Deepwater Technology Development* – Design and administer multiple rounds of solicitations for R&D contracts designed to meet the stated goal of the UDW program element. Administer a selection process that results in a portfolio of R&D contracts that will best achieve that goal.

## **Mid-Term**

<u>Objective #4</u>: *Ultra-Deepwater Technology Development and Deployment* – Through assessment of R&D results and additional solicitations (as needed), continue the development and maturation of the most promising technologies identified during the first round of solicitations. Maintain a strong focus on longer-term, high-risk research and development. Terminate weaker prospects and focus budget and efforts on those technologies that carry the greatest potential for meeting the UDW program element goal.

<u>Objective #5</u>: *Environmental Technology Development and Deployment* – Work with appropriate regulatory agencies, academia, industry and other key stakeholders to identify strategies to improve environmental performance during deepwater development, and develop and administer solicitations for contracts to develop technologies that can achieve this improvement.

<u>Objective #6</u>: *Safety Technology Development and Deployment* – Work with appropriate regulatory agencies, academia, industry and other key stakeholders to identify strategies to improve safety performance during deepwater development, and develop and administer solicitations for contracts to develop technologies that can achieve this improvement.

<u>Objective #7</u>: *Technology Demonstration* – Work with industry, appropriate regulatory agencies, and other key stakeholders to provide seed-level funding and other incentives for demonstration and validation of newly developed technologies.

# **D. Implementation Plan**

The UDW program element will be implemented in a different manner than the other two parts of the consortium-administered program (Unconventional Resources and Small Producer elements) which focus on broader research topics. EPAct states the UDW program element "shall focus on the development and demonstration of individual exploration and production technologies as well as integrated systems technologies including new architectures for production in ultra-deepwater." RPSEA has subcontracted management of the UDW program element to a third party, which already has a process developed and operating. The following section outlines the major steps in the implementation plan.

#### DeepStar and Advisory Committee Roles in UDW Program Element

The UDW Program Element will be managed by the Chevron administered DeepStar Consortium through a subcontract with RPSEA. DeepStar is the world's largest UDW stakeholders group and has a 15 year history of managing collaborative research. Through this arrangement, the UDW program will have access to 700+ technical and management committee volunteers as well as a successful process for technology research, development, and commercialization. In addition to providing high level input from operating companies that are ultimately responsible for the production of deepwater energy resources, this highly developed process formally facilitates the direct input of universities, regulatory bodies, and other key stake holder groups. This process of broad engagement through expansive and inclusive advisory committees will provide the UDW Program with significant *pro bono* expertise as well as potentially significant matching funds to further accelerate the development of UDW technologies.

DeepStar will be assisted in carrying out its subcontract by the UDW Program Advisory Committee (PAC) and nine Technical Advisory Committees (TACs) (see Appendix C for committee membership). The UDW PAC members represent asset owners that are currently operating in the UDW Gulf of Mexico. The UDW PAC provides high level input on program priorities, field areas of interest, and technology dissemination, as well as a link to the producer and research communities, but its primary role is project selection. PAC engagement in the process is important as these operators will be the organizations called upon to actually deploy and operate the new technologies developed under the program.

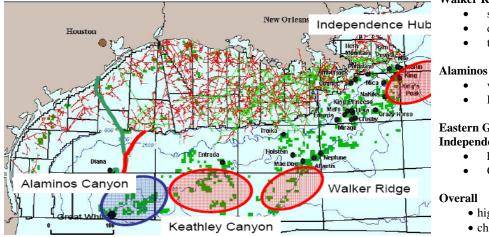
Supporting the PAC are nine TACs, each of which is focused on a particular UDW technology area (see Table 2.2). The role of the TACs, with representation from Subject Matter Experts who study and apply UDW technologies in real field situations, is to identify current technology gaps and define the specific R&D efforts to address these gaps. As such, the TACs provide a bottom-up end-user-driven program.

Drilling & Completion	Environmental, Safety & Regulatory	Floating Facilities
Flow Assurance	Geo-Science	Met-Ocean
Reservoir	Subsea Facilities	System Engineering & Architecture

#### Table 2.2: UDW Technical Advisory Committees

#### Identification of Focus Areas for New Technology Development

In developing the list of focus areas for solicitations, a systems engineering study was performed based on industry experience in UDW areas. From this, four base case field development scenarios were identified which were considered to be representative of those future Gulf of Mexico UDW developments that will have the greatest application of enabling technologies to overcome technical barriers. These scenarios are drawn from four key areas of activity in the deepwater Gulf of Mexico (Walker Ridge, Keathley Canyon, Alaminos Canyon and the Eastern Gulf), and the technology challenges identified with those areas (Figure 2.2). These scenarios are represented by four generic fields (Canopy, Gumout, Coyote, and Diablo), each of which display a unique design feature that challenges technical and economic development (Table 2.3). In several of these scenarios, near-term technology is available and is pending field qualification. It is envisioned that such technologies could be matured under the UDW Program Element, thereby enabling or enhancing their demonstration and deployment.



#### Walker Ridge / Keathley Canyon

- sub-salt
- deeper wells
- tight formations

#### **Alaminos Canyon**

- viscous crude
- lacking infrastructure

#### Eastern Gulf – Gas **Independence Hub**

- higher pressure & temp.
- $CO_2 / H_2S$
- higher drilling costs
- challenging economics

Figure 2.2: Technical challenges for identified basins

Field Type	Technology Challenge	Development Options	
		Semi with Wet Trees	
Canopy	Low Permeability	FPSO with Wet Trees	
Field	Reservoir	FPSO EPS	
		Produce to Beach	
Gumout		Dry Tree Structure	
Field	High Viscosity Oil	Satellite Tieback to Host	
Coyote Field	Small Reserve Fields	Satellite Tieback to Host	
		Semi w/ Gas Sweetening	
Diablo Field	Diablo Field XHPHT (22.5 ksi x 350+°F)	Produce to Beach thru Sour Gas Pipeline	

#### **Table 2.3: UDW Base Case Scenarios**

#### Prioritization of Technology Development Needs

The nine TACs reviewed these four base case scenarios and, for their respective disciplines, identified the highest priority technology "themes" required to bridge the technology challenges that are barriers to development. These themes are listed in Table 2.4a. Because each of the four base case scenarios represents a complete field development, a number of the themes identified are either multi-disciplinary or cut across several TAC discipline areas. Accordingly, the themes have been categorized either by specific base case or crosscutting, with the crosscutting section further categorized by technology challenge.

The UDW TACS further refined the 33 themes into specific project ideas which address one or more particular themes. The process included the development of more than 100 project ideas, which were proposed by the TACs themselves or by any interested/knowledgeable entity. A key aspect of the process was the inclusion of a "UDW Operator Champion" for each proposed project idea which helps to ensure alignment from idea to actual implementation in the UDW program. All project ideas were then compiled and reviewed by each TAC, which then refined and combined similar ideas, refined the Scope of Work, identified deliverables, and estimated the schedule and costs. Each TAC then ranked their respective list of project ideas and submitted the highest ranking project ideas to the PAC. The PAC then evaluated and prioritized the projects from all TACs. The PAC prioritization was based upon projected project impact, available budget, and alignment with overall Program Goals. The prioritization process used by the PAC called for each of the eleven Operating Companies in the PAC to select project ideas (up to a total of \$36 million) which, from their company's perspective, would do the most to bridge technology gaps of particular relevance to their operations, as well as meet the goals of the RPSEA Annual Plan. Only those project ideas receiving a majority vote (6 of 11 companies) were considered. Tables 2.4b and c include the highest ranked project ideas based upon available funding for Year 1 (2007) and Year 2 (2008) solicitations.

#### **Development of Solicitations**

Each of the top-ranked proposed project ideas listed in Tables 2.4b and 2.4c will be converted by RPSEA into a Request for Proposal (RFP). These RFPs will be separated into multiple Solicitations, with the first solicitation being released after approval of the Annual Plan. The review selection and award process is expected to take an average of two and one half months (see Section 2.4 for further details on the solicitation process).

Field Type / Focus Areas	Technology Challenge	Themes (more details on these themes can be found in Appendix C, pages 24-36)
Canopy Field	Low permeability reservoir	<ol> <li>Completion of long reservoir sections.</li> <li>Deep reservoir stimulation technology.</li> <li>Formation Integrity at Commercial Production Conditions (fluid rates, differential pressures).</li> </ol>
Gumout Field	High Viscosity Oil	<ol> <li>Intervention strategies and well architecture for downhole equipment maintenance (e.g., pumps).</li> <li>Viscous Oil Production Technology.</li> </ol>
Coyote Field	Small Reserve Fields	<ol> <li>Drilling with small margin between overburden and fracture pressure (dual density drilling is a potential solution for this issue).</li> </ol>
Diablo Field	XHPHT (22.5 ksi & 350+°F) Sour service	<ol> <li>Materials Sciences for UDW Risers and Moorings, tubulars, tools, instrumentation, and completion equipment.</li> <li>HPHT Flow Assurance Technologies.</li> <li>HPHT Formation Evaluation.</li> </ol>
	Environmental	<ol> <li>Safety Barrier Testing and Validation Criteria.</li> <li>Environmental and Regulatory Impact of Emerging Technologies.</li> <li>Deepwater Produced Water Management.</li> </ol>
	Floating Facilities	<ol> <li>Optimized UDW Field Development Concepts for Improved Economics.</li> <li>Improved Design and Analysis Methods.</li> <li>Mooring and Riser Integrity Management.</li> </ol>
	Flow Assurance	16. Organic, Inorganic and Solids Management.
	Geo-Science	<ol> <li>Subsalt Imaging &amp; Geo-mechanics.</li> <li>Reservoir &amp; Fluid Characterization.</li> <li>Economics.</li> </ol>
Crosscutting	Met-ocean	<ol> <li>20. Effect of changing weather patterns on hurricane severity.</li> <li>21. Operational 3-D current forecast model capable of simulating the Loop/eddies.</li> <li>22. Modeling for strong near-bottom currents along the Sigsbee Escarpment.</li> </ol>
	Reservoir	<ul><li>23. Appraisal.</li><li>24. Field development.</li><li>25. Production and Reservoir Surveillance.</li></ul>
	Subsea Facilities	<ol> <li>Subsea Production Equipment Enhancements.</li> <li>Mature Subsea Processing Technology.</li> <li>Pipeline, Flowline and Umbilical Technology.</li> <li>Subsea Well Intervention Tech. improvement.</li> </ol>
	Systems Engineering and Architecture	<ol> <li>30. Design Criteria for the Base Cases.</li> <li>31. System impact of proposed technologies on the field development scenarios.</li> <li>32. Grand Challenge projects.</li> <li>33. Small Business Initiatives.</li> </ol>

#### Table 2.4a: UDW Program Element Technology Themes

Technology Challenge	Applicable Themes (see Table 2.4a)	Туре	Project Focus
Flow Assurance	5, 16	Enabling	Wax Control
XHPHT	8, 9, 18, 23, 25	Science	EOS improvement for xHPHT
XHPHT	7, 15, 28	Science	Fatigue Performance of High Strength Riser Materials
ХНРНТ	7, 11, 13, 15, 31	Enhancing	Carbon Fiber Wrapped High Pressure Drilling and Production Riser Qualification Program
High Viscosity Oil	2, 4, 5, 11, 23, 24, 25, 29, 31	Enhancing	Coil Tubing Drilling and Intervention System Using Cost Effective Vessels
Subsea Facilities	11, 12, 16, 24, 25, 26, 28	Enhancing	Multiphase Meter Technology : Improvements to Deepwater Subsea Measurement
Subsea Facilities	26, 28, 31	Science	Ultra-high Conductivity Umbilicals
Subsea Facilities	5, 11, 12, 26, 27, 28, 30, 31	Enabling	Subsea Processing System Integration Engineering
Floating Facilities	13, 24, 31	Enhancing	Ultra-deepwater Dry Tree System for Drilling and Production in GOM, Phase 1
Systems Engineering and Architecture	31, 32	Grand Challenge	Grand Challenge – Extreme Reach Development
Systems Engineering and Architecture	30, 31	Science	Graduate Student Design Projects
Systems Engineering and Architecture	11, 26, 27, 28, 29, 31	Grand Challenge	Deep Sea Hybrid Power System (Phase 1)
Systems Engineering and Architecture	30	NA	RPSEA Base Case Design Criteria
Systems Engineering and Architecture	30	NA	Program Benchmarks and Metrics
Systems Engineering and Architecture	33	Science	Small Business Initiative (Seed Money)
Reservoir	2, 3, 18, 19, 23, 24, 25, 31	Grand Challenge	Improved Recovery - Coordinate with NETL work in this area.
Met-ocean	11, 20	Science	Effect of Global Warming on Hurricane Activity

## Table 2.4b: UDW Program Element Solicitation Topics (2007)

Technology Challenge	Applicable Themes (see Table 2.4a)	Туре	Project Focus
Geo-Science	17	Science	Synthetic benchmark models of complex salt
Environmental	10, 11	Enhancing	New Safety Barrier Testing Methods
High Viscosity Oil	2, 5, 16, 18	Science	Viscous Oil PVT
Subsea Facilities	2, 4, 11, 23, 24, 25, 29, 31	Enabling	Deepwater Riserless Light Well Intervention
Subsea Facilities	26, 27, 28, 31	Enabling	Reliable deepwater power distribution & components (Component Qualification - performed in steps.)
Reservoir	9, 18, 23, 24, 25, 31	Enabling	Resources to Reserves Development and Acceleration through Appraisal
Reservoir	9, 11, 13, 18, 23, 24, 25, 31	Enhancing	Early Reservoir Appraisal, Utilizing a Low Cost Well Testing System - Phase 1
Small Reserve Fields	6, 11, 31	Enhancing	Modeling and Simulation of Managed Pressure Drilling for Improved Design, Risk Assessment, Training and Operations (First Year Funding for ~3 Year Project)
Met-Ocean	21, 22	Science	Gulf 3-D Operational Current Model Pilot

#### Table 2.4c: UDW Program Element Solicitation Topics (2008)

#### Funds Available and Anticipated Awards

The UDW Program will have \$14.96 million per year available for project awards. It is anticipated that the UDW Program Element, in the initial year, will award 5-30 projects ranging from \$250K to \$3 MM of which the average Federal government contribution will be \$750K and a project period of 1-3 years. Under the Stage/Gate approach described on page 43, all projects will be fully funded to the completion of the appropriate decision point identified in each contract, which may include multiple stages. If a decision is made to move to the next stage or decision point or to gather additional data, additional funding will be provided from available funds.

#### **E. Metrics**

The goals of the UDW program element are to increase the size of the UDW resource base and to convert currently identified (discovered) resources into economically recoverable resources while protecting the environment. The metrics for this program element and the Consortium in general are discussed in Section 2.6.

Shorter-term metrics include the completion of annual milestones that show progress towards meeting the program element objectives. As a minimum, short-term metrics for the end of FY 2007 through FY 2008 shall include:

- Prioritize Proposed Projects.
- Issue 2-3 solicitations.
- Select and award a minimum of 5 projects.
- Establish FY 2009 R&D priorities based on results of 2007-08 solicitations and inputs from the TACs and PAC.

In addition, the UDW Program will continue to acquire and analyze the research data necessary to accurately quantify base case and post technology application case assessments of proved and unproved reserves in order to accurately quantify the incremental reserves attributable to specific program-developed technologies, subject to independent peer review. These assessments will include estimates of the value of goods and services created from the products developed by this program element. In addition, the program will continue to acquire data to validate/calibrate the MMS Assessment of remaining discoverable, recoverable resources. Determination of the UDW program benefits will be fully coordinated with NETL's Office of Systems, Analysis, and Planning,

In addition, the program will continue to acquire data to validate/calibrate theMMS Assessment of remaining discoverable, recoverable resources.

# F. Milestones

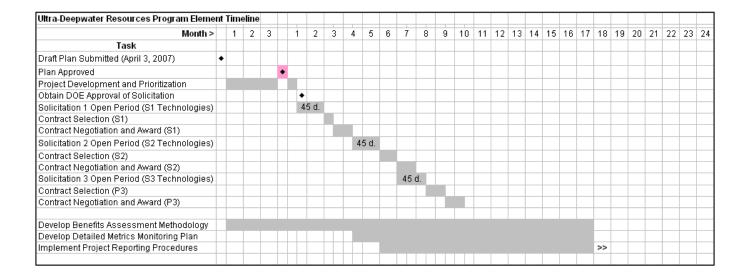
The first Solicitation will be conducted within three weeks after approval of the Annual Plan, and will remain open for 45 days (see Table 2.5). The review, selection, and award process will take an average of two and one half months. A second Solicitation will be released four months after plan approval, with a third solicitation planned for seven months after plan approval dependent upon funding availability.

The following steps are represented on the timeline:

- 1. DAP Submittal (completed)
- 2. Technology Theme Refinement Report justifying rationale for theme selection and final prioritization
- 3. Annual Plan Approval
- 4. Project Development and Prioritization (underway)
- 5. Obtain DOE Approval of Solicitation
- Solicitation 1 Solicitation Open Period Proposal Evaluation and Selection

DOE Approval of Selections Contract Award

- Solicitation 2 Solicitation Open Period Proposal Evaluation and Selection DOE Approval of Selections Contract Award
- Solicitation 3 (if warranted) Solicitation Open Period Proposal Evaluation and Selection DOE Approval of Selections Contract Award
- 9. Develop and apply methodology for quantifying benefits as a result of the application of program-developed enabling technologies.
- Establish FY2009 R&D priorities based on results of 2007-08 solicitations, inputs from the program advisory committees, and modeling of the impacts of various R&D applications.
- 11. Monitor progress of all awards and make any necessary adjustments to research plans.
- 12. Report all program deliverables to NETL.



#### Table 2.5: UDW Program Element Timeline

## 2.2 Unconventional Natural Gas and Other Petroleum Resources Program Element

# A. Mission

The mission of the Unconventional Resources Element of the consortium-administered R&D program is to identify and develop economically viable technologies to locate, characterize, and produce unconventional natural gas and other petroleum resources, in an environmentally acceptable manner.

"Unconventional natural gas and other petroleum resource" is defined in Section 999G of EPAct as *natural gas and other petroleum resource[s] located onshore in an economically inaccessible geological formation, including resources of small producers.* 

# B. Goal

The overall goal of the Unconventional Resources Program Element is to increase the supply of domestic natural gas and other petroleum resources through the development, demonstration, and commercialization of technologies that reduce the cost and increase the efficiency of exploration for and production of such resources, while improving safety and minimizing environmental impact.

The contribution of natural gas to the Nation's gas supply from three specific unconventional resources—gas shales, coal seams, and tight sands—has grown significantly during the past 20 years. These resources have been highlighted by the Energy Information Administration (EIA) and others as important supply sources during the next 20 years. According to the latest estimate by the National Petroleum Council (NPC 2003) the volume of technically recoverable gas from these three resources in the lower 48 states is in excess of 293 trillion cubic feet (TCF). Due to their potential and significance, gas shales, tight gas sands, and coalbed methane were determined to be the only unconventional resources to be addressed in this initial Plan. Other unconventional natural gas and petroleum resources may be addressed in subsequent years.

This goal has been addressed through two targets described in Table 2.6.

Goal	Target Metric	
Through new technology development and dissemination, increase the size of the technically recoverable unconventional resource base.	The NPC 2003 technically recoverable unconventional resource base is currently 293 TCF. This number, as with the overall resource base, has grown in magnitude in past years due to new technology applications. A goal of the program is to add to the technically recoverable unconventional resource base. Specific targets for measuring performance of the program will be developed for the FY 2008 annual plan.	
Convert technically recoverable resources into economically recoverable resources.	The technically recoverable unconventional resource base is currently 293 TCF. Recovery of this resource is not currently economic, but can be made so through the development and application of new technology that drives down the cost and environmental impact of development of this reserve base. A goal of this program is to convert unconventional gas resource from technically recoverable to economically recoverable resources. It should be noted that both of these target metrics are closely related in how they will be achieved and are additive. Specific targets for measuring performance of the program will be developed for the FY 2008 annual plan.	

# Table 2.6: Goals and Target Metrics for the Unconventional Gas and Other Petroleum Resources Program

# C. Objectives

Objectives for the Unconventional Resources Program Element have been developed with input from the Consortium's unconventional onshore Program Advisory Committee (PAC). This input has been combined with information gathered during a number of relatively recent efforts to identify and prioritize the technology challenges to development of unconventional resources. These efforts include: (1) a series of five workshops held in various producing basins by RPSEA and New Mexico Tech during 2003, (2) workshops carried out as part of the NPC 2003 Natural Gas Study, (3) a series of DOE-sponsored unconventional gas technology road-mapping workshops held during 2005, (4) eleven forums held by RPSEA during late 2006 and early 2007, and (5) information developed for the 2007 NPC global oil and gas study entitled: *Facing the Hard Truths About Energy*. All of these inputs were combined to arrive at the prioritized list of technology challenges that underlie both the objectives of this Program Element and the list of solicitation topics found in the implementation plan.

The objectives are defined in terms of the resource (shales, coal, tight sands), and the level of field development category (existing, emerging and frontier). All three resources

are important but gas shales, the most difficult and least developed, was identified during this process as the top priority. It was the consensus of the advisory groups that gas shales promised the greatest potential return on investment in terms of reserves additions. The three development categories are:

- Existing Active development drilling and production.
- Emerging Formations, depth intervals, or geographic areas from which there has been limited commercial development activity and very large areas remain undeveloped.
- Frontier Area Formations, depth intervals, or geographic areas from which there has been no prior commercial development.

The relative balance of the program's focus among these three categories, as well as the priority basins identified within each of the three resource areas, are illustrated within Table 2.7. The basins noted are representative based on expressed industry interest and not meant to exclude opportunities in other basins within the three resource types.

Level of Field Development	Program Balance	Priority Gas Shales	Priority Coalbed Methane	Priority Tight Sands
Existing	45%	Ft Worth - Barnett	Appalachian	Green River/Uinta
		Appalachian	San Juan	South Texas
			Powder River	Appalachian
Emerging	45%	Permian	Uinta-Piceance	Appalachian
		Arkoma/Ardmore/Anadarko	Powder River	Piceance
		Illinois & Michigan		Uinta
Frontier Area	10%	Permian-Woodford	Illinois & Michigan	Western Oregon
		Green River	N. Mid-continent	Washington

#### Table 2.7: Resource Prioritization Matrix

In the near term, the primary challenge facing gas producers is the rapid depletion rate of new wells and their relatively high cost. Rapid decline rates require that many new wells be drilled just to maintain production. To address these concerns, R&D activities associated with the near term will have a significant field-based component with supporting analytic work. Methods and techniques developed in this phase will be tested in the field through industry cooperative field work. This near-term research and development will be built on recent technology successes in advancing these technologies to a higher level and broadly disseminating the results. Near-term projects will primarily focus on field testing, technology dissemination and commercialization.

In the mid term, program emphasis again will be placed on industry cooperative field work in emerging areas. Working models developed through the near-term program will be applied in less developed fields, modified as required, and documented to make the technology readily available to the industry. The focus of the mid-term research will be the development of at least one new emerging resource area to the point where a substantial portion of the technical resource becomes economic reserves.

Further out in the mid term, the program aims at identification and characterization of two or more resource-rich plays or basins with limited current activity. The objective will be to provide information, knowledge, and methodologies to spur activity in currently undeveloped and low activity resources, thereby allowing access to gas that is technically not feasible to drill and produce with current technologies.

Specifically, the objectives of the Unconventional Resources Program Element are:

#### Near-Term

<u>Objective 1:</u> Develop tools, techniques, and methods that substantially increase, in an environmentally sound manner, commercial production and ultimate recovery from high priority existing and emerging established gas shale formations.

<u>Objective 2:</u> Develop tools, techniques, and methods that substantially decrease the environmental impact of produced and used water associated with coalbed methane and gas shale development. And secondarily, develop tools, techniques, and methods to improve production from coalbed methane reservoirs within high priority existing and emerging fields.

<u>Objective 3:</u> Develop tools, techniques, and methods that increase commercial production and ultimate recovery from established tight gas sand formations and accelerate development of existing, and emerging tight gas sands fields.

#### **Mid-Term**

<u>Objective 4:</u> Develop techniques and methods for exploration and production from high priority emerging gas shale, coal, and tight sand fields, as well as frontier basins and formations, where these operations have been hindered by technical, economic, or environmental challenges.

# **D. Implementation Plan**

The Unconventional Resource Program Element will be implemented by developing and administering solicitations for R&D projects in areas that address the objectives outlined above. The following section outlines the major steps in the implementation plan.

#### Development of Solicitations to Address Prioritized Technology Challenges

The first solicitation in 2007 will concentrate on three areas of interest in exisiting and emerging areas: Gas Shales, Water Management in Coalbed Methane and Gas Shales, and Tight Sands. Proposals in the Frontier area will get consideration for selection if a compelling impact can be demonstrated; however those will not be the main focus. The selections will be dependent on the quality of proposals received. Subsequent 2008 solicitations will be designed to fill in the gaps that the 2007 solicitation left open. As the R&D program gets underway in a particular region or resource area, RPSEA anticipates

that R&D issues not initially identified may develop, thereby resulting in the need for additional solicitations.

As the program is initiated, early solicitations will be broad in scope, in order to allow consideration of a broad range of research topics addressing key issues. The Scope for each of the areas of interest for the initial planned solicitation is summarized below. A more complete description of the solicitation process is included in Section 2.4 of this report. As the program matures, subsequent solicitations will build on earlier program successes and will address more detailed and specific problems.

#### Area of Interest 1: Gas Shales

Scope: The solicitation will request ideas and projects for development of tools, techniques, and methods that may be applied to substantially increase, in an environmentally sound manner, commercial production and ultimate recovery from the established gas shale formations and accelerate development of emerging and Frontier gas shale fields. The concepts may include but will not be limited to the following areas:

- Characterization of geologic, geochemical, geophysical, and operational parameters that differentiate high performing wells.
- Development of methods to accurately assess the potential of shale for gas production from common industry petrophysical measurements.
- Development of methods to plan, model, and predict the results of gas production operations.
- Accurate delineation of the natural fracture system for guiding horizontal wells to intersect a large number of open fractures.
- Development of extra-extended single and multi-lateral drilling techniques.
- Development of steerable hydraulic fractures.
- Development of suitable low-cost fracturing fluids and proppants; e.g., nondamaging fluids and/or high strength low density proppants.
- Develop advanced drilling, completion, and/or stimulation methods that allow a greater volume of reservoir to be accessed from a single surface location; and decrease the environmental impact.
- Develop stimulation methods that require less water and other fluids to be injected into the subsurface.
- Develop stimulation methods that result in a lower volume of treatment fluids produced to the surface.
- Develop approaches for improved treatment, handling, re-use, and disposal of fluids produced and/or used in field operations.
- Extending the commercial life of a producing well through reduction of the initial drilling and completion costs, elimination of workovers and recompletions, as well as reduction of production costs, particularly those associated with water disposal and management.

#### Area of Interest 2: Water Management Associated with Coalbed Methane and Gas Shale Production

Scope: The solicitation will request proposals for development of tools, techniques, and methods that may be applied to substantially decrease the environmental impact of produced and used water associated with coalbed methane and gas shale development. The concepts may include but will not be limited to the following areas:

- Develop methods for the treatment of produced water.
- Develop methods for sustainable beneficial use of produced water.
- Develop methods to control fines production.
- Develop techniques to minimize the volume of water produced to the surface.
- Develop water management methods to reduce drilling and completion costs
- Develop technologies for effective development of multiple thin bed coal seams.

#### Area of Interest 3: Tight Sands

Scope: The solicitation will request proposals for development of tools, techniques, and methods to increase commercial production and ultimate recovery from established tight gas sand formations, and accelerate development of emerging and frontier tight gas plays. The concepts may include but will not be limited to the following areas:

- Characterization of geologic, geochemical, geophysical, and operational parameters that differentiate high performing wells
- Accurate delineation of the natural fracture system for guiding horizontal wells to intersect a large number of open fractures.
- Development of extra-extended single and multi-lateral drilling techniques.
- Development of steerable hydraulic fractures.
- Development of suitable low-cost fracturing fluids and proppants; e.g., nondamaging fluids and/or high strength low density proppants.
- Develop advanced drilling, completion, and/or stimulation methods that allow a greater volume of reservoir to be accessed from a single surface location and decrease the environmental impact.
- Development of efficient and safe water management schemes.
- Extending the commercial life of a producing well through reduction of the initial drilling and completion costs, elimination of workovers and recompletions, as well as reduction of production costs, particularly those associated with water disposal and management.

#### Establishment of Technical Advisory Committees

An important part of this process will involve input from a number of Technical Advisory Committees (TACs) to be established to help review and evaluate projects from those submitted in response to the solicitations. The TACs will also play a role in helping to refine subsequent solicitations. These TACs will be formed, conduct their work, and continue as long as needed. As the program changes and projects are completed, individual TACs will be closed as new ones are formed based on program need. A number of potential TAC topics have been identified and individual experts have expressed their interest in serving on these committees. To a certain degree, the mix of proposals received will determine whether discipline-oriented groups, interdisciplinary problem-focused groups, or some combination will be required.

#### Funds Available and Anticipated Awards

It is anticipated that there will be \$13.89 million available for funding the Unconventional Resources Program Element during each fiscal year beginning with 2007. Approximately 5 to 15 awards are anticipated to be awarded in the first solicitation of 2007 and those will be fully funded.

The typical award is expected to have duration of one to three years, although shorter or longer awards may be considered, if warranted by the nature of the proposed project.

Under the Stage/Gate approach described on page 43, all projects will be fully funded to the completion of the appropriate decision point identified in each contract, which may include multiple stages. If a decision is made to move to the next stage or decision point or to gather additional data, additional funding will be provided from available funds.

# E. Metrics

The overall goal of the Unconventional Resources Program Element is to increase the supply of domestic natural gas and other petroleum resources. The metrics for this program element and the Consortium in general are discussed in Section 2.6.

Short-term metrics include the completion of annual milestones that show progress toward meeting the program element objectives. As a minimum, short-term metrics from the end of FY 2007 through FY2008 shall include:

- Issue and complete at least two solicitations.
- Establish technical advisory committees to review solicitations that reflect sufficient breadth and depth of industry experience.
- Select and award a minimum of 5 projects.
- Establish FY2009 R&D priorities based on results of 2007-08 solicitations and other inputs from the program advisory committees, and modeling the impacts of various R&D applications.

In addition, RPSEA will acquire and analyze the data necessary to accurately quantify base case and post technology application case assessments of technically recoverable and economically recoverable resources subject to independent peer-review, as discussed in Section 2.6. Determination of the Unconventional Resources program benefits will be fully coordinated with NETL's Office of Systems, Analysis, and Planning.

### **F.** Milestones

The first Solicitation will be conducted within two weeks after approval of the Annual Plan, and will remain open for 45 days (see Table 2.8). The review, selection, and award process will take an average of two and one half months.

The following steps are represented on the timeline:

- 1. Submit Draft Annual Plan (completed).
- 2. Issue Solicitation 1 (Gas Shale, Water Management, Tight Sands focus).
- 3. Establish Technical Advisory Committees to review solicitations.
- 4. Administer selection and award of highest quality projects based on Solicitation 1 submissions.
- 5. Issue Solicitation 2.
- 6. Establish technical advisory committees to review solicitations.
- 7. Administer selection and award of highest quality projects based on Solicitation 2 submissions.
- 8. Develop and apply methodology for quantifying benefits as a result of the application of program-developed enabling technologies.
- 9. Establish FY2009 R&D priorities based on results of 2007-08 solicitations, inputs from the program advisory committees, and modeling of the impacts of various R&D applications.
- 10. Monitor progress of all awards and make any necessary adjustments to research plans.
- 11. Report all program deliverables to NETL.

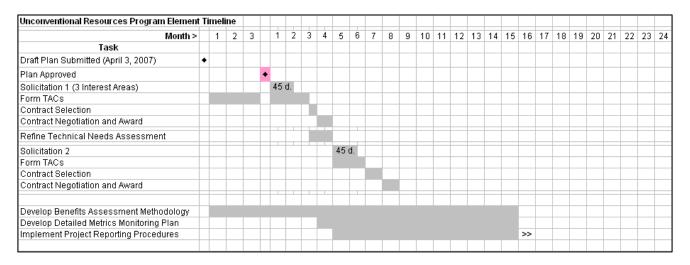


 Table 2.8: Unconventional Resources Program Element Timeline

### 2.3 Small Producer Program Element

### A. Mission

The mission of the Small Producer Program Element of the consortium-administered R&D program is to increase the supply from mature domestic natural gas and other petroleum resources through reducing the cost and increasing the efficiency of production of such resources, while improving safety and minimizing environmental impact, with a specific focus on the technology challenges of small producers.

"Small producer" is defined in EPAct as an entity organized under the laws of the United States with production levels of less than 1,000 barrels per day of oil equivalent.

### **B.** Goal

The goal of the Small Producer Program Element is to *add to the reserve base associated with mature fields operated by small producers* by increasing the recovery factor, applying technology to make economically marginal resources economic and also to decrease the impact of development in environmentally sensitive areas. The target metric for this program element is to achieve a 10 to 1 return on R&D investment, in terms of the value of new reserves added in mature fields as a result of program-developed technologies.

### C. Objectives

The objectives of the Small Producer Program Element are near-term in nature. It is anticipated that research contracts and deliverables will have a 1-3 year timeframe. This Program Element is less focused on the development of new technology and more on the adaptation of technology for use by the small producer. The program does not preclude development of entirely new techniques or approaches. Strategically, the program will focus on overall field strategies and technologies as opposed to wellbore specific problem areas.

The Small Producer Program Element, perhaps more than any other, will require collaboration with existing technology transfer organizations, as well as a robust effort to communicate program results to as many small producers as possible through multiple vehicles.

The specific objectives of the Small Producer Program Element are:

### Near-Term

<u>Objective 1:</u> Apply technologies in new ways to enable improvements in water management and optimization of water use in mature fields.

<u>Objective 2:</u> Apply technologies in new ways to improve oil and gas recovery from mature fields, extending their economic life.

Objective 3: Apply technologies in new ways to reduce field operating costs.

### Mid-Term

<u>Objective 4:</u> Apply lessons from all near-term projects as well as new technologies from other program elements to new basins/areas and develop new technologies to address the problems of Objectives 1-3.

### **D. Implementation Plan**

The Small Producer Program Element will be implemented by developing and administering solicitations for R&D projects in areas that address the objectives outlined above. The following section outlines the major steps in the implementation plan.

### Small Producers Program Element Advisory Groups

The Small Producer Program will receive guidance from a Small Producer Research Advisory Group (RAG) consisting of industry and academic representatives that are closely tied to the national small producer community (Appendix B). The RAG will focus on identifying, targeting, and prioritizing specific technology needs. This advisory group will also provide a key communications focal point for encouraging the formation of the requisite research consortia (see Sec. 999B (d)(7)(C) of the text of Section 999 provided in Appendix A for a description of this requirement). After projects are initiated, the RAG will follow each project's progress, plans, and results, with particular attention to tech transfer. All projects will be reviewed by the RAG semi-annually. While the RAG will be responsible for directing the Small Producer program, the Unconventional Onshore PAC will remain responsible for oversight of the entire onshore program, which includes the Small Producer Program Element as well as the Unconventional Resources Program Element. The RAG will interact with the Unconventional Onshore PAC through the RPSEA Onshore VP and through its chairman who will hold a seat on the Unconventional Onshore PAC reserved for a representative of the Small Producer RAG.

While the Small Producer RAG will be the body primarily responsible for the management of the selection process for awards under the Small Producer program, the RAG will draw on the expertise of the specialized Unconventional Onshore TACs. These TACs will be available to provide in depth technical reviews on proposals to supplement the expertise of the RAG.

### Development of a Solicitation to Address Prioritized Technology Challenges

The Small Producer Program Element has been able to draw on the input from the exercises and workshops listed in the Unconventional Resources section of this plan (see Section 2.2 part C), as well as specific events aimed at small producers conducted by New Mexico Tech and West Virginia University. The overarching theme expressed by small producer representatives at these events was the need for technology that allows small producers to maximize the value of the assets they currently hold, primarily in mature fields.

Accordingly, the solicitation under this program element will be aimed toward developing and proving the application of technologies that will increase the value of mature fields by reducing operating costs, decreasing the cost and environmental impact of additional development, and improving oil and gas recovery. Reducing risk is seen as key to reducing costs and improving margins. Improved field management, best practices, and lower cost tools (including software) are all within the scope of this effort.

In order to ensure that technologies developed under this program are applied to increase production in a timely fashion, each proposal will be required to outline a path and timeline to an initial application. A specific target field for an initial test of the proposed development must be identified, and ideally the field operator will be a partner in the proposal.

In compliance with Section 999B(d)(7)(c) of EPAct, all awards resulting from this solicitation "shall be made to consortia consisting of small producers or organized primarily for the benefit of small producers." For the purposes of the solicitation, a consortium shall consist of two or more entities participating in a proposal through prime contractor-subcontractor or other formalized relationship that ensures joint participation in the execution of the scope of work associated with an award. The participation in the consortium of the producer that operates the asset that is identified as the initial target for the proposed work will be highly encouraged.

The first solicitation will request proposals addressing the following technology challenges:

- Development of approaches and methods for water management, including produced water shutoff or minimization, treatment and disposal of produced water, fluid recovery, chemical treatments, and minimizing water use for drilling and stimulation operations.
- Development of methods for improving oil and gas recovery and/or extending the economic life of reservoirs.
- Development of methods to reduce field operating costs, including reducing production related costs as well as costs associated with plugging and abandoning wells and well site remediation. Consideration will be given to those efforts directed at minimizing the environmental impact of future development activities.
- Development of cost-effective intelligent well monitoring and reservoir modeling methods that will provide operators with the information required for efficient field operations.
- Development of improved methods for well completions and recompletions, including methods of identifying bypassed pay behind pipe, deepening existing wells, and innovative methods for enhancing the volume of reservoir drained per well through fracturing, cost-effective multilaterals, in-fill drilling, or other approaches.

- Implementation and documentation of field tests of emerging technology that will provide operators with the information required to make sound investment decisions regarding the application of that technology.
- Collection and organization of existing well and field data from multiple sources into a readily accessible and usable format that attracts additional investment.

Additional solicitations may be issued based on assessment of proposals received and available funding.

### Funds Available and Anticipated Awards

It is anticipated that \$3.21 million will be available for the Small Producer Program Element during fiscal year 2007. Approximately four to 12 awards are anticipated to be awarded in the first solicitation of 2007.

The typical award is expected to have duration of one to three years, although shorter or longer awards may be considered if warranted by the nature of the proposed project.

Under the Stage/Gate approach described on page 43, all projects will be fully funded to the completion of the appropriate decision point identified in each contract, which may include multiple stages. If a decision is made to move to the next stage or decision point or to gather additional data, additional funding will be provided from available funds.

### E. Metrics

The Small Producer Program Element goal is to add to the reserve base associated with mature fields operated by small producers. The metrics for this program element and the Consortium in general are discussed in Section 2.6.

Metrics include the completion of annual milestones that show progress toward meeting the program element objectives. At a minimum, short-term metrics from the end of FY 2007 through FY2008 shall include:

- Successful issuance of one solicitation
- Establishment of an advisory group that reflects breadth and depth of industry experience.
- Selection and award of a minimum of four projects.

In addition, RPSEA will acquire and analyze the data necessary to accurately quantify base case and post technology application case assessments of technically recoverable and economically recoverable resources subject to independent peer review, as discussed in Section 2.6. Determination of the Small Producers program benefits will be fully coordinated with NETL's Office of Systems, Analysis and Planning.

### **F.** Milestones

The first Solicitation will be conducted within three weeks after approval of the Annual Plan, and will remain open for 45 days (see Table 2.9). The review, selection, and award process will take an average of two and one half months.

The following steps are represented on the timeline:

- 1. Submit Draft Plan (completed).
- 2. Establish advisory committee to review solicitations.
- 3. Issue Solicitation 1.
- 4. Selection and award of projects based on Solicitation 1 submission.
- 5. Develop and apply methodology for quantifying benefits as a result of the application of program-developed enabling technologies.
- 6. Establish FY2009 R&D priorities based on results of 2007-08 solicitations, inputs from the program advisory committees, and modeling of the impacts of various R&D applications.
- 7. Monitor progress of all awards and make any necessary adjustments to research plans.
- 8. Report all program deliverables to NETL.

Small Producers Program Element Timeline																												
Month >		1	2	3	1	2	: 3	3 4	 5	6	7	8	9	10	11	12	13	14	15	16	17	18	19	20	21	22	23	24
Task																												
Draft Plan Submitted (April 3, 2007)	٠																											
Plan Approved					+																							
Form RAG																												
Solicitation					4	5 d.																						
Contract Selection						П																						
Contract Negotiation and Award																												
Develop Benefits Assessment Methodology																												_
Develop Detailed Metrics Monitoring Plan						Τ																						
Implement Project Reporting Procedures							Γ													>>								

### Table 2.9: Timeline for Small Producers Program Element Activity

### 2.4 Solicitation Process

### A. Eligibility

In accordance with Section 999 of EPAct, in order to receive an award, an entity must either be:

- a) a United States-owned entity organized under the laws of the United States; or
- b) an entity organized under the laws of the United States that has a parent entity organized under the laws of a country that affords
  - a. to United States-owned entities opportunities, comparable to those afforded to any other entity, to participate in any cooperative research venture similar to those authorized under this subtitle;
  - b. to United States-owned entities local investment opportunities comparable to those afforded to any other entity; and
  - c. adequate and effective protection for the intellectual property rights of United States-owned entities.

RPSEA is not eligible to apply for an award under this program.

### **B.** Organizational/Personal Conflict of Interest

The approved RPSEA Organizational Conflict of Interest Plan will govern all potential conflicts associated with the solicitation and award process.

RPSEA was required to submit an Organizational Conflict of Interest (OCI) Plan which, in accordance with Section 999B(c)(3) of EPAct, addressed the procedures by which RPSEA will (1) ensure it's board members, officers, and employees in a decision-making capacity disclose to DOE any financial interests in or financial relationships with applicants for or recipients of awards under the program and (2) require board members, officers, or employees with disclosed financial relationships or interests to recuse themselves from any oversight of awards made under the program. RPSEA's OCI Plan was reviewed by DOE. After DOE's comments and questions were addressed, a final OCI Plan was approved.

In addition, the Contract between DOE and RPSEA includes the following OCI clauses: H.22 <u>Organizational Conflict of Interest (NOV 2005</u>); H.23 <u>Organizational Conflict of Interest (OCI) Annual Disclosure; and H.24 Limitation of Future Contracting and Employment.</u>

These Contract clauses and the approved RPSEA OCI Plan will govern potential conflicts associated with the solicitation and award process.

### **C. Solicitation Approval and Project Selection Process**

The overall structure of the solicitation approval and project selection process is illustrated in Figure 2.4. Project selection will be through a fully open and competitive, process. Within the RPSEA project proposal review and selection process, the TACs will be responsible for providing technical reviews of proposals, while the PACs will be primarily responsible for the selection of proposals for award. NETL will be responsible for the final review and approval of recommended projects.

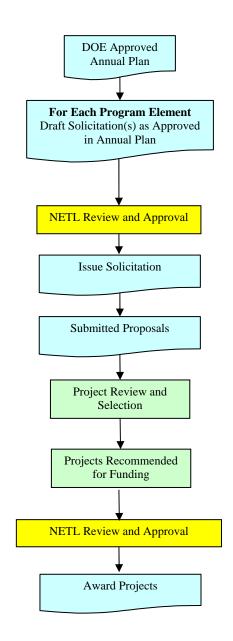


Figure 2.4: Project Solicitation Process

### **D. Selection Criteria**

The following general criteria (which will be better defined in the individual solicitations) will be used to evaluate proposals submitted under the RPSEA program. Weighting factors will be determined prior to the issuance of each solicitation.

- Technical merit and applicable production or reserve impact
- Statement of Project Objectives
- Personnel qualifications, project management capabilities, facilities and equipment, and readiness
- Technology transfer approach
- Cost for the proposed work
- Cost share
- Environmental impact (including an assessment of the impacts, both positive and negative, that would result from the application of a developed technology)
- Health and Safety Quality Assurance/Quality Control
- Exceptions to contract terms and conditions

Weighting factors may vary depending on the specific technology theme and will be determined prior to the issuance of each solicitation.

A bidder may be required to meet with the review committee to present their proposal and to answer any outstanding questions.

The following additional criteria will be used to evaluate proposals submitted under the Small Producer program element: Approach to application of the results, involvement of small producers, and the overall strength of the consortium.

### E. Schedule and Timing

The schedule for the initial round of solicitations will be determined in consultation with NETL after the Annual Plan has been approved. It is anticipated that solicitations will be issued within two weeks of Plan approval. The review, selection, and award process is expected to take an average of  $2\frac{1}{2}$  months.

### F. Proposal Specifications

The structure and required elements of proposals submitted in response to the solicitations, as well as the specific details regarding format and delivery, will be developed in consultation with DOE and will be provided in each solicitation.

### G. Funding Estimates

It is anticipated that \$14.96 million per year will be available for the UDW program element and \$13.89 million per year for the Unconventional Resources program element. Approximately 5 to 20 awards are anticipated within each of these program elements during FY2008. The typical award is expected to have duration of one to three years,

although shorter or longer awards may be considered if warranted by the nature of the proposed project.

It is anticipated that \$3.21 million per year will be available for the Small Producer program element. Approximately 4 to 12 awards are anticipated during FY 2008. The typical award is expected to have duration of two years, although shorter or longer awards may be considered if warranted by the nature of the proposed project.

### H. Advertising of Solicitations

Advertising of each solicitation will be implemented in a manner that insures wide distribution to the specific audience targeted by each solicitation.

The vehicles used will include at a minimum:

- Publication on the NETL website, supported by DOE press releases
- Publication on the RPSEA website, supported by RPSEA press releases and newsletters
- Announcements distributed via e-mail to targeted lists (e.g., Small Producer solicitation to members of state producer organizations and IPAA).

Other vehicles that may be used include:

- Advertising in recognized industry publications (e.g., Oil and Gas Journal, Hart's E&P, Offshore, American Oil and Gas Reporter, etc.)
- Presentations at industry meetings by both RPSEA and NETL representatives, as appropriate given the timing of the solicitations.

### I. Additional Requirements for Awards Specified in Section 999

The following items are specified in Section 999C as requirements for awards. This information must be included in the solicitations.

- **Demonstration Projects** An application for an award for a demonstration project must describe with specificity the intended commercial use of the technology to be demonstrated.
- *Flexibility in Locating Demonstration Projects* A demonstration project relating to an ultra-deepwater (≥1500 meters) technology or an ultra-deepwater architecture may be conducted in deepwater depths (>200 but <1500 meters).
- *Intellectual Property Agreements* If an award is made to a consortium, the consortium must provide a signed contract agreed to by all members of the consortium describing the rights of each member to intellectual property used or developed under the award.
- *Technology Transfer* 2.5 percent of the amount of each award must be designated for technology transfer and outreach activities.

• *Information Sharing* – All results of the research administered by the program consortium shall be made available to the public consistent with Department policy and practice on information sharing and intellectual property agreements.

### 2.5 Project Management

RPSEA will employ a Stage/Gate approach to the research, development, and commercialization (RD&C) process for each awarded project. The Stage/Gate process (Figure 2.5) is a method of logical thought and decision making designed to facilitate the efficient development of new technologies. The process will integrate three parallel, but interdependent streams of activities—technical, business, and administrative—needed to develop a product from its initial conception through research and on to the marketplace. These activities will be integrated, such that progressively better information about the project and product—market potential, customer needs and wants, benefit-to-cost ratio, economics, and technical feasibility—is provided at each stage of the process. The process will be dynamic and flexible so that as RPSEA stakeholders' and project managers' needs evolve, the process can evolve as well.



Figure 2.5: Stages and Gates Process Schematic

Each project will be designed to include a series of stages punctuated by decision points, whereby the contributors and decision makers will make a decision to: 1) go forward with the project, 2) go back to resolve key issues, or 3) terminate the project.

Each stage is designed to make technical progress and gather the information needed to move the project to the next decision point and on to the next gate. These information collection activities are not ends in themselves, but are the means to ultimately produce a successful product.

The gathering and analysis of information in each stage is focused on reducing levels of uncertainty, and thus risk. Armed with this information, project contributors can make sound technical and business decisions. Initial stages of research, development, and commercialization generally encounter the highest *technical* risks while later stages face the greatest *business* risks. The project contributors must address both technical and business risks and attempt to reduce the overall uncertainly of the project.

In addition to helping manage risk, the structure of the RD&C process to be employed by RPSEA provides flexibility. For example, a project may begin the RD&C process at whatever stage is most appropriate for the circumstances. Consider a manufacturer who desires to broaden applications of an existing product. It may seek assistance exploring potential applications of the product to address a significant need other than that for

which it was originally developed. Thus, from RPSEA's perspective, the project might then begin the RD&C process after the product has already been developed, i.e. at a stage well beyond Idea Generation (Stage 1).

Just as a project may begin at whatever stage is most appropriate, a project may end at whatever stage is most appropriate. For example, if RPSEA or NETL is satisfied that RPSEA has added the research and development value needed and that the manufacturer should continue with commercialization independently, RPSEA's support of the work may end successfully before the last gate (Gate 7).

Each gate in the process will have the following specifications:

- A set of required information from the preceding stage which is reviewed by the gatekeepers
- A set of quantitative and qualitative criteria to judge the merits and progress of the project
- A decision on whether the project should go ahead or be stopped
- Approval or release of funds
- A path forward for the next stage

Each gate will have its own set of quantitative and/or qualitative criteria for deciding whether the project should be continued into the next stage. These criteria are agreed upon in advance by the project contributors and the gatekeeper(s) for that gate. The evaluation criteria will help to answer the following questions:

- Does the concept still have strong potential for being a marketable product?
- Does the product concept still fit with the strategies, goals, and objectives of the appropriate RPSEA program?
- Have essential activities been completed at the proper level of detail?
- Is the project on time and within budget? Have key criteria been met since the previous gate?
- Should the project be continued to the next stage of development? Should it be terminated?
- What activities need to be performed in the next stage of the project? What key information is needed for making decisions at the next gate?

The current stage of the project is determined by whether it has met all the agreed upon criteria for the preceding gates. Therefore, a project can only be in one stage at a given point in time. For example, a project cannot be at the deployment stage (Stage 6) when technical development activities (Stage 4) are still ongoing.

Progression through each gate is determined by gatekeepers who are identified at the time the project begins the RD&C process. These gatekeepers determine whether the project moves forward given the information developed in the preceding stage. Depending on the gate, gatekeepers may be RPSEA members or advisory committee members, program element management, or executive management.

### 2.6 Program Benefits Assessment and Performance Metrics

The primary overall goal of the Consortium-administered R&D program is to increase the supply of domestic natural gas and oil through cost reduction and efficiency improvement. Measuring the success of the program in meeting this goal will require monitoring and assessment on several levels:

- 1. *Quantifying long-term program level benefits* Incremental additions to gas and oil supply, accelerated production rates, increased Federal or State royalty revenues, associated economic benefits (e.g., increased employment, lower energy prices, avoided costs), environmental benefits (e.g., reduced footprint, reduced emissions, etc.), "options" benefits (i.e., increase in technology options available to industry), and "knowledge" benefits (i.e., improved scientific understanding that can lead to future benefits). These benefits must result from the application of technologies developed by the Program.
- 2. *Monitoring and reporting shorter-term program performance metrics* Milestones met, outreach achieved (e.g., papers delivered, workshops sponsored, awards received), technology transfer achieved (e.g., patents filed, company startups initiated, market share of commercialized technologies).
- 3. *Monitoring and reporting program management performance and budget metrics* – Budgeted versus actual cost metrics, project schedule adherence, invoice processing metrics, research project report quality, and timeliness metrics, etc.

### A. Quantifying Long-Term Benefits

A long-term benefits assessment methodology will be developed that will result in a scientifically defensible and auditable determination of the economic benefits resulting from the R&D investments made, subject to independent review. The long-term benefits assessment will be coordinated with and drive future prioritization of technology focus areas in each of the Consortium's three focus areas specified in EPAct Section 999. This benefits assessment methodology and a plan for its implementation will be completed before the end of FY 2008 and its development will be fully coordinated with the SCNGO and OSAP at the NETL. The methodology will be designed to meet the data and reporting requirements of NETL. Further, the methodology will be designed to produce assessments that can easily be aligned with similar assessments produced for other government entities.

The analysis will include an evaluation of the costs versus the benefits.

The methodology to be developed may include, but will not be limited to, the following elements:

1. A Benefits Matrix that correlates the *types* of benefits (e.g., economic, environmental, security) with the *category* of benefits (e.g., measured or

estimated benefits actually realized). This matrix will include relevant benefits that can be measured or estimated.

- 2. The establishment of baseline values for key metrics (e.g. current values for technically and economically recoverable unconventional natural gas in particular basins, current deepwater production rates, etc.), as well as a methodology for determining changes in these key metrics over time, including projected technology advancement in the absence of government activites. This may involve the independent collection and analysis of data by the Consortium where public data (e.g., MMS or EIA) is insufficient to provide the necessary level of detail.
- 3. A method for estimating the economic impacts that occur from an incremental increase in reserves or production rate and translating these into an economic benefit.
- 4. A method for validating benefits associated with the application of specific Program-developed technologies. This may include "before-and-after" estimates from the operators involved with demonstrating a technology, market share estimates from service companies commercializing a technology, and surveys of Consortium members and other operators applying a technology.
- 5. A model for the expected long-term impact of new technology applications where commercialization has not advanced to the degree where market-based measurements can be easily made. A number of modeling approaches to this problem have been employed by EIA, DOE, and others. The Consortium will review these models and select an approach in consultation with NETL.
- 6. A plan for identifying and tracking increases in industry investment on development projects and spin-off technologies, within both service and producer market sectors, that directly result from (or indirectly evolve from) Program-developed technologies.
- 7. A plan for independent critical review of the benefits assessment methodology.

### **B. Monitoring Shorter-Term Performance Metrics**

The program will develop quantitative short-term performance metrics. Some, but not all, of the shorter-term metrics will require that individual project metrics be established. The degree to which individual project objectives are met and the degree to which the roll-up of project objectives meet program objectives must be quantified. However, quantification of project-specific metrics will require the research program to be implemented and underway. Accordingly, the following steps will be followed with regard to quantifying shorter-term program impacts that are project-dependent.

- 1. The R&D program needs to be initiated and the first round of project proposals received before establishing project level objectives and metrics.
- 2. During this time, the Consortium will review with DOE and select the most appropriate methodology for quantifying and tracking shorter-term program metrics.
- 3. After a methodology has been selected, a baseline will be established for all areas where shorter-term metrics will be measured.
- 4. With the above information in hand, a projection of program shorter-term results based on an assumed R&D budget per year for a specified number of years will be modeled.
- 5. Based on the results of Step 4, more precise and quantifiable program objectives will be established.
- 6. The results will be reviewed with each of the Consortium advisor groups before finalization and submission to DOE for approval.
- 7. The process will be repeated on a yearly basis to quantify incremental project/program results and cumulative impacts.

The degree to which project milestones are completed on time, papers are delivered, patents are filed, companies contribute cost-share funds, and new technologies are determined to be successful and become commercialized are important indicators of the program's success. The long-term success of the program will ultimately be determined by the degree to which these achievements are translated into the benefits outlined earlier.

### C. Monitoring and Reporting Program Management Performance and Budget Metrics

In addition, as detailed within the RPSEA Management Plan, a monitoring process will be implemented for tracking budgeted versus actual financial information and other project schedule parameters. This monitoring process will include measurements of:

- 1. *Obligated/uncosted funding in relation to total funds* The Consortium will establish a database to track obligated funding as well as uncosted amounts for the total program (including administration), as well as for each project. Funds will be tracked by year approportated, in order to determine the age of all funds in all categories.
- Earned value assessment for each research project including individual project cost and schedule variation Earned value management (EVM) metrics will measure the cost and schedule performance of each research project. These metrics will be based on three essential variables:

- **Budgeted Cost of Work Scheduled (BCWS)** which is extracted from the initial project plan. This variable lays down the baseline of planned expenditures at any given time.
- **Budgeted Cost of Work Performed (BCWP)** which is extracted from the initial plan and computed based on the reported work completed.
- Actual Cost of Work Performed (ACWP) which is extracted from a project's periodic reports and is the actual expenditure to complete a given task.

From these three variables, the Consortium administrator will determine the cost and schedule variance for each project.

Cost and schedule data will be collected from researchers on a schedule negotiated with the provider during the contract finalization process. The nature and characteristics of projects funded under the program will vary widely. The reporting frequency established for each project will consider these differences and vary as appropriate for individual projects, and will balance the need for information required to effectively monitor project execution against project schedules, milestones, and magnitude.

- 3. *Project completion targets (within budget and project period)* The Consortium will utilize the three variables identified above to compute and report the estimated time at completion (ETAC) and estimated cost at completion (ECAC) for each project.
- 4. *Adherence to project schedule (for solicitation and awards)* The Consortium will apply the same earned value techniques described above to the program level schedule for developing solicitations and making project awards. Earned value measurements will be made against the baseline schedule for the solicitation process.

In addition to the above, the Consortium will develop procedures to capture, monitor, and analyze data related to:

- Minimization of the amount of time from invoice to payment,
- Processing time for project change requests,
- Project report quality and adherence to set standards, and
- The number of small business, minority owned and other disadvantaged category program participants.

### Acronyms

BODBoard of directorsCBNGCoal bed natural gasCDUECCenter for Drilling Under Extreme ConditionsCEICenter for Environmental ImpactsCEUORCenter for Enhanced and Unconventional Oil RecoveryDOEDepartment of EnergyE&PExploration and productionEAGEnvironmental Advisory GroupEIAEnergy Information AdministrationEOREnhanced oil recoveryEPAEnvironmental Protection AgencyEPAEnvironmental Protection AgencyEPAEnvironmental Protection AgencyEPAEnvironmental Protection AgencyEPAEnvironmental SystemGTIGas Technology InstituteHPHTHigh pressure and high temperatureLIDARLight detection and rangingMMSMinerals Management ServiceMMVMeasuring, monitoring, and verificationNEMSNational Energy Modeling SystemNETLNational Energy Technology LaboratoryNMTNew Mexico Tech UniversityNPCNational Petroleum CouncilO&GOil & gasOCIOrganizational conflict of interest planOCSOuter Continental ShelfORDOffice of Systems, Analysis and PlanningPACProgram Advisory GoroupRFPRequest for proposalROPRate of penetrationRPSEAResearch Advisory GroupRFPRequest for proposalROPRate of penetrationRPSEAResearch Partnership to Secure Energy fo	AMIGA	All modular industry growth assessment
CBNGCoal bed natural gasCDUECCenter for Drilling Under Extreme ConditionsCEICenter for Environmental ImpactsCEUORCenter for Enhanced and Unconventional Oil RecoveryDOEDepartment of EnergyE&PExploration and productionEAGEnvironmental Advisory GroupEIAEnergy Information AdministrationEOREnhanced oil recoveryEPAEnvironmental Protection AgencyEPAEnvironmental Protection AgencyEPAEnvironmental Protection AgencyEPAEnvironmental SystemGTIGas Technology InstituteHPHTHigh pressure and high temperatureLIDARLight detection and rangingMMSMinerals Management ServiceMMVMeasuring, monitoring, and verificationNEMSNational Energy Modeling SystemNETLNational Energy Technology LaboratoryNMTNew Mexico Tech UniversityNPCNational Petroleum CouncilO&GOil & gasOCIOrganizational conflict of interest planOCSOuter Continental ShelfORDOffice of Systems, Analysis and PlanningPACProgram Advisory GroupRAGResearch Advisory GroupRFPRequest for proposalROPRate of penetrationRPACProgram Advisory GroupRFPRequest for proposalROPRate of penetrationRPACProgram Advisory GroupRFPRequest for proposalROP <t< td=""><td></td><td>• •</td></t<>		• •
CDUECCenter for Drilling Under Extreme ConditionsCEICenter for Environmental ImpactsCEUORCenter for Enhanced and Unconventional Oil RecoveryDOEDepartment of EnergyE&PExploration and productionEAGEnvironmental Advisory GroupEIAEnergy Information AdministrationEOREnhanced oil recoveryEPAEnvironmental Protection AgencyEPAEnergy Policy ActGISGeographic information systemGTIGas Technology InstituteHPHTHigh pressure and high temperatureLIDARLight detection and rangingMMSMinerals Management ServiceMMVMeasuring, monitoring, and verificationNEMSNational Energy Technology LaboratoryNMTNew Mexico Tech UniversityNPCNational Petroleum CouncilO&GOil & gasOCIOrganizational conflict of interest planOCSOuter Continental ShelfORDOffice of Systems, Analysis and PlanningPACProgram Advisory CommitteePTTCPetroleum Technology Transfer CouncilRAGResearch Advisory GroupRFPRequest for proposalROPRate of penetrationRPSEAResearch Partnership to Secure Energy for AmericaS1Solicitation 1 of 3 planned for Ultra-DeepwaterS2Solicitation 2 of 3 planned for Ultra-DeepwaterS3Solicitation 3 of 3 planned for Ultra-DeepwaterS4Science Applications Internationational Corporation<		
CEICenter for Environmental ImpactsCEUORCenter for Enhanced and Unconventional Oil RecoveryDOEDepartment of EnergyE&PExploration and productionEAGEnvironmental Advisory GroupEIAEnergy Information AdministrationEOREnhanced oil recoveryEPAEnvironmental Protection AgencyEPAEnvironmental StutteHPHTHigh pressure and high temperatureLIDARLight detection and rangingMMSMinerals Management ServiceMMVMeasuring, monitoring, and verificationNEMSNational Energy Modeling SystemNETLNational Energy Modeling SystemNPCNational Petroleum CouncilO&GOil & gasOCIOrganizational conflict of interest planOCSOuter Continental ShelfORDOffice of Research and DevelopmentOSAPOffice of Systems, Analysis and PlanningPACProgram Advisory GroupRFPRequest for proposal		
CEUORCenter for Enhanced and Unconventional Oil RecoveryDOEDepartment of EnergyE&PExploration and productionEAGEnvironmental Advisory GroupEIAEnergy Information AdministrationEOREnhanced oil recoveryEPAEnvironmental Protection AgencyEPAEnergy Policy ActGISGeographic information systemGTIGas Technology InstituteHPHTHigh pressure and high temperatureLIDARLight detection and rangingMMSMinerals Management ServiceMMVMeasuring, monitoring, and verificationNETLNational Energy Technology LaboratoryNMTNew Mexico Tech UniversityNPCNational Petroleum CouncilO&GOil & gasOCIOrganizational conflict of interest planOCSOuter Continental ShelfORDOffice of Systems, Analysis and PlanningPACProgram Advisory GroupRFPRequest for proposalROPRate of penetrationRPSEAResearch Advisory GroupRFPReguest for proposalROPRate of penetrationRPSEAResearch Partnership to Secure Energy for AmericaS1Solicitation 1 of 3 planned for Ultra-DeepwaterS2Solicitation 2 of 3 planned for Ultra-DeepwaterS3Solicitation 3 of 3 planned for Ultra-DeepwaterSACStrategic Center for Natural Gas and OilSDISubsurface drip irrigation		
DOEDepartment of EnergyE&PExploration and productionEAGEnvironmental Advisory GroupEIAEnergy Information AdministrationEOREnhanced oil recoveryEPAEnvironmental Protection AgencyEPAEnergy Policy ActGISGeographic information systemGTIGas Technology InstituteHPHTHigh pressure and high temperatureLIDARLight detection and rangingMMSMinerals Management ServiceMMVMeasuring, monitoring, and verificationNEMSNational Energy Technology LaboratoryNMTNew Mexico Tech UniversityNPCNational Petroleum CouncilO&GOil & gasOCIOrganizational conflict of interest planOCSOuter Continental ShelfORDOffice of Research and DevelopmentOSAPOffice of Systems, Analysis and PlanningPACProgram Advisory GroupRAGResearch Advisory GroupRFPRequest for proposalROPRate of penetrationRPACSolicitation 1 of 3 planned for Ultra-DeepwaterS3Solicitation 2 of 3 planned for Ultra-DeepwaterS3Solicitation 3 of 3 planned for Ultra-DeepwaterSACStrategic Center for Natural Gas and OilSDISubsurface drip irrigation		
E&PExploration and productionEAGEnvironmental Advisory GroupEIAEnergy Information AdministrationEOREnhanced oil recoveryEPAEnvironmental Protection AgencyEPAEnergy Policy ActGISGeographic information systemGTIGas Technology InstituteHPHTHigh pressure and high temperatureLIDARLight detection and rangingMMSMinerals Management ServiceMMVMeasuring, monitoring, and verificationNEMSNational Energy Modeling SystemNETLNational Energy Technology LaboratoryNMTNew Mexico Tech UniversityNPCNational Petroleum CouncilO&GOil & gasOCIOrganizational conflict of interest planOCSOuter Continental ShelfORDOffice of Systems, Analysis and PlanningPACProgram Advisory CommitteePTTCPetroleum Technology Transfer CouncilRAGResearch Advisory GroupRFPRequest for proposalROPRate of penetrationRPSEAResearch Partnership to Secure Energy for AmericaS1Solicitation 1 of 3 planned for Ultra-DeepwaterS2Solicitation 3 of 3 planned for Ultra-DeepwaterS3Solicitation 3 of 3 planned for Ultra-DeepwaterSACStrategic Center for Natural Gas and OilSDISubsurface drip irrigation		•
EAGEnvironmental Advisory GroupEIAEnergy Information AdministrationEOREnhanced oil recoveryEPAEnvironmental Protection AgencyEPAEnergy Policy ActGISGeographic information systemGTIGas Technology InstituteHPHTHigh pressure and high temperatureLIDARLight detection and rangingMMSMinerals Management ServiceMMVMeasuring, monitoring, and verificationNEMSNational Energy Modeling SystemNETLNational Energy Technology LaboratoryNMTNew Mexico Tech UniversityNPCNational Petroleum CouncilO&GOil & gasOCIOrganizational conflict of interest planOCSOuter Continental ShelfORDOffice of Systems, Analysis and PlanningPACProgram Advisory CommitteePTTCPetroleum Technology Transfer CouncilRAGResearch Advisory GroupRFPRequest for proposalROPRate of penetrationRPSEAResearch Partnership to Secure Energy for AmericaS1Solicitation 1 of 3 planned for Ultra-DeepwaterS2Solicitation 3 of 3 planned for Ultra-DeepwaterS3Solicitation 3 of 3 planned for Ultra-DeepwaterSACStrategic Advisory CommitteeSAICScience Applications International CorporationSCNGOStrategic Center for Natural Gas and OilSDISubsurface drip irrigation		
EIAEnergy Information AdministrationEOREnhanced oil recoveryEPAEnvironmental Protection AgencyEPAEnergy Policy ActGISGeographic information systemGTIGas Technology InstituteHPHTHigh pressure and high temperatureLIDARLight detection and rangingMMSMinerals Management ServiceMMVMeasuring, monitoring, and verificationNEMSNational Energy Modeling SystemNETLNational Energy Technology LaboratoryNMTNew Mexico Tech UniversityNPCNational Petroleum CouncilO&GOil & gasOCIOrganizational conflict of interest planOCSOuter Continental ShelfORDOffice of Systems, Analysis and PlanningPACProgram Advisory CommitteePTTCPetroleum Technology Transfer CouncilRAGResearch Advisory GroupRFPRequest for proposalROPRate of penetrationRPSEAResearch Partnership to Secure Energy for AmericaS1Solicitation 1 of 3 planned for Ultra-DeepwaterS3Solicitation 2 of 3 planned for Ultra-DeepwaterS4Science Applications International CorporationSCNGOStrategic Advisory CommitteeSDISubsurface drip irrigation		
EOREnhanced oil recoveryEPAEnvironmental Protection AgencyEPActEnergy Policy ActGISGeographic information systemGTIGas Technology InstituteHPHTHigh pressure and high temperatureLIDARLight detection and rangingMMSMinerals Management ServiceMMVMeasuring, monitoring, and verificationNEMSNational Energy Modeling SystemNETLNational Energy Technology LaboratoryNMTNew Mexico Tech UniversityNPCNational Petroleum CouncilO&GOil & gasOCIOrganizational conflict of interest planOCSOuter Continental ShelfORDOffice of Research and DevelopmentOSAPOffice of Systems, Analysis and PlanningPACProgram Advisory GroupRFPRequest for proposalROPRate of penetrationRPSEAResearch Partnership to Secure Energy for AmericaS1Solicitation 1 of 3 planned for Ultra-DeepwaterS2Solicitation 3 of 3 planned for Ultra-DeepwaterS3Solicitation 3 of 3 planned for Ultra-DeepwaterSACStrategic Advisory CommitteeSAICScience Applications International CorporationSCNGOStrategic Center for Natural Gas and OilSDISubsurface drip irrigation		• •
EPAEnvironmental Protection AgencyEPActEnergy Policy ActGISGeographic information systemGTIGas Technology InstituteHPHTHigh pressure and high temperatureLIDARLight detection and rangingMMSMinerals Management ServiceMMVMeasuring, monitoring, and verificationNEMSNational Energy Modeling SystemNETLNational Energy Technology LaboratoryNMTNew Mexico Tech UniversityNPCNational Petroleum CouncilO&GOil & gasOCIOrganizational conflict of interest planOCSOuter Continental ShelfORDOffice of Research and DevelopmentOSAPOffice of Systems, Analysis and PlanningPACProgram Advisory GroupRFPRequest for proposalROPRate of penetrationRPSEAResearch Partnership to Secure Energy for AmericaS1Solicitation 1 of 3 planned for Ultra-DeepwaterS3Solicitation 3 of 3 planned for Ultra-DeepwaterSACStrategic Advisory CommitteeSAICScience Applications International CorporationSCNGOStrategic Center for Natural Gas and OilSDISubsurface drip irrigation		
EPActEnergy Policy ActGISGeographic information systemGTIGas Technology InstituteHPHTHigh pressure and high temperatureLIDARLight detection and rangingMMSMinerals Management ServiceMMVMeasuring, monitoring, and verificationNEMSNational Energy Modeling SystemNETLNational Energy Technology LaboratoryNMTNew Mexico Tech UniversityNPCNational Petroleum CouncilO&GOil & gasOCIOrganizational conflict of interest planOCSOuter Continental ShelfORDOffice of Research and DevelopmentOSAPOffice of Systems, Analysis and PlanningPACProgram Advisory CommitteePTTCPetroleum Technology Transfer CouncilRAGResearch Advisory GroupRFPRequest for proposalROPRate of penetrationRPSEAResearch Partnership to Secure Energy for AmericaS1Solicitation 1 of 3 planned for Ultra-DeepwaterS3Solicitation 3 of 3 planned for Ultra-DeepwaterS3Solicitation 3 of 3 planned for Ultra-DeepwaterSACStrategic Advisory CommitteeSAICScience Applications Internationational CorporationSCNGOStrategic Center for Natural Gas and OilSDISubsurface drip irrigation		•
GISGeographic information systemGTIGas Technology InstituteHPHTHigh pressure and high temperatureLIDARLight detection and rangingMMSMinerals Management ServiceMMVMeasuring, monitoring, and verificationNEMSNational Energy Modeling SystemNETLNational Energy Technology LaboratoryNMTNew Mexico Tech UniversityNPCNational Petroleum CouncilO&GOil & gasOCIOrganizational conflict of interest planOCSOuter Continental ShelfORDOffice of Research and DevelopmentOSAPOffice of Systems, Analysis and PlanningPACProgram Advisory CommitteePTTCPetroleum Technology Transfer CouncilRAGResearch Advisory GroupRFPRequest for proposalROPRate of penetrationRPSEAResearch Partnership to Secure Energy for AmericaS1Solicitation 1 of 3 planned for Ultra-DeepwaterS2Solicitation 2 of 3 planned for Ultra-DeepwaterS3Solicitation 3 of 3 planned for Ultra-DeepwaterSAICScience Applications Internationational CorporationSCNGOStrategic Center for Natural Gas and OilSDISubsurface drip irrigation		÷ .
GTIGas Technology InstituteHPHTHigh pressure and high temperatureLIDARLight detection and rangingMMSMinerals Management ServiceMMVMeasuring, monitoring, and verificationNEMSNational Energy Modeling SystemNETLNational Energy Technology LaboratoryNMTNew Mexico Tech UniversityNPCNational Petroleum CouncilO&GOil & gasOCIOrganizational conflict of interest planOCSOuter Continental ShelfORDOffice of Research and DevelopmentOSAPOffice of Systems, Analysis and PlanningPACProgram Advisory CommitteePTTCPetroleum Technology Transfer CouncilRAGResearch Advisory GroupRFPRequest for proposalROPRate of penetrationRPSEAResearch Partnership to Secure Energy for AmericaS1Solicitation 1 of 3 planned for Ultra-DeepwaterS2Solicitation 2 of 3 planned for Ultra-DeepwaterS3Solicitation 3 of 3 planned for Ultra-DeepwaterSACStrategic Advisory CommitteeSAICScience Applications Internationational CorporationSCNGOStrategic Center for Natural Gas and OilSDISubsurface drip irrigation	GIS	
HPHTHigh pressure and high temperatureLIDARLight detection and rangingMMSMinerals Management ServiceMMVMeasuring, monitoring, and verificationNEMSNational Energy Modeling SystemNETLNational Energy Technology LaboratoryNMTNew Mexico Tech UniversityNPCNational Petroleum CouncilO&GOil & gasOCIOrganizational conflict of interest planOCSOuter Continental ShelfORDOffice of Research and DevelopmentOSAPOffice of Systems, Analysis and PlanningPACProgram Advisory CommitteePTTCPetroleum Technology Transfer CouncilRAGResearch Advisory GroupRFPRequest for proposalROPRate of penetrationRPSEAResearch Partnership to Secure Energy for AmericaS1Solicitation 1 of 3 planned for Ultra-DeepwaterS3Solicitation 3 of 3 planned for Ultra-DeepwaterSACStrategic Advisory CommitteeSAICScience Applications International CorporationSCNGOStrategic Center for Natural Gas and OilSDISubsurface drip irrigation	GTI	
LIDARLight detection and rangingMMSMinerals Management ServiceMMVMeasuring, monitoring, and verificationNEMSNational Energy Modeling SystemNETLNational Energy Technology LaboratoryNMTNew Mexico Tech UniversityNPCNational Petroleum CouncilO&GOil & gasOCIOrganizational conflict of interest planOCSOuter Continental ShelfORDOffice of Research and DevelopmentOSAPOffice of Systems, Analysis and PlanningPACProgram Advisory CommitteePTTCPetroleum Technology Transfer CouncilRAGResearch Advisory GroupRFPRequest for proposalROPRate of penetrationRPSEAResearch Partnership to Secure Energy for AmericaS1Solicitation 1 of 3 planned for Ultra-DeepwaterS3Solicitation 3 of 3 planned for Ultra-DeepwaterSACStrategic Advisory CommitteeSAICScience Applications International CorporationSCNGOStrategic Center for Natural Gas and OilSDISubsurface drip irrigation	HPHT	
MMSMinerals Management ServiceMMVMeasuring, monitoring, and verificationNEMSNational Energy Modeling SystemNETLNational Energy Technology LaboratoryNMTNew Mexico Tech UniversityNPCNational Petroleum CouncilO&GOil & gasOCIOrganizational conflict of interest planOCSOuter Continental ShelfORDOffice of Research and DevelopmentOSAPOffice of Systems, Analysis and PlanningPACProgram Advisory CommitteePTTCPetroleum Technology Transfer CouncilRAGResearch Advisory GroupRFPRequest for proposalROPRate of penetrationRPSEAResearch Partnership to Secure Energy for AmericaS1Solicitation 1 of 3 planned for Ultra-DeepwaterS3Solicitation 3 of 3 planned for Ultra-DeepwaterSACStrategic Advisory CommitteeSAICScience Applications International CorporationSCNGOStrategic Center for Natural Gas and OilSDISubsurface drip irrigation	LIDAR	
MMVMeasuring, monitoring, and verificationNEMSNational Energy Modeling SystemNETLNational Energy Technology LaboratoryNMTNew Mexico Tech UniversityNPCNational Petroleum CouncilO&GOil & gasOCIOrganizational conflict of interest planOCSOuter Continental ShelfORDOffice of Research and DevelopmentOSAPOffice of Systems, Analysis and PlanningPACProgram Advisory CommitteePTTCPetroleum Technology Transfer CouncilRAGResearch Advisory GroupRFPRequest for proposalROPRate of penetrationRPSEAResearch Partnership to Secure Energy for AmericaS1Solicitation 1 of 3 planned for Ultra-DeepwaterS3Solicitation 3 of 3 planned for Ultra-DeepwaterSACStrategic Advisory CommitteeSAICScience Applications Internationational CorporationSCNGOStrategic Center for Natural Gas and OilSDISubsurface drip irrigation	MMS	
NEMSNational Energy Modeling SystemNETLNational Energy Technology LaboratoryNMTNew Mexico Tech UniversityNPCNational Petroleum CouncilO&GOil & gasOCIOrganizational conflict of interest planOCSOuter Continental ShelfORDOffice of Research and DevelopmentOSAPOffice of Systems, Analysis and PlanningPACProgram Advisory CommitteePTTCPetroleum Technology Transfer CouncilRAGResearch Advisory GroupRFPRequest for proposalROPRate of penetrationRPSEAResearch Partnership to Secure Energy for AmericaS1Solicitation 1 of 3 planned for Ultra-DeepwaterS3Solicitation 3 of 3 planned for Ultra-DeepwaterSACStrategic Advisory CommitteeSAICScience Applications International CorporationSCNGOStrategic Center for Natural Gas and OilSDISubsurface drip irrigation	MMV	÷
NMTNew Mexico Tech UniversityNPCNational Petroleum CouncilO&GOil & gasOCIOrganizational conflict of interest planOCSOuter Continental ShelfORDOffice of Research and DevelopmentOSAPOffice of Systems, Analysis and PlanningPACProgram Advisory CommitteePTTCPetroleum Technology Transfer CouncilRAGResearch Advisory GroupRFPRequest for proposalROPRate of penetrationRPSEAResearch Partnership to Secure Energy for AmericaS1Solicitation 1 of 3 planned for Ultra-DeepwaterS3Solicitation 3 of 3 planned for Ultra-DeepwaterSACStrategic Advisory CommitteeSAICScience Applications International CorporationSCNGOStrategic Center for Natural Gas and OilSDISubsurface drip irrigation	NEMS	
NPCNational Petroleum CouncilO&GOil & gasOCIOrganizational conflict of interest planOCSOuter Continental ShelfORDOffice of Research and DevelopmentOSAPOffice of Systems, Analysis and PlanningPACProgram Advisory CommitteePTTCPetroleum Technology Transfer CouncilRAGResearch Advisory GroupRFPRequest for proposalROPRate of penetrationRPSEAResearch Partnership to Secure Energy for AmericaS1Solicitation 1 of 3 planned for Ultra-DeepwaterS3Solicitation 3 of 3 planned for Ultra-DeepwaterSACStrategic Advisory CommitteeSAICScience Applications International CorporationSCNGOStrategic Center for Natural Gas and OilSDISubsurface drip irrigation	NETL	National Energy Technology Laboratory
O&GOil & gasOCIOrganizational conflict of interest planOCSOuter Continental ShelfORDOffice of Research and DevelopmentOSAPOffice of Systems, Analysis and PlanningPACProgram Advisory CommitteePTTCPetroleum Technology Transfer CouncilRAGResearch Advisory GroupRFPRequest for proposalROPRate of penetrationRPSEAResearch Partnership to Secure Energy for AmericaS1Solicitation 1 of 3 planned for Ultra-DeepwaterS3Solicitation 3 of 3 planned for Ultra-DeepwaterSACStrategic Advisory CommitteeSAICScience Applications International CorporationSCNGOStrategic Center for Natural Gas and OilSDISubsurface drip irrigation	NMT	
OCIOrganizational conflict of interest planOCSOuter Continental ShelfORDOffice of Research and DevelopmentOSAPOffice of Systems, Analysis and PlanningPACProgram Advisory CommitteePTTCPetroleum Technology Transfer CouncilRAGResearch Advisory GroupRFPRequest for proposalROPRate of penetrationRPSEAResearch Partnership to Secure Energy for AmericaS1Solicitation 1 of 3 planned for Ultra-DeepwaterS3Solicitation 3 of 3 planned for Ultra-DeepwaterSACStrategic Advisory CommitteeSAICScience Applications International CorporationSCNGOStrategic Center for Natural Gas and OilSDISubsurface drip irrigation	NPC	National Petroleum Council
OCSOuter Continental ShelfORDOffice of Research and DevelopmentOSAPOffice of Systems, Analysis and PlanningPACProgram Advisory CommitteePTTCPetroleum Technology Transfer CouncilRAGResearch Advisory GroupRFPRequest for proposalROPRate of penetrationRPSEAResearch Partnership to Secure Energy for AmericaS1Solicitation 1 of 3 planned for Ultra-DeepwaterS2Solicitation 2 of 3 planned for Ultra-DeepwaterS3Solicitation 3 of 3 planned for Ultra-DeepwaterSACStrategic Advisory CommitteeSAICScience Applications International CorporationSCNGOStrategic Center for Natural Gas and OilSDISubsurface drip irrigation	O&G	Oil & gas
ORDOffice of Research and DevelopmentOSAPOffice of Systems, Analysis and PlanningPACProgram Advisory CommitteePTTCPetroleum Technology Transfer CouncilRAGResearch Advisory GroupRFPRequest for proposalROPRate of penetrationRPSEAResearch Partnership to Secure Energy for AmericaS1Solicitation 1 of 3 planned for Ultra-DeepwaterS3Solicitation 2 of 3 planned for Ultra-DeepwaterSACStrategic Advisory CommitteeSAICScience Applications International CorporationSCNGOStrategic Center for Natural Gas and OilSDISubsurface drip irrigation	OCI	Organizational conflict of interest plan
OSAPOffice of Systems, Analysis and PlanningPACProgram Advisory CommitteePTTCPetroleum Technology Transfer CouncilRAGResearch Advisory GroupRFPRequest for proposalROPRate of penetrationRPSEAResearch Partnership to Secure Energy for AmericaS1Solicitation 1 of 3 planned for Ultra-DeepwaterS2Solicitation 2 of 3 planned for Ultra-DeepwaterS3Solicitation 3 of 3 planned for Ultra-DeepwaterSACStrategic Advisory CommitteeSAICScience Applications International CorporationSCNGOStrategic Center for Natural Gas and OilSDISubsurface drip irrigation	OCS	Outer Continental Shelf
PACProgram Advisory CommitteePTTCPetroleum Technology Transfer CouncilRAGResearch Advisory GroupRFPRequest for proposalROPRate of penetrationRPSEAResearch Partnership to Secure Energy for AmericaS1Solicitation 1 of 3 planned for Ultra-DeepwaterS2Solicitation 2 of 3 planned for Ultra-DeepwaterS3Solicitation 3 of 3 planned for Ultra-DeepwaterSACStrategic Advisory CommitteeSAICScience Applications International CorporationSCNGOStrategic Center for Natural Gas and OilSDISubsurface drip irrigation	ORD	Office of Research and Development
PTTCPetroleum Technology Transfer CouncilRAGResearch Advisory GroupRFPRequest for proposalROPRate of penetrationRPSEAResearch Partnership to Secure Energy for AmericaS1Solicitation 1 of 3 planned for Ultra-DeepwaterS2Solicitation 2 of 3 planned for Ultra-DeepwaterS3Solicitation 3 of 3 planned for Ultra-DeepwaterSACStrategic Advisory CommitteeSAICScience Applications International CorporationSCNGOStrategic Center for Natural Gas and OilSDISubsurface drip irrigation	OSAP	Office of Systems, Analysis and Planning
RAGResearch Advisory GroupRFPRequest for proposalROPRate of penetrationRPSEAResearch Partnership to Secure Energy for AmericaS1Solicitation 1 of 3 planned for Ultra-DeepwaterS2Solicitation 2 of 3 planned for Ultra-DeepwaterS3Solicitation 3 of 3 planned for Ultra-DeepwaterSACStrategic Advisory CommitteeSAICScience Applications International CorporationSCNGOStrategic Center for Natural Gas and OilSDISubsurface drip irrigation	PAC	Program Advisory Committee
RFPRequest for proposalROPRate of penetrationRPSEAResearch Partnership to Secure Energy for AmericaS1Solicitation 1 of 3 planned for Ultra-DeepwaterS2Solicitation 2 of 3 planned for Ultra-DeepwaterS3Solicitation 3 of 3 planned for Ultra-DeepwaterSACStrategic Advisory CommitteeSAICScience Applications International CorporationSCNGOStrategic Center for Natural Gas and OilSDISubsurface drip irrigation	PTTC	Petroleum Technology Transfer Council
ROPRate of penetrationRPSEAResearch Partnership to Secure Energy for AmericaS1Solicitation 1 of 3 planned for Ultra-DeepwaterS2Solicitation 2 of 3 planned for Ultra-DeepwaterS3Solicitation 3 of 3 planned for Ultra-DeepwaterSACStrategic Advisory CommitteeSAICScience Applications International CorporationSCNGOStrategic Center for Natural Gas and OilSDISubsurface drip irrigation	RAG	Research Advisory Group
RPSEAResearch Partnership to Secure Energy for AmericaS1Solicitation 1 of 3 planned for Ultra-DeepwaterS2Solicitation 2 of 3 planned for Ultra-DeepwaterS3Solicitation 3 of 3 planned for Ultra-DeepwaterSACStrategic Advisory CommitteeSAICScience Applications International CorporationSCNGOStrategic Center for Natural Gas and OilSDISubsurface drip irrigation	RFP	
S1Solicitation 1 of 3 planned for Ultra-DeepwaterS2Solicitation 2 of 3 planned for Ultra-DeepwaterS3Solicitation 3 of 3 planned for Ultra-DeepwaterSACStrategic Advisory CommitteeSAICScience Applications International CorporationSCNGOStrategic Center for Natural Gas and OilSDISubsurface drip irrigation	ROP	Rate of penetration
S2Solicitation 2 of 3 planned for Ultra-DeepwaterS3Solicitation 3 of 3 planned for Ultra-DeepwaterSACStrategic Advisory CommitteeSAICScience Applications International CorporationSCNGOStrategic Center for Natural Gas and OilSDISubsurface drip irrigation	RPSEA	Research Partnership to Secure Energy for America
S3Solicitation 3 of 3 planned for Ultra-DeepwaterSACStrategic Advisory CommitteeSAICScience Applications International CorporationSCNGOStrategic Center for Natural Gas and OilSDISubsurface drip irrigation	<b>S</b> 1	
SACStrategic Advisory CommitteeSAICScience Applications International CorporationSCNGOStrategic Center for Natural Gas and OilSDISubsurface drip irrigation		
SAICScience Applications International CorporationSCNGOStrategic Center for Natural Gas and OilSDISubsurface drip irrigation		
SCNGOStrategic Center for Natural Gas and OilSDISubsurface drip irrigation		
SDI Subsurface drip irrigation		
1 0		-
SWC Stripper Well Consortium		
	SWC	Stripper Well Consortium
TAC Technical Advisory Committee		-
TCF Trillion cubic feet		
TVD Total volume daily		
UDS Ultra-deep single cutter Drilling Simulator		
UDW Ultra-Deepwater	UDW	Ultra-Deepwater

### Appendix A: EPAct 2005 - Section 999

### Subtitle J--Ultra-Deepwater and Unconventional Natural Gas and Other Petroleum Resources

#### SEC. 999A. PROGRAM AUTHORITY.

(a) *In General.--*The Secretary shall carry out a program under this subtitle of research, development, demonstration, and commercial application of technologies for ultra-deepwater and unconventional natural gas and other petroleum resource exploration and production, including addressing the technology challenges for small producers, safe operations, and environmental mitigation (including reduction of greenhouse gas emissions and sequestration of carbon).

(b) *Program Elements.*--The program under this subtitle shall address the following areas, including improving safety and minimizing environmental impacts of activities within each area:

(1) Ultra-deepwater architecture and technology, including drilling to formations in the Outer Continental Shelf to depths greater than 15,000 feet.

(2) Unconventional natural gas and other petroleum resource exploration and production technology.

(3) The technology challenges of small producers.

(4) Complementary research performed by the National Energy Technology Laboratory for the Department.

(c) *Limitation on Location of Field Activities.*--Field activities under the program under this subtitle shall be carried out only--

(1) in--

(A) areas in the territorial waters of the United States not under any Outer Continental Shelf moratorium as of September 30, 2002;

(B) areas onshore in the United States on public land administered by the Secretary of the Interior available for oil and gas leasing, where consistent with applicable law and land use plans; and

(C) areas onshore in the United States on State or private land, subject to applicable law; and

(2) with the approval of the appropriate Federal or State land management agency or private land owner.

(d) *Activities at the National Energy Technology Laboratory*.--The Secretary, through the National Energy Technology Laboratory, shall carry out a program of research and other activities complementary to and supportive of the research programs under subsection (b).

(e) *Consultation With Secretary of the Interior*.--In carrying out this subtitle, the Secretary shall consult regularly with the Secretary of the Interior.

## SEC. 999B. ULTRA-DEEPWATER AND UNCONVENTIONAL ONSHORE NATURAL GAS AND OTHER PETROLEUM RESEARCH AND DEVELOPMENT PROGRAM.

(a) *In General.*--The Secretary shall carry out the activities under section 999A, to maximize the value of natural gas and other petroleum resources of the United States, by increasing the supply of such resources, through reducing the cost and increasing the efficiency of exploration for and production of such resources, while improving safety and minimizing environmental impacts.

(b) *Role of the Secretary*.--The Secretary shall have ultimate responsibility for, and oversight of, all aspects of the program under this section.

(c) Role of the Program Consortium.--

(1) IN GENERAL.--The Secretary shall contract with a corporation that is structured as a consortium to administer the programmatic activities outlined in this chapter. The program consortium shall--

(A) administer the program pursuant to subsection (f)(3), utilizing program administration funds only;

(B) issue research project solicitations upon approval of the Secretary or the Secretary's designee;

(C) make project awards to research performers upon approval of the Secretary or the Secretary's designee;

(D) disburse research funds to research performers awarded under subsection (f) as directed by the Secretary in accordance with the annual plan under subsection (e); and

(E) carry out other activities assigned to the program consortium by this section.

(2) **LIMITATION**.--The Secretary may not assign any activities to the program consortium except as specifically authorized under this section.

### (3) CONFLICT OF INTEREST.--

(A) PROCEDURES.--The Secretary shall establish procedures--

(i) to ensure that each board member, officer, or employee of the program consortium who is in a decisionmaking capacity under subsection (f)(3) shall disclose to the Secretary any financial interests in, or financial relationships with, applicants for or recipients of awards under this section, including those of his or her spouse or minor child, unless such relationships or interests would be considered to be remote or inconsequential; and

(ii) to require any board member, officer, or employee with a financial relationship or interest disclosed under clause (i) to recuse himself or herself from any oversight under subsection (f)(4) with respect to such applicant or recipient.

(B) **FAILURE TO COMPLY**.--The Secretary may disqualify an application or revoke an award under this section if a board member, officer, or employee has failed to comply with procedures required under subparagraph (A)(ii).

#### (d) Selection of the Program Consortium.--

(1) **IN GENERAL**.--The Secretary shall select the program consortium through an open, competitive process.

(2) **MEMBERS**.--The program consortium may include corporations, trade associations, institutions of higher education, National Laboratories, or other research institutions. After submitting a proposal under paragraph (4), the program consortium may not add members without the consent of the Secretary.

(3) **REQUIREMENT OF SECTION 501(c)(3) STATUS.**--The Secretary shall not select a consortium under this section unless such consortium is an organization described in section 501(c)(3) of the Internal Revenue Code of 1986 and exempt from tax under such section 501(a) of such Code.

(4) **SCHEDULE.-**Not later than 90 days after the date of enactment of this Act, the Secretary shall solicit proposals from eligible consortia to perform the duties in subsection (c)(1), which shall be submitted not later than 180 days after the date of enactment of this Act. The Secretary shall select the program consortium not later than 270 days after such date of enactment.

(5) **APPLICATION**.--Applicants shall submit a proposal including such information as the Secretary may require. At a minimum, each proposal shall--

(A) list all members of the consortium;

(B) fully describe the structure of the consortium, including any provisions relating to intellectual property; and

(C) describe how the applicant would carry out the activities of the program consortium under this section.

(6) **ELIGIBILITY**.--To be eligible to be selected as the program consortium, an applicant must be an entity whose members have collectively demonstrated capabilities and experience in planning and managing research, development, demonstration, and commercial application programs for ultra-deepwater and unconventional natural gas or other petroleum exploration or production.

### (7) FOCUS AREAS FOR AWARDS .--

(A) **ULTRA-DEEPWATER RESOURCES**.--Awards from allocations under section 999H(d)(1) shall focus on the development and demonstration of individual exploration and production technologies as well as integrated systems technologies including new architectures for production in ultra-deepwater.

(B) **UNCONVENTIONAL RESOURCES**.--Awards from allocations under section 999H(d)(2) shall focus on areas including advanced coalbed methane, deep drilling, natural gas production from tight sands, natural gas production from gas shales, stranded gas, innovative exploration and production techniques, enhanced recovery techniques, and environmental mitigation of unconventional natural gas and other petroleum resources exploration and production.

(C) **SMALL PRODUCERS**.--Awards from allocations under section 999H(d)(3) shall be made to consortia consisting of small producers or organized primarily for the benefit of small producers, and shall focus on areas including complex geology involving rapid changes in the type and quality of the oil and gas reservoirs across the reservoir; low reservoir pressure; unconventional natural gas reservoirs in coalbeds, deep reservoirs, tight sands, or shales; and unconventional oil reservoirs in tar sands and oil shales.

(e) Annual Plan .--

(1) **IN GENERAL.--**The program under this section shall be carried out pursuant to an annual plan prepared by the Secretary in accordance with paragraph (2).

### (2) DEVELOPMENT.--

(A) **SOLICITATION OF RECOMMENDATIONS.--**Before drafting an annual plan under this subsection, the Secretary shall solicit specific written recommendations from the program consortium for each element to be addressed in the plan, including those described in paragraph (4). The program consortium shall submit its recommendations in the form of a draft annual plan.

(B) **SUBMISSION OF RECOMMENDATIONS; OTHER COMMENT.--**The Secretary shall submit the recommendations of the program consortium under subparagraph (A) to the Ultra-Deepwater Advisory Committee established under section 999D(a) and to the Unconventional Resources Technology Advisory Committee established under section 999D(b), and such Advisory Committees shall provide to the Secretary written comments by a date determined by the Secretary. The Secretary may also solicit comments from any other experts.

(C) **CONSULTATION.-**The Secretary shall consult regularly with the program consortium throughout the preparation of the annual plan.

(3) **PUBLICATION.--**The Secretary shall transmit to Congress and publish in the Federal Register the annual plan, along with any written comments received under paragraph (2)(A) and (B).

(4) **CONTENTS.--**The annual plan shall describe the ongoing and prospective activities of the program under this section and shall include--

(A) a list of any solicitations for awards to carry out research, development, demonstration, or commercial application activities, including the topics for such work, who would be eligible to apply, selection criteria, and the duration of awards; and

(B) a description of the activities expected of the program consortium to carry out subsection (f)(3).

(5) **ESTIMATES OF INCREASED ROYALTY RECEIPTS**.--The Secretary, in consultation with the Secretary of the Interior, shall provide an annual report to Congress with the President's budget on the estimated cumulative increase in Federal royalty receipts (if any) resulting from the implementation of this subtitle. The initial report under this paragraph shall be submitted in the first President's budget following the completion of the first annual plan required under this subsection.

### (f) Awards .--

(1) **IN GENERAL**.--Upon approval of the Secretary the program consortium shall make awards to research performers to carry out research, development, demonstration, and commercial application activities under the program under this section. The program consortium shall not be eligible to receive such awards, but provided that conflict of interest procedures in section 999B(c)(3) are followed, entities who are members of the program consortium are not precluded from receiving research awards as either individual research performers or as research performers who are members of a research collaboration.

(2) **PROPOSALS**.--Upon approval of the Secretary the program consortium shall solicit proposals for awards under this subsection in such manner and at such time as the Secretary may prescribe, in consultation with the program consortium.

### (3) OVERSIGHT.--

(A) **IN GENERAL**.--The program consortium shall oversee the implementation of awards under this subsection, consistent with the annual plan under subsection (e), including disbursing funds and monitoring activities carried out under such awards for compliance with the terms and conditions of the awards.

(B) **EFFECT**.--Nothing in subparagraph (A) shall limit the authority or responsibility of the Secretary to oversee awards, or limit the authority of the Secretary to review or revoke awards.

(g) Administrative Costs .--

(1) **IN GENERAL**.--To compensate the program consortium for carrying out its activities under this section, the Secretary shall provide to the program consortium funds sufficient to administer the program. This compensation may include a management fee consistent with Department of Energy contracting practices and procedures.

(2) **ADVANCE**.--The Secretary shall advance funds to the program consortium upon selection of the consortium, which shall be deducted from amounts to be provided under paragraph (1).

(h) *Audit.*--The Secretary shall retain an independent auditor, which shall include a review by the General Accountability Office, to determine the extent to which funds provided to the program consortium, and funds provided under awards made under subsection (f), have been expended in a manner consistent with the purposes and requirements of this subtitle. The auditor shall transmit a report (including any review by the General Accountability Office) annually to the Secretary, who shall transmit the report to Congress, along with a plan to remedy any deficiencies cited in the report.

(i) *Activities by the United States Geological Survey.*--The Secretary of the Interior, through the United States Geological Survey, shall, where appropriate, carry out programs of long-term research to complement the programs under this section.

(j) *Program Review and Oversight.*--The National Energy Technology Laboratory, on behalf of the Secretary, shall (1) issue a competitive solicitation for the program consortium, (2) evaluate, select, and award a contract or other agreement to a qualified program consortium, and (3) have primary review and oversight responsibility for the program consortium, including review and approval of research awards proposed to be made by the program consortium, to ensure that its

activities are consistent with the purposes and requirements described in this subtitle. Up to 5 percent of program funds allocated under paragraphs (1) through (3) of section 999H(d) may be used for this purpose, including program direction and the establishment of a site office if determined to be necessary to carry out the purposes of this subsection.

### SEC. 999C. ADDITIONAL REQUIREMENTS FOR AWARDS.

(a) *Demonstration Projects.--*An application for an award under this subtitle for a demonstration project shall describe with specificity the intended commercial use of the technology to be demonstrated.

(b) *Flexibility in Locating Demonstration Projects.*--Subject to the limitation in section 999A(c), a demonstration project under this subtitle relating to an ultra-deepwater technology or an ultra-deepwater architecture may be conducted in deepwater depths.

(c) *Intellectual Property Agreements.--*If an award under this subtitle is made to a consortium (other than the program consortium), the consortium shall provide to the Secretary a signed contract agreed to by all members of the consortium describing the rights of each member to intellectual property used or developed under the award.

(d) *Technology Transfer.*--2.5 percent of the amount of each award made under this subtitle shall be designated for technology transfer and outreach activities under this subtitle.

(e) *Cost Sharing Reduction for Independent Producers.--*In applying the cost sharing requirements under section 988 to an award under this subtitle the Secretary may reduce or eliminate the non-Federal requirement if the Secretary determines that the reduction is necessary and appropriate considering the technological risks involved in the project.

(f) *Information Sharing*.--All results of the research administered by the program consortium shall be made available to the public consistent with Department policy and practice on information sharing and intellectual property agreements.

### SEC. 999D. ADVISORY COMMITTEES.

(a) Ultra-Deepwater Advisory Committee .--

(1) ESTABLISHMENT.--Not later than 270 days after the date of enactment of this Act, the Secretary shall establish an advisory committee to be known as the Ultra-Deepwater Advisory Committee.

(2) **MEMBERSHIP**.--The Advisory Committee under this subsection shall be composed of members appointed by the Secretary, including--

(A) individuals with extensive research experience or operational knowledge of offshore natural gas and other petroleum exploration and production;

(B) individuals broadly representative of the affected interests in ultra-deepwater natural gas and other petroleum production, including interests in environmental protection and safe operations;

(C) no individuals who are Federal employees; and

(D) no individuals who are board members, officers, or employees of the program consortium.

(3) DUTIES .-- The Advisory Committee under this subsection shall-

(A) advise the Secretary on the development and implementation of programs under this subtitle related to ultradeepwater natural gas and other petroleum resources; and

(B) carry out section 999B(e)(2)(B).

(4) **COMPENSATION**.--A member of the Advisory Committee under this subsection shall serve without compensation but shall receive travel expenses in accordance with applicable provisions under subchapter I of chapter 57 of title 5, United States Code.

(b) Unconventional Resources Technology Advisory Committee .--

(1) **ESTABLISHMENT**.--Not later than 270 days after the date of enactment of this Act, the Secretary shall establish an advisory committee to be known as the Unconventional Resources Technology Advisory Committee.

(2) **MEMBERSHIP**.--The Secretary shall endeavor to have a balanced representation of members on the Advisory Committee to reflect the breadth of geographic areas of potential gas supply. The Advisory Committee under this subsection shall be composed of members appointed by the Secretary, including--

(A) a majority of members who are employees or representatives of independent producers of natural gas and other petroleum, including small producers;

(B) individuals with extensive research experience or operational knowledge of unconventional natural gas and other petroleum resource exploration and production;

(C) individuals broadly representative of the affected interests in unconventional natural gas and other petroleum resource exploration and production, including interests in environmental protection and safe operations;

(D) individuals with expertise in the various geographic areas of potential supply of unconventional onshore natural gas and other petroleum in the United States;

(E) no individuals who are Federal employees; and

(F) no individuals who are board members, officers, or employees of the program consortium.

(3) DUTIES.--The Advisory Committee under this subsection shall--

(A) advise the Secretary on the development and implementation of activities under this subtitle related to unconventional natural gas and other petroleum resources; and

(B) carry out section 999B(e)(2)(B).

(4) **COMPENSATION**.--A member of the Advisory Committee under this subsection shall serve without compensation but shall receive travel expenses in accordance with applicable provisions under subchapter I of chapter 57 of title 5, United States Code.

(c) *Prohibition.*--No advisory committee established under this section shall make recommendations on funding awards to particular consortia or other entities, or for specific projects.

### SEC. 999E. LIMITS ON PARTICIPATION.

An entity shall be eligible to receive an award under this subtitle only if the Secretary finds--

(1) that the entity's participation in the program under this subtitle would be in the economic interest of the United States; and

(2) that either--

(A) the entity is a United States-owned entity organized under the laws of the United States; or

(B) the entity is organized under the laws of the United States and has a parent entity organized under the laws of a country that affords--

(i) to United States-owned entities opportunities, comparable to those afforded to any other entity, to participate in any cooperative research venture similar to those authorized under this subtitle;

(ii) to United States-owned entities local investment opportunities comparable to those afforded to any other entity; and

(iii) adequate and effective protection for the intellectual property rights of United States-owned entities.

### SEC. 999F. SUNSET.

The authority provided by this subtitle shall terminate on September 30, 2014.

### SEC. 999G. DEFINITIONS.

In this subtitle:

(1) **DEEPWATER**.--The term "deepwater" means a water depth that is greater than 200 but less than 1,500 meters.

### (2) INDEPENDENT PRODUCER OF OIL OR GAS.--

(A) **IN GENERAL**.--The term "independent producer of oil or gas" means any person that produces oil or gas other than a person to whom subsection (c) of section 613A of the Internal Revenue Code of 1986 does not apply by reason of paragraph (2) (relating to certain retailers) or paragraph (4) (relating to certain refiners) of section 613A(d) of such Code.

(B) **RULES FOR APPLYING PARAGRAPHS (2) AND (4) OF SECTION 613A**(d).--For purposes of subparagraph (A), paragraphs (2) and (4) of section 613A(d) of the Internal Revenue Code of 1986 shall be applied by substituting `"calendar year" for "taxable year" each place it appears in such paragraphs.

(3) **PROGRAM ADMINISTRATION FUNDS**.--The term "program administration funds" means funds used by the program consortium to administer the program under this subtitle, but not to exceed 10 percent of the total funds allocated under paragraphs (1) through (3) of section 999H(d).

(4) **PROGRAM CONSORTIUM**.--The term "program consortium" means the consortium selected under section 999B(d).

(5) **PROGRAM RESEARCH FUNDS**.--The term "program research funds" means funds awarded to research performers by the program consortium consistent with the annual plan.

(6) **REMOTE OR INCONSEQUENTIAL**.--The term "remote or inconsequential" has the meaning given that term in regulations issued by the Office of Government Ethics under section 208(b)(2) of title 18, United States Code.

(7) **SMALL PRODUCER**.--The term "small producer" means an entity organized under the laws of the United States with production levels of less than 1,000 barrels per day of oil equivalent.

(8) **ULTRA-DEEPWATER**.--The term "ultra-deepwater" means a water depth that is equal to or greater than 1,500 meters.

(9) **ULTRA-DEEPWATER ARCHITECTURE**.--The term "ultra-deepwater architecture" means the integration of technologies for the exploration for, or production of, natural gas or other petroleum resources located at ultra-deepwater depths.

(10) **ULTRA-DEEPWATER TECHNOLOGY**.--The term "ultra-deepwater technology" means a discrete technology that is specially suited to address 1 or more challenges associated with the exploration for, or production of, natural gas or other petroleum resources located at ultra-deepwater depths.

(11) **UNCONVENTIONAL NATURAL GAS AND OTHER PETROLEUM RESOURCE**.--The term "unconventional natural gas and other petroleum resource" means natural gas and other petroleum resource located onshore in an economically inaccessible geological formation, including resources of small producers.

### SEC. 999H. FUNDING.

(a) *Oil and Gas Lease Income.*--For each of fiscal years 2007 through 2017, from any Federal royalties, rents, and bonuses derived from Federal onshore and offshore oil and gas leases issued under the Outer Continental Shelf Lands Act (43 U.S.C. 1331 et seq.) and the Mineral Leasing Act (30 U.S.C. 181 et seq.) which are deposited in the Treasury, and after distribution of any such funds as described in subsection (c), \$50,000,000 shall be deposited into the Ultra-Deepwater and Unconventional Natural Gas and Other Petroleum Research Fund (in this section referred to as the ``Fund"). For purposes of this section, the term ``royalties'' excludes proceeds from the sale of

royalty production taken in kind and royalty production that is transferred under section 27(a)(3) of the Outer Continental Shelf Lands Act (43 U.S.C. 1353(a)(3)).

(b) *Obligational Authority*.--Monies in the Fund shall be available to the Secretary for obligation under this part without fiscal year limitation, to remain available until expended.

(c) Prior Distributions.--The distributions described in subsection (a) are those required by law--

(1) to States and to the Reclamation Fund under the Mineral Leasing Act (30 U.S.C. 191(a)); and

(2) to other funds receiving monies from Federal oil and gas leasing programs, including--

(A) any recipients pursuant to section 8(g) of the Outer Continental Shelf Lands Act (43 U.S.C. 1337(g));

(B) the Land and Water Conservation Fund, pursuant to section 2(c) of the Land and Water Conservation Fund Act of 1965 (16 U.S.C. 4601-5(c));

(C) the Historic Preservation Fund, pursuant to section 108 of the National Historic Preservation Act (16 U.S.C. 470h); and

(D) the coastal impact assistance program established under section 31 of the Outer Continental Shelf Lands Act (as amended by section 384).

(d) *Allocation*.--Amounts obligated from the Fund under subsection (a)(1) in each fiscal year shall be allocated as follows:

(1) 35 percent shall be for activities under section 999A(b)(1).

(2) 32.5 percent shall be for activities under section 999A(b)(2).

(3) 7.5 percent shall be for activities under section 999A(b)(3).

(4) 25 percent shall be for complementary research under section 999A(b)(4) and other activities under section 999A(b) to include program direction funds, overall program oversight, contract management, and the establishment and operation of a technical committee to ensure that inhouse research activities funded under section 999A(b)(4) are technically complementary to, and not duplicative of, research conducted under paragraphs (1), (2), and (3) of section 999A(b).

(e) *Authorization of Appropriations*.--In addition to other amounts that are made available to carry out this section, there is authorized to be appropriated to carry out this section \$100,000,000 for each of fiscal years 2007 through 2016.

(f) *Fund*.--There is hereby established in the Treasury of the United States a separate fund to be known as the ``Ultra-Deepwater and Unconventional Natural Gas and Other Petroleum Research Fund".

# **Appendix B: RPSEA Membership and Committee Lists**

**RPSEA** Members (as shown on website)

ACERGY US(PENDING) ACUTE TECHNOLOGY SERVICES (PENDING) ADVANCED RESOURCES INTERNATIONAL AEROVIRONMENT ALTIRA GROUP (THE) AMERICAN GAS ASSOCIATION ANADARKO PETROLEUM CORPORATION APACHE CORPORATION APEX SPECTRAL TECHNOLOGY BAKER HUGHES (PENDING) BILL BARRETT CORPORATION **BP AMERICA BREITBURN ENERGY BROWNSTEIN HYATT FARBER SCHRECK** CAMERON/CURTISS-WRIGHT EMD CHESAPEAKE ENERGY CHEVRON CORPORATION CITY OF SUGAR LAND COLORADO ENERGY RESEARCH INSTITUTE/COLORADO SCHOOL OF MINES CONOCOPHILLIPS CONSERVATION COMMITTEE OF CALIFORNIA OIL & GAS PRODUCERS CRANE CORPORATION CSI TECHNOLOGIES DET NORSKE VERITAS (USA) DEVON ENERGY CORPORATION DYNAMIC TUBULARS ENERCREST ENERGY CORPORATION OF AMERICA ENERGY VALLEY ERGON EXPLORATION (THE) FLEISCHAKER COMPANIES FLORIDA INTERNATIONAL UNIVERSITY GAS TECHNOLOGY INSTITUTE **GE/VETCO** GEOTRACE TECHNOLOGIES GREATER FORT BEND ECONOMIC DEVELOPMENT COUNCIL **GROUNDWATER SERVICES** HALLIBURTON ENERGY SERVICES HOUSTON ADVANCED RESEARCH CENTER HOUSTON OFFSHORE ENGINEERING

HOUSTON TECHNOLOGY CENTER IDAHO NATIONAL LABORATORY INDEPENDENT PETROLEUM ASSOCIATION OF AMERICA INTEGRATED OCEAN DRILLING PROGRAM INTERSTATE OIL AND GAS COMPACT COMMISSION JACKSON STATE UNIVERSITY K. STEWART ENERGY GROUP KNOWLEDGE RESERVOIR (PENDING) LAWRENCE BERKELEY NATIONAL LABORATORY LAWRENCE LIVERMORE NATIONAL LABORATORY LOS ALAMOS NATIONAL LABORATORY LOUISIANA STATE UNIVERSITY MARATHON OIL COMPANY MASSACHUSETTS INSTITUTE OF TECHNOLOGY LABORATORY FOR **ENERGY & THE ENVIRONMENT** MISSISSIPPI STATE UNIVERSITY NATURAL CARBON NEW ENGLAND RESEARCH NEW MEXICO INSTITUTE OF MINING AND TECHNOLOGY NEW MEXICO OIL & GAS ASSOCIATION NICO RESOURCES NOBLE CORPORATION NOVATEK (*PENDING*) OILFIELD TECHNOLOGY NEEDS ASSESSMENT OKLAHOMA INDEPENDENT PETROLEUM ASSOCIATION **OXANE MATERIALS** (THE) PENNSYLVANIA STATE UNIVERSITY PETRIS TECHNOLOGY PETROLEUM TECHNOLOGY TRANSFER COUNCIL **PROVIDENCE TECHNOLOGIES** OUANELLE RICE UNIVERSITY ROBERT L. BAYLESS, PRODUCER ROCK SOLID IMAGES **RTI ENERGY SYSTEMS** SANDIA NATIONAL LABORATORIES SCHLUMBERGER SHELL EXPLORATION & PRODUCTION SIMMONS & COMPANY INTERNATIONAL SOUTHWEST RESEARCH INSTITUTE STANFORD UNIVERSITY STATOIL GULF OF MEXICO STRATA PRODUCTION COMPANY STESS ENGINEERING TECHNIP TECHNOLOGY INTERNATIONAL

TEXAS ENERGY CENTER TEXAS ENGINEERING EXPERIMENT STATION, TEXAS A&M UNIVERSITY **SYSTEM** TEXAS INDEPENDENT PRODUCERS & ROYALTY OWNERS ASSOCIATION TOTAL E&P USA UNIVERSITY OF ALABAMA UNIVERSITY OF ALASKA FAIRBANKS UNIVERSITY OF HOUSTON UNIVERSITY OF KANSAS UNIVERSITY OF MICHIGAN UNIVERSITY OF OKLAHOMA UNIVERSITY OF SOUTH CAROLINA UNIVERSITY OF SOUTHERN CALIFORNIA (THE) UNIVERSITY OF TEXAS AT AUSTIN UNIVERSITY OF TULSA UNIVERSITY OF UTAH **UTE ENERGY** UTE INDIAN TRIBE WEATHERFORD WELLDOG WEST VIRGINIA UNIVERSITY WILLIAMS PRODUCTION WOODS HOLE OCEANOGRAPHIC INSTITUTE

NI SEA DOALU OL DILECIOLS						
Affiliation						
Strata Production Company						
University of Texas at Austin						
Independent Petroleum Association of America						
Schlumberger						
Halliburton Energy Services						
Interstate Oil and Gas Compact Commission						
Houston Advanced Research Center						
Chevron Corporation						
Texas A&M University						
Louisiana State University						
Gas Technology Institute						
New Mexico Institute of Mining and Technology						
Altira Group						
Massachusetts Institute of Technology						
Ute Indian Tribe						
BP America						
NiCo Resources LLC						
Mississippi State University						
Marathon Oil Company						
The American Gas Association						
Devon Energy Corporation						
West Virginia University						
University of Houston						
Noble Drilling Corporation						
RPSEA						

### **RPSEA Board of Directors**

Strategic Advisory Committee Member	Affiliation
John Allen	GE/Vetco
Ralph Cavanagh	Natural Resources Defense Council
Peter Dea	Independent
Steven Holditch	Texas A&M University
Melanie Kenderdine	Gas Technology Institute
Vello Kuuskraa	Advance Resources International
Daniel Lopez	New Mexico Institute of Mining & Technology
Dirk McDermott	Altira Group
Michael Ming	RPSEA
Ernest Moniz	Massachusetts Institute of Technology
Mark Murphy	Strata Production
Donald Paul	Chevron
William Schneider	Newfield Exploration

### **RPSEA Strategic Advisory Committee (SAC)**

### **RPSEA Ultra-Deepwater PAC**

Name	Organization
Hugh Banon	BP
Gail Baxter	Marathon
Christopher Haver	Chevron
Jenifer Tule-Gaulden	Anadarko
Gudmund Per Olsen	Hydro
Bal Dhami	Total
Arnt Olufsen	Statoil
Luiz Souza	Petrobras
Maurizio Zecchin	ENI
Rick Mitchell	Devon
Jane Zhang	Shell
Tom Williams	Noble Corporation (ex-officio)
Gary Covatch	NETL (ex-officio)
Roy Long	NETL (ex-officio)

Name	Company							
Darrell Pierce	DCP Midstream, LLC							
Steve McKetta	El Paso Corporation							
Mark Malinowski	Rosewood Resources, Inc.							
David Martinueau	Pitts Energy							
TBD	Anadarko Petroleum Corporation							
Bill Van Wie	Devon Energy Corporation							
John Lewis	Noble Energy							
Mark Glover	BP America							
Julio Friedman	Lawrence Livermore National Lab							
Mark Murphy	Strata Production Company							
Kurt Reinecke	Bill Barrett Corp.							
Bob Boswell	Laramie Energy							
Dr. John Lee	Texas A&M University							
Bob Stayton	Weatherford International Ltd.							
Dr. Valerie Jochen	Schlumberger Limited							
Dr. Dag Nummedal	Colorado School of Mines (CERI)							
Dr. Nafi Toksoz	Massachusetts Institute of Technology							
Roy Long	DOE (NETL), Ex-Officio							
Virginia Weyland	DOE (NETL) Ex-Officio							

### **RPSEA Unconventional Onshore PAC**

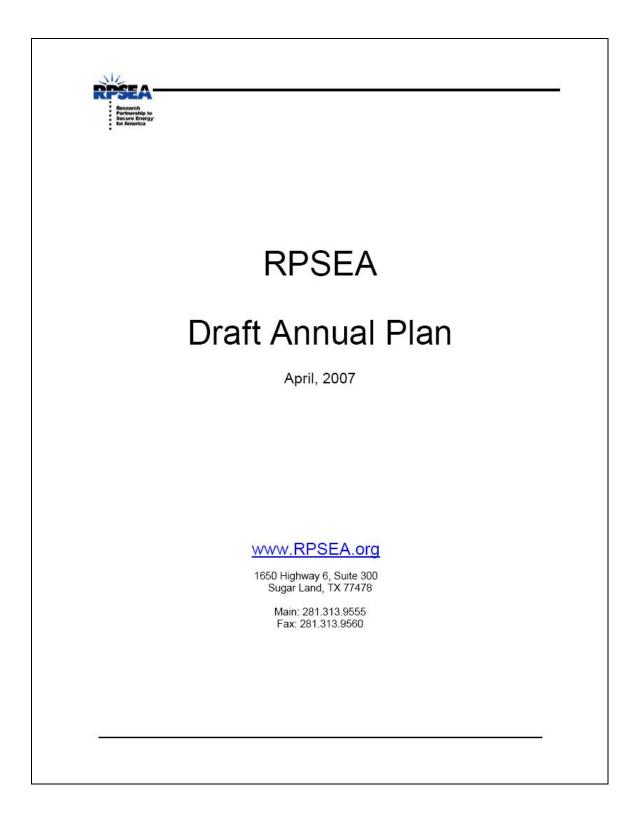
Small Producer Research Advisory Group					
Name	Organization				
Mark Murphy, Chair	Strata Production, Roswell, NM				
Brook Phifer, Vice Chair	Nico Resources, Denver, CO				
Bob Kiker	PTTC Permian Basin, Midland, TX				
Chuck Boyer	Schlumberger, Pittsburgh, PA				
Douglas Patchen	WVU, Morgantown, WV				
Iraj Irshaghi	USC, Los Angeles, CA				
Ben Hare	Panhandle Royalty, Oklahoma City, OK				
TBD	Small Producer, Gulf coast, LA or AL				
Roy Long	DOE (NETL), Ex-Officio				
Chandra Nautiyal	DOE (NETL), Ex-Officio				

Name	Organization
	org
Dr. Rich Haut Chairman	Houston Advanced Research Council
Dr. Steve Bryant	University of Texas
Dr. David Burnett	Texas A&M University
Bob Gordan	Stress Engineering
Russ Johns	University of Texas
Pam Matson	Stanford University
Chuck Newell	Groundwater Services
Scott Reeves	Advanced Resources, Inc.
Øyvind Strøm	Statoil (Houston)
Mason Tomson	Rice University
Scott Anderson	Environmental Defense
Sharon Buccino	NRDC
Assheton Carter	Conservation International
Joe Kiesecker	The Nature Conservancy
Roy Long	NETL

### **Environmental Advisory Group**

# Appendix C: RPSEA Draft Annual Plan

The following 112 pages encompass the original RPSEA Draft Annual Plan submission.



# TABLE OF CONTENTS

SECTION 1, Annual Plan Overview	1
SECTION 2, Ultra-Deepwater Program Element	11
SECTION 3, Unconventional Natural Gas & Other Petroleum Resources Program Element	36
SECTION 4, Small Producer Program Element	64
SECTION 5, Program Impacts	77
APPENDICIES	
Appendix A, RPSEA Board of Directors and Advisory Committees	83
Appendix B, RPSEA Solicitation Process	87
Appendix C, Unconventional Resource Opportunities	90
Appendix D, Unconventional Resources Technical Input	95
Appendix E, RPSEA Membership	108
References	109
Acronyms	110

i

RPSEA Draft Annual Plan

# Section 1

# ANNUAL PLAN OVERVIEW

#### **RPSEA Mission, Goals and Objectives**

The primary mission of the Research Partnership to Secure Energy for America ("RPSEA") is mandated in Section 999 of the Energy Policy Act 2005 ("EPACT").

# **RPSEA Mission**

#### RPSEA's mission is to manage ...

"....a program of "research, development, demonstration, and commercial application of technologies for ultradeepwater and unconventional natural gas and other petroleum resource exploration and production, including addressing the technology challenges for small producers, safe operations, and environmental mitigation (including reduction of greenhouse gas emissions and sequestration of carbon".

All RPSEA activities contemplated in this draft Annual Plan (Plan) are focused on achieving this mission. This inaugural Plan is RPSEA's first step towards meeting the more specific goal in EPACT of "[maximizing] the value of natural gas and other petroleum resources of the United States, by increasing the supply of such resources, through reducing the cost and increasing the efficiency of exploration for and production of such resources, while improving safety and minimizing environmental impacts."

RPSEA is directed by statute to conduct a program of research, development, demonstration and commercialization ("Program") in two of the nation's most promising – but technically challenged – natural gas and petroleum resource areas:

- Ultra-deepwater ("UDW") integrated system technologies and architectures for water depths in excess of 1,500 meters or drilled depths greater than 15,000' in the Outer Continental Shelf
- Unconventional natural gas and other petroleum resource exploration and production technology, with unconventional being defined as "economically inaccessible." This resource based prioritized research program focuses on converting technically recoverable tight gas sands, coalbed methane and gas shales resources to economic gas production.

1

RPSEA Draft Annual Plan

Further, RPSEA is required to specifically address the unique technology challenges of small producers through a consortia approach. This research component is focused on advancing technologies for mature oil and gas fields. Small producers are defined as those with production of less than 1,000 BOEPD.

Proactively embedded in the Plan and cross-cutting all elements of the program is a focus on the environment, including projects that minimize or mitigate environmental impact or risk, mitigate water usage, reduce the "footprint", and lower emissions. In addition, technically-driven projects will be measured for environmental impacts – both positive and negative -- to ensure that these impacts are fully understood.

RPSEA's Strategic Advisory Committee recommends that plans for mitigating environmental impacts be included as an evaluation criterion for all research proposals.

**Research Program Development Principles** 

It is the obligation of RPSEA and the goal of this Plan to appropriately balance the critical research needs of the program with the capabilities of the research community and, in so doing, meet its responsibility to the American public -developing technologies to enhance domestic energy supplies in environmentally responsible ways.

In the United States energy demand is growing at the same time the domestic natural gas and oil industry is transitioning from *"harder to find and easier to produce conventional reservoirs,"* to *"easier to find and harder to produce unconventional reservoirs."* The result has been increased imports, higher prices and declines in conventional domestic natural gas and oil production. The United States however is not resource poor but rather resource long and *technology* short. This technology dearth, in turn, places substantial new demand on the nation's research infrastructure to meet the challenge of developing the portion of the resources base addressed in this Plan for the Ultra-Deepwater and Unconventional Onshore resources. As described in subsequent sections, the targeted resources approach 10 billion barrels of oil and 300 trillion cubic feet of natural gas.

As recommended in the National Petroleum Council's (NPC) 1999 Natural Gas Supply Study,

"the government should continue investing in research and development through collaborations with industry, state organizations, national laboratories, and universities." The research collaboration envisioned in this program is critical; integrating these diverse but capable sectors in the

RPSEA's mission cannot be achieved without a vibrant and diverse scientific and technical workforce.

April, 2007

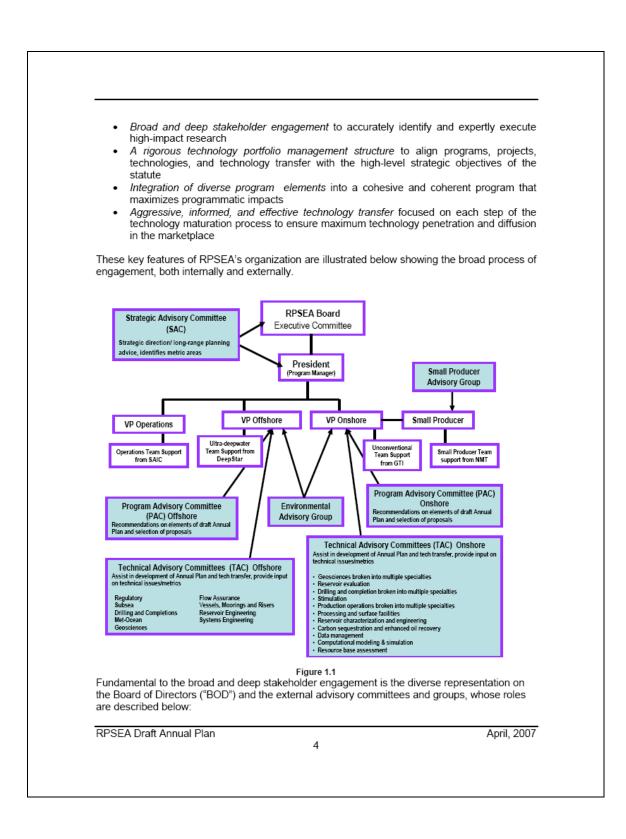
energy research value chain represents one of the largest challenges for the program as well as one of its greatest potential rewards.

It is important that a fundamental point be understood prior to discussing other guiding principles for RPSEA's portfolio development: the program mission *cannot* be achieved without

RPSEA Draft Annual Plan

2

structu robust helping	nt and diverse technical workforce of scientists and engineers. This necessarily entails a organizational commitment to the academic and research community and a program re that specifically enables their unique problem-solving and innovation capabilities. This research and development emphasis also supports the nation's intellectual capital to maintain America's global technological leadership position, as the universities are ning ground and consequently the source for this skilled workforce.
succes Along applica instand	so critical to acknowledge the importance of collaborative partnership with industry to the so of the mission academic research while absolutely necessary, is clearly not sufficient with other research institutions, industry as the ultimate end user investing in the tion of the technologies developed in this program, must play a key and in many ces, the lead role in technology development, particularly as projects move to the pment and demonstration phase.
scales provide	A's research portfolio will include projects that focus on near-, mid- and longer-term time. It will seek to mitigate research investment risks by building upon early successes, and e stringent mechanisms for additional development or stage gate termination. RPSEA's o of projects will specifically seek to:
•	Create leverage wherever possible on funding, personnel, equipment, operations, and other resources
•	Create synergies through integration or investments in cross-cutting and enabling technologies, enabling the whole to be greater than the sum of its parts Allow for individual project failure, which is a necessary and desirable attribute if properly managed
•	Avoid the funding of many small and/or one time projects which generally minimize the potential for high impact results
•	Conversely, focus on a relatively fewer number of larger and/or higher potential projects which create legacy opportunities with appropriate provisions for follow on funding and resources
•	Provide for coordination with the complementary program administered by NETL to maximize the federal investment in this research program
techno energy as solu and ap must p	the program must balance incremental technology developments with breakthrough logies – the "grand challenges" – that will have fundamental and lasting impact for consumers. This necessarily entails multiple perspectives to identify problems as well utions. This Plan must encourage and make provisions for "out of the box" approaches plications to enable powerful entrepreneurial enterprise and innovation. Further, RPSEA provide safeguards against "development by committee" and promote a commitment to ercialization, not just technology transfer.
enhan	ing research that is commercially viable, that enables faster-than-average adoption – wil ce the industry's role as both a "high tech" developer as well as consumer and will help the best minds to the energy industry.
RPSE	A's Management Approach
provide	A's approach to the management of this new and important program is intended to e substantial benefits to American consumers by meeting significant public policy ves. Key features of this approach include:
	A Draft Annual Plan April, 2007 3



#### **Board of Directors**

RPSEA has a diverse BOD who's members are each renowned for their expertise and give RPSEA extraordinary guidance. The current membership of the BOD is presented in Appendix A. In addition to operational oversight, the BOD provides significant input and direction in the preparation of this Plan, and a two thirds super majority vote is required for Plan approval.

#### Strategic Advisory Committee

RPSEĀ established the Strategic Advisory Committee (SAC) to provide strategic direction, advice on the shape of the research portfolio, long range planning recommendations, and metrics determination to the BOD and to the President. Similar to the BOD the SAC is comprised of a group of industry leaders in the energy field, including both RPSEA members and non RPSEA members, who are also listed in Appendix A. The SAC provided guidance regarding the process used to develop the Plan, the shape of the portfolio, and the metrics to be used to track progress toward program goals.

#### Environmental Advisory Group

Environmental stewardship is at the core of all RPSEA activities. The Environmental Advisory Group (EAG) is designed to provide all program elements with advice regarding environmental issues. The committee will be comprised of a diverse group of experts and policy leaders in this area.

#### Program Advisory (PACs) and Technical Advisory (TACs) Committees

The roles of the PACs and the TACs are described in the respective sections of this Plan as their process is specific to their program element. Generally the PACs provide recommendations on elements of the Plan but primarily review proposals and make project selections. The TACs provide subject specific technical advice on the development of the Plan and on proposal reviews at the direction of the PACs.

#### Annual Plan Organization

This inaugural Plan serves as both a ten year strategic plan and an initial annual plan for years one and two of the program, defining the relationship of early research both in short term results and as the foundation for longer term research and projects. In each program section the long term resource analysis is provided followed by the research approach which is then narrowed down into the current year annual research plan.

Conceptually, the Plan is organized as follows:

- Identification of resource targets;
- The proposed research program themes to address these targets, to include one to two, two to five, and five to ten year time scales and associated research plans
- Identification of the key inputs and processes used to determine these targets and program elements
- Risks/barriers and proposed measures to minimize or eliminate these risks

Sections 2, 3 and 4 of the Plan describe the Ultra-Deepwater, Unconventional Onshore and Small Producer Program Element Goals and Objectives, as well as the specific technology development plans for the 2007-2008 fiscal years. Section 5 describes the approach to

RPSEA Draft Annual Plan

5

determining the impact of the program on energy supplies in the United States. Finally, relevant supporting material is included in the appendices.

In order to insure maximum program effectiveness commensurate with the public resources committed to conduct the program, RPSEA has narrowed the scope to eight major theme areas:

- · Four Ultra-Deepwater field types;
- Three Unconventional Onshore resource types, and;
- One Small Producer technology challenge.

The UDW program utilized four general UDW Gulf of Mexico discovery field types as case studies based on actual exploration results. These field types broadly represent the actual challenges that operators face as they seek to make new discoveries, commercialize smaller finds, and move from discovery to production, hence the emphasis on integrated system technologies and architectures as prescribed by EPACT. The sub themes under these four major themes are broad and all inclusive as the technology needs in progressively deeper water require all technology needs to be addressed to help ensure that a "weak link" does not negate subsequent efforts.

The Unconventional Onshore program focused on three priority resource types: gas shales, coal bed methane, and tight gas sands. While other unconventional resource possibilities exist for research, prioritization provides the opportunity for meaningful results versus a diluted non-focused program with little chance of meaningful results in any specific area. This program is appropriately resource focused as defined by EPACT, and in contrast to UDW's all-inclusive technology and architecture portfolio.

The Small Producer program concentrates on the one ubiquitous, widely held, and very high potential asset, namely that of maturing fields. This singular technology focus will enable RPSEA to address the needs of small producers within the funding constraints established in EPACT through a program entitled "Advancing Technology for Mature Fields," as small producers with little or no research and technology development capability are now the primary asset owner of many maturing fields that they either have developed or acquired from larger entities who historically did have such research and technology capabilities.

Each program is uniquely different and the process utilized to address these unique needs is described in the following section, and also depicted in Figure 1.4.

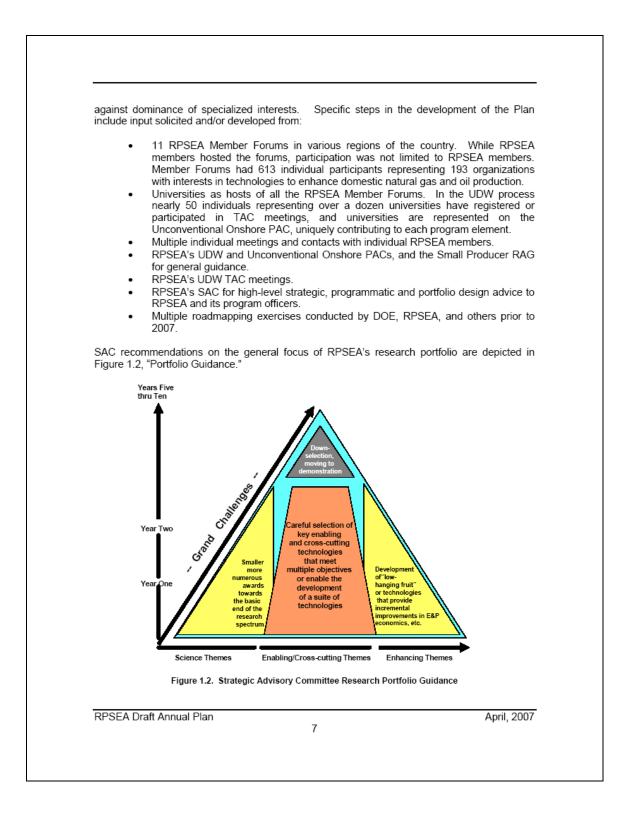
#### Annual Plan Development Process

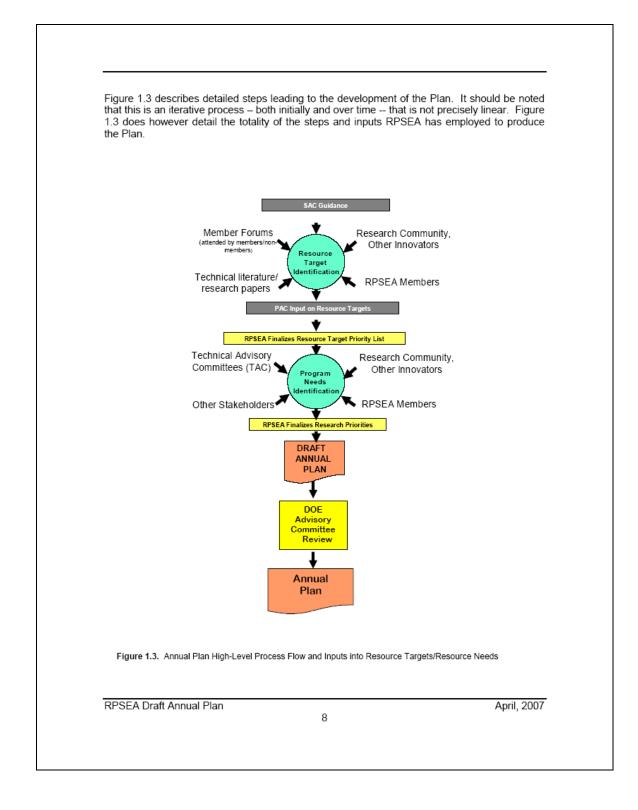
In development of this Plan, RPSEA has received input from its 100 plus member organizations as well as from a broad spectrum of additional experts in industry, academia, research organizations, non-governmental organizations, the financial community, consumer organizations, and others which reflect the broad skills, expertise, capability, network, and geographic diversity of the RPSEA membership.

The Plan has been written by RPSEA in consultation with its BOD. In addition input has been provided by the National Energy Technology Laboratory ("NETL") throughout the process. The Plan has been approved by a two thirds super majority vote of the BOD as required by RPSEA's bylaws; this is designed to ensure broad support from the stakeholder community and to protect

6

RPSEA Draft Annual Plan





While RPSEA has established a generic process to identify resource targets, opportunities, barriers, research themes and thrusts and the research plan, there are process differences among the program elements. Figure 1.4 details these variations in industry structure and the ramifications for RPSEA management in the development of the Plan.

	Industry Structure	Research Management Implications
Ultra-Deepwater Program	Relatively small number of industry players     Significant capital requirements Consistent regulatory environment Some internal research capability Ready adoption of new technology Very high cost high risk working environment	<ul> <li>Focus on infrastructure/ harsh environmental conditions</li> <li>Setting priorities with industry input critical to success</li> <li>Potential to provide significant cash matching funds</li> <li>Demonstration is very expensive. High value on risk avoidance forces limited number of focus areas</li> <li>Formal collaborative research model exists</li> </ul>
Unconventional Onshore Program Element	Large number of players, some very small     Limited access to capital     Multiple regulatory jurisdictions     Limited internal research capability     Ability to adopt new technology varies     Technology issues vary considerably with geographic/ geologic area.	<ul> <li>Focus on production/geology/environmental issues</li> <li>Need to identify and pursue specific resource targets</li> <li>Little potential for cash matching funds but history of in-kind contributions</li> <li>Formal tech transfer mechanisms exist</li> <li>Historical but not current formal collaborative research model</li> <li>Research programs need to be designed with geographic area and technology user in mind.</li> </ul>
Small Producer Program Element	Number of small producers is 10,000 and growing     Limited access to capital     Multiple regulatory jurisdictions     No internal research capability     Most do not have capability to internalize new technology.     Small producers are threatened by technical, environmental, and market challenges	<ul> <li>Focus on geology, environmental, regulatory compliance, cost reduction</li> <li>Must work with small producers to identify issues that impact small producers across and within regions</li> <li>Little potential for cash matching funds but history of in-kind contributions</li> <li>Formal tech transfer mechanisms exist</li> <li>Some successful examples of collaborative research exist</li> <li>Small producers may lack the staff to internalize complicated technology, so tech transfer must involve appropriate service providers.</li> </ul>

Figure 1.4. Variations by Program Element

### General Consortium Organization

RPSEA is a 501(c)3 non-profit corporation structured as a consortium and selected by the DOE to manage the program under Section 999. Information on RPSEA and its members can be found at <u>www.rpsea.org</u>, and membership is depicted in Appendix E.

RPSEA Draft Annual Plan

9

with industry, academia, and government to a producing & exploration corporations, servic	n Council, RPSEA uses a collaborative approach advance technology. RPSEA membership includes e companies, research organizations, universities nmental organizations, and consumer and civio
technology value chain. This aggregatio collaborative technology development netwo	tical elements of the natural gas and oil supply on of knowledge and capability creates a new ork that has never before existed in this industry ng the wheel" by utilizing and leveraging the robus ents.
	management team, its technical expertise, and a y and directly focus on meeting the critical energy of new technologies.
research projects that are highly relevant to with four leading organizations, DeepStar,	um for almost 5 years, managing a portfolio of this program. Additionally, RPSEA has contracted , GTI, SAIC, and New Mexico Tech University each have extensive expertise and experience
RPSEA will utilize this experience and skill current program.	set in its approach to planning and managing the
The skill set includes:	
<ul><li>employs an objective selection pro review to avoid conflicts of interest.</li><li>A track record of industry and academ</li></ul>	nt process that promotes fair and open competition cess, and, when necessary, uses external peer
	professionals in the upstream oil and gas business ding technology development and deployment, and ill –
RPSEA will be instrumental in advancing the "high technology" aspects of the natural gas and oil exploration and production industries sufficient to attract the best young minds in the energy technology industry	<ul> <li>Work with industry to enhance technology transfer and deployment, demonstrating technology utilization as technologies are developed</li> <li>Encourage public appreciation of the natural gas and oil industry as both ar innovator and consumer of technology solutions – a high-paying, high impact technology-driven industry that is globa in scope and attractive to the next generation of energy technologists</li> </ul>

# Section 2

# ULTRA-DEEPWATER PROGRAM ELEMENT

#### UDW Mission

The mission of the RPSEA Ultra-Deepwater (UDW) Program is to "maximize the value of natural gas and other petroleum resources of the United States by increasing the supply of such resources, through reducing the cost and increasing the efficiency of exploration for and production of such resources, while improving safety and minimizing environmental impact." This is to be accomplished by facilitating a cooperative, focused effort to identify and develop economically viable (full life cycle), acceptable risk technologies, architectures, and methods to explore, drill and produce hydrocarbons from UDW and formations in the Outer Continental Shelf (OCS) deeper than 15,000 feet. Relevant EPACT definitions include:

- · Deepwater -- a water depth that is greater than 200 but less than 1,500 meters.
- Ultra-deepwater -- a water depth that is equal to or greater than 1,500 meters.
- Ultra-deepwater Architecture -- the integration of technologies for the exploration for, or
  production of, natural gas or other petroleum resources located at UDW depths.
- Ultra-deepwater technology --a discrete technology that is specially suited to address
  one or more challenges associated with the exploration for, or production of, natural gas
  or other petroleum resources located at UDW depths.

#### **Resource Opportunities and Priorities**

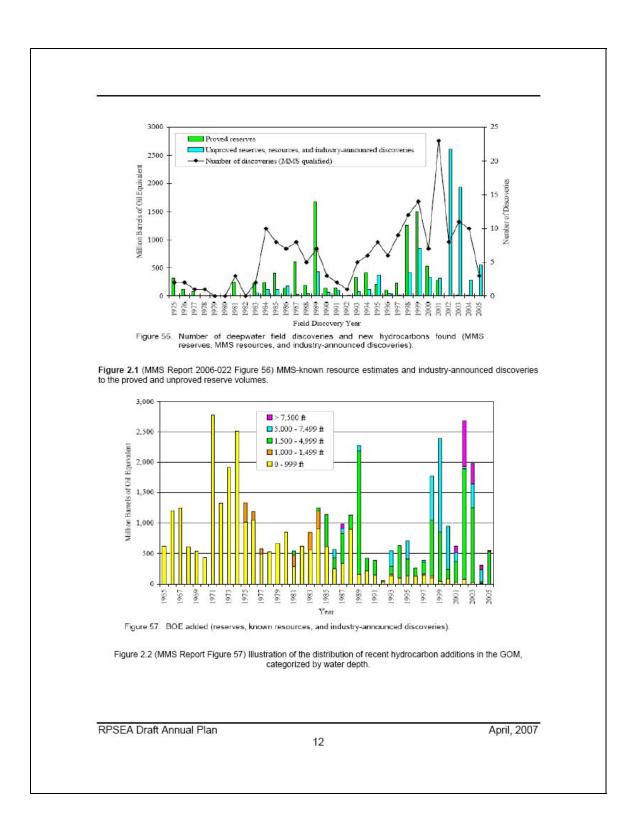
There is significant ultra-deepwater resource *potential* in the United States. The Department of Interior's Minerals Management Service (MMS) indicates that there is more than 50 billion recoverable BOE remained to be discovered in the GOM in both deepwater and UDW regions.<sup>1</sup>

Quantifying the potential impact of these discoveries even at a 'resource base' level is quite daunting. Figure 2.1 depicts MMS-known resource estimates and industry-announced discoveries to the proved and unproved reserve volumes. While the industry-announced discovery volumes contain considerable uncertainty, are based on limited drilling, and include numerous assumptions such as sufficiently high commodity pricing to support development, availability of new enabling technology, and regulatory approval, this figure illustrates the potential size of the resource base to be transformed to proven reserves. Figure 2.2 illustrates the distribution of recent hydrocarbon additions in the GOM, categorized by water depth. The combination of industry-announced deepwater discoveries and MMS estimates that deepwater exploration is adding significantly to the GOM hydrocarbon resource base.

<sup>1</sup> Deepwater Gulf of Mexico 2006:America's Expanding Frontier; OCS report MMS 2006-022

RPSEA Draft Annual Plan

11



In defining the future resource opportunities of the RPSEA UDW Program, it is instructive to review earlier MMS deepwater reports. Figure 2.3 illustrates continued growth in proved reserves and discovered volumes (which include proved and unproved reserves, resources, and industry-announced discoveries), the progression from *discovered* to *proved* reserves, and the growing differential between discovered volumes and proved reserves. For example, in the 2002 MMS report, Thunder Horse was in the discovered-volumes category, and in the 2004 MMS report its volumes were classified as proved reserves (production continues to be delayed from Thunder Horse, demonstrating the technical difficulties of actually producing oil from "proved" reserves). Clearly, the most dramatic potential for increase lies in development of new enabling and enhancing production technologies that will allow industry to move large volumes of resources into the proved reserves category and ultimately into actual production.

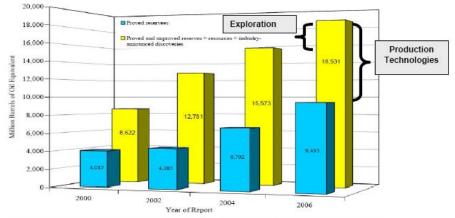


Figure 78. Comparison of 2000, 2002, 2004, and 2006 deepwater GOM reports: successive increases in deepwater BOE.

#### Figure 2.3 (MMS Report Figure 78) Illustration of the dramatic increases in proved reserves and discovered volumes since 2000

## **RPSEA's Ultra-deepwater Program**

Transforming ultra-deepwater discoveries into producing fields requires huge capital investment and new technologies. RPSEA will focus on:

 extending basic scientific understanding of the many UDW challenges as well as developing modeling and predictive tools to help industry better define and ultimately mange the risks associate with field development and physical regimes of the resource base to support efforts in the enabling and enhancing categories

RPSEA Draft Annual Plan

13

- developing new enabling and/or cross-cutting technologies that will allow industry to safely, and in an environmentally friendly manner explore and transform these discoveries into producing properties in ways that are impossible with existing technologies
- enhancing technologies to help lower the overall cost and risks and reduce the field development cycle time by improving existing technologies resulting in higher recoveries, lower thresholds of abandonment, and development of currently uneconomic resources. It is instructive to note that even in today's commodity price environment; many large (100 MMBOE plus) fields are not economic due to the current cost of existing technologies and the high level of risk involved with development
- grand challenges transformational technologies which, if successfully developed, are capable of "leapfrogging" over conventional research and development pathways

#### UDW Goals and Metrics

The primary goal of the RPSEA UDW Program is to increase and produce UDW reserves while protecting the environment, providing the U.S. consumer with secure and affordable petroleum supplies. The RPSEA UDW Program will carry out appropriate activities as delineated in the following sections of this Plan to maximize the value of these resources in order to support America's economic growth, job creation, and its international leadership in energy science and technology by:

- 1. Increasing the supply of such resources,
- 2. Reducing the costs to find, develop and produce such resources,
- 3. Increasing the efficiency of exploration for such resources,
- 4. Increasing production efficiency and ultimate recovery of such resources,
- 5. Improving safety, and
- Improving environmental performance, by reducing any environmental impacts associated with UDW exploration and production.

UDW P	rogram
Goals	Metrics
Through new technology development and dissemination increase the size of the UDW resource base.	The 2000 MMS Assessment indicated that more than 50 billion recoverable BOE remains to be discovered. RPSEA's goal over the course of the Program is to develop the technologies required to help identify and discover 1% or more (1% is the equivalent of one 500 MMBOE or 5 100 MMBOE fields) of this potential. At current commodity prices this goal would be valued in excess of \$30 billion. Achievement of this goal would mean over a 200:1 return on Program investment.
Convert currently identified (discovered) resources into economic recoverable (proven) reserves	The MMS 2006-022 Report identifies a gap of 9 BBOE between proven reserves and the discovered resource base. RPSEA goal is to add 100 MMBOE and more to the technically recoverable resource. At current commodity prices this goal would be valued in excess of \$6 billion, roughly a more than 40:1 return on Program investment (additive to goal #1).

#### Table 2.1. Goals and Metrics for the UDW Program

RPSEA Draft Annual Plan

14

#### UDW Program Objectives

#### Near term, by end of fiscal year 2008

<u>Objective #1</u>, Resource Analysis: Complete analytics to validate/calibrate MMS Assessment of remaining discoverable, recoverable resources. This task should be conducted by a third party under contract to RPSEA to ensure objectivity in results.

<u>Objective #2</u>, Technology Needs Assessment and Development: Complete the ongoing process to identify, prioritize, and develop the specific near term technologies that carry the greatest potential for adding to the UDW resource and reserve base.

<u>Objective # 3,</u> Cost Leverage: Work with academia, industry, capital markets and other key stakeholders to identify and capture cost-share funding and other incentives for leverage for prototype development of new analytical models and new enabling and enhancing technologies. A report will summarize accomplishments and document any recommendations

#### Intermediate-term Objectives, fiscal years 2010-2012

<u>Objective #4</u>, Technology Development and Deployment: Continue the development and maturation of the most promising technologies identified in the earlier phase with a strong focus on deployment and commercialization. Weed-out weaker prospects and focus budget and efforts on those that technologies that carry the greatest potential for adding to the UDW resource and reserve base. Project reports will be issued in a timely manner and will focus on end-to-end solutions that ensure all the necessary aspects to safely deploy in an environmental compliant fashion have been developed – or are being addressed.

<u>Objective #5,</u> Environment: Work with appropriate regulatory agencies, academia, industry and other key stakeholders to identify strategies to improve the industry's ability to measure and improve its environmental performance, then develop and execute appropriate projects / programs to achieve improvement. An analysis will be completed to establish a supportable baseline for program metrics to ensure measurable results.

<u>Objective #6</u>, Safety: Work with appropriate regulatory agencies and other key stakeholders to identify strategies to improve industry's safety record then develop and execute appropriate projects / programs to achieve improvement. An analysis will be completed to establish a supportable baseline for program metrics to ensure measurable results.

#### Long term Objectives to fiscal year 2015

In the final analysis to deliver on RPSEA's goal of increasing the size of the UDW resource base and converting that base to economically recoverable reserves, new planning and analytical models must be built; new equipment must be designed and manufactured; the equipment must then be demonstrated to be dependable and reliable, and ultimately manufactured and deployed in commercial quantities.

<u>Objective #7</u>, Demonstration: Work with industry, appropriate regulatory agencies and other key stakeholders to provide seed-level funding and other incentives for demonstration and validation of newly developed technologies. A baseline update research project will be carried out to ensure measurable results by 2015

<u>Objective #8,</u> Commercialization: Work with industry, appropriate regulatory agencies and other key stakeholders to provide seed-level funding and other incentives to ensure commercialization of emerging technologies.

RPSEA Draft Annual Plan

15

Industry Barriers/Risks and Mitigation Strat
--

Barriers have been identified for each of the goals discussed. RPSEA has developed and will adopt mitigating strategies to reduce overall risks and deliver the necessary technologies to commercialize this new resource base by:

- Properly identifying the most pressing needs
- Avoiding unproductive duplication
- · Facilitating the development of industry standards & practices as appropriate
- Cost sharing of new technology development from basic research through demonstration and deployment
- · Fostering timely and constructive communications across the value chain
- Creating enabling efficiencies among the stakeholders by facilitating collective rather than individual research which leverages participant's strengths and creates synergy, and minimizes the cost and risk versus such individual development

There are four pre-eminent risks to optimal program success:

- The highly competitive environment for qualified personnel and volunteers in the oil and gas industry
- Reduced levels of funding / high level of cost in associated with UDW
- Successful navigation through the "Valley of Death" (no cash flow)
- Coordination of the expectations of industry, academia, and government regarding program speed, direction and outcomes including proper alignment and management of intellectual property rights.

The RPSEA UDW Program provides an important forum that draws academia, industry, and regulators together to achieve objectives that result in synergistic, leveraged benefits.

- Operators provide the overall business guidance, conceptual systems architecture and deployment strategy of the "end user".
- Engineering, design firms, vendors and service organizations provide the products and services that make the systems possible.
- Regulatory agencies insure that drilling, production and other systems and operations are safe and adequately protect the environment.
- Universities, research institutions, and national laboratories provide innovation and early stage research capability.
- Federal agencies, such as the DOE ensure that the program conforms with national goals and serves the public interest consistent with EPACT and other related policies and statutes

The RPSEA UDW Program provides a tool or bridge that enables this cooperation to occur in a focused manner. It is well recognized that new technology will most likely not evolve as quickly outside of a jointly funded, cooperative effort such as the RPSEA UDW Program. Specific identified risks and proposed mitigation strategies are outlined below:

RPSEA Draft Annual Plan

16

#### Risk #1. Limited Human Resources in the Oil and Gas Industry

There is significant competition for highly qualified personnel in the oil and gas sector consistent with nationwide concerns about the need for skilled workers, particularly in science and engineering disciplines. Implications of this risk for RPSEA are seen in two areas: staffing for the RPSEA organization itself; and assuring a pool of qualified individuals to participate in various RPSEA advisory committees.

*Risk Management Strategy:* RPSEA is leveraging the staff of existing organizations through subcontracts with key team members; through its subcontract with DeepStar via Chevron, RPSEA is tapping into a significant pool of world-class Subject Matter Experts (SME) already focused on similar technology challenges. The value of these 700 plus SME volunteers, including academia, industry, and other key stakeholders serving on the various advisory committees is very significant; the value of the thousands of hours volunteer expertise, advice and counsel constitutes a substantial in-kind contribution to meeting the public policy objectives of RPSEA and the federal program it supports.

RPSEA Communications and Technology Transfer Plans will provide tools and strategies for leveraging professional societies, trade associations, and academic and government research institutions, and others along the value chain thereby reducing the risk of "reinventing the wheel" and wasting valuable human capital.

#### Risk #2. Reduced funding level / high level of cost in associated with UDW

While the value to the American public of securing affordable UDW resources is significant, development and deployment of UDW technologies is an expensive proposition. EPACT funding is critical and must be effectively and efficiently leveraged.

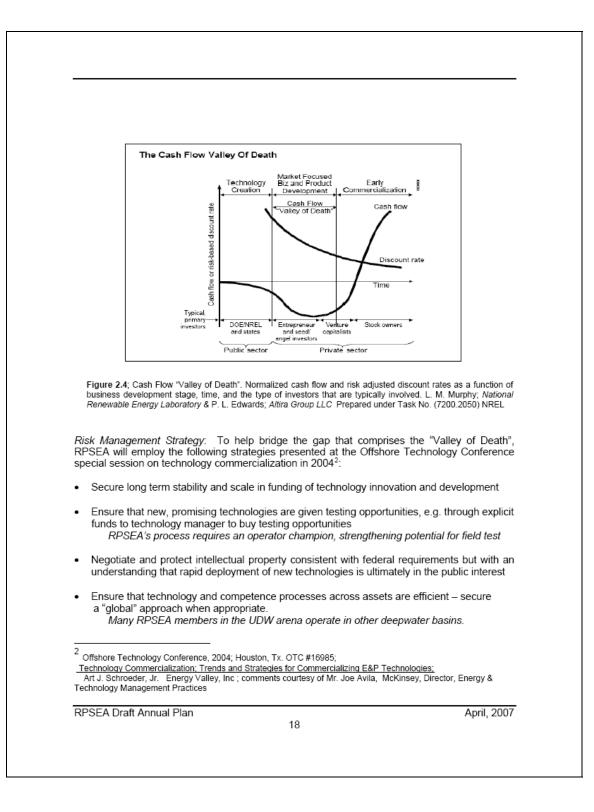
*Risk Management Strategy:* RPSEA will place an intense focus on prioritizing high value-add projects, initially focusing on early successes and "low-hanging" fruit to address the public's interest in affordable, secure domestic supplies as soon as practicable. A strong focus on technology transfer within the industry and a broader focus on education will improve the potential for success. And as noted above, the monetary value of the in kind contribution in the form of domain expertise greatly reduces the administrative costs and federal funding requirements to conduct the program.

#### Risk #3. Successful Navigation Through the R&D "Valley of Death"

Any organization faces a substantial challenge in moving technology from the idea stage to technology adoption / commercial use. The segmentation of the natural gas and oil industry between producers, service companies, and universities/research organizations introduces additional challenges to the rapid adoption of new technologies. The industry is highly competitive and its core business is resource development. Profitability in the service segment of the industry has historically been insufficient to support breakthrough technology development and has tended to focus on incremental and specific shorter term market driven opportunities. Finally there is a general lack of information in the public policy domain and in the public in general about how the industry makes investment choices and decisions. Along the technology maturation curve between the early stage technology development (where public sector funding is generally limited to the academic institutions / national labs) and commercial deployment where cash flow funds operations lies the "Valley of Death".

RPSEA Draft Annual Plan

17



•	Use technology architects and internal "venture capital models" to run technology projects as a business
	RPSEA consortium membership and advisory groups represent all elements of the R&D value chain, increasing opportunities for success.
•	Be open to share and receive ideas with others, avoid "not invented here" syndrome RPSEA will not own IPR and therefore will not compete with members.
•	Actively explore alliances with small players RPSEA membership directly includes many small businesses and connects indirectly through member associations such as the non-profit Houston Technology Center
Ris	sk #4. The Different Approaches of Government, Industry, and Academia
se mit in (	e government is interested in developing technologies that meet key public policy interests: cure and affordable, reliable and abundant energy supply, environmental protection and tigation, and maximizing the value of federal resources. Public policy interests are sometimes conflict with each other, are very complex, are subject to changing political environments, and e not always supported by commensurate policy and research investments.
cor tha an	dustry stakeholders tend to measure the value of research in the price and availability of a mmodity. This places high value on short term results. Government policies and programs at are perceived by industry as "picking winners" could affect both the value of that commodity d the relative worth of the research beneficiaries; cost and price are critical measures of ccess.
res ofter ma	ademia generally has a long range view of research, tempered by the competition for search dollars. The expertise of academics is invaluable but the academic environment is en inconsistent with the more immediate needs of industry and the demands of the rrketplace. Academia has a crucial responsibility for training the next generation of chnology practitioners without a clear mechanism for reliably funding that effort.
fou fro	sk Management Strategy: RPSEA UDW Program will have a project portfolio that consists of ir core areas. The portfolio will reflect time scales and the technology maturation continuum m basic to applied research to demonstration to commercialization and will be organized bund themes as described later in this section.
or are pro pla wh of gro at see	projects awarded will address technology "needs" or "gaps" and will help RPSEA meet one more of the goals set forth by EPACT; this will ensure that the interests of the government e met. The portfolio will have projects which focus on the short term (1-2 years), the medium m (2-5 years), and the long term (6-10 years). The portfolio will include a few, well funded ojects at the top of the pyramid, although these projects may not be known in the initial unning year. There will be a larger number of research projects at the base of the pyramid, ich will necessarily involve science themes and the academic community as the main source innovation. These projects will generally be considered seed projects, some of which will be top of the pyramid. RPSEA recognizes that some projects will fail and that successful ed-level projects will require "follow-on" capital in order to reach the commercialization level of aturation.
RF	PSEA Draft Annual Plan April, 2007

As the Program matures, the strategy will naturally evolve to funding fewer projects that provide the best opportunity for developing technology that will make the highest contribution to achieving the goals set forth above in this document. Weaker projects will be terminated as the stronger projects take over more of the budget. Greater service company and operator involvement will be required at these stages of development.

RPSEA provides the leadership, resources, and expertise to integrate the different needs, requirements, inputs, capabilities and objectives of these key stakeholder groups. RPSEA's BOD, President, staff, advisory committees, and membership have significant experience and expertise in the successful application of advanced technologies in the E&P industry. Their collective advice will provide RPSEA with the guidance necessary to successfully navigate the challenges that lay ahead.

### Approach

As noted, RPSEA has subcontracted with DeeptStar through Chevron to assist it in managing the UDW program element; DeepStar is the world's largest UDW stakeholders group and has a 15 year history of managing collaborative research in the relevant domain. Through this arrangement, RPSEA has access to 700+ technical and management committee volunteers as well as a process of technology research, development, and commercialization. In addition to providing high level direction from the operators, who are ultimately responsible for the production of energy resources, this highly developed process strongly supports universities, regulatory bodies, and other key stake holder groups and formally facilitates their direct input. Through this process, over 50 universities, not-for-profit and other research institutes, and other organizations have received over \$50M in research and technology development funds to extend the boundaries of deepwater from less than 3000 feet to nearly 10,000 feet. This process of broad engagement through expansive and inclusive TACs will be provide RPSEA with significant *pro bono* expertise as well as potentially significant matching funds to further accelerate the development of UDW.

From actual industry results in the UDW as identified in Figure 2.5 below, a systems engineering study was performed, and high-level design basis information was generated for the four base case scenarios identified. Additional detailed information will be developed and added to the system design basis as required by specific studies. Currently the design basis consists of the following information:

- 4 base case scenarios that illustrate the general arrangement of development facilities.
- Reservoir and well information for each base case.
- Flow Assurance Strategy for each base case.
- Met-ocean data using a typical GOM UDW location.

RPSEA Draft Annual Plan

20

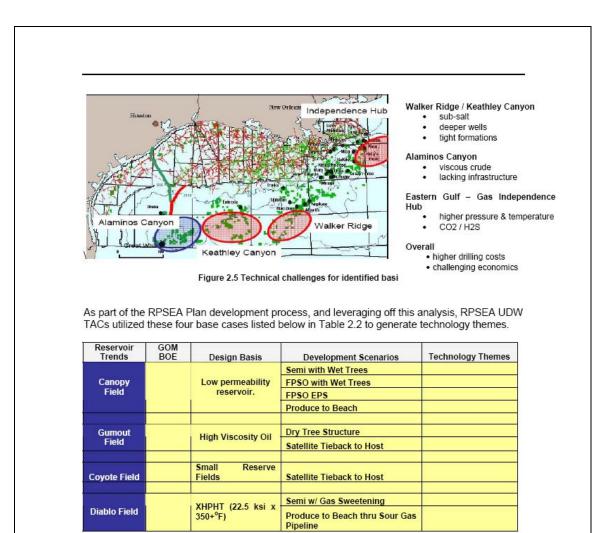


Table 2.2 UDW Base Case Scenarios. (BOE potential will be estimated as part of the initial benchmarking project and Technology Themes are presented in the "Prioritized Technology Needs" section)

Each base case reservoir trend has a design basis feature making some aspects of the development scenarios unique. It is the objective of the RPSEA UDW Program to identify and overcome the technical barriers identified by these design basis features. In several of these scenarios, near term technology is available and is pending field qualification. Such technologies will be matured, enabling or enhancing the viability of suitable deployment and demonstration opportunities. In addition to this input, considerable additional information was gathered from a number of diverse sources as listed in Table 2.3 below.

**RPSEA Draft Annual Plan** 

21

Event Type	Location	Date	Description
Roadmap session	Houston, Tx. (Tx. A&M & RPSEA)	Oct05	UDW Technology Roadmap Workshop; led by Tx. A&M, 100+ participants, 6 break-out sessions and final report
RPSEA Forums	Cambridge, MA. (MIT)	Oct06	Autonomous Intervention for Deepwater O&G Operations Forum
	Los Angeles, CA (USC)	Nov06	UDW Resources
	Houston, TX. (MIT & Chevron)	Jan07	Vortex Induced Vibrations Forum
	Tulsa, OK (University of Tulsa & Halliburton)	Feb07	Flow Assurance
RPSEA Advisory workshops	Houston, TX.	Oct06- Feb07	TACs numerous over this timeframe including hundreds of experts
Other	NPC study	Nov06	Draft Technical Section information
	RPSEA PAC & DeepStar Systems Engineering		Identification of Technology Needs study; 7902 report

Table 2.3. Input to the RPSEA UDW Program Plan

#### **Committee Interaction**

A general framework as described in Section 1 and also outlined in detail in Appendix B provides the program the means to identify, develop, and recommend solicitations which are aligned with the overall goals of the RPSEA UDW Program. It is intended to provide both technical guidance and a compliant process to support the decision-making process. The framework provides an overall philosophy that is used by the UDW PAC in the iterative process with the TACs to develop and communicate a plan that will help in achieving solutions to the technology themes identified by the broad and diverse membership of the TACs.

SMEs and asset owners linked together via a successful and time-tested DeepStar process provide the basis for the UDW Plan contained herein. The following section describes the interactions between the various committees in the development of this Plan.

### Program Advisory Committee (PAC)

The RPSEA UDW PAC members represent asset owners that are currently operating in the UDW GOM. Their engagement in the process is critical as these operators will be the organizations called upon to actually deploy and operate the new technologies. The UDW PAC provides high level input on program priorities, field areas of interest, technology dissemination and a link to the producer and research communities, but its primary role is ultimate project selection. The current membership roster is included in Appendix A.

RPSEA Draft Annual Plan

22

### Technical Advisory Committee (TAC)

UDW field developments are extremely expensive and complex and require multi-discipline skillsets to be coordinated to effectively, efficiently and safely produce the target reserves. The RPSEA UDW program is structured similarly to provide synergy between the technologies developed in this program and the engineers who will apply such technologies in real field developments. The technical discipline specialists are in the 9 TACs presented in Appendix A. The TACs identify the technology gaps and eventually define specific projects to address these gaps. As such, the TACs provide a bottom-up end user driven program as the originators of the technology themes, highlighting the importance and role of the TACs and their diverse constituencies. RPSEA members are encouraged and invited to express their particular technical interests and then to participate in the respective TAC meetings and processes.

The UDW program has been defined in a collection of "themes" or issues associated with the 4 base case field development scenarios presented in Table 2.2 above. The SMEs in the TACs are challenged to define specific project plans in terms of costs, time and resources to address the critical aspects of the various themes, which will serve as the basis for solicitations.

### Prioritized Technology Needs

The previous description and material provided thus far in Section 2 have provided a framework for general research needs in the UDW. This section refines those needs into the current Annual Plan. The 4 base case scenarios developed for the UDW Program were reviewed by the nine (9) UDW TACs and each TAC has identified the highest priority "Themes" for their respective disciplines. The following Technology Themes were identified by the SMEs in the 9 TACs. The committees identified the areas of study (themes) that apply to the four base case field development scenarios previously discussed.

The TACs when focused on the four base cases, identified a number of themes which are multidisciplinary or cross-cut several TACs. RPSEA will coordinate these cross-cuts/multidisciplinary areas at the CEO staff level, who will then assist the PAC in providing integrated and prioritized recommendations in this regard. The systems nature of the UDW program, its complexity and the overall systems/architecture focus of the UDW program as articulated in EPACT drives the numerous themes for PAC prioritization relative to the other two program elements.

### **Drilling and Completion Themes**

The Drilling and Completions TAC is responsible for construction, completion and maintenance of the well. This discipline represents the largest area of capital expenditures (CAPEX) in UDW field development. Improvements impacting the efficiency of these operations will be significant to bring resources on line.

Drilling and Completion Themes organized by Base case field include:

#### Canopy Field (Subsalt low Permeability Reservoir)

- Completion of long reservoir sections
- Deep reservoir stimulation technology

RPSEA Draft Annual Plan

23



#### Safety Barrier Testing and Validation Criteria

#### Environmental and Regulatory Impact of Emerging Technologies

#### UDW Produced Water Management

This includes measurement, monitoring of oil in water (OIW), disposal and energy conservation through the elimination of lifting the water to the surface for treatment. Cost savings resulting from not having large water treatment facilities on floating structures. It would be best if the water could be maintained in the formation.

#### Floating Facilities Themes

Unlike the other committees, technology requirements for the Floating Systems TAC are not tied directly to the field development scenarios and could be applied to all of the scenarios. The one exception is riser requirements for the Diablo field which require understanding of materials and riser designs for the extreme high temperature, high pressure (XHPHT), and sour service conditions. Most hull and mooring technologies are considered to be "enhancing" technologies to improve development economics or reliability of installed systems.

To address issues of reliability, economics and XHPHT sour service, the committee has defined the following themes:

- a. Optimized UDW Field Development Concepts for Improved Economics
- b. Materials Sciences for UDW Risers and Moorings
- c. Improved Design and Analysis Methods
- d. Mooring and Riser Integrity Management

A summary of these themes follows.

#### **Optimized UDW Field Development Concepts for Improved Economics**

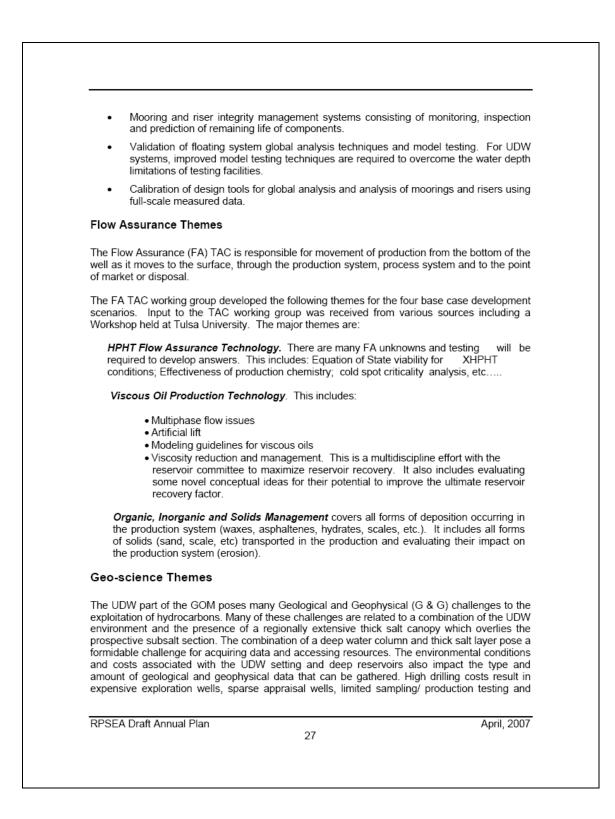
Alternative and optimized floating system concepts (including associated risers and moorings) can greatly improve development economics. The concepts having the most direct impact to the DeepStar field development scenarios include:

- Early Production System (EPS) or extended well test systems and associated moorings and risers (Coyote field). These must have characteristics of low Capital Expenditure (CAPEX), short execution schedule and be easily relocated. The most likely candidate hull is the Floating, Processing, Storage and Offloading Facility (FPSO) (either moored or Dynamically Positioned - DP) but could also be a semisubmersible or other hull form. Riser designs for the EPS need to be progressed, especially those for the high motions of the FPSO or for UDW.
- Hull and riser designs for direct well access to reduce maintenance costs, especially for fields requiring frequent workovers (Canopy field, Gumout field, Coyote field). This would include Spars and Tension Leg Platforms (TLPs) and associated risers and moorings. Progressing a dry-tree semisubmersible would provide an alternative to the spar for dry-tree production units.

RPSEA Draft Annual Plan

25

For UDW systems, riser weight management is a major issue. Except for riser towers, which decouple the riser load from the floater, the riser loads have a direct impact on size of the floating system and hence cost. The problem becomes worse for HPHT systems requiring heavy walled risers (Coyote field, Diablo field). Materials Science for Risers and Moorings Materials science can be categorized as either a better understanding of existing materials used in hull, mooring and riser systems or as the use of new materials to improve performance, reduce weight or to improve fatigue for sour service. The topics listed here would apply to any of the field development scenarios except for the extra corrosive environment represented by the Diablo field: Riser fatigue capacity: Riser fatigue capacity has been addressed for specific issues in a variety of research forums. An understanding of the current state of the art is required to ensure that gaps are being filled and to reduce conservatism in design. Alternative materials to address performance (weight, floater offsets, fatigue, etc) issues are needed for moorings and risers. To extend the water depth capabilities, reduce payload, or reduce offsets research is needed into synthetic materials for moorings. This also includes composites for TLP tendons. One specific area of concern is the Diablo field case requiring risers for XHPHT, sour service in UDW. This case may also require research into alternative materials and their associated fatigue capacities. Improved Design/Analyses Methods Much of the work done already done through DeepStar and other Joint Industry Projects (JIPs) has been in the area of design and analysis techniques and has pointed to several shortcomings in the industry's capabilities. Some areas that have been highlighted as needing additional research include: Riser Vortex Induced Vibration (VIV) and hull Vortex Induced Motion (VIM) prediction and mitigation and associated effect on fatigue of mooring and riser components. Data is needed from model scale and full-scale tests to calibrate and improve current predictive techniques including empirical VIV tools and Computational Fluid Dynamics (CFD). This improved understanding and prediction capability along with research into suppression techniques and effectiveness may lead to reduced cost VIV/VIM suppression options. Miscellaneous design/analysis issues that require additional study to reduce conservatism in design include Steel Catenary Riser (SCR) touchdown point modeling, riser array dynamics, and wave impact loading. Mooring and Riser Integrity Management Current designs are expected to be conservative. However, the industry is designing for conditions outside of the design experience (e.g., XHPHT, UDW, high currents, etc.). Failures in recent years have highlighted the need for improved monitoring and inspection with feedback for better prediction of remaining life of components. These include the following: RPSEA Draft Annual Plan April, 2007 26



development decisions based on very limited data. The challenges cross beyond G & G into drilling and include cost reduction, risk reduction, improved resource identification and improved recovery per well. EPACT has established a mechanism that will facilitate a partnership of government and industry to research, develop and optimize techniques, technologies and tools that enable us to overcome the geosciences challenges described below:

#### <u>Challenges</u>

- a. **Subsalt Imaging** The challenge of imaging the subsalt section is formidable. Complex structural and sedimentary geometries impact our ability to image and understand the classic elements of trap, reservoir source and seal under the salt canopy. Significant improvements in subsalt image quality, reliability and resolution are required.
- b. Reservoir Characterization Poor imaging and sparse data challenge our ability to understand depositional systems, predict reservoir distribution & reservoir heterogeneity, quantify reservoir compaction and undertake reservoir monitoring.
- c. Fluid Characterization Limited subsalt production, testing & sampling challenges our ability to predict fluid composition and characteristics and understand reservoir geochemistry
- d. Economics Expensive operations and limited resources challenge the size, type and number of opportunities that can be drilled and evaluated.
- e. High Pressure, High Temperature Deeper objectives result in more hostile downhole conditions. HPHT settings challenge us to be able to drill, evaluate and sample/ test with conventional equipment and techniques
- f. Geo-mechanics The UDW environment can impact drilling and facilities operations, it presents several geo-mechanical challenges that can increase the risk and cost of a project e.g. drilling hazards, subsidence & wellbore integrity.

Having established the key challenges facing G & G in UDW, it is necessary to discuss the objectives of the R & D. They are to optimize existing technology or operations; stimulate the development and demonstration of new technology & equipment; support the development of enabling technologies; encourage longer term and blue skies R & D. It is accepted that Geoscience R & D is a sensitive issue. RPSEA will at all times seek to avoid infringing on commercially competitive areas in its management of this research theme.

#### Geo-science Sub-Themes:

a. Subsalt Imaging & Geo-mechanics – Increased azimuth 3D seismic, seismic cquisition geometry modeling, illumination studies, velocity modeling, 3D time and depth processing, ocean bottom multi-component seismic, interpretations tools, eismicinversion, 4D seismic, wellbore seismic, potential methods, combination methods and associated topics such as high performance computing, neural nets etc. The Geo-mechanic issues include: Geo-mechanical studies, drilling hazard prediction, subsidence and sea floor stability, wellbore stability, sand control, fracturing.

RPSEA Draft Annual Plan

28

- b. Reservoir and Fluid Characterization Reservoir architecture, formation evaluation, rock properties, reservoir porosity and permeability prediction, modeling and simulation, reservoir compaction, reservoir surveillance and monitoring, reservoir performance prediction and production matching and associated topics such as modeling, visualization, real time monitoring systems, uncertainty analysis and decision making. Similarly; Fluid Characterization includes: fluid properties, reservoir geochemistry & aquifer composition, basin modeling & reconstruction, fluid type & gravity prediction w/o drilling, source rock sampling, seep analysis.
- c. High Pressure, High Temperature HPHT formation evaluation tools, sampling, testing and deliverability, production and reserves assessment, deeply buried reservoir studies.
- d. Economics (In partnership with 8500 drilling committee) slimhole drilling, microhole drilling project, coiled tubing drilling, finder well concept, badger and mole drilling.

The specific work scopes for each of these themes will be presented in CTRs (Cost, Time & Resource Plan) developed and prioritized by the TACs.

#### Met-Ocean Themes

Met-Ocean is an acronym for "meteorology and oceanography". The discipline entails quantifying the marine environment in which the offshore industry must operate, i.e. specifying the climatology of winds, waves, currents, water temperature, etc., as well as determining their likely extremes.

While normal conditions in the GOM can be deceptively calm, the Gulf can experience some of the largest waves and currents observed anywhere in the world. For instance, during Hurricane Ivan, waves of at least 100 feet height were recorded. Beneath the ocean surface, the Loop Current and its associated eddies (Loop/eddies) can generate currents well in excess of 4 kn. In short, the met-ocean environment in the deepwater Gulf presents numerous challenges that fundamentally affect the design and operation of all our offshore activities.

While the Industry has been active in investigating deepwater met-ocean issues, there remains much to be quantified and learned because deep water met-ocean phenomena have proven to be complex and poorly documented. Key met-ocean themes include:

**Investigating the role of changing weather patterns on hurricane severity.** Several recent papers have demonstrated that hurricanes are increasing in severity because of changing weather patterns. This debate has been monitored but significant research needs to be done to determine its impact on operations and to assess mitigation options.

Setting-up an operational 3-D current forecast model capable of simulating the Loop/eddies. This effort would be a cooperative effort that would leverage funds from NOAA and possibly other government agencies.

Taking measurements and refining a model of strong near-bottom currents along the **Sigsbee Escarpment**. Limited measurements have shown that these currents are an important factor in design. Additional work is needed to refine existing models to predict how the currents vary by location, and to develop forecast capability.

RPSEA Draft Annual Plan

29

#### **Reservoir Themes**

The reservoir committee has focused on the challenges that exist in the different phases of a reservoir's life. While this general theme has competitive sensitivities similar to the Geo-science theme, opportunities to achieve non-competitive impact exist in each phase. The technology needs have been segregated into these phases (or "themes") and sample work has been identified. Direct links to the base case field developments where such work programs will add value have been included. The TAC will refine these technology needs and work suggestions into a recommended Reservoir TAC program.

#### Appraisal

**Long-term Goal** – delineation of the reservoir including fluid and rock properties, internal architecture and continuity, and drive mechanism for full field development planning without additional drilling and additional time for reservoir characterization.

**Strategy** – build to the ultimate goal through a series of steps from prediction in absence of data to obtaining more reliable data, which ultimately reduces the need and number of appraisal wells. In addition, reduction of cycle time or the time needed to understand the data will improve the economics by bringing fields on production sooner after discovery.

- · Prediction in absence of good data
- Analog databases
- · Advance current technology to improve data quality
- Improve formation evaluation techniques including well testing and fluid sampling while drilling and low cost interference testing.
- Improve the reliability for predicting: non-commercial zones, and reservoir connectivity
- Maximize data from a well Downhole instrumentation for reservoir description Abandon well with instrumentation
- Reduce cycle time for appraisal
- · Development of commercially economic early production systems

#### Field Development

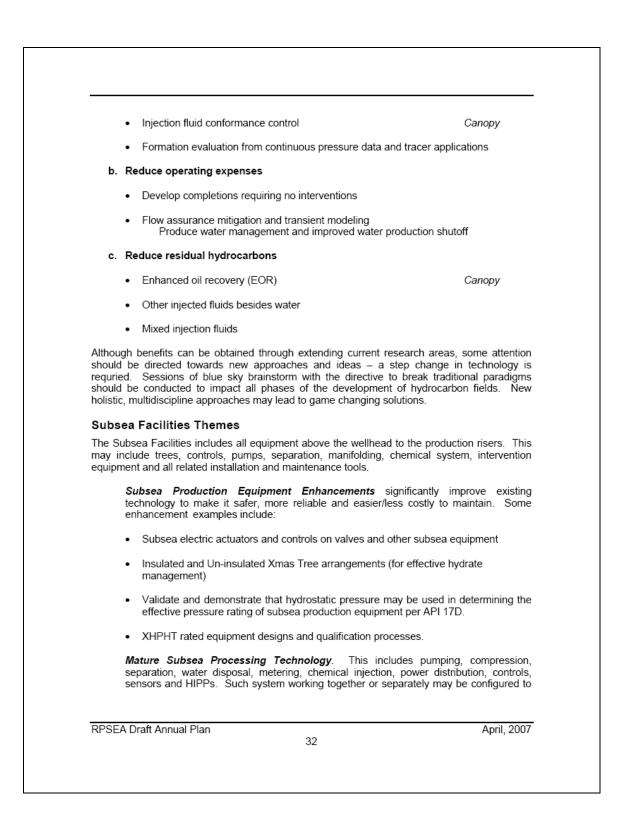
**Long-term goal** – build and implement field and reservoir development plans that are flexible enough to meet changing physical conditions and maintain economic robustness (under changing fiscal climates) down to reservoir size of 1 barrel of original oil in place.

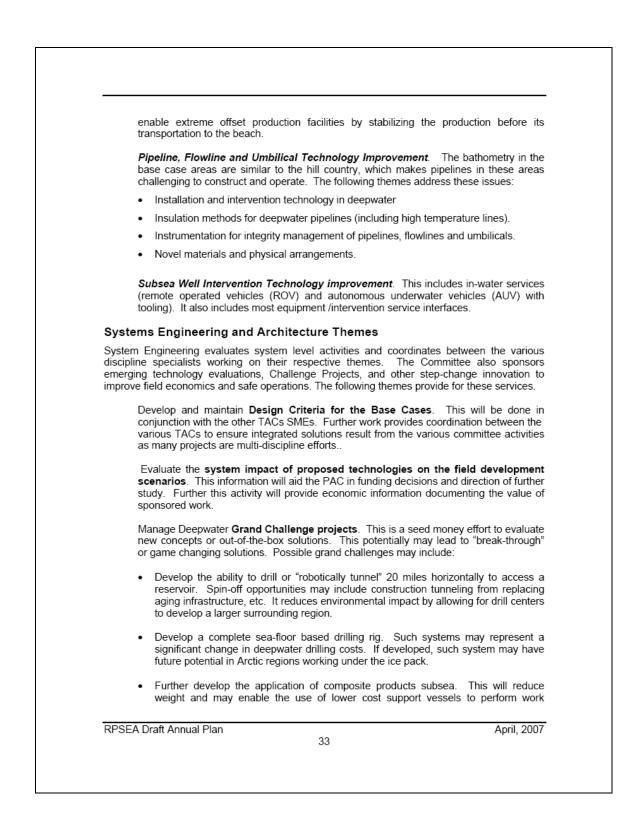
**Strategy** – obtainment of the ultimate goal requires short term goals of good prediction of the production of the reservoir and of changes occurring in the reservoir. Economic robustness of marginally small fields and UDW requires low well count; therefore, wells must perform better in terms of rate and recovery.

RPSEA Draft Annual Plan

30

	on of reservoir production and changes	
	Reservoir compaction Reservoir souring prediction and prevention	Canopy
	Stress changes in salt	Canopy Canopy
<ul> <li>Multi-dis</li> </ul>	cipline modeling and other tools	
F	Fully integrated visualization tools Fully integrated modeling from reservoir to sales	line
	recoveries through wells	
	ligher rate wells for longer terms	Canopy
	ligher recoveries per well	Canopy
	mprove sand control	canopy
	mprove artificial lift	Canopy
	Vells and completions capable of high drawdow	
		Canopy
	mprove well productivity	Canopy
	mprove well reliability through reservoir manage	ement
	atabase of completion and stimulation results	Canopy
	Gas condensate well performance prediction an	
	lorizontal and multilateral well performance pre Jse of intelligent well technology	diction Canopy
	as/blue sky research to make step change in te	
	mprove UDW developments by breaking pa vater depth	radigm of increasing costs with Perdido Fold Belt
<ul> <li>Economi</li> </ul>	ic development of low permeability reservoirs ir	deepwater
		Canopy
Long-term g expenses. Strategy –	and Reservoir Surveillance goal – produce the reservoirs to zero residual study methods that will reduce the amoun	t of remaining hydrocarbons at
hydrocarbon	nt (economic limit) by reducing the amound is. The abandonment conditions are dictated e reduction of operating expenses will ultimatel	by the economic cash flow, and
a. Reduce	bypass reserves	
<ul> <li>Fast</li> </ul>	detection of pressure support from flood or aqu	ifer
	ove passive and 4D seismic for pressure an poration to reservoir description	nd fluid saturation changes and
	tor commingled completions	
	anual Plan	April, 2007
RPSEA Draft Ar	31	7,011,2007





traditionally accomplished by more expensive vessels today. For example. A composite buoyant flowline could be intermittently tethered to the ocean floor (at approximately 1 km spacing). The 1 km spacing would enable such flowlines to be used in areas with rough bathymetry. For example, the flowline could span a slot canyon or jump over a subsea escarpment.

· Other possible "Grand Challenges" may be added to this list.

Small Business Initiatives. This theme will maintain "Seed Money" allowing small businesses to develop the added value of their emerging products. RPSEA will engage various organizations (like the Houston Technology Center) for assistance in identifying emerging technologies with interesting potential for the UDW Program.

### Summary

A total of 32 themes have been identified though the RPSEA UDW process and are summarized in Table 2.4 below. Not all themes may be worked in the first (or second) year. Each theme will be further developed into prioritized RFPs. It is anticipated that the UDW program, in the initial year, will recommend 10-30 projects ranging from \$250K to \$3 MM having an average RPSEA contribution of \$750K.

	TACs Drilling & Completion	Themes
	brining a completion	
		Canopy Field (Subsalt low Permeability Reservoir)
		Coyote Field (low energy reservoir w/ small reserves).
		Gumout Field (Viscous Crude)
		Diablo Field (HPHT)
	Environmental, Safety & Regulatory Themes	
		Safety Barrier Testing and Validation Criteria
		Environmental and Regulatory Impact of Emerging Technologies
		Deepwater Produced Water Management
	Floating Facilities Themes	
		Optimized UDW Field Development Concepts for Improved Economics
		Materials Sciences for UDW Risers and Moorings
)		Improved Design and Analysis Methods
		Mooring and Riser Integrity Management
	Flow Assurance Themes	
)		HPHT Flow Assurance Technology.
}		Viscous Oil Production Technology
ŀ		Organic, Inorganic and Solids Management
	Geo-science Themes	
;		Subsalt Imaging & Geo-mechanics
;		Reservoir and Fluid Characterization –
7		High Pressure, High Temperature
}		Economics
	Met-ocean	
)		Investigating the role of changing weather patterns on hurricane severity.
-		

34

	TACs	Themes
20		Setting-up an operational 3-D current forecast model capable of simulating the Loop/eddies.
21		Taking measurements and refining a model of strong near-bottom currents along the Sigsbee Escarpment.
	Reservoir Themes	
22		Appraisal Theme
23		Field development
24		Production and Reservoir Surveillance
	Subsea Facilities Themes	
25		Subsea Production Equipment Enhancements
26		Mature Subsea Processing Technology
27		Pipeline, Flowline and Umbilical Technology
28		Subsea Well Intervention Technology improvement
	Systems Engineering and Architecture	
29		Design Criteria for the Base Cases.
30		System impact of proposed technologies on the field development scenarios.
31		Grand Challenge projects
32		Small Business Initiatives

#### Table 2. 4 UDW Program Themes

### Coordination with Complementary NETL Program

With RPSEA's extensive UDW advisory committee organization, much if not most of the current work on UDW technologies will be known and factored into the UDW Program, thus minimizing potential duplication of technical development efforts by the NETL complementary program. The UDW TACs have already identified a number of "UDW themes" from which NETL may elect to perform projects which particularly match their capabilities and expertise.

### Planned solicitations

The identified four (4) reservoir trends (discussed in earlier section) represent in a generic sense the majority of the anticipated UDW resources. Technical challenges associated with these trends give rise to 32 themes. From the themes, SMEs on the various TACs with guidance from the UDW PAC, other RPSEA groups, and NETL will develop solicitations to call on the nation's research universities, national labs, industry and others to generate proposals targeted to addressing and solving the many challenges facing operators in the UDW GOM. A general overview of the entire RPSEA solicitation process is included in Appendix B. Solicitations will reflect the desire to establish a balanced research portfolio to reflect an appropriate mix of science, enabling, enhancing and "Grand Challenge" projects.

RPSEA Draft Annual Plan

35

# Section 3

# UNCONVENTIONAL NATURAL GAS & OTHER PETROLEUM RESOURCES PROGRAM ELEMENT

# A. Unconventional Natural Gas and Other Petroleum Resources Mission

The mission of the unconventional natural gas and other petroleum resources program element is to increase the supply of domestic natural gas and other petroleum resources through reducing the cost and increasing the efficiency of exploration for and production of such resources, while improving safety and minimizing environmental impact.

"Unconventional natural gas and other petroleum resource" is defined in EPACT as natural gas and other petroleum resource located onshore in an economically inaccessible geological formation, including the resources of small producers.

# B. Resource Opportunities and Priorities

Unconventional natural gas resources are best described as those gas accumulations that are hard to characterize and commercially produce by common exploration and production technologies. These resources are typically located in heterogeneous, extremely complex, and often poorly understood geologic systems, often easy to find but difficult to produce. For example, while it is not difficult to find large lenticular sand packages in many basins it is very difficult to determine their flow properties from petrophysical well surveys and to design effective completion procedures. Furthermore, because of their very low permeability, establishing gas flow at a reasonable commercial rate requires costly production stimulation operations. These types of considerations are responsible for the high risk factors and unpredictable results often associated with unconventional gas exploration and development projects that inhibit industry investment in these resources.

The largest volume of unconventional gas in the United States occurs in three specific resources - tight sands, gas shales, and coalbed methane. These three resources occur in numerous geologic basins all across the lower 48 States. According to the latest estimate by the National Petroleum Council (NPC 2003) the volume of technically recoverable gas from these three resources is in excess of 293 trillion cubic feet (TCF). Total natural gas resources are broadly depicted in Figure 3.1.

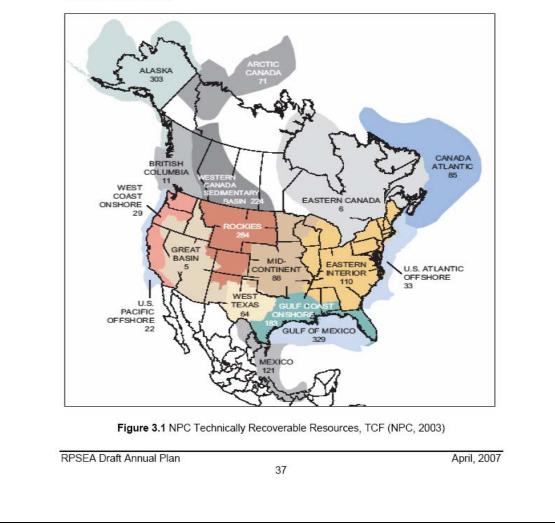
In addition to being more accessible and having the potential of attracting serious industry participation, these three resources often occur at shallower depths under moderate to low pressure and temperature conditions. Thus, their exploitation may not hinge upon the development of the new materials and technologies that would have to be developed for handling the hostile environments prevailing in other unconventional environments.

RPSEA Draft Annual Plan

36

The funding available for the Unconventional Resources program element is not sufficient to address all types of unconventional resources and have a measurable impact in a time frame of a few years. As it is desirable for the program to show some initial results in this short time frame, a substantial amount of the early R&D investment will be directed toward gas shales, tight sands and coalbed methane. However, this prioritization does not preclude research and development on other unconventional resources such as deep onshore gas, complex carbonate reservoirs and basin-centered gas, particularly during the latter years of the program plan and/or in pursuit of research and development aimed at development of longer term objectives.

A brief description of tight sands, gas shales, and coalbed methane resources is given in Appendix C, highlighting the size of the resource and some of the unique challenges associated with each resource type.



upply of natural nvironmental imp atural gas sup nplementation. T	of the RPSEA Unconventional Onshore Resources Program is to increase gas from unconventional resources while improving safety and minimi pacts, thus providing the U.S. gas consumer with a secure and afford ply. Four strategic goals have been established to guide prog the four goals are stated in Table 3.1 followed by discussion of each goal, , barriers and overall strategy to meet the goal.
	Unconventional Gas Program Strategic Goals
	ough new technology development and dissemination increase the size of recoverable unconventional gas resource base.
unconventiona	nvert through a focused research program technically recoverable I gas resource to economically recoverable gas that can be harvested in tally sound manner.
	elop technologies for improving unconventional resource recovery with onmental impact.
industry suppo	velop the R&D Program's science building capacity; Develop significant rt and participation; and Develop a Program with a strong and successful semination component.
	Program Metrics
Metric #1: In by 30 TCF.	Program Metrics crease the Technically Recoverable Unconventional Gas Resource base
by 30 TCF.	crease the Technically Recoverable Unconventional Gas Resource base
by 30 TCF. Metric #2: Co to Economic R	crease the Technically Recoverable Unconventional Gas Resource base
by 30 TCF. Metric #2: Co to Economic R Table ach TCF of unco alue of \$8 billion dditional economo o produce these ffordable source vestment over th	crease the Technically Recoverable Unconventional Gas Resource base powert 10 TCF of Technically Recoverable Unconventional Gas Resource eserves.

The following discussion establishes quantitative metrics for each goal, states objectives and identifies barriers to meeting the goal. This is followed by strategy components for each goal addressing in particular how to overcome barriers.

### Goal 1: Increase Resource Base

Through new technology development and dissemination increase the size of the technically recoverable unconventional gas resource base.

### Metric:

The NPC 2003 technically recoverable unconventional resource base is currently 293 TCF. This number, as with the overall resource base, has grown in magnitude in past years due to new technology applications. A goal of the program is to add 30 TCF to the technically recoverable unconventional resource.

#### Objective:

- By 2008 identify the three emerging or existing geologic areas/basins that carry the greatest potential for adding to the technically recoverable resource base.
- By 2008, complete resource potential assessments and area prioritization.
- By 2011, conclude field based research programs in each of the three prospective areas documenting growth potential. Accurate measurements of field data such as production and reserves as well as reservoir data such as porosity, permeability, and gas content will be collected, ultimately supporting an increase in the technically recoverable resource base.
- Disseminate the results through seminars and producer workshops (ongoing throughout the research) increasing the understanding of these resource areas to the extent producer activity (drilling) takes place,

#### Barriers:

- Lack of funding for research programs in recent years has precluded the level of
  effort necessary to address important resource issues. In particular, funding for
  expensive field based activities necessary for required technology advancement has
  been lacking.
- This is the domain of the independent producer who is without the staff, time, research expertise, and financial resources to efficiently develop and adopt new technology. Oil and gas development is increasingly more complex and technical solutions useable by independents more challenging.
- Increasing the technically recoverable resource base requires the resource be assessed in an integrated manner. Reservoir characterization must be coupled with formation evaluation which must be integrated with extraction strategies (horizontal wells, microholes, etc.) along with all environmental issues.

RPSEA Draft Annual Plan

39

### Strategies:

- Focus the Program Prioritize to three geologic areas/basins to achieve impact. There are numerous geologic basins and plays all deserving of research programs. Prioritization will identify those with the greatest potential allowing selection of three priority areas.
- Work with industry Producer community involvement throughout the program, from the early stages of planning through field testing, is essential to assure a relevant program. Independent producers have specific and unique needs. Their "hands on" involvement is necessary for impact.
- Plan a comprehensive program including all aspects required to accomplish the goal. Geology, geophysics, formation evaluation, drilling, completion, environmental and other disciplines need to be adequately addressed in an integrated fashion.
- Conduct ongoing planning and assessment. The ability to achieve results must be constantly monitored and assessed with respect to available resources. If experimental needs within the program relative to resources (funding) dictate further prioritization be implemented, e.g. limiting focus from three areas down to one area, this must be accomplished.

### Goal 2: Recover Reserves

Convert through a focused research program technically recoverable unconventional gas resource to economically recoverable gas resource that can be harvested in an environmentally sound manner.

### Metric:

The technically recoverable unconventional resource base is currently 293 TCF. None of this resource is currently economic, but can be made so through the development and application of new technology that drives down the cost and environmental impact of development of this reserve base. A goal of this program is to convert 10 TCF of unconventional gas resource from technically recoverable to economic. It should be noted that Goal #2 and #1 are closely related in how they will be achieved.

#### Objective:

By 2008, identify the three geologic areas/basins with gas shales, tight sands and/or CBM resources that carry the greatest potential for adding to the economic resource base.

- By 2007, through planning activities with advisors and producers identify geologic plays with the greatest potential for research program impact.
- By 2008, initiate field based research programs in each of the prospective areas.
- By 2009, complete the initial field testing and modify the program based on results. This could result in selecting and moving to a new area, consolidating the entire program in one area or some other combination.
- Disseminate the program results through appropriate venues, determine the program impact and make adjustments as required.

RPSEA Draft Annual Plan

40

### Barriers:

- Lack of funding for research programs in recent years has precluded the level of
  effort necessary to address the resource issues. A particular issue has been the
  absence of funding support for expensive field based activities necessary for
  research progress.
- As with Goal #1 above, this is the domain of the independent producer who is without the staff, time research expertise, and financial resources to develop and adopt new technology. Oil and gas development is increasing in complexity and technical solutions useable by independents are necessary.
- Maximizing additions to the resource base in addition to converting technical resource to economic resource (i.e., accomplishing both Goal #1 and #2) needs to be accomplished through a maximum of three field efforts being conducted during any given program time period.
- Some of the technical challenges associated with unconventional gas development (see Appendix D) will require advances in state of the art stimulation and reservoir imaging technology that may be difficult to achieve within the program time frame.

#### Strategies:

- Focus the Program Prioritize to three geologic areas/basins to achieve impact. Evaluate the potential for adding technical resource and converting technical to economic resource and prioritize accordingly.
- Work with industry Involving the producer community throughout the program from the early stages of planning through field testing is essential to assure a relevant program. Independent producers have specific and unique needs. Their "hands on" involvement is a necessity for impact.
- Plan a comprehensive program including all aspects required to accomplish the goal. Geology, geophysics, formation evaluation, drilling, completion, environmental and other disciplines need to be adequately addressed.
- Conduct ongoing planning and assessment. The ability to achieve results must be constantly monitored and assessed with respect to available resources. If experimental needs within the program relative to resources (funding) dictate further prioritization be implemented, e.g. limiting focus from three areas down to two areas, this must be accomplished.

### Goal 3: Improve Resource Recovery

Develop technologies for improving unconventional resource recovery with minimum environmental impact.

#### Metric:

All technology developed within the program should be environmentally acceptable, i.e. less or no detrimental impact when compared to the techniques it replaces.

RPSEA Draft Annual Plan

41

### Objective:

Establish with initial solicitations and maintain throughout the program a requirement for all technologies developed to be at a minimum environmentally neutral relative to what they replace and more desirably an improvement. The program will encourage and favor technologies that mitigate environmental issues.

### Barriers:

- · Environmentally sound technology can add to cost and time of development.
- Environmental constraints and issues differ significantly from one area of the country to another.
- Technology developers may not be fully aware of all environmental issues or the full environmental impact of their products.

### Strategies:

- A distinct and separate environmental component to the program will be established. It will be guided by the EAG and will serve to assure environmental compliance and mitigation throughout the balance of the research efforts.
- Solicitations will emphasize the need for environmental compliance and mitigation to the extent that technical approaches that threaten the environment or increase environmental impact will be considered non-responsive and rejected.

### Goal 4: Increase Scientific and Technical Knowledge Base

Develop the R&D Program's science building capacity; develop significant industry support and participation; and develop a Program with a strong and successful technology dissemination component.

### Metric:

The capacity of the program to increase the scientific and technical knowledge base available to address unconventional resource development will be measured by patents issued and published technical papers. The program should deliver three patents by 2010. An average of ten technical papers per year should be published in professional journals and industry publications. A longer-term metric more challenging to tie directly to the program would be an increase in university enrollment and faculty staffing in scientific and engineering disciplines relevant to unconventional resource development.

### Objective:

By 2007, establish an appropriate intellectual property policy that encourages patent development and technical publications; plan and implement a technology dissemination program.

- By 2007, patent and IP policies are complete. Establish tracking mechanisms.
- By early 2008, establish a mechanism for measuring (quantifiable) producer participation in the program.

RPSEA Draft Annual Plan

42

### Barriers:

- Much of the R&D program is targeted for near term results. This will present a challenge for developing a program deep in basic science.
- Maintaining active producer involvement will be a challenge due to staff size of independent producers, their heavy workloads with drilling and other schedules, and their geographic diversity.
- IP policies can sometimes hinder product development and technology dissemination.
- The lack of stable funding for academic research in the relevant disciplines inhibits the development of a robust research infrastructure to develop new ideas and train the next generation of geoscientists and engineers who will implement new concepts.

### Strategies:

- Appropriately designed research teams will be an important program component. The correct balance of academic idea generation and solutions must be integrated with near term and effective field based research. A programmatic approach to the research as opposed to individual projects will result in required impact and build the capacity for scientific and technical support of unconventional resource development.
- Program relevancy and outreach to the producer community is the most effective mechanism for maintaining involvement and will be central to technology dissemination plans. Successful product development that independents can use will attract and maintain their involvement.
- Professional societies (SPE, SEG, AAPG, etc.) will be engaged where appropriate within the programs and will be actively sought out for technology dissemination opportunities.
- Appropriate IP policy, favoring technology dissemination (i.e., small or zero royalty requirements) will be designed and implemented. Solicitations will emphasize patents where appropriate and contracts will address patent requirements.

As discussed in the Program Impact section of this document (Section 5), a structured approach will be used to calculate the impact of the technologies developed under the program on the reserve base. This approach will also be used to refine the goals and update them as additional resource targets might be added or program funding modified.

As noted in Goal 3, an objective of the unconventional resources program is reducing the environmental impact associated with unconventional natural gas exploration and production. While success in meeting this goal may be reflected in additional domestic gas reserves and production, a more explicit measure of reduction in environmental impact is desirable. A strategy within the RPSEA EAG is development of scorecards that are unique for each ecosystem found across the country. The scorecards will be used to estimate potential/actual environmental impact of prospective/deployed new technologies. The scorecards could have different indicators for program performance in the areas such as biodiversity, air, land, water, and human health. Research funding will be used to develop and maintain the scorecard system, against which environmental progress will be tracked.

RPSEA Draft Annual Plan

43

#### Near, mid, and long term Program objectives

In order to ensure progress toward the strategic goals, near, medium, and long-term timeframes are defined. For the purpose of this program, near, medium, and long-term efforts are defined as those that produce tangible results in one to three, three to five, and five to ten years respectively. Descriptions of the primary goals of each program time element are as follows:

### Near term (2007-2010)

A primary challenge facing gas producers today is the depletion rate and high cost. Rapid decline rates require that many new wells be drilled just to maintain production. The near term program will focus on existing plays with objectives including:

- Reduce the field decline rate by development of technology making new wells more productive.
- Develop techniques and technology for faster and less expensive drilling with minimum environmental impact.
- · Reduce overall environmental impact from operations e.g., water management.

To address these objectives, activities associated with the near term will have a significant field-based component with supporting analytic work. Methods and techniques developed in this phase will be tested in the field through industry cooperative field work. This near-term research and development will be built on recent technology successes in various geographic/geologic areas and then advancing those technologies to the next level and broader dissemination of results. Near term projects will primarily focus on the later stages of any stage gate process i.e., field testing, technology dissemination and commercialization. As an example, microhole coiled tubing drilling has recently been shown to have significant impact through recent DOE programs. Another example of a relevant DOE program is the Environmentally Friendly Drilling Systems program, a collaborative effort designed to reduce environmental concerns in ecologically sensitive areas. Some of these tools and techniques could be expanded in their application through field demonstrations.

#### Mid-Term (2010-2012)

The program's mid-term objective is to identify resource targets for emerging unconventional resource plays. Emphasis again will be placed on industry cooperative field work. Identification and demonstration of low environmental impact techniques and procedures will be a priority. Working models developed through the near term program will be applied in new fields, modified as required, and documented to make the technology readily available to the industry. The measure of success will be the development of at least one new emerging resource area whereby a substantial portion of the technical resource will become a economic reserve.

#### Long-Term (2012-2017)

The long-term objectives of the programs are to develop techniques and methods for exploration and production from basins and formations where these operations have been hindered by technical, economic or environmental parameters. The program aims at identification and characterization of two or more resource-rich plays or basins with limited current activity. The goal is to provide enough information, knowledge, and methodologies to spur activity in currently undeveloped and low activity resources

RPSEA Draft Annual Plan

44

allowing access to gas that is technically not feasible to drill and produce with current technologies.

# D. Program Implementation

Planning and managing a successful research program is neither part-time work nor an adjunct to someone's business. Developing a new gas resource requires a broad and diverse group of participants. Some participants focus on generating new ideas and performing basic research. Others test concepts in the field and many participate in the dissemination and transfer of new concepts to the E&P industry. An area of past R&D program success in unconventional gas was the development of advanced technologies for gas production from coal seams. As mentioned previously, a successful R&D program resulted in coalbed methane production being developed from zero production and a hazard to coal mining to a significant source of domestic gas supply in a short period of time (Figure 3.2).

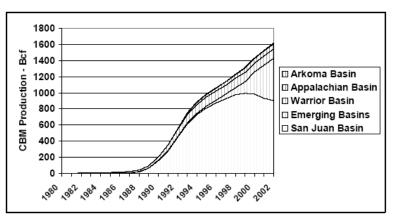


Figure 3.2 U.S. Gas Production from Coal Seams (From NPC, 2003. "Balancing Natural Gas Policy, Volume II, Integrated Report", National Petroleum Council.

Key to the success was industry participation in all stages of research and development, from concept development to field demonstration of results. In this fashion, research programs were based on industry needs, and industry experts monitored progress in a consistent manner in regular review meetings. Industry participated in field demonstrations and new technology testing activities.

This structure assured relevancy at all times while providing an effective technology transfer mechanism. Cost sharing by industry participants made it possible to embark on many otherwise cost-prohibitive field-based projects, without which early and effective technology transfer would have been impossible.

RPSEA Draft Annual Plan

45

### Criteria for a Successful E&P Research Program

The CBM research program consisted of a number of elements each closely coordinated with other elements. Program element implementation features include:

- Integrated Program Many individual projects were performed. These were not isolated projects but integrated to achieve the benefits of a program.
- Program Continuity and Funding A five-year vision with proposed funding was
  essential. This is not to say budgets are guaranteed. On the contrary, budgets were
  increased and decreased and projects initiated and terminated as necessary.
- Planning and Management Process A disciplined process of planning and decisionmaking is required. Many research projects fail and require termination; others may be technically successful, but require significant redirection to achieve program goals. Rarely are these decisions simple. Failure is acceptable and desirable if properly managed.
- Industry Participation Participation from industry to assure relevancy and to assist with technology dissemination concurrent with technology development could well be the single most important criteria. "Industry" in this case can be a producer, service company or contractor. A successful program will understand the differences of each sector and their differing business models. Industry participation in the form of gas well data, production statistics, well drilling and completion information from individual producers and wells of opportunity will also be strategic to any program. In many unconventional resources the acreage position is largely determined, so technology development benefits all and is not as great a competitive factor as it has been historically.
- Program Coordination Program coordination will be required with other entities conducting research in the unconventional gas area and the producer community, in particular the independent oil and gas producers. This will be accomplished by two primary mechanisms: formation of a research advisory body, the Unconventional Onshore PAC and TACs. The advisory committees will assure the program is relevant and non-duplicative to ongoing research at E&P companies by representation and membership from these organizations. Regularly scheduled meetings should be conducted to review research progress, select projects, review strategy and assist with technology dissemination.
- Regulatory barriers must be identified and understood early in the program development process as they have direct impact on technology solutions. As a simple example, it does no good to develop water processing technology that achieves 500 ppm chlorides if regulations require 50 ppm.
- Technology Dissemination Developing any new gas resource that is technology dependent will need a focused effort to transfer results. The final phase of a research effort is to assure full commercialization and dissemination of the body of knowledge and practices developed through the research program. While these activities are initiated early (and need to begin early) in the research program they reached a crescendo during the later stages of the program. Commercialization activities include demonstration of technologies in the field and workshops and forums for technology

RPSEA Draft Annual Plan

46

transfer. Publication of results via reports, dissemination of appropriate information to the press, presentations at industry association meetings and technology transfer meetings with individual companies are all an important part of the dissemination process.

Figure 3.3 below illustrates the components of the successful Coalbed Methane research program that led to a non-producing resource being developed through a technology program to where it is currently approaching 2 TCF of annual production in the United States.

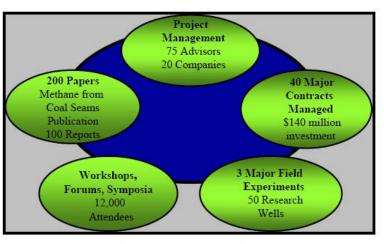


Figure 3.3 Past Coalbed Methane Research Program Elements

# E. Role of RPSEA Advisory Committees

Each RPSEA program element functions uniquely. As described in Section 1, the Strategic Advisory Committee (SAC) provides long range strategic direction to the overall RPSEA program. The PACs and TACs process, constituency, and the role in which participants engage, is different for each program element. The Unconventional Onshore program utilizes its PAC and TACs as detailed below.

# Program Advisory Committee

The RPSEA Unconventional Onshore PAC serves as the next level of advice below the SAC. It focuses on program priorities, field areas of interest, technology dissemination and provide a link to the producer and research communities, but its primary mission is project review and selection. The PAC met for its inaugural meeting February 6, 2007 in Houston, Texas. The committee is chartered for 12-15 members with ½ from the producing industry, ¼ from Universities and ¼ from the oil and gas service sector and venture capital firms. The current membership roster is included in Appendix A.

RPSEA Draft Annual Plan

47

The Onshore PAC at this inaugural meeting discussed with RPSEA and debated amongst themselves a number of topics including: unconventional onshore resource opportunities and research priorities, strategic goals, near and long term objectives, identification of barriers and issues, development of strategy and approach, and determination of benefits/impact. A summary of their findings and recommendations to RPSEA regarding the Unconventional Onshore R&D program is found in Appendix D of this plan.

## Technical Advisory Committee (TAC)

In the Unconventional Onshore program element, the solicitations will include components of an integrated effort to attack the technical challenges associated with targeted unconventional resources. The PAC will be responsible for selecting those proposals addressing issues that are most crucial to the success of the integrated program. In order to ensure that the selected proposals are of the highest technical quality, RPSEA will draw on the expertise of the specialized TACs for technical reviews.

For the Unconventional gas program the TACs will not be defined and officially convened until the technical program is underway and needs are identified. It is anticipated that these TACs will be formed, conduct their work and continue as long as needed relative to the technology area being reviewed. As the program changes and projects are completed individual TACs will be closed as new ones are formed, based on program need.

As planning for implementation of the TAC process, RPSEA has been soliciting member interest in serving on potential committees. A number of potential topics have been identified and members and others have expressed their interest. Over 100 technical experts representing all categories of RPSEA membership have expressed interest in serving on these TACs.

Table 3.2 lists the potential technical themes that may be associated with each of the targeted resources. A TAC structure aligned with these technical themes and the submitted proposals will be constructed drawing on the individuals that have expressed interest in serving on a TAC. The mix of proposals to be evaluated will determine whether discipline-oriented groups, interdisciplinary problem-focused groups, or some combination will be required.

Gas Shales	
Rock properties/formation evaluation	
Fluid flow and storage	
Stimulation	
Water management	
Coalbed Methane	
Produced water management	
Tight Sands	
Natural fractures	
Sweet spots	
Formation evaluation	
Wellbore-reservoir connectivity	
Surface footprint	

Table 3.2. Potential Technical Themes to be Reflected in TACs

#### F. Prioritized Technology Needs

The previous description and material provided thus far in Section 3 have provided a framework for the needs associated with the prioritized resources identified for the Unconventional Onshore program. This section now refines those needs into the current Annual Plan. Multiple planning exercises and workshops have been conducted over the past two years as RPSEA prepared for the unconventional gas research program. Included were a series of three workshops sponsored by The U.S. DOE's National Energy Technology Laboratory (NETL), participation in National Petroleum Council technology studies, RPSEA forums and other venues. The following Table 3.3 summarizes the primary planning exercises used in the development of this Plan.

R&D Planning Event	Date	Description
RPSEA/New Mexico Tech Unconventional Gas Technology Workshops	Summer 2002	Five Workshops Conducted with Independents in Five Regions (San Juan, Permian, Mid-Continent, Appalachia, Rockies
National Petroleum Council 2003 Natural Gas Study	Study Conducted During 2002 - 2003	Comprehensive Evaluation of U.S. Natural Gas Resource Base Including Unconventional Gas
DOE Sponsored Unconventional Gas Workshops	Summer 2005	Three Workshops Conducted with Independents (Houston, Denver, Pittsburgh)
RPSEA Member Forums	Conducted 2006 - 2007	Multiple Meetings Involving Producers and Researchers for Input on R&D programs and Program Structure
RPSEA Program Advisor Committee Meetings	Inaugural Planning Meeting February, 2007	Planning Session where Unconventional Resources and Technology Needs were Identified
National Petroleum Council Global Oil and Gas Study	Study to be Completed Early 2007	RPSEA participation on Technology and Unconventional Gas Teams

49

Table 3.3 Summary of Unconventional Gas R&D Planning Exercises Conducted Over the Past Five Years

Each of these exercises and workshops resulted in comprehensive reports that RPSEA has utilized to help formulate Unconventional Resource R&D plans. The input is summarized in detail in Appendix D. The R&D program themes developed from an analysis of this input are described in the following section.

The workshops and studies on which the Unconventional Resource Plan for FY 2007-2008 is based produced a number of common themes which may be viewed in the context of time scale, resource priorities and technology priorities. The **Unconventional Onshore Research Program Themes** described below reflect the common issues associated with unconventional gas development in the United States. In order to ensure that research funds are invested for maximum impact over the duration of the program, the near-term, mid-term and long-term time scales associated with the program must be considered as described in the following **Program Focus** discussion. A focus on particular resources as described under **Resource Priorities** will ensure that program funding is not dispersed too broadly to have the desired impact. Finally, the resource priorities and the program time scale will define a set of **Technology Priorities**, which will form the basis for the initial solicitations.

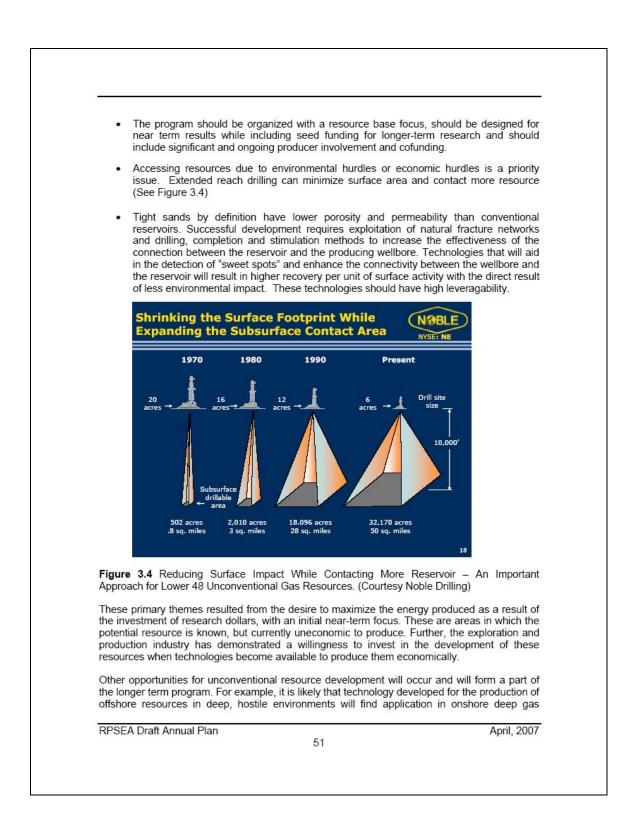
# G. Unconventional Onshore Research Program Themes

Several common themes emerged from the workshops and studies which form the nucleus of the Unconventional Gas Plan for FY 2007-2008.

- Unconventional gas is a large, technically difficult United States resource that is in need
  of a targeted research program to convert technically recoverable resource to economic
  production. The primary resources include: Tight Gas Sands, Coalbed Methane, and
  Gas Shales.
- All three resources are important but gas shales, the most difficult and least developed, was identified as a top priority. All three resources should be addressed and particular focus placed on leveraging technology across each resource.
- Gas shales, despite recent development such as the Barnett shale, are perhaps the
  most poorly understood unconventional gas resource type. In fact, uncertainties in
  resource evaluation approaches make it difficult to reliably estimate the size of the
  potential resource base associated with gas shales. Increasing our basic understanding
  of the factors governing fluid flow and storage in shales, combined with the development
  of appropriate production methods, will allow gas shales to make a significant, reliable
  and sustained contribution to the U.S. energy supply picture.
- Environmental issues and impact should be part of all aspects of technology development. In particular, water management issues surrounding coalbed methane and gas shales development should be a priority.
- The water production associated with coalbed methane has proven to be an impediment to the development of coalbed methane resources, even when the quality of the produced water is quite high. The development of methods for reducing the amount of water produced, as well as improved treatment would increase the opportunity for coalbed methane production and could be leveraged across gas shales.

50

RPSEA Draft Annual Plan



reservoirs. As the program develops, opportunities for investment in resources with a longer development horizon will be identified and included in the program.

# H. Program Focus

The R&D program will focus on three types of unconventional gas resource plays:

- Existing Play Active Development Drilling and Production
- Emerging Gas Play Formations, depth intervals, or geographic areas from which there
  has been limited commercial development activity and very large areas remain
  undeveloped.
- Frontier Area Formations, depth intervals, or geographic areas from which there has been no prior commercial development.

The resource and technologies priorities discussed below should be viewed in the context of these play types. The portion of the program devoted to existing plays will be aimed at producing results in the near-term time frame (2007-2010) and will focus on the application of existing or late-stage development technology in resources of current industry interest. Significant portions of the mid-term (2010-2012) program will be aligned with emerging resources, where the time scale will allow for some development of targeted technology, as well as novel applications of existing technology. For the emerging resources portion of the program, the specific resources to be targeted will depend upon the industry interest that develops as relevant new technologies move through the development cycle. The longer-term portion of the program (2012-2017) will focus both on frontier resources and earlier stage research and technology development. In order to lay the ground work for the longer-term, the program will include a component of funding for research that is not expected to yield results in the near to mid-term or is directed toward frontier resources with significant potential.

The resource and technology priorities summarized below are examples of the priorities determined at the time of the preparation of the plan (2007). While they are particularly relevant for the near-term program, and it is likely that field-based studies will focus quite early in the program on specific resource areas and technologies as outlined below, the priorities may be expected to evolve as the program progresses.

The unique properties and significant potential resource base associated with shales dictate that a significant effort be directed toward developing the technology necessary to understand and develop this emerging resource. Additionally, technologies that diminish the environmental impact of gas development or are directed toward exploration and production in tight formations will impact all potential unconventional gas resources. Technologies developed under the program will be mapped across all resources, irrespective of the initial area of resource application. Through this effort, technologies targeting a specific resource will find application in other regions of the country and for other resources, leveraging the R&D investment to the greatest extent possible.

RPSEA Draft Annual Plan

52

# I. Resource Priorities

Planning activities and other exercises have led to a prioritization of resources for the initial program. As indicated earlier, three categories of research; existing plays, emerging plays and frontier areas are identified with the priority plays noted for gas shales and tight gas sands. The specific play areas identified in Table 3.4 are examples of plays in which significant industry interest is likely to result in rapid investment in the application of R&D results to increase domestic production.

Once the program is established, it is anticipated that equal weighting will be given to existing and emerging gas plays with 45% of the program going to each category. The remaining 10% will focus on frontier areas. As discussed earlier, the 2007-2008 program is designed to have near term impact necessitating the emphasis on existing/emerging plays.

Table 3.4 identifies the resource/play priority by category.

Category	Program Balance	Priority Gas Shales	Priority Tight Sands
Existing Plays	45%	Barnett	Green River
		Appalachian	South Texas
			Uinta
Emerging Plays	45%	Permian	Piceance
		Woodford-Oklahoma	Uinta Basin - Deep
		Trenton-Black River	Piceance Basin - Deep
Frontier Area	10%	Permian-Woodford	Western Oregon
		Green River	Washington

#### Table 3.4 Resource Area Priorities

Discussion around the topic of coalbed methane identified it as an important resource and in need of focused research as with the other resources. This is to be achieved through several steps:

 Leverage all technologies across all resources including coalbed methane. In particular, environmental projects associated with water management will be targeted for CBM applications.

RPSEA Draft Annual Plan

53

- Field activities in the Rockies and Appalachian areas will encounter all three resources. As a result, technology development should and will address the unconventional "resource package" including CBM.
- The resource priority identified in Table 3-4 is an initial prioritization. Planning and program adjustments will be conducted on an ongoing basis. Opportunities for greater CBM emphasis as warranted will exist.

# J. Technology Priorities

Planning exercises were also conducted for technology areas. Table 3.5 is a list of specific technology issues associated with particular unconventional gas resources. The focus was to identify the technology issues associated with the resources identified. No attempt was made to identify the solutions to these issues; a function to be left to the research proposed through the solicitation process. This portfolio of issues will be drawn upon as specific solicitations are prepared for targeted resources.

Technology Issues	Tight Gas Sands	СВМ	Gas Shales	Priority Area
Reservoir Characterization				
Permeability/producibility in tight formations: controls, distribution and prediction	х	Х	Х	Р
Gas storage in shales: mechanisms and controls			Х	
Fracture characterization in shales and tight sands	Х		Х	
Coalbed methane permeability				
Seismic imaging of complex structures	Х	Х	Х	
Drainage areas – radial or elliptical	Х	Х	Х	
Geologic/geochemical controls on shale properties			Х	Р
Analytic models for desorption, gas/condensate behavior		Х	Х	Р
Advanced formation evaluation tools and methods	Х	Х	Х	
Technology for development of thin gas stringers	Х	Х	Х	
Core sampling and measurement procedures				
Review public data with "new eyes" (data mining)	Х	Х	Х	
Identification of "free gas" versus shale gas			Х	
Drilling and Completion				
Best practices/optimized production methods; environmental, drilling, completion, stimulation	Х	Х	Х	
Stimulation: design and modeling	Х	Х	Х	Р
Formation damage prevention and mitigation	Х	Х	Х	
Low impact/high performance drilling	Х	Х		
Real time drilling data acquisition	Х	Х	Х	
Drill bits for less wellbore damage				
Application of coiled tubing and Microhole technology		Х	Х	Р
Horizontal/directional drilling technology		Х	Х	
Multi-lateral drilling		Х	Х	Р

RPSEA Draft Annual Plan

54

Technology Issues	Tight Gas Sands	СВМ	Gas Shales	Priority Area
Real time data gathering while drilling	Х	Х	Х	
Application of reverse circulation drilling				
Environmental				
Surface disturbance including well sites and roads	Х	Х	Х	Р
Air quality related to oil and gas operations	Х	Х	Х	
Groundwater quality, Produced Water clean-up	Х	Х	Х	Р
Impact of oil and gas operations on wildlife	Х			
Cuttings Disposal and Waste Management	Х	Х	Х	
Water Management				
CBM – surface discharge; soil chemistry issues,		Х		
treatment limits				
CBM – treatment and beneficial use		Х		P
Water shutoff: improved chemical treatments		Х	Х	
Improved re-injection methods				
Cost effective application of reverse osmosis or alternative desalinization methods		Х		
Inhibiting water production from fractures without impeding oil or gas production		Х	Х	Р
Identify new sources of water for oil and gas operations	Х	Х	Х	
Cost effective and reliable downhole separation methods		Х	Х	
Pumping large volumes of water/fines for CBM		Х		Р
Resource Evaluation				
Classify what reservoirs work and why	Х	Х	Х	Р
Improved methods to learn from drilling results and identify sweet spots				
Natural fracture importance and detection	X	Х		
Pressure measurement in low-perm rocks; core analysis, define the plumbing system	X		Х	
How to model shales the way we model sands – materials + fluids + chemistry			Х	Р
~1				

 Table 3.5 Technology Challenges and Issues Associated with Unconventional Gas

# K. Coordination with complementary NETL program

The 2007-2008 RPSEA program is focused on developing unconventional gas from shales and tight sands, and addressing produced water issues associated with coalbed methane development, primarily in existing and emerging resource areas. The NETL complementary program will be focused on longer-term technology developments that might be applied in other unconventional resources, such as onshore deep gas. While it is anticipated that approximately

RPSEA Draft Annual Plan

55

10% of the RPSEA program funding will be devoted to technology aimed at frontier resources, there may be additional opportunities through the RPSEA program to evaluate the potential for the application of results from the NETL program in emerging and frontier resources. RPSEA will coordinate with NETL management and researchers, as well as the RPSEA advisory structure, to identify opportunities where work conducted under the RPSEA program might facilitate the introduction and enhance the impact of technologies developed through the NETL program.

# L. RPSEA Unconventional Resources Planned Solicitations

RPSEA plans to issue multiple solicitations throughout the period covered by the FY 2007-2008 Annual Plan. The initial solicitation will cover the areas of Gas Shales, Tight Sands, and Water Management in Coalbed Methane and Gas Shales. As the R&D program gets underway in a particular region or resource area, RPSEA anticipates that R&D issues not initially identified may develop resulting in the need for additional solicitations. Solicitations will reflect the desire to establish a balanced research portfolio to reflect an appropriate mix of science, enabling, enhancing and "Grand Challenge" projects.

A simple example can be described around water issues in the Barnett shale. The exact type of water and issues surrounding water usage and recycle were not understood until significant development and operations had been undertaken. The ability to identify all issues related to drilling, completion, environmental, etc., a priori is near impossible. Therefore, RPSEA will use a flexible approach issuing solicitations as needed based on need.

As the program is initiated, early solicitations will be broad in scope, allowing a broad range of research topics addressing key issues to be considered. The Objective, Goal, Description and Scope for each of the areas of interest for the initial planned solicitation are summarized below. A more complete description of the solicitation process is included in Appendix B. As the program matures, subsequent solicitations will address more detailed and specific problems, building on earlier program successes It is also anticipated that the RPSEA management team may need to form research teams to effectively address individual problems. Past R&D experience has shown that the best entity to perform a specific scope of work does not always exist and must be developed.

### 1. Area of Interest: Gas Shale

Development of Existing and Emerging Gas Shale Plays

### Objective:

Develop tools, techniques and methods that may be applied to substantially increase commercial production and ultimate recovery from the established gas shale formations (priority 1) and accelerate development of emerging and frontier shale gas plays (priority 2.)

### Goal:

Increase the technically recoverable resource base associated with gas shales and the size of the economically recoverable gas shale resource by reducing environmental impact and costs associated with gas shale development.

RPSEA Draft Annual Plan

56

### Description:

A significant fraction of the natural gas stored in most producing shale formations is sorbed onto shale particles rather than occupying the natural fracture system. Natural gas flowrates from the shale into the wellbore are too low to render the wells economical and certain production stimulation applications (primarily hydraulic fracturing) are needed to increase the rate to commercially acceptable levels. Although specially designed drilling and completion techniques have resulted in high production rates from the fracture system is very slow, production rates decline rather quickly to below commercially sustainable rates. As a result, it is estimated that up to 90% of the gas in place remains as unrecoverable.

Shale reservoirs often require stimulation through hydraulic fracturing or other methods to increase permeability. Considerable volumes of water and other fluids may be used during stimulation operations, and these fluid volumes may ultimately be returned to the surface. Stimulation methods that require less fluid to be injected and ultimately produced to the surface would be beneficial, as would improved methods for the treatment and disposal of fluids brought to the surface during stimulation operations.

Recent development of the prolific Barnett shale in Forth Worth basin, coupled with the high market price for natural gas, has raised the industry's interest in other shale plays such as the Permian basin with Barnett and Woodford shales of west Texas and Lewis and Mancos shales in the Rocky Mountain region. The fundamental difference between the emerging gas shale plays such as the southwest Texas Barnett and the established plays such as the Forth Worth Barnett lies in the fact that emerging gas shale resources have not been fully characterized, reliable estimates of gas in place are not available, and the production potential is unknown. As a result, serious capitalization by the industry faces unknown economic risks.

The success at the Barnett play was achieved after nearly fifteen years of study, experimentation, and field trials. It is the purpose of this program to accelerate this process for emerging plays by building on the past success to use the knowledge gained and the approaches developed at successful sites, while maximizing the learning from failed approaches.

It is anticipated that the greater portion of research and development efforts in the earlier years will be focused on resource characterization resulting in reliable reserve estimates, geologic and geophysical studies for fracture delineation and sweet spot detection, and development of drilling and completion techniques. In addition, significant efforts will likely be devoted to basin and reservoir studies that will ensure that promising emerging and frontier resources are positioned to contribute to meeting program goals in later years. Additionally, some portion of the effort is expected to be devoted to longer-term research on some of the key issues identified below, with the potential to yield novel solutions leading to application in the later years of the program.

Other factors hindering commercial production from gas shale formations are the high initial capital expenditure for drilling and completion, environmental concerns, large

RPSEA Draft Annual Plan

57



- · Development of efficient and safe water management schemes.
- Extending the commercial life of a producing well through reduction of the initial drilling and completion costs, elimination of workovers and recompletions, as well as reduction of production costs particularly those associated with water disposal and management.

#### Deliverables:

Anticipated deliverables from worked performed under this solicitation include but are not limited to the following:

- Reports including detailed process, procedures, software, manuals, and guidebooks and the like documenting the success or failure, and clearly explaining the causeand-effect rationale for the observed results. Identification of analogous plays where the same procedures can be implemented.
- For projects involving innovative and commercially producible hardware, software, or processes, early identification of commercialization path will be imperative.

#### Technology Transfer:

Effective technology transfer will be essential and is considered a highly valued deliverable from the work. Early and continued producing and service company participation, and cooperative field work have been a key element of success in the past and should be pursued. Other technology transfer efforts include preparation and presentation of technical papers, workshops, and seminars. The researchers may be required to create and maintain open access web-based training facilities with an appropriate level live supervision. RPSEA will maintain a publicly accessible web page that will house all reports and data resulting from the work. Research contractors shall be required to submit reports and data in electronic format for immediate access by the industry, co-researchers, all academic and technical institutions and individual researchers and consultants.

### 2. Area of Interest: Water Management

Managing the Produced and Utilized Water Associated with Coalbed Methane and Gas Shale Production.

#### Objective:

Develop tools, techniques and methods that may be applied to facilitate the development of coalbed methane and gas shale resources through improving the management of subsurface water brought to the surface as a result of production and minimzing the impact of local water utilization during operations.

#### Goal:

Decrease the water volume subject to surface disposal as a result of development of a targeted resource. The reduction in disposal requirements may be achieved through a reduction in produced water volumes, development of improved subsurface injection

RPSEA Draft Annual Plan

59

technology or development of a sustainable beneficial use approach, which in turn will minimize local water usage.

### Description:

Water is associated with coalbed methane and gas shale production in all geographic areas. Even in cases where the water quality is excellent, introducing produced water to the surface environment has consequences. Methods of treating and handling produced water that result in sustainable beneficial use or reinjection into the subsurface at a cost that does not impede development of the associated gas resources must be developed.

### Scope:

Proposal solicitations in the water management area will request proposals for development of tools, techniques and methods that may be applied to substantially decrease the environmental impact of produced and used water associated with coalbed methane and gas shale development. The concepts may include but will not be limited to the following areas:

- · Develop methods for the treatment and sustainable beneficial use of produced water.
- · Develop methods to deal with produced water and control fines.
- · Develop techniques to minimize the volume of water produced to the surface.
- Develop approaches for improved treatment, handling and disposal of fluids produced to the surface.
- Extend the commercial life of producing coalbed methane and gas shale wells through reduction of the initial drilling and completion costs, elimination of workovers and recompletions, as well as reduction of production costs particularly those associated with water disposal and management.
- Thin bed coal seams require a unique approach for both drilling and completion. Develop methods effective for thin beds.

#### Deliverables:

Anticipated deliverables from worked performed under this solicitation include but are not limited to the following:

- Reports including detailed process, procedures, software, manuals, and guidebooks and the like documenting the success or failure, and clearly explaining the causeand-effect rationale for the observed results. Identification of analogous plays where the same procedures can be implemented.
- For projects involving innovative and commercially producible hardware, software, or processes, early identification of commercialization path will be imperative.

#### Technology Transfer:

Effective technology transfer will be essential and is considered a highly valued deliverable from the work. Early and continued producing and service company

RPSEA Draft Annual Plan

60

participation, and cooperative field work have been a key element of success in the past and should be pursued. Other technology transfer efforts would include preparation and presentation of technical papers, workshops, and seminars. The researchers may be required to create and maintain open access web-based training facilities with an appropriate level live supervision. RPSEA will maintain a publicly accessible web page that will house all reports and data resulting from the work. Research contractors shall be required to submit all their reports and data in electronic format for immediate access by the industry, co-researchers, all academic and technical institutions and individual researchers and consultants.

### 3. Area of Interest: Tight Sands

Development of Existing and Emerging Gas Plays in Tight Sands

### Objective:

Develop tools, techniques and methods that may be applied to substantially increase commercial production and ultimate recovery from established tight gas sand formations (priority 1) and accelerate development of emerging and frontier tight gas sand plays (priority 2).

### Goal:

Increase the technically recoverable resource base associated with tight gas sands and the size of the economically recoverable tight gas sand resource by reducing environmental impact and costs associated with tight gas sand development.

### Description:

While tight gas sands represent the bulk of domestic unconventional gas production, many tight gas resources remain uneconomic. In general, natural gas flow from tight gas formations into wellbores is too low to render the wells economical and certain production stimulation applications (primarily hydraulic fracturing) are needed to increase the rate to commercially acceptable levels. Natural fracture systems and other areas of enhanced permeability that can increase gas production are difficult to identify prior to drilling, resulting in a higher than desired number of uneconomic or marginally economic wells. Although specially designed drilling and completion techniques may result in high initial production rates from the fracture system, low matrix permeability causes production rates to decline rather quickly to below commercially sustainable rates. As a result, it is estimated that significant portions of the gas in place remain unproduced.

Operations associated with drilling and producing tight sand reservoirs have some degree of impact on surface land characteristics. This impact may be minimized by increasing the volume of reservoir that may be accessed from a single surface location or by decreasing the "footprint" associated with each individual surface location. This issue is particularly critical in tight reservoirs in which each subsurface reservoir penetration may drain a relatively small portion of the reservoir. Advanced drilling, completion and stimulation methods have the potential to both increase the environmental impact associated with each location.

RPSEA Draft Annual Plan

61

It is anticipated that the greater portion of research and development efforts in the earlier years will be focused on resource characterization resulting in reliable reserve estimates, geologic and geophysical studies for fracture delineation and sweet spot detection, and development of drilling and completion techniques. In addition, significant efforts will likely be devoted to basin and reservoir studies that will ensure that promising emerging and frontier resources are positioned to contribute to meeting program goals in later years. Additionally, some portion of the effort is expected to be devoted to longer-term research on some of the key issues identified below, with the potential to yield novel solutions leading to application in the later years of the program.

### Scope:

Proposal solicitations in the tight gas sands program area will request proposals for development of tools, techniques and methods that may be applied to increase commercial production and ultimate recovery from established tight gas sand formations (priority 1) and, accelerate development of emerging and frontier tight gas plays (priority 2.) The concepts may include but will not be limited to the following areas:

- Determination and quantified characterization of geologic, geochemical, and geophysical, and operational parameters that differentiate high performing wells from poor performers and using the knowledge thus obtained for design of operations to counter the effects of the local parameters that hinder commercial production in the poor areas.
- Accurate delineation of the natural fracture system for guiding horizontal wells to intersect a large number of open fractures.
- · Development of extra-extended single and multi-lateral drilling techniques.
- Development of steerable hydraulic fractures.
- Development of suitable fracturing fluids and proppants; e.g., non-damaging fluids and/or high strength low density proppants.
- Development of drilling and completion techniques that eliminate or minimize environmental impacts of drilling and completion operations; e.g., single pad multiple well similar to offshore operations.
- Develop advanced drilling, completion and/or stimulation methods that allow a greater volume of reservoir to be accessed from a single surface location.
- Develop drilling, completion and stimulation methods that decrease the environmental impact associated with each surface location
- · Development of efficient and safe water management schemes.
- Extending the commercial life of a producing well through reduction of initial drilling and completion costs, elimination of workovers and recompletions, as well as reduction of production costs, particularly those associated with water disposal and management.

RPSEA Draft Annual Plan

62

### Deliverables:

Anticipated deliverables from worked performed under this RFP include but are not limited to the following:

- Reports including detailed process, procedures, software, manuals, and guidebooks and the like documenting the success or failure, and clearly explaining the causeand-effect rationale for the observed results. Identification of analogous plays where the same procedures can be implemented.
- For projects involving innovative and commercially producible hardware, software, or processes; early identification of commercialization path will be imperative.

### Technology Transfer:

Effective technology transfer will be essential and is considered a highly valued deliverable from the work. Early and continued producing and service company participation, and cooperative field work have been a key element of success in the past and should be pursued. Other technology transfer efforts would include preparation and presentation of technical papers, workshops, and seminars. The researchers may be required to create and maintain open access web-based training facilities with an appropriate level live supervision. RPSEA will maintain a publicly accessible web page that will house all reports and data resulting from the work. Research contractors shall be required to submit all their reports and data in electronic format for immediate access by the industry, co-researchers, all academic and technical institutions and individual researchers and consultants.

RPSEA Draft Annual Plan

63

# Section 4

# SMALL PRODUCER PROGRAM ELEMENT

# A. Small Producer Program Element Mission

The Small Producer program element shares the overall program mission to increase the supply of domestic natural gas and other petroleum resources through reducing the cost and increasing the efficiency of exploration for and production of such resources, while improving safety and minimizing environmental impact, with a specific focus on addressing the technology challenges of small producers.

# B. The Small Producer

EPACT requires that all awards under the Small Producer program element "shall be made to consortia consisting of small producers or organized primarily for the benefit of small producers". All solicitations issued will include the requirement that proposals be submitted by a consortium consisting of two or more entities participating in a proposal through prime contractor-subcontractor or other formalized relationship that ensures joint participation in the execution of the scope of work associated with an award. Simple consortia are planned that include simple partnering agreements with each consortium highly encouraged to have a minimum of one small producing company participating. A small producer is defined as a U.S. Company producing less than  $\leq 1000$  BOEPD. The primary focus of the program will be technology development in mature oil and gas fields with the objective of extending the life and ultimate recovery of the fields.

There are thousands of independent oil and natural gas producers across the United States. Independent producers develop 90 percent of domestic oil and gas wells, produce 68 percent of domestic oil and produce 82 percent of domestic natural gas (IPAA). Independents have been responsible for all of the major onshore discoveries since 1990. A recent analysis has shown that independent producers are investing 150 percent of their domestic cash flow back into domestic oil and natural gas development—borrowing funds to enhance their already aggressive efforts to find and produce more energy. According to data from the Energy Information Administration (2006), approximately 15% of the nation's oil production comes from the well over 10,000 small producers whose production averages less than 1,000 barrels per day, who in 2005 produced over 250 million BO.

The domestic "upstream" part of the petroleum and natural gas industry – exploration and production or E&P – is characterized by thousands of companies operating in over 30 states. Overwhelmingly, these "independent" explorationists and producers receive revenues only from these upstream activities. Most employ fewer than 20 employees, but collectively, they are critical to future domestic supply. These small producers in particular are focused on maximizing the value of the assets they currently hold. The desire of small producers to extract the maximum value from their asset base is precisely aligned with the general goal expressed in

RPSEA Draft Annual Plan

64

paragraph (a) of Section 999B of EPACT "to maximize the value of natural gas and other petroleum resources of the United States".

Domestic petroleum and natural gas production has changed over the years, particularly since the mid-1980s. Maturing production areas in the lower 48 states and the need to respond to shareholder expectations have resulted in major integrated petroleum companies shifting their exploration and production focus toward the offshore United States and foreign countries. More and more, these large companies must rely on large producing fields that are found only in frontier areas. Consequently, domestic production in the lower 48 states is an area where the role of independents is increasing. For example, the independent share of the lower 48 states petroleum production has increased from 45 percent in the mid-1980s to over 60 percent by 1995; these states, despite their mature fields, still account for 60 percent of domestic oil production.

Finally, the fundamental uniqueness of independent producers and their role in supplying the nation's energy must be recognized and addressed. The price instability of the past four years demonstrates the scope of this challenge. Failure to respond to the low prices of 1998-99 has resulted in the loss of 700,000 barrels per day in domestic production – largely from the permanent closure of marginal wells that become uneconomic at low prices. Cuts in capital investment led to higher oil and natural gas prices in 2000-2001. As the nation now grapples with questions of national security, it cannot afford further losses in domestic oil production and reduced domestic capital spending to find and produce natural gas. The United States needs to recognize the needs of the small independent producer along with the maturing nature of our domestic oil and gas resources. Technology to assist the small producer in developing mature resources is the primary focus of the RPSEA small producer program.

# C. Resource Opportunities and Priorities

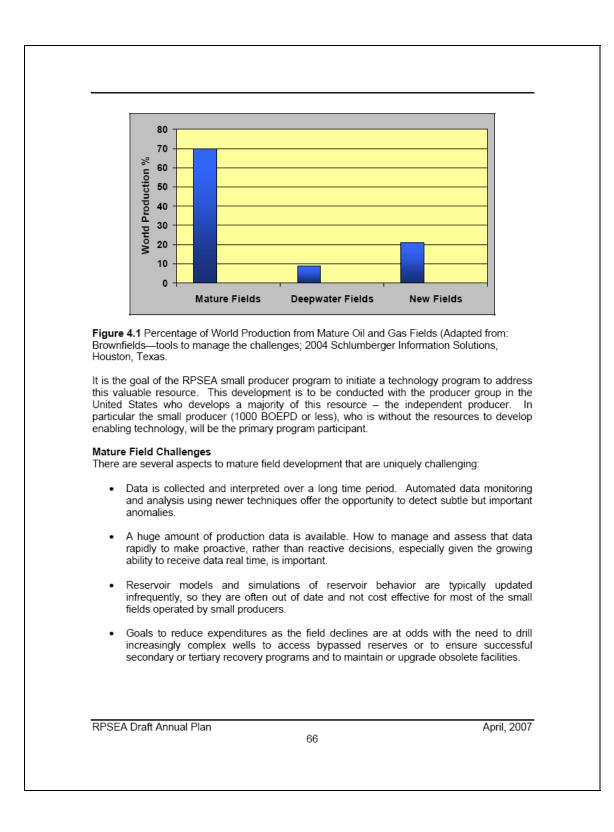
Current studies estimate that oil and gas from mature assets will account for more than one-half of the global energy mix for the next 20 years, and probably much longer. It is imperative that the industry address the important issues of mature asset development and continue to develop the technology that will drive those developments.

Mature oil and gas fields are defined as those in a state of declining production or reaching the end of their productive lives. They are typically over 30 years old. They are important in that they account for 67 to 72 percent of world production and, therefore, represent a significant resource to provide future production while utilizing existing infrastructure. In the United States in 2005, marginal wells produced 17% of domestic oil and 9% of the natural gas. The technically recoverable resource for this category has not been adequately characterized. DOE estimates however that two thirds of oil production remains after conventional production and half of that is at depths less than 5000 feet. This remaining discovered resource is estimated to be greater than 400 billion barrels of oil located in mature geologic basins in the U.S.

Mature fields were brought on stream decades ago, and in many cases, new technology has not been applied to them. The goal has been to maintain production with little investment, but this is changing due to increased demand.

RPSEA Draft Annual Plan

65



	s need to be holistic in nature, encomp nce access to appropriate facilities	
have the resour service compan	elds have been sold to and are operat rces or the technical expertise to full ies have by and large abandoned n rgins, creating a technical service gap.	y develop these fields. The larg nany of these areas in pursuit of
wells (infill drillin groundwater, mi surface casing a less expensive r	e depleted reservoirs is a significant of ng) and applying underbalanced drillin inimize environmental impact to the sit and poor cementing. There are signifi- rigs. The cost of drilling and re-drilling e known resources.	g. There is a challenge to protect e and mitigate the problem of poor cant needs for smaller, faster an
challenges of h	rovide a primary area for the seque andling CO <sub>2</sub> and its injection must be while increasing hydrocarbon recover mics attractive.	be addressed. The opportunity t
ultimate recover	ting expenses and improved practice ry. In many smaller fields with only I approach to increasing reserves and	a few wells, reducing cost is the
that can increase oil a impact of drilling and co that can extend current	dentify and effectively demonstrate co and gas production in existing fields ompletion operations. In the mid-term, production limits, produce more gas t nt environmental issues will be importa	while reducing the environment development of new technologie brough existing infrastructure, and
technology bundles, ca Improving operational p of faith. There are mar	these areas, in conjunction with the an make the mature field business processes through the use of new tech ny examples of how applying the right to dramatic improvements in production	more profitable and sustainable nology does not have to be a lea ht tool set, along with changes in
the U.S. lower 48 fields which the major compa	rge and operated by major companies are operated by small producers and anies show little interest. Some of t addressed by a focused R&D prog oducers.	the opportunities are of the size in he challenges faced by the sma
spanning the life of the Good information mana answer to optimizing surveillance modes to a	racteristics of a mature field is the field, from the original pressure test d agement practices can make data ac production in mature fields is to m a proactive analysis mode. The challen rotocols and tools useable by small pro	lata to the current producing rates ccess easy, reliable and fast. The nove from purely monitoring and nge is to know what to analyze and
RPSEA Draft Annual Pla	an	April, 200

Typically, in an effort to maximize recovery from a mature field, some type of drilling or well intervention program is needed, whether to access bypassed reserves or to facilitate a more effective secondary recovery program. At this stage of the field life, the challenge is to maximize the cost effectiveness of each of these operations. Several technology enablers contribute to this goal. One of the key challenges in designing complex wells is to get improved interdisciplinary collaboration between engineering and geosciences.

Being able to run multiple scenarios of the whole system from reservoir to facility with full risk and cost implications is critical. Since the production facilities and their capabilities play a large role in mature field success, they must be included. One of the key challenges is optimizing production from existing fields while the facilities are still in good working order. The key in this area is to be able to practically model 'what-if' scenarios for additional wells and production. Without an integrated workflow and supporting software, field-level economic evaluations can be onerous. Tools to support these activities must be tailored to small producer needs.

Significant improvement in the ability to manage mature assets can be realized through the application of appropriate technology and embracing applicable new working practices. This extends the lives of the fields, increases ultimate recoveries and adds to the nation's reserve base.

# D. Strategic Goal

The strategic goal of the small producer program element is to achieve a positive benefit to the U.S. energy consumer through adding to the reserve base associated with mature fields operated by small producers an amount of new reserves equal in value to ten times the R&D investment in the small producer program element over the course of the program. These reserve additions will result from increasing the recovery factor, applying technology to make economically marginal resources economic and decreasing the impact of development in environmentally sensitive areas.

In order to maximize the impact of the program on increasing the value of the assets held by small producers, a key feature of the program is the collection of inputs from a Research Advisory Group (RAG) of small producers who will focus on identifying, targeting, and prioritizing specific technology needs. This advisory group will also provide a key communications focal point for encouraging the formation of the requisite research consortia.

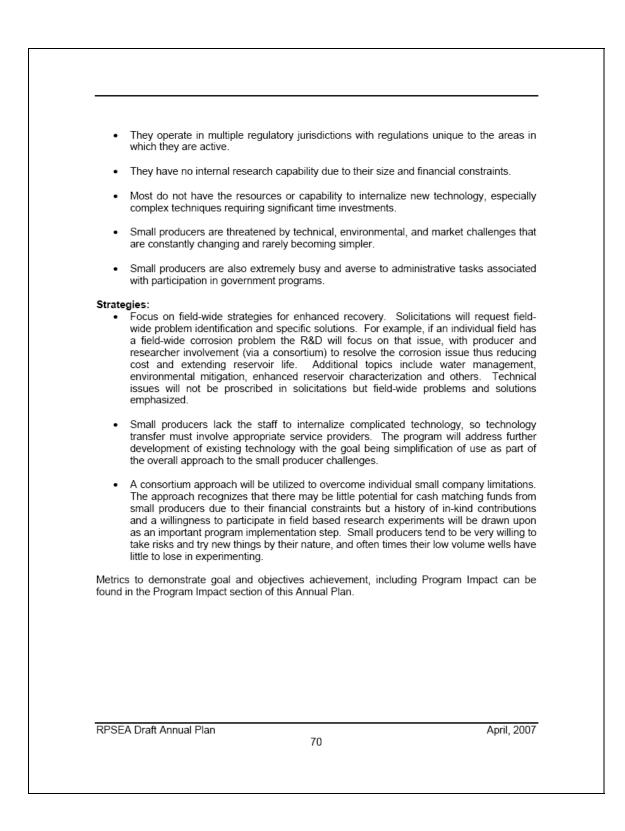
The program will be near term in nature. It is anticipated that research contracts and deliverables will have a 1-3 year timeframe. The program strategy within the small producer area is not focused on the development of new technology from scratch but rather the adaptation of existing technology for use by the small producer. This will include off-the-shelf technologies that require modification for effective utilization by the small producer. The program does not preclude development of entirely new techniques or approaches but any proposed will need to fit the near term timeframe for development.

Technology themes include:

RPSEA Draft Annual Plan

68

•	Development of approaches and methods for water management, including produced water shutoff or minimization, treatment and disposal of produced water, fluid recovery, chemical treatments and minimizing water use for drilling and stimulation operations.
•	Development of methods for improving the oil and gas recovery factor.
•	Development of techniques that will extend the economic life of a reservoir.
•	Development of methods to reduce field operating costs, including reducing productior related costs as well as costs associated with plugging and abandoning wells and wel site remediation. Consideration will be given to those efforts directed at minimizing the environmental impact of future development activities.
	- New reserves
	ve a 10 to 1 ratio for new reserves to R&D investment for the small producer program.
Objec	tives:
•	Develop technologies that will aid small producers to maximize the value of their mature asset base by increasing production and recovery factor and improving the economics associated with currently marginal resources associated with that asset base. Achieve a projected 10 to 1 benefit to cost ratio by year two and maintain or exceed that ratio throughout the program.
•	Focus the program on overall field strategies and technologies as opposed to wellbore specific problem areas. Technology areas include overall water management, extending field life, environmental mitigation, corrosion management and reduced operating costs.
•	Include a highly leveraged technology transfer component, which requires collaboration with existing successful technology transfer organizations, as well as communicating this information to as many small producers as possible through numerous media preserving a primary objective of technology development.
Barrie	
	mall producers present a unique set of challenges that limit their ability to develop and new technology. These include:
•	The over 10,000 small producers are dispersed around the country, operating in over 30 states.
•	They have limited access to capital and rely heavily on their own company cash flow and risk averse bank debt to finance projects.
•	They have a shortage of engineers, geologists and landmen. These professionals are spread thin with multiple responsibilities for multiple fields.
•	A small producer who develops technology may not have sufficient fields or wells over which to amortize the cost and risk.
RPSE	A Draft Annual Plan April, 2007 69



# E. Small Producers Technology Program

The following section describes the FY 2007-2008 program and technology challenges for the Small Producer program element. As discussed above, the program will focus advancing technology and increasing the production from mature fields operated by small producers through the application and development of technologies to decrease operating cost and increase recovery from such fields and extend their producing life. The planned program is intended to maximize the contribution of the mature hydrocarbon assets held by small producers to the nation's energy supply, while minimizing the environmental impact associated with production of these resources, which reside in areas already subject to energy development. The predominate developer of the program that technologies developed be usable by this industry segment.

## F. Role of RPSEA Advisory Committees

### Small Producers Research Advisory Group

The Small Producer program will receive guidance from a Small Producer Research Advisory Group (RAG) consisting of industry and academic representatives that are closely tied to the national small producer community. The initial membership of the group is given in Appendix A. The RAG will follow project's progress, plans and results and especially tech transfer. All projects will be reviewed by the RAG semi-annually.

While the RAG will be responsible for directing the Small Producer program, the Unconventional Onshore PAC will remain responsible for oversight of the entire onshore program, which includes the small producer program element. The RAG will interact with the Unconventional Onshore PAC through RPSEA Onshore VP and through its chairman who will hold a seat on the Unconventional Onshore PAC reserved for a representative of the Small Producer RAG. Strong communication between the RAG and the Unconventional Onshore Program will be required, as will effective communication between the RAG and the nationwide small producer communities.

### Technical Advisory Committees (TAC)

While the Small Producer RAG will be the body primarily responsible for the management of the selection process for awards under the Small Producer program, the RAG will draw on the expertise of the specialized Unconventional Onshore TACs. These TACs will be available to provide in depth technical reviews on proposals that may fall outside the scope of the expertise present on the RAG. As directed by the RAG, TACs will also review the progress and outcome of the research, providing direction and insight.

## G. Prioritized Technology Needs

The Small Producer program has been able to draw on the input from the exercises and workshops described in the Unconventional Onshore section of this plan, as well as specific events aimed at small producers conducted by RPSEA members New Mexico Tech and West Virginia University. The overarching theme expressed by small producer representatives at

RPSEA Draft Annual Plan

71

these events is the need for technology which allows them to maximize the value of the assets that they currently hold. The hydrocarbon assets held by independent producers in the U.S. represent a known potential resource that can be exploited through application of appropriate technology that leverages existing knowledge and infrastructure without expansion of oil and gas development into frontier areas.

Following is a description of the planned Small Producer program, directed toward the specific requirements associated with the theme of Advancing Technology for Mature Fields.

### H. Technology Challenges of Small Producers Research Program

With consideration given to the extensive planning and data gather activities and workshops conducted over the past three years, including input from advisory bodies and industry forums, RPSEA will implement the Small Producers R&D program with the following as goals, objectives, priorities, timing and expected outcome.

The Technology Challenges of Small Producers Research Program will include the following:

### Goal:

Provide a positive benefit to the U.S. energy consumer through adding to the reserve base associated with mature fields operated by small producers a projected amount of new reserves equal in value to ten times the R&D investment in the small producer program element over the period 2007-2010. These reserve additions will result from increasing the recovery factor, applying technology to make economically marginal resources economic and decreasing the impact of development in environmentally sensitive areas.

#### Objective:

The program objective is to increase the contribution to U.S domestic energy production from small producers by addressing the technology challenges that will maximize production from the resource base associated with small producers while minimizing environmental impact.

#### Scope:

The program will be directed towards research, development, demonstration and commercial application of technologies. Application of results is crucial for program success including dissemination to the U.S. small producer. The U.S. onshore geologic basins are the primary area of focus. Coordination with the DOE Stripper Well Consortium will be essential in order to avoid duplication of effort.

### Strategy and Approach:

Elements of the Small Producer R&D approach include:

- Producer Engagement Throughout
- Emphasis on Technology Impact and Utilization Stage/Gate Process to Manage
- Field Based Research and Demonstration Component
- Technology Dissemination

RPSEA Draft Annual Plan

72

- Determine Impact and Recalibrate Program as Required
- Efficiency and Flexibility Will be Required

### Resource Focus:

The Small Producer program will focus on developing technology that will enhance the value of mature fields through reducing the cost, increasing the efficiency and decreasing the environmental impact of production, development and redevelopment of mature assets held by small producers.

The significant additional resource base associated with currently uneconomic reserves in fields that are currently in production or have been in production has the potential to contribute to the U.S. energy supply with minimal additional surface impact and infrastructure investment. The small producer community is willing and able to invest in the application of new technology to increase the production from their existing resource base, but does not have the resources to directly develop the required technology. This program is intended to develop and demonstrate the advanced technology solutions that will attract the required investment from small producers to maximize the contribution to national energy needs from existing mature fields. Technologies developed under the program will be mapped across all resources, irrespective of the initial area of resource application. Through this effort, technologies targeting a specific resource will find application in other regions of the country and for other resources, leveraging the R&D investment to the greatest extent possible.

The planned solicitation section reviews the topics and areas in the format of a request for proposals or solicitation.

### I. Coordination with complementary NETL program

The 2007-2008 RPSEA Small Producer program is focused on developing technology to allow small producers to maximize the value of their existing mature asset base. The NETL complementary program will be focused on longer-term technology developments that might be applied in other unconventional resources, such as onshore deep gas. While there may not be direct application of technical results from the complementary NETL program to the RPSEA small producer program, close coordination with other NETL initiatives, such as the Stripper Well Consortium will be very valuable. The small producer program will be directed toward improving asset value at the field level, while the Stripper Well Consortium is aimed at improving well performance. The two programs are thus very complementary. RPSEA will coordinate with NETL staff responsible for the stripper well consortium and other relevant programs, as well as the RAG, to identify opportunities where work conducted under the RPSEA small producer program might benefit from explicit coordination with other NETL initiatives.

## J. Technology Challenges for Small Producers Planned Solicitation

RPSEA plans to issue multiple solicitations throughout an Annual Plan calendar year. The initial solicitation is summarized below and the solicitation process is described in Appendix B. As the R&D program gets underway in a particular region or resource area, RPSEA anticipates that R&D issues not initially identified may develop resulting in the need for additional solicitations.

RPSEA Draft Annual Plan

73

As the program is initiated, early solicitations will be broad in scope, allowing a broad range of research topics addressing key issues to be considered. The solicitation described below provides an example. As the program matures, subsequent solicitations will address more detailed and specific problems, building on earlier program successes. It is also anticipated that the RPSEA management team might need to form research teams to effectively address individual problems. Past R&D has shown that the best entity to perform a specific scope of work does not always exist and must be developed.

### Solicitation Summary – Advancing Technology for Mature Fields

#### Objective:

Identify and then demonstrate technologies, processes and tools that may be applied to substantially increase, in an environmentally sound manner, commercial production and ultimate recovery from the established reservoirs (or undiscovered/marginal reservoirs) associated with the currently or formerly producing assets of small producers.

#### Goal:

Increase the ultimate recovery from mature oil and gas fields, reduce environmental impact and reduce development costs associated with resource development.

### Description:

In most onshore hydrocarbon reservoirs, up to 70% of the oil and 30% of the gas may remain in the formation when further production becomes uneconomic. These hydrocarbons represent a resource of known quantity in a known location that may be added to the economic resource base through the application of technology that improves the efficiency of development and production operations or reduces cost.

Hydrocarbons associated with mature fields are by definition located in areas that have been subject to hydrocarbon production operations. At the very least, roads are likely in place, and in the case of currently producing fields, the entire existing surface infrastructure may be leveraged for additional production.

In addition, these mature assets are typically held by small producers having a business model focused on extracting the maximum value from their asset base. While they do not have the financial capability to invest directly in focused technology development, they will readily invest in the application of new technology that has been proven to increase production and extend the life of their producing properties.

This solicitation is aimed toward development and proving the application of technologies that will increase the value of mature fields through reduced operating costs, decreased cost and environmental impact of additional development, and improved oil and gas recovery.

In order to ensure that technologies developed under this program are applied to increase production in a timely fashion, each proposal will be required to outline a path and timeline to an initial application. A specific target field for an initial test of the proposed development must be identified, and ideally the field operator will be a partner in the proposal.

RPSEA Draft Annual Plan

74

In compliance with EPACT all awards resulting from this solicitation "shall be made to consortia consisting of small producers or organized primarily for the benefit of small producers". For the purposes of this solicitation, a consortium shall consist of two or more entities participating in a proposal through prime contractor-subcontractor or other formalized relationship that ensures joint participation in the execution of the scope of work associated with an award.

The participation in the consortium of the producer that operates the asset that is identified as the initial target for the proposed work is highly encouraged.

### Scope:

Proposal solicitations in the Technology Challenges for Small Producers program area will request proposals for development of tools, techniques and methods that may be applied to substantially increase commercial production and ultimate recovery from established mature fields, including both currently producing and inactive fields. Reducing risk is a key – thereby reducing the cost and improving margins. Improved field management, best practices, lower cost tools (including software) are all within the scope. The concepts may include but will not be limited to the following areas:

- Development of approaches and methods for water management, including produced water shutoff or minimization, treatment and disposal of produced water, fluid recovery, chemical treatments and minimizing water use for drilling and stimulation operations.
- Development of methods for improving the oil and gas recovery factor.
- · Development of techniques that will extend the economic life of a reservoir.
- Development of methods to reduce field operating costs, including reducing production related costs as well as costs associated with plugging and abandoning wells and well site remediation. Consideration will be given to those efforts directed at minimizing the environmental impact of future development activities.
- Development of cost-effective intelligent well monitoring and reservoir modeling methods that will provide operators with the information required for efficient field operations.
- Development of improved methods for well completions and recompletions, including methods of identifying bypassed pay behind pipe, deepening existing wells, and innovative methods for enhancing the volume of reservoir drained per well through fracturing, costeffective multilaterals, in-fill drilling or other approaches.
- Well documented field tests of emerging technology that will provide operators with the information required to make sound investment decisions regarding the application of that technology in the targeted fields and elsewhere.
- Maximize the value of existing data through collecting and organizing well and field data from multiple sources in a readily accessible and usable format. Use data mining methods to extract information from old records and develop a database of information regarding mature properties that attracts additional development investment.

RPSEA Draft Annual Plan

75

Extending the commercial life of a producing well by identifying and ranking those
candidates that would benefit the most from economic deployment related technologies.

### Deliverables:

Anticipated deliverables from worked performed under this solicitation include but are not limited to the following:

- Reports including detailed process, procedures, software, manuals, and guidebooks and the like documenting the success or failure, and clearly explaining the cause-and-effect rationale for the observed results. Identification of analogous plays where the same procedures can be implemented.
- For projects involving innovative and commercially producible hardware, software, or processes; early identification of commercialization path will be imperative.

### Technology Transfer:

Effective technology transfer will be essential and is considered a highly valued deliverable from the work. Early and continued producing and service company participation, and cooperative field work have been a key element of success in the past and must be pursued. Other technology transfer efforts would include preparation and presentation of technical papers, workshops, and seminars, both in person and recorded for virtual presentation. A key element of the technology transfer process associated with this program will be the initial application of the technology in the field identified in the proposal. RPSEA will maintain a publicly accessible web page that will house all reports and data resulting from the work. Research contractors shall be required to submit all their reports and data in electronic format for immediate access by the industry, co-researchers, all academic and technical institutions and individual researchers and consultants.

RPSEA Draft Annual Plan

76

# Section 5

# **PROGRAM IMPACTS**

One of the overall objectives of the RPSEA program is to convert technically recoverable resources to economic production while protecting the environment, thus providing the U.S. gas consumer with a secure, affordable and reliable natural gas supply.

The methodology will determine program impact in several areas using a hierarchical approach. The following tables identify metrics at the program and project level as well as a set of parameters for more qualitative and/or process related metrics.

Parameter	Metric	Goal	
Benefit to Consumers	TCF added and/or \$/mcf	Increase gas supply by x	
Denent to Consumers	reduction	TCF of gas by 2010	
Impact on Production	Increased Bcf of gas Production	y MMcf added production from active research program areas	
Impact on Federal Royalty Receipts	\$ added to Federal coffer as result of the program	Add \$z million per year average	

### A. Program Level Impact; Parameters, Metrics and Goals

### Table 5.1. Program level impact

The success of the RPSEA program will be evaluated by determining its impact on key factors such as the U.S. supply of natural gas, the rate of production of U.S. natural gas and the additional royalties paid to U.S. taxpayers as a result of increased production on federal leases. The placeholder goals in Table 5.1 above (x TCF, y MMcf, \$z million) will be replaced by quantitative goals as the technology focus of the program evolves. The methodology described below will be used to translate the project level technological impact of RPSEA research to the high level goals that will measure impact on energy consumers in the U.S.

The overall program impact goals in Table 5.1 above will be quantified by calculating the impact new technologies achieve at the project level. Project level goals include topics such as increasing the supply of unconventional resources, reducing the costs to find, develop, and produce such resources, increasing the efficiency of exploration of such resources, increasing the efficiency of production, improving safety, and improving environmental performance. This will be done through use of existing model(s) that through a set of technology levers and/or parameters are able to quantify the impact of new technology. Table 5.2 below identifies those parameters and metrics.

RPSEA Draft Annual Plan

77

April,	2007

Royalty and tax payments Databases used to support the model and forecasting can be used for other RPSEA

level the impact on: Benefits to the consumer Oil and gas production

The approach anticipates a "base case" which would represent results without the RPSEA programs. "Impact cases" would then be run determining the impact of all or a subset of the RPSEA R&D program results. The outputs would include at the highest

Oil and gas production impacts can be quantified utilizing any of several existing models. Several organizations including the NPC, DOE and EIA conducted similar impact studies on a regular basis. RPSEA will adapt one or more of these processes to its particular

Most of these models allow detailed inputs by region, type of gas/oil, drilling depth, and water depth and time period. The process requires assessment of generalized cost/performance using expert opinion, test results, reservoir simulation and other inputs. RPSEA will utilize its advisory structure and membership network to provide

Methodology and Methodology Discussion

needs as opposed to creating something from scratch.

expert opinion for model assumptions and to review the results.

1

planning information needs. Examples of such databases include annual or quarterly summaries of historical U.S. unconventional drilling, production, estimated reserve additions and estimated expenditures by area and play. Offshore Continental Shelf (OCS) drilling, production and development plans by areas of interest (e.g., specific deepwater areas, deep shelf) can also be included in the quarterly summaries.

The basic approach includes parameters for finding, developing and producing gas and oil using observable and verifiable engineering and cost parameters, standard and forecasts based on explicit assumptions discounted cash flow techniques, regarding the resource base, find rates, costs, technologies, finances and taxes, producer expectations and behavior.

Resource base assumptions are based on statistical analysis of extensive field, drilling and production databases. New fields are characterized by regional and depth interval. Remaining resource base is characterized in terms of number and size of remaining fields.

Old fields are characterized using separate economics for oil, high-perm gas, and lowperm gas fields and are characterized by old field exploratory drilling find rates, development drilling recoveries per well and well decline rates.

78

EPAct 2005 Section 999 – Annual Plan January 2008

RPSEA Draft Annual Plan

2.	Steps and Timing for Establishing Quantifiable Goals Many of the parameters and quantification of specific goals will require the resear program to be implemented and underway before reliable goals can be established. I proposed that the following steps be taken with regard to establishing program goa final metrics and impact.				
	1. The R&D program establishing project	n needs to be initiated and first round prop ct level goals.	oosals received before		
		RPSEA should review and select the most acking program impact.	appropriate model for		
	<ol> <li>After model select program research.</li> </ol>	tion, a baseline case should be established f	or all areas of RPSEA		
		formation in hand, a projection of the progra &D budget per year for a specified numbe			
		above, the exact and quantifiable progra likely time frame would be late year 2007.	am goals should be		
	6. The process should	ld be reviewed with each of the advisor group	os before finalization.		
<b>В</b> . (N	and keep track of <b>Project Level Im</b> lote: to establish goals fo	cumulative impact. pact; Parameters, Metrics and Georetry of this level it will be necessary to implement			
	and keep track of <b>Project Level Im</b> lote: to establish goals fo	cumulative impact.	oals		
(N	and keep track of <b>Project Level Im</b> lote: to establish goals fo spec <b>Parameter</b>	cumulative impact. <b>Pact; Parameters, Metrics and G</b> or this level it will be necessary to implement ific areas. Those listed are examples only) Metric	oals the R&D program in Goal (examples only)		
(N	and keep track of <b>Project Level Im</b> lote: to establish goals fo spec Parameter ct on Resource Base	cumulative impact. pact; Parameters, Metrics and Generative in the second seco	oals the R&D program in <u>Goal</u> (examples only) + 1 TCF by 2010		
(N Impa Remo	and keep track of <b>Project Level Im</b> lote: to establish goals for spec Parameter ct on Resource Base oves Constraints in lopment Area	cumulative impact. pact; Parameters, Metrics and Generative in the second seco	oals the R&D program in Goal (examples only) + 1 TCF by 2010 + 200,000 acres		
(N Impa Rem Deve Envir	and keep track of <b>Project Level Im</b> lote: to establish goals fo spec Parameter ct on Resource Base oves Constraints in lopment Area onmental Impact	cumulative impact. pact; Parameters, Metrics and Georetic research of this level it will be necessary to implement iffic areas. Those listed are examples only) Metric Increasing the supply of Unconventional resources Added Acreage for Exploration e.g., less drilling footprint, less water usage, reduced road building	oals the R&D program in Goal (examples only) + 1 TCF by 2010 + 200,000 acres 1 acre reduced to .5 acres		
(N Impa Remo Deve Envir	and keep track of <b>Project Level Im</b> lote: to establish goals fo spec Parameter ct on Resource Base oves Constraints in lopment Area ronmental Impact pration Well Success	cumulative impact. Pact; Parameters, Metrics and Georetic areas. Those listed are examples only) Metric Increasing the supply of Unconventional resources Added Acreage for Exploration e.g., less drilling footprint, less water usage, reduced road building % of exploratory wells dry holes	oals the R&D program in (examples only) + 1 TCF by 2010 + 200,000 acres		
(N Impa Rem Deve Envir Explo	and keep track of <b>Project Level Im</b> lote: to establish goals for spece Parameter ct on Resource Base oves Constraints in lopment Area onmental Impact oration Well Success	cumulative impact. pact; Parameters, Metrics and Georetic research of this level it will be necessary to implement iffic areas. Those listed are examples only) Metric Increasing the supply of Unconventional resources Added Acreage for Exploration e.g., less drilling footprint, less water usage, reduced road building	oals the R&D program in Goal (examples only) + 1 TCF by 2010 + 200,000 acres 1 acre reduced to .5 acres +.5% Success Rate		
(N Impa Remu Envir Explo Deve EUR	and keep track of <b>Project Level Im</b> lote: to establish goals fo spec Parameter ct on Resource Base oves Constraints in lopment Area onmental Impact pration Well Success per Well	cumulative impact. Pact; Parameters, Metrics and Georetic areas. Those listed are examples only) Metric Increasing the supply of Unconventional resources Added Acreage for Exploration e.g., less drilling footprint, less water usage, reduced road building % of exploratory wells dry holes % of development wells dry holes Increased gas recovery per well	oals the R&D program in Goal (examples only) + 1 TCF by 2010 + 200,000 acres 1 acre reduced to .5 acres +.5% Success Rate		
(N Impa Remu Deve Envir Explo Deve EUR	and keep track of <b>Project Level Im</b> lote: to establish goals fo spec Parameter ct on Resource Base oves Constraints in lopment Area onmental Impact pration Well Success per Well ng Cost	cumulative impact. Pact; Parameters, Metrics and Georetic areas. Those listed are examples only) Metric Increasing the supply of Unconventional resources Added Acreage for Exploration e.g., less drilling footprint, less water usage, reduced road building % of exploratory wells dry holes Metric Metric Metric Increased gas recovery per well Reduced \$ per well	oals the R&D program in Goal (examples only) + 1 TCF by 2010 + 200,000 acres 1 acre reduced to .5 acres +.5% Success Rate		
(N Impa Remu Deve Envir Explo Deve EUR Drillir Com	and keep track of <b>Project Level Im</b> lote: to establish goals for spece Parameter ct on Resource Base oves Constraints in lopment Area onmental Impact oration Well Success per Well ng Cost pletion Cost	cumulative impact. <b>Pact; Parameters, Metrics and G</b> or this level it will be necessary to implement ific areas. Those listed are examples only) <b>Metric</b> Increasing the supply of Unconventional resources Added Acreage for Exploration e.g., less drilling footprint, less water usage, reduced road building % of exploratory wells dry holes Increased gas recovery per well Reduced \$ per well Reduced \$ per well	oals the R&D program in Goal (examples only) + 1 TCF by 2010 + 200,000 acres 1 acre reduced to .5 acres +.5% Success Rate		
(N Impa Remu Deve Envir Explo Deve EUR Drillir Com	and keep track of <b>Project Level Im</b> lote: to establish goals for spece Parameter ct on Resource Base oves Constraints in elopment Area onmental Impact oration Well Success per Well per Well pletion Cost I Production Rate	cumulative impact. <b>Pact; Parameters, Metrics and G</b> or this level it will be necessary to implement ific areas. Those listed are examples only) <b>Metric</b> Increasing the supply of Unconventional resources Added Acreage for Exploration e.g., less drilling footprint, less water usage, reduced road building % of exploratory wells dry holes % of development wells dry holes Increased gas recovery per well Reduced \$ per well Reduced \$ per well Mmcf/day	oals the R&D program in Goal (examples only) + 1 TCF by 2010 + 200,000 acres 1 acre reduced to .5 acres +.5% Success Rate		
(N Impa Rem Deve Envir Explo Deve EUR Com Initia	and keep track of <b>Project Level Im</b> lote: to establish goals fo spece Parameter ct on Resource Base oves Constraints in commental Impact oration Well Success per Well ng Cost per Well ng Cost I Production Rate structure Cost	cumulative impact. <b>Pact; Parameters, Metrics and G</b> or this level it will be necessary to implement ific areas. Those listed are examples only) <b>Metric</b> Increasing the supply of Unconventional resources Added Acreage for Exploration e.g., less drilling footprint, less water usage, reduced road building % of development wells dry holes Increased gas recovery per well Reduced \$ per well Reduced \$ per well Mmcf/day \$ per well infrastructure	oals the R&D program in Goal (examples only) + 1 TCF by 2010 + 200,000 acres 1 acre reduced to .5 acres +.5% Success Rate		
(N Impa Remu Deve Envir Explo Deve EUR Drillir Com	and keep track of <b>Project Level Im</b> lote: to establish goals fo spece Parameter ct on Resource Base oves Constraints in commental Impact oration Well Success per Well ng Cost per Well ng Cost I Production Rate structure Cost	cumulative impact. <b>Pact; Parameters, Metrics and G</b> or this level it will be necessary to implement ific areas. Those listed are examples only) <b>Metric</b> Increasing the supply of Unconventional resources Added Acreage for Exploration e.g., less drilling footprint, less water usage, reduced road building % of exploratory wells dry holes % of development wells dry holes Increased gas recovery per well Reduced \$ per well Reduced \$ per well Mmcf/day	oals the R&D program in Goal (examples only) + 1 TCF by 2010 + 200,000 acres 1 acre reduced to .5 acres +.5% Success Rate		

### C. Process Level Impact; Parameters, Metrics and Goals

Parameter	Metric	Goal	
Technology Dissemination	# of Technologies used by year and area	TBD	
Industry Participation in the Program	Number of Workshop Participants, Reports Ordered, Field Test Partners	Active Participation in all Areas – Document greater than 1000 producers per year as participants	
Science Building Value of Program	# Patents Issued, Copyrights, Peer Reviewed Technical Papers	Three Patents per Year by Program Year #3; Ten Technical papers per year by Program Year #3	
Safety	Technologies Impacting Safety e.g., coiled tubing drilling systems	Difficult goal to Quantify	
Environmental	Each Technology Developed in the Program Should Describe its Environmental Impact	All technologies at a minimum environmentally benign; a significant number with positive environmental features	

### Table 5.3 Process level impact

In addition to the goals noted in Table 5.3, and as detailed within the RPSEA Management Plan, a process will be implemented for tracking budgeted versus actual financial information and other project schedule parameters as follows:

### Obligated/uncosted funding in relation to total project funds

RPSEA will establish a database to track obligated funding for the total program as well as for each project.

Earned value assessment for each research project including individual project cost and schedule variation - Earned value management (EVM) metrics will measure the cost and schedule performance of each research project. These metrics will be based on three essential variables:

- Budgeted Cost of Work Scheduled (BCWS) which is extracted from the initial project plan. This variable lays down the baseline of planned expenditures at any given time.
- Budgeted Cost of Work Performed (BCWP) is extracted from the initial plan and computed based on the reported work completed.
- Actual Cost of Work Performed (ACWP) is extracted from a project's periodic reports and is the actual expenditure to complete a given task.

RPSEA Draft Annual Plan

80

From these three variables, RPSEA will determine the cost and schedule variance for each project.

Cost and schedule data will be collected from researchers on a schedule negotiated with the provider during the contract finalization process. The nature and characteristics of projects funded under the program will vary widely. The reporting frequency established for each project will consider these differences and vary as appropriate for individual projects, and will balance the need for information required to effectively monitor project execution against project schedules, milestones, and magnitude.

### Project completion targets (within budget and project period)

RPSEA will utilize the three variables identified above to compute and report the estimated time at completion (ETAC) and estimated cost at complete (ECAC) for each project.

#### Adherence to project schedule (for solicitation and awards)

RPSEA will apply the same earned value techniques described above to the program level schedule for developing solicitations and making project awards. Earned value measurements will be made against the baseline schedule for the solicitation process.

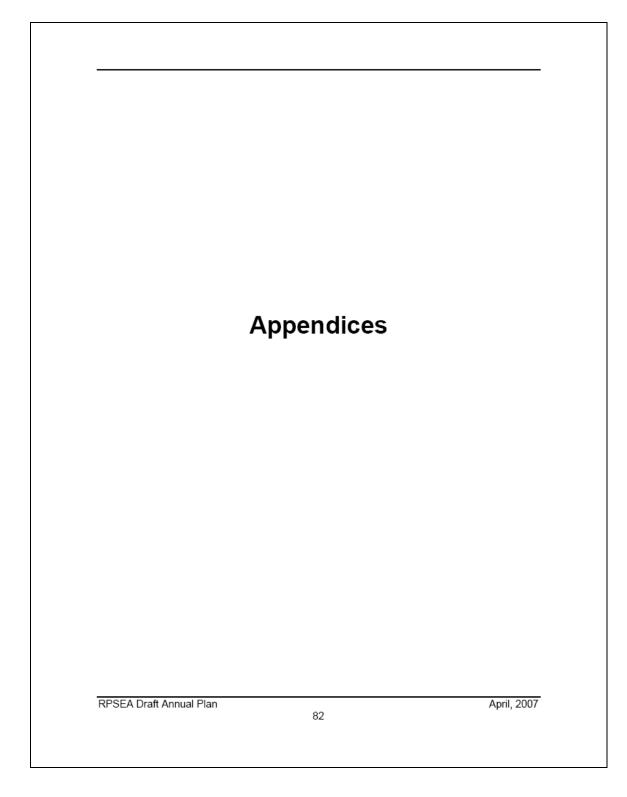
In addition to the above, RPSEA will be developing procedures to capture, monitor, and analyze data based on the following and other relevant information to ensure the overall success of the RPSEA program

- Cost share
- In-kind contributions
- Small business, minority owned and other disadvantaged category program participants

81

New product launches

RPSEA Draft Annual Plan



# Appendix A

# **RPSEA Board of Directors and Advisory** Committees

# **RPSEA Board of Directors**

Board Member	Affiliation		
Dr. Daniel H. Lopez – Board Chairman	New Mexico Institute of Mining and Technology		
Dr. Eric J. Barron	University of Texas at Austin		
Dr. Brian Clark	Schlumberger		
Mr. Daniel D. Gleitman	Halliburton Energy Services		
Mr. Michael G. Grecco	Chevron Energy Technology		
Ms. Christine Hansen	Interstate Oil and Gas Compact Commission		
Dr. Richard C. Haut	Houston Advanced Research Center		
Dr. Stephen A. Holditch	Texas A&M University		
Dr. Brooks A. Keel	Louisiana State University		
Ms. Melanie A. Kenderdine	Gas Technology Institute		
Mr. Dirk McDermott	Altira Group		
Dr. Ernest J. Moniz	Massachusetts Institute of Technology		
Mr. Mark B. Murphy	Strata Production Company		
Ms. Maxine Natchees	Ute Indian Tribe		
Mr. Rob Perry	BP America		
Mr. Brook J. Phifer	NiCo Resources LLC		
Dr. Colin Scanes	Mississippi State University		
Mr. Matthew R. Simmons	Simmons & Company International		
Mr. Timothy Tipton	Marathon Oil Company		
Ms. Lori S. Traweek	The American Gas Association		
Mr. Tony D. Vaughn	Devon Energy Corporation		
Dr. John D. Weete	West Virginia University		
Dr. Arthur B. Weglein	University of Houston		
Mr. Thomas E. Williams	Noble Drilling Corporation		
Mr. C. Michael Ming – RPSEA President	RPSEA		
RPSEA Draft Annual Plan	April, 200		

# RPSEA Strategic Advisory Committee (SAC)

Strategic Advisory Committee Member	Affiliation
John Allen	GE/Vetco
Ralph Cavanagh	Natural Resources Defense Council
Peter Dea	Independent
Steven Holditch	Texas A&M University
Melanie Kenderdine	Gas Technology Institute
Vello Kuuskraa	Advance Resources International
Daniel Lopez	New Mexico Institute of Mining & Technology
Dirk McDermott	Altira Group
Michael Ming	RPSEA
Ernest Moniz	Massachusetts Institute of Technology
Mark Murphy	Strata Production
Donald Paul	Chevron
William Schneider	Newfield Exploration

# **RPSEA Ultra-Deepwater PAC**

Name	Organization
Hugh Banon Gail Baxter Mike Grecco Ron Araujo Bal Dhami Arnt Olufsen Luiz Souza Maurizio Zecchin	BP Marathon Chevron Anadarko Total Statoil Petrobras ENI
Tom Williams	Noble Corporation (ex-officio)
Gary Covatch	NETL (ex-officio)
Roy Long	NETL (ex-officio)

RPSEA Draft Annual Plan

84

Name	Company
Darrell Pierce Steve McKetta Mark Malinowski David Martinueau Steve Sonnenberg Bill Van Wie John Lewis Mark Glover Julio Friedman Mark Murphy Kurt Reinecke Bob Boswell Dr. John Lee Bob Stayton Dr. Valerie Jochen Dr. Dag Nummedal Dr. Nafi Toksoz Virginia Weyland	DCP Midstream, LLC El Paso Corporation Rosewood Resources, Inc. Pitts Energy Anadarko Petroleum Corporation Devon Energy Corporation Noble Energy BP America Lawrence Livermore National Lab Strata Production Company Bill Barrett Corp. Laramie Energy Texas A&M University Weatherford International Ltd. Schlumberger Limited Colorado School of Mines (CERI) Massachusetts Institute of Technology DOE (NETL) Ex-Officio

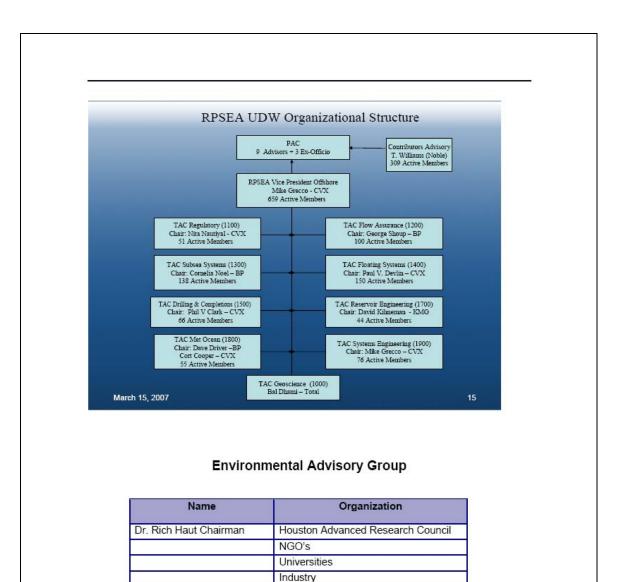
**RPSEA Unconventional Onshore PAC** 

# Small Producer Research Advisory Group

Name	Organization
Mark Murphy, Chair	Strata Production, Roswell, NM
Brook Phifer, Vice Chair	Nico Resources, Denver, CO
Bob Kiker	PTTC Permian Basin, Midland, TX
Chuck Boyer	Schlumberger, Pittsburgh, PA
Douglas Patchen	WVU, Morgantown, WV
Iraj Irshaghi	USC, Los Angeles, CA
Ben Hare	Panhandle Royalty, Oklahoma City, OK
TBD	Small Producer, Gulf coast, LA or AL
James Barnes	DOE (NETL), Ex-Officio

RPSEA Draft Annual Plan

85



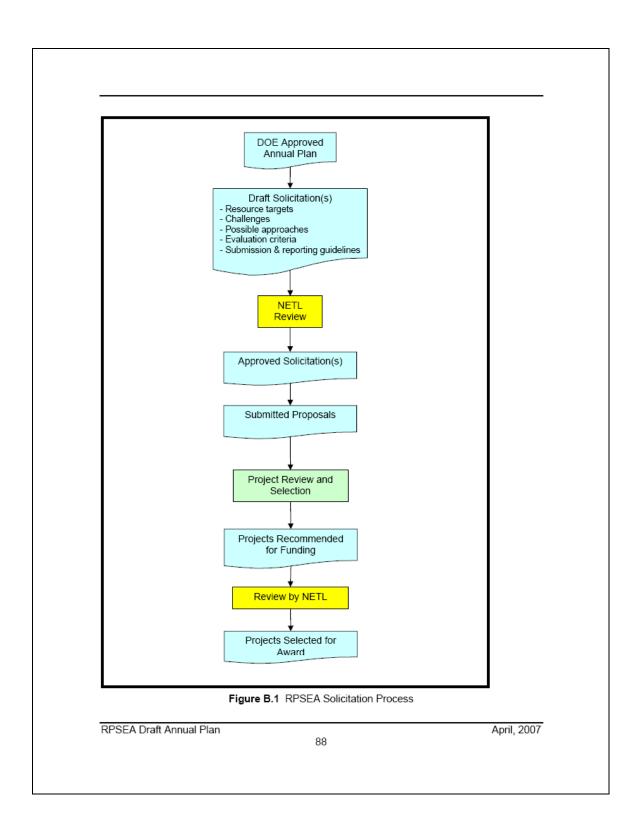
Service Companies

86

April, 2007

RPSEA Draft Annual Plan

	Appendix B	
RPSE	A Solicitation Pro	ocess
<ul> <li>a) a United States-owned e</li> <li>b) an entity organized under organized under the laws         <ul> <li>a. to United States</li> <li>any other entity, 1</li> <li>those authorized</li> <li>b. to United States</li> <li>those authorized</li> <li>b. to United States</li> <li>those afforded to</li> <li>c. adequate and efficiency</li> </ul> </li> <li>Corganizational/Personal Confi</li> <li>The approved RPSEA Organizational</li> <li>Advisory Committees and BO</li> <li>The overall structure of the solid</li> <li>The RPSEA BOD must approved</li> </ul>	<ul> <li>An award under this program.</li> <li>An award under this program.</li> <li>An award process.</li> <li>An award process.</li> <li>An award project selection process.</li> <li>An and project selection process.</li> <li>An and project selection process.</li> <li>An and project selection process.</li> </ul>	the United States; or at has a parent entity parable to those afforded to esearch venture similar to portunities comparable to al property rights of United vill govern all potential conflicts cess is illustrated in Figure B.1 ed to DOE. The TACs will be
RPSEA Draft Annual Plan		April, 2007



## Information Applicable to All RPSEA Solicitations

#### Schedule

The schedule for the initial round of solicitations will be determined in consultation with NETL after an approved Annual Plan is available.

### Funding Estimates

It is anticipated that \$14.9 million will be available for the UDW program element and \$13.8 million for the Unconventional Resources program element during fiscal year 2007. Approximately 15 to 20 awards are anticipated within each program element. The typical award is expected to have duration of one to two years, although shorter or longer awards may be considered if warranted by the nature of the proposed project.

It is anticipated that \$3.18 million will be available for the Small Producer program element during fiscal year 2007. Approximately 8 to 12 awards are anticipated. The typical award is expected to have duration of two years, although shorter or longer awards may be considered if warranted by the nature of the proposed project.

#### Selection Criteria:

The following criteria will be used to evaluate proposals submitted under the RPSEA program. Weighting factors will be determined prior to the issuance of each solicitation.

- Technical merit and applicable production or reserve impact
- Statement of Project Objectives
- Personnel qualifications, project management capabilities, facilities and equipment, and readiness
- Technology transfer approach
- Cost for the proposed work
- Cost share
- Environmental, Health and Safety QA/QC
- Exceptions to contract terms and conditions

The following additional criterion will be used to evaluate proposals submitted under the Small Producer program element.

Approach to application of the results, including involvement by small producers

#### Oversight:

All work performed under the RPSEA program will be conducted under the supervision and management of the RPSEA management associated with the relevant program element.

RPSEA Draft Annual Plan

89

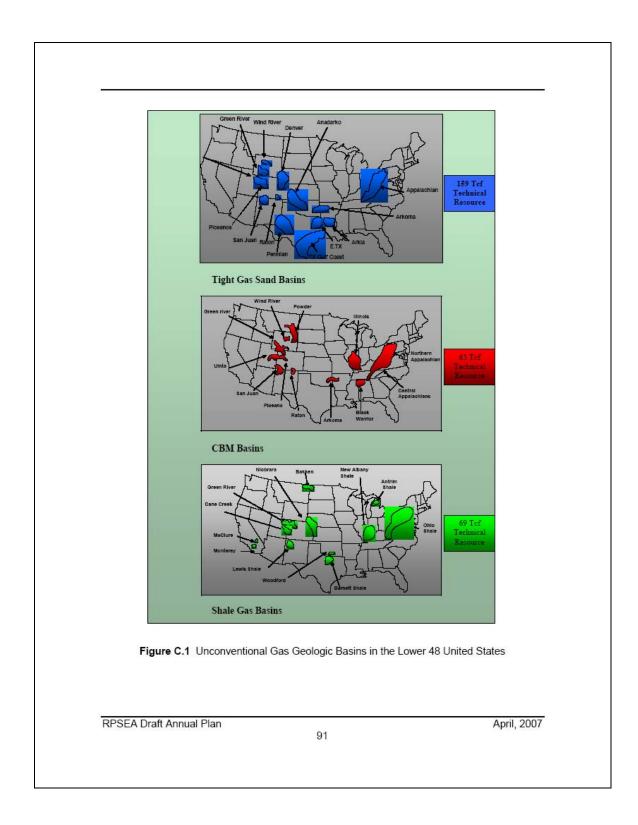
# Appendix C

# **Unconventional Resource Opportunities**

A brief description of tight sands, gas shales, and coalbed methane resources follows, highlighting the size of the resource and some of the unique challenges associated with each. The following Figure C.1 identifies the geologic basins in the lower 48 United States which contain unconventional gas resources. Practically every basin in the U.S. has some concentration of these resources which requires any research program to prioritize and focus its efforts to assure results. Table C.1 quantifies the volume of technically recoverable gas by basin. The total technically recoverable resource base approaches 300 TCF in size which clearly underscores the justification for a R&D program with conversion of technically recoverable resource to economic gas production.

RPSEA Draft Annual Plan

90



Basins/Regions	Gas Shales	Coalbed Methane	Tight Gas	Total
Appalachian Basin	16,986	8,158	34,746	59,890
Black Warrior Basin	0	4,465	0	4,465
Mississippi, South Alabama, and Florida	0	0	0	0
Michigan and Illinois Basins	7,300	1,580	0	8,880
East Texas, South Arkansas, & North Louisiana	0	0	10,400	10,400
South Louisiana (Onshore)	0	0	0	0
South Texas (Onshore)	0	0	4,600	4,600
Williston, Northern Great Plains	0	0	7,660	7,660
Utah-Piceance Basin	0	5,862	27,500	33,362
Powder River Basin	0	26,600	764	27,364
Big Horn Basin	0	0	0	0
Wind River Basin	0	413	0	413
Southwestern Wyoming (Green River Basin)	0	1,966	38,800	40,766
Denver Basin, Park Basins, Las Animas Arch	0	0	2,019	2,019
Raton Basin-Sierra Grande Uplift	0	1,931	0	1,931
San Juan and Albuquerque-Santa Fe Rift	0	8,413	21,002	29,415
Montana Thrust Belt and Southwest Montana	0	0	0	0
Wyoming Thrust Built	0	0	0	0
Great Basin and Paradox	0	0	0	0
Western Oregon-Washington	0	676	11,846	12,522
Anadarko Basin	1,000	0	0	1,000
Arkoma-Ardmore	9,300	2,558	0	11,858
Northern Mid-continent	0	2,295	0	2,295
Permian	34,400	0	0	34,400
Northern California	0	0	0	0
Central and Southern California	321	0	0	321
Total	69,307	64,917	159,337	293,561

Table C.1 Unconventional Gas Technically Recoverable Resource Base - TCF

### **Tight Gas Sands**

Tight gas sands are characterized by their very low permeability and require fracture stimulation to achieve economic production rates. Flow from tight sand reservoirs is normally through open natural factures feeding into the hydraulically created fractures. Tight sand gas is the most abundant of all unconventional resources of the U.S. and occurs in many of the US sedimentary

RPSEA Draft Annual Plan

92

basins. The estimated technically recoverable resource from established tight sand reservoirs is estimated at 159 TCF (Table C.1).

### Coalbed Methane

Accumulation of methane in coal seams differs from that in other sedimentary rocks in that the gas molecules are adsorbed to coal particles, as well as occupying the pore space/natural fracture systems as a gaseous phase. This adsorption of methane to coal is pressure dependent. As the pressure is reduced, the gas is desorbed and can flow through the coal cleat system. The common practice in coalbed methane (CBM) production involves dewatering of the seams to reduce the ambient pressure. It is not unusual to pump water for up to one year before any methane is produced.

Production from the coalbed methane resource (Figure C.2) experienced a dramatic increase during the last decade. Annual production increased from 0.2 TCF in 1990 to over 1.9 TCF by 2005. The estimate of technically recoverable gas from CBM resources is in excess of 64 TCF (Table C.1).

### Gas Shales

Historically, gas shales have been the least active and lowest volume producer of the unconventional gas resources. This is rapidly changing with the gas shale resource exceeding coalbed methane as the most sought after resource. While it is currently the lowest volume producer it is anticipated to grow in production by the largest percentage. Major gas shales occur in the Appalachian, Central and Rocky Mountain regions, Michigan, East Texas, Oklahoma, and Arkansas. The volume of technically recoverable gas from all lower 48 gas shale basins estimated by the NPC exceeds 69 TCF (Table C.1.) Production from gas shales has been historically at low rates and therefore, the development has been limited to shallow depths where low production rates would still be economic. However, recent advances in drilling technology, namely extended reach horizontal drilling, and development of efficient fracture stimulation applied in the Barnett Shale play have resulted in significant production increases thereby turning the Barnett Shale into the most active gas play of recent years. It is therefore expected that enhancement of the technology and its modification and transfer to other basins will provide grounds for sizeable upward revision of this resource.

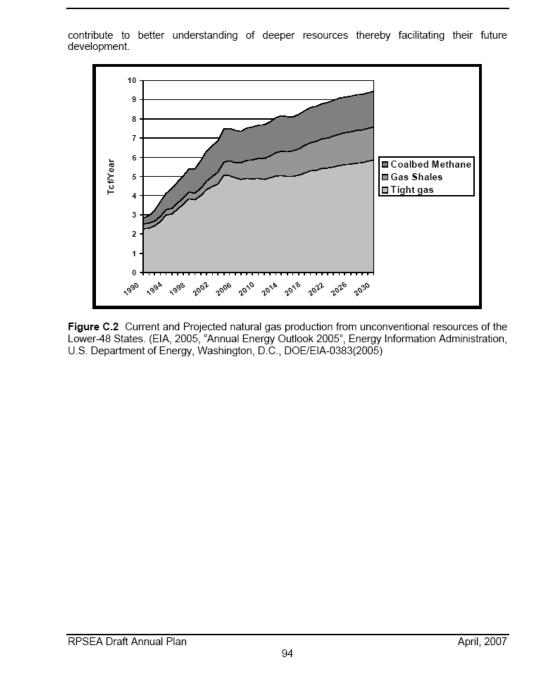
### Other Unconventional Natural Gas Resources

Complex carbonate reservoirs, deeper gas deposits, and basin-centered gas constitute a distinctly different class of unconventional resources typified by being obscure to geophysical imaging, difficult to drill, and having unpredictable production rate. In spite of all recent advances in petroleum exploration and production technologies, exploration for and development of this class of unconventional resources has remained extremely risky and difficult. For example, high pressure and temperature in deeper reservoirs are far beyond the limits of drilling, completion, and survey tools and as such, development of these resources at commercial scale awaits the development of new tools and materials capable of handling these extremely harsh conditions.

Because of these difficulties and requirements; and in view of time and funding limitations of the RPSEA program, no major research and development efforts specifically targeting these resources are planned in the initial program. Nonetheless, as some of these resources are underlain by tight sand and gas shale resources, the understanding of geologic structures, depositional environment; tectonics and diagenetic histories resulted from this program would

RPSEA Draft Annual Plan

93



# Appendix D

# Unconventional Resources Technical Input

### Summary of Technical Input Used in Developing the Plan

The sections below describe some of the details of the input gathered via the activities listed in Table 3.3 of this plan. Most of the specific research areas that were given high priority in the reports summarized below will contribute to the design and priorities developed within this annual plan, and will guide the solicitations planned.

### RPSEA/New Mexico Tech Unconventional Gas Technology Workshops

Over 70 people participated in the five workshops conducted across the country. A web based survey was also performed to identify and prioritize unconventional gas technology needs. The following Table D.1 summarizes the topics of greatest priority by region of the country.

Reservoir characterization, imaging       •	Торіс	San Juan	Permian	Oklahoma	West VA	Rocky Mt.
Stimulation       • <td< td=""><td></td><td>•</td><td>•</td><td>0</td><td>0</td><td>0</td></td<>		•	•	0	0	0
Play-based resource assessment Data mining, data collection Producibility models Handling, treating and disposal of produced water Extending well life Advanced drilling technologies, drilling cost reduction Completion strategies for horizontal wells Expert systems Processing of low-BTU gas Removal of liquids from deep gas wells Core drilling/evaluation Production performance monitoring and evaluation 1 = Top Priority RPSEA Draft Annual Plan Advanced Intervention Application Production performance Method Strategies for horizontal wells Processing of low-BTU gas Removal of liquids from deep gas Wells Core drilling/evaluation Production performance Method Strategies for horizontal wells Core drilling/evaluation Production performance Method Strategies for horizontal wells Core drilling/evaluation Production performance Method Strategies for horizontal wells Production performance Method Strategies for horizontal wells Core drilling/evaluation Production performance Method Strategies for horizontal wells Production for horizontal wells						
Data mining, data collection       0       0         Producibility models       0       0         Handling, treating and disposal of produced water       0       0         Extending well life       0       0         Advanced drilling technologies, drilling cost reduction       0       0         Completion strategies for horizontal wells       0       0         Expert systems       0       0         Processing of low-BTU gas       0       0         Removal of liquids from deep gas wells       0       0         Core drilling/evaluation       0       0         Production performance monitoring and evaluation       0       0         1 = Top Priority       Apr       Apr	e un la la le li	•	0	0	-	
Data mining, data concettorin     •     •       Producibility models     •     •       Handling, treating and disposal of produced water     •     •       Extending well life     •     •       Advanced drilling technologies, drilling cost reduction     •     •       Completion strategies for horizontal wells     •     •       Expert systems     •     •       Processing of low-BTU gas     •     •       Removal of liquids from deep gas wells     •     •       Core drilling/evaluation     •     •       Production performance monitoring and evaluation     •     •       1 = Top Priority     Apr     Apr			•	•	-	•
Handling, treating and disposal of produced water Extending well life Advanced drilling technologies, drilling cost reduction Completion strategies for horizontal wells Expert systems Processing of low-BTU gas Removal of liquids from deep gas wells Core drilling/evaluation Production performance monitoring and evaluation 1 = Top Priority RPSEA Draft Annual Plan April 1000 Advanced disposal of the term of the term of the term of the term of term of the term of term of term of term of term of term of term of term				-	U	
Initiality, instanting and useposation     Image: Constraints of the second secon		•		U U		
Extending well life       •         Advanced drilling technologies,       •         drilling cost reduction       •         Completion strategies for       •         horizontal wells       •         Expert systems       •         Processing of low-BTU gas       •         Removal of liquids from deep gas       •         wells       •         Core drilling/evaluation       •         Production performance       •         monitoring and evaluation       •         1 = Top Priority       April		· ·				
Advanced drilling technologies, drilling cost reduction Completion strategies for horizontal wells Expert systems Processing of low-BTU gas Removal of liquids from deep gas wells Core drilling/evaluation Production performance monitoring and evaluation 1 = Top Priority RPSEA Draft Annual Plan Advanced drilling technologies, • • • • • • • • • • • • •					0	
drilling cost reduction Completion strategies for horizontal wells Expert systems Processing of low-BTU gas Removal of liquids from deep gas wells Core drilling/evaluation Production performance monitoring and evaluation 1 = Top Priority RPSEA Draft Annual Plan April		•			•	
horizontal wells Expert systems Processing of low-BTU gas Removal of liquids from deep gas wells Core drilling/evaluation Production performance monitoring and evaluation 1 = Top Priority RPSEA Draft Annual Plan April						
Expert systems Processing of low-BTU gas Removal of liquids from deep gas wells Core drilling/evaluation Production performance monitoring and evaluation 1 = Top Priority RPSEA Draft Annual Plan App	Completion strategies for		•			
Processing of low-BTU gas Removal of liquids from deep gas wells Core drilling/evaluation Production performance monitoring and evaluation 1 = Top Priority RPSEA Draft Annual Plan Apr						
Removal of liquids from deep gas wells       •         Core drilling/evaluation       •         Production performance monitoring and evaluation       •         1 = Top Priority       •         RPSEA Draft Annual Plan       April			•			
wells     •       Core drilling/evaluation     •       Production performance     •       monitoring and evaluation     •       1 = Top Priority     •			•			
Core drilling/evaluation Production performance monitoring and evaluation 1 = Top Priority RPSEA Draft Annual Plan April			•			
Production performance       •         monitoring and evaluation       1         1 = Top Priority       •         RPSEA Draft Annual Plan       April						
monitoring and evaluation     1       1 = Top Priority       RPSEA Draft Annual Plan   April					•	
1 = Top Priority RPSEA Draft Annual Plan Apr						•
RPSEA Draft Annual Plan Api	ě					I
	RPSEA Draft Annual Plan					Apri
			95			Арп
00			00			

Table D.1 New Mexico Tech Unconventional Gas Workshop Priorities (Engler, Thomas W., Ron Broadhead, Martha Cather and William D. Raatz, 2003, "Technology Roadmap for Unconventional Gas Resources", GRI-03/0060, Gas Technology Institute, Des Plaines, IL.)

### National Petroleum Council 2003 Natural Gas Study

The National Petroleum Council conducted a comprehensive natural gas study during 2002 and 2003. Included was a detailed assessment of unconventional gas resources and technology needs. The NPC reached the following conclusions. For the unconventional gas resource, just four super-regions (Rockies, Eastern Interior, Alaska, and Western Canada Sedimentary Basin) contribute 90% of the undiscovered potential. Conventional gas production in the U.S. lower 48 has been declining since 1990 and unconventional production has doubled from 12% to 25% of production. Aside from the deepwater GOM, the only U.S. basins maintaining sustainable production increases (Rockies, East Texas/North Louisiana) are being driven by increased unconventional production. This is a technology sensitive resource that will require ongoing technology advancements to become an economic resource. Through a series of producer workshops technology issues and needs were identified and presented in Table D.2.

Technology Area	Technology Needs
Multi-Zone Well Completion	<ul> <li>Technology for construction of fishbone well patterns.</li> <li>Directional control within thin coal</li> </ul>
Smaller Well Footprint	<ul> <li>formations.</li> <li>Ability to drill and produce CBM wells on small surface locations.</li> <li>Technology allowing greater well appeared.</li> </ul>
Rapid Technology Transfer	<ul> <li>spacing.</li> <li>Information technology including use of the internet to rapidly share and disseminate best practices.</li> </ul>
Produced Water Technology	Technology and understanding of issues related to changing produced water from a waste to a valued resource
Improved Gas Recovery per Well	<ul> <li>More effective well stimulation techniques.</li> <li>Completion designs to enhance drainage.</li> </ul>
Technology Integration – Development Planning	<ul> <li>A systematic approach to developing a CBM field integrating all technology needs development, including the ability to evaluate coal seams prior to completing wells.</li> <li>Effective methods to simulate coal bed performance</li> </ul>

RPSEA Draft Annual Plan

96

Technology Area	Technology Needs
Rig designs to reduce "flat-time", and provide safer, environmentally- friendly operations	<ul> <li>Small modular rigs with sate-of-the-art pump equipment, automated pipe handling, and control systems.</li> <li>Casing drilling, coiled tubing drilling</li> <li>Environmentally-friendly drilling fluids,</li> <li>Multi-lateral with long-reach horizontal configurations to reduce number of surface locations</li> </ul>
Tight sands Low recovery wells from small pools, thin sands, low porosity	<ul> <li>Improved fracture stimulation</li> <li>Technologies focused on reducing cost per mcf</li> <li>Bottom-hole compression increase production of low pressure reservoirs</li> <li>Multi-lateral, steerable, extended</li> </ul>
Reservoir monitoring	<ul> <li>reach wells to maximize reservoir wellbore exposure to the reservoir</li> <li>Further enhancement of 4D technology to find undepleted areas of the reservoir</li> <li>Permanent sensors for real-time</li> </ul>

Table D.2; National Petroleum Council (NPC) 2003 Technology Issues and Needs

With respect to the unconventional gas area, the NPC identified several key findings as a result of the study:

- · Technology improvements play an important role in increasing natural gas supply.
- The gas exploration and production industry should collaborate more effectively with the DOE in the planning and execution of complementary, not competitive, research and development programs.
- Investments in research, development and application of new technology have declined over the last 10 years.
- Adding new North American natural gas supplies will require finding, developing and producing more technologically challenging resources than ever before.
- Environmental and safety concerns are significant drivers in the development and application of new technologies.
- As more unconventional gas resources are developed, the average permeability of the producing reservoirs will continue to decrease, requiring the industry to find and apply new technologies and best practices that enable low permeable wells to produce at

RPSEA Draft Annual Plan

97

economic flow rates. The industry will be challenged to find methods to locate "sweet spots" in tight basin-centered gas fields, gas shales and coal bed methane reservoirs, thus reducing the number of marginally commercial wells being completed.

### **DOE Sponsored Unconventional Gas Workshops**

The technology needs identified through the roadmapping workshops conducted during 2005 readily aligned themselves into three high-priority research topics as specified below (Table D.3).

Group I Development and Characterization of New Resources	<ul> <li>Resource Assessment</li> <li>Basin-Scale Petroleum Systems Studies</li> <li>Field-Based Testing</li> </ul>
Group II Reduced Development Costs of Existing Resources	<ul> <li>Data Access</li> <li>Reservoir Characterization</li> <li>Production Prediction and Optimization</li> <li>Advanced Well Construction</li> </ul>
Group III Crosscutting Topics	<ul> <li>Basic Research</li> <li>Environmental and Land Access</li> <li>Manpower</li> </ul>

Table D.3; High Priority Research Areas from Year 2005 Unconventional Gas Workshops

The topics in Group I represent activities that are necessary if substantial new unconventional gas resources are to be identified and developed sufficiently to meet the anticipated demand for unconventional gas. While the impact of these activities is not immediate, they are essential if the anticipated contribution of unconventional gas to the U.S. resource base is to be realized.

Group II includes topics that will assist operators in increasing production in the near term. These topics are aimed toward problems that producers are currently experiencing and for which solutions will find a ready market.

Finally, the issues in Group III address all aspects of unconventional gas development. While Basic Research received considerable support both directly and as an element of other topics, Manpower and Environmental and Land Access seemed to take a back seat in priority to more specific technical areas of concern. Nevertheless, there was a considerable amount of discussion in the workshops regarding these last two topics, and their alignment with the Findings published in the 2003 NPC study reinforces their importance.

A matrix of the prioritized technology issues from the workshops by region is presented in the following Table D.4.

RPSEA Draft Annual Plan

98

Research Topic/Issue	Total Votes
Houston Workshop	
Basic Research	25
Field-Based Testing (MWX/SFE Type)	21
Resource Characterization	17
Infrastructure Development	9
Personnel Training/Development	7
Golden Workshop	
Data Collection and Availability	18
Predictability of Production	15
Advanced Well Construction Technology	15
Basin Scale Petroleum Systems Studies	15
Environmental – Produced Water & Land Access	14
Pittsburgh Workshop	
Reservoir/Resource/Play Characterization	12
Resource Assessment	12
Database Compilation	12
Production Prediction and Optimization	10
Stimulation Technology	7

Table D.4; High Priority Research Issues from Year 2005 Unconventional Gas Workshops

### **RPSEA Forums**

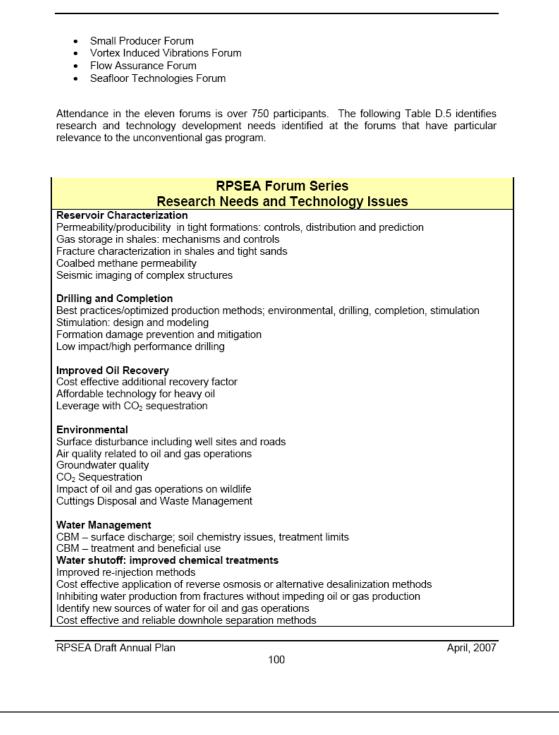
RPSEA conducted eleven forums during late 2006 and early 2007. The forums continue to be conducted on an ongoing basis as need is identified. Sharing ideas, progress and growing the RPSEA network are critical elements for the success of the RPSEA Partnership. For this reason, RPSEA continues to host conferences on key strategic topics and we encourage attendance at industry conferences whose topics cover areas related to the broad scope of issues aligned with RPSEA's Vision of increasing the domestic energy supply.

To date eleven forums have been conducted on topics important to unconventional gas and deep water resources. Topics have included:

- Appalachian Regional Theme Forum,
- Seismic E&P Forum,
- Autonomous Intervention for Deepwater O&G Operations Forum,
- Tight Gas, Gas Shales Gas & Coalbed Methane Forum
- Problem Identification Forum
- Gas Shales Forum
- Produced Water Forum

RPSEA Draft Annual Plan

99



Resea	RPSEA Forum Series irch Needs and Technology Is	sues
Natural fracture importance an Field experiments – similar to Pressure measurement in low-	m drilling results and identify sweet spot nd detection	umbing system
Petrophysics – improved pay i Rock properties – effect of stre Drainage areas – radial or ellip	lerstand reservoir vs. matrix permeability dentification ess	, controls on "sweet spots"
<b>CBM Issues</b> Advanced drilling and complet Produced water management CO <sub>2</sub> Storage and enhanced re Production from thin, unmineal Production of coal mine metha Pumping large volumes of wat Improved completions, stability	ecovery ble coal seams ane ter/fines	
Analytic models for desorption Geomechanical/geochemical r Definitions and models of fluid Standardized definitions of phy Stress dependence of physica Geologic/geochemical controls Evaluation kerogen type, them Occurrence and diffusion of fre	anical, fracture interference, post-frac wa a gas/condensate behavior models of hydraulic fracturing, including flow, leakoff mechanisms ysical properties (porosity, permeability, al properties s on shale properties nal maturity, gas composition	multilaterals
Table	D.5; Summary of RPSEA Forum Resul	ts
RPSE	A Onshore Unconventional Gas P/	AC
RPSEA Draft Annual Plan	101	April, 2007

As discussed earlier, the Onshore PAC met for their inaugural meeting February 6, 2007 in Houston, Texas. The primary objective for this meeting was to establish an initial framework for the unconventional gas research program.

The PAC prioritized the U.S. unconventional gas resource both by area of geologic activity (geologic formation and by technology hurdles or barriers that currently stand in the way of further economic development. Near term versus long term considerations and balance for the program was discussed. The degree to which one of the three major unconventional resources (tight gas sands, gas shales, coalbed methane) should be emphasized by the research program was also determined.

The following matrix (Table D.6) illustrates the outcome of the prioritization exercise for the geologic formation portion of the exercise.

	СВМ	Gas Shales	Tight Sands	
Existing Play				
45%	San Juan 11	Barnett 12	Green River 11	
	Appalachian 8	Appalachian 11	S. Texas 9	
			Uinta-Piceance 8	
	0	6	7	
Emerging Gas	Play			
45%	Uinta-Piceance 9	Permian 9	Uinta-Piceance/Deep 8	
		Woodford-Oklahoma 5		
		Trenton-Black River 3		
	0	12		
Frontier Area				
10%	Illinois Basin 4	Permian-Woodford 12	Western Oregon/Washington 7	
	N. Mid-Continent 3	Green River 5		
		12	2	

Table D.6; Unconventional Gas Resource Prioritization Matrix

Within Table D.6, the yellow highlight represents the highest ranked formations for each of the respective unconventional resources with the number representing votes received.

The number highlighted in green represents the resource and type of play i.e., existing play, emerging gas play or frontier area; determined to be of highest priority. Plays were defined as:

- Frontier Area Formations, depth intervals, or geographic areas from which there has been no prior commercial development.
- Emerging Gas Play Formations, depth intervals, or geographic areas from which there
  has been limited commercial development activity and very large areas remain
  undeveloped.

RPSEA Draft Annual Plan

102

Existing Play - Active Development Drilling and Production

The percentage numbers on the left side of the matrix represents the percentage of the program that should be allocated to each of the timeframes, existing through frontier.

A second exercise was to identify the issues or barriers that prevented economic development of the unconventional gas resource. The results of this exercise are included in the following Table D.7.

Unconventional Gas	<b>Development Barriers</b>	s
--------------------	-----------------------------	---

Environmental Minimize operations footprint Water Management Produced water

Wellbore-Reservoir Access/Connectivity Horizontal drilling Hydraulic fracture Other stimulation methods Advanced completion methods

## Resource Potential/Characterization (Shales)

Core and Log Analysis Geophysical and Geochemical Data Pre-Drill Prediction

### Reservoir Characterization

Sweet Spot Controls and Predictions Imaging Modeling

### Cost Reduction

Table D.7; Technology Priorities Developed with the Unconventional Onshore PAC

### National Petroleum Council Global Oil and Gas Study

The National Petroleum Council initiated a study in late 2006 to evaluate the Oil and Gas situation around the World in an attempt to evaluate the location and size of these resources. Several committees were formed one of which addressed unconventional gas and another technology. RPSEA participated in both. The unconventional gas team evaluated technology deemed important for development of that resource using three time frames; now to 2010, 2010 to 2020 and the year 2030. The technology under development or needed was identified. Its importance or priority relative to other technology was determined and a brief discussion of each

RPSEA Draft Annual Plan

103

developed.	he following Tables D.8 to D.10 summarize the most important unconventior	nal
gas technol	ies from now to the year 2030.	

Unconventional Gas Technology Under Development or Anticipated by 2010	Need	Discussion
Fracture modeling and analysis, full 3-D models for new types of treatments	High	Incorporating new physics for fracture propagation, in naturally fractured reservoirs, proppant transport, and better models for horizontal and multilateral wells
New fracturing fluids and proppants	High	Strong, light weight proppants are needed. Better fluids that do not damage the reservoir and fracture must be developed
Hydraulic fracturing methods used in horizontal wells	High	Fort Worth basin (Barnett Shale) Increased production rate by 2 - 3 times rate of vertical well
Stimulation methods used in naturally fractured formations	High	Gas shales and coal seam reservoirs are normally naturally fractured. We need a better understanding and better technologies for such reservoirs to include better models to determine gas storage and gas production using multiple gas systems, such as CO <sub>2</sub> , wet gas and N <sub>2</sub>
Micro-seismic fracture mapping and post fracture diagnostics	High	Fort Worth basin (Barnett Shale) Improved understanding of hydraulic fracturing in horizontal wells so that designs can be improved
Data collection and availability during drilling, completions, stimulations and production	High	Significant data are being generated by increased drilling and new tools and techniques. The ability to handle and use data is being challenged. The data need to be evaluated in detail to learn more about formation evaluation, fracture treatments and production
Integrated Reservoir Characterization of geologic, seismic, petrophysical and engineering data	High	More complex reservoirs, lower permeability, greater depth and more cost require a more in- depth understanding of reservoir petrophysics. Better models will be required to properly integrate all the data and optimize the drilling and completion methods.
Horizontal Drilling and Multi-lateral Wellbore Capability	High	Enables development of stacked, thin bed coal seams and reduces environmental impact. Also need to develop multiple wells from a single pad. This technology is very important in gas shales reservoirs, and sometimes important in tight gas reservoirs.
Reservoir Characterization through laboratory measurements	High	We need better core analyses measurements for basic parameters such as permeability, porosity and water saturation. In coal seams and shales, we need better methods for estimating sorbed gas volumes and gas in place values in the reservoir.

104

Unconventional Gas Technology Under Development or Anticipated by 2010	Need	Discussion
Reservoir Imaging Tools	High	Understanding the reservoir characteristics is an ongoing challenge and priority for all unconventional reservoirs.
Overall Environmental Technology	High	We need to reduce the impact of operations on the environment by reducing waste, reducing noise, smaller drilling pads and adequate handling of waste water.
Produced Water Handling, Processing and Disposal	High	Coal seams and gas shales continue to produce significant volumes of water. Efficient handling and environmentally safe and low impact disposal are needed.
Personnel Training/Development	Moderate	Changing and developing technologies, increased activity and environmental challenges require a highly technical and efficient workforce.
Basin Scale Petroleum Systems Studies and Resource Assessment	Moderate	Understanding of each geologic basins complete tectonic and depositional history is needed to establish fundamentals for future exploration and additional recovery of hydrocarbons for both thermogenic and biogenic hydrocarbons.
Basic Research	Moderate	Ongoing development of fundamentals in all technical disciplines will be necessary as challenges continue to increase.
Rapid Technology Transfer	Moderate	Information technology including use of the internet to rapidly share and disseminate best practices.

Table D.8; Summary of currently developing technologies for unconventional gas from now to 2010

2020 Technology for Unconventional Gas Reservoirs	Need	Discussion
Real-Time Sweet Spot Detection While Drilling	High	Will allow the steering of the drill bit to most productive areas of the reservoir.
Coiled Tubing Drilling for Wells Less Than 5000 ft.	High	Will allow the advantages of continuous tubing drilling to be realized (fast drilling, small footprint, rapid rig moves) to be realized for currently difficult drilling areas.
3D seismic applications for imaging layers and natural fractures in shale reservoirs	High	We could improve recovery efficiency from existing wells if we used well testing methods to better understand the reservoirs

RPSEA Draft Annual Plan

105

2020 Technology for Unconventional Gas Reservoirs	Need	Discussion
Produced Water Processing	High	Produced Water is processed and utilized such that it no longer is viewed as a waste stream but as a valuable product for agriculture, industrial use and for all well drilling and completion needs.
Deep Drilling	High	We need to determine how deep we can develop coalbed methane, gas shales and other naturally fractured unconventional reservoirs.
ECBM via CO <sub>2</sub>	High	We need to determine the technological solutions
injection/sequestration Data Handling and Data Bases	High	and screening of suitable deposits/CO <sub>2</sub> pairs Data bases are available and user friendly allowing access to geologic and engineering data for most North American basins, and are being developed
Re-completion and re- fracturing technologies	Medium	for geologic basins worldwide. Small diameter tools, re-fracturing technology, behind pipe hydrocarbon detection, lateral drilling technology have all developed and been integrated for increasing recovery from all know
Technology Integration – Development Planning	Moderate	unconventional gas fields. A systematic approach to developing a CBM field integrating all technology needs development, including the ability to evaluate coal seams prior to completing wells. Effective methods to simulate coal bed performance are required.
Fractured shale formation testing techniques	Moderate	We could improve recovery efficiency from existing wells if we used well testing methods to better understand the reservoirs
Reservoir simulation methods to incorporate all the layered reservoir description, the horizontal wells and the effect of hydraulic fractures	Moderate	We need to better understand the reservoir to plan infill drilling and completion methods needed to optimize gas recovery
Shale facies identification using geochemical source rock analysis and well logs	Moderate	A better understanding of the fundamentals will lead to an increase in the exploration success rate in gas shales reservoirs.
Table D.9; Sum	mary of techi	nologies for unconventional gas for Year 2020
SEA Draft Annual Plan		April, 20

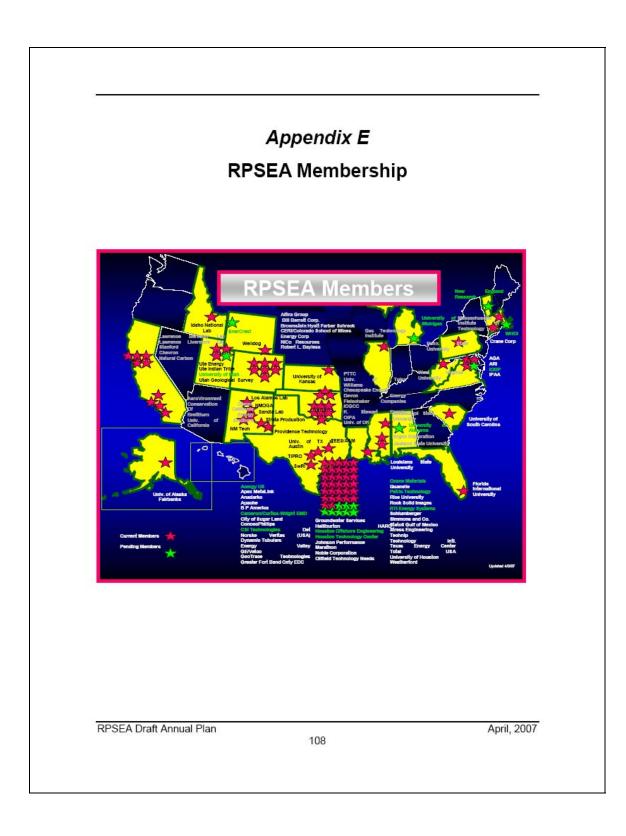
2030 Technology for Unconventional Gas Reservoirs	Need	Discussion
Resource Characterization and Gas in Place Potential Well Drilling and Completion	High High	All of the basins worldwide need to be assessed for unconventional gas potential. The results should be recorded in databases and made available to the producing community around the world. Well drilling technology must be advanced through improvement in down hole drilling systems, better metallurgy and real-time down hole sensors allowing drilling to sweet spots, use of under-balanced drilling where needed, advantages of continuous tubing drilling and efficient utilization of multilaterals.
Enhanced Recovery	Moderate	Well life must be extended through technology integration increasing gas recovery significantly over what is achievable in 2006
Worldwide Technology Dissemination	Moderate	Unconventional gas technology must be disseminated throughout the world. Production will be developed in most of the basins around the world and data will be readily available on the technologies used and the geologic information of each play is also available.
Coalbed farming	Moderate	Biogenic gas stimulation and recovery in situ

Table D.10; Summary of technologies anticipated for 2030

RPSEA Draft Annual Plan

107

April, 2007



AAPG, July 2002. AAPG Explorer (Kathy Shirley – Correspondent). Infrastructure Key to Gas Play - Barnett Shale Living Up to Potential. www.aapg.org/explorer/ 2002/07jul/barnett\_shale.

EIA, 2005, "Annual Energy Outlook 2005", Energy Information Administration, U.S. Department of Energy, Washington, D.C., DOE/EIA-0383(2005)

Energy Information Administration, 2006, "U.S. Crude Oil, Natural Gas, and Natural Gas Liquids Reserves – 2005 Annual Report", Energy Information Administration, U.S. Department of Energy, Washington, D.C., DOE/EIA-0216(2005), Appendix A.

Engler, Thomas W., Ron Broadhead, Martha Cather and William D. Raatz, 2003, "Technology Roadmap for Unconventional Gas Resources", GRI-03/0060, Gas Technology Institute, Des Plaines, IL.

GTI, 2001a. "Tight Gas Resource Map of the United States", GTI-01/0114, Gas Technology Institute, Des Plaines, IL.

GTI, 2001b. "North American Coalbed Methane Resource Map", GTI-01/0165, Gas Technology Institute, Des Plaines, IL.

NPC, 2003. "Balancing Natural Gas Policy, Volume II, Integrated Report", National Petroleum Council.

PGC, 2005. "Potential Supply of Natural Gas in the United States, December 2004", Potential Gas Agency, Colorado School of Mines, Golden, CO

Brownfields — tools to manage the challenges - The right combination of enablers can make the difference; Samantha Hanley, Marketing Manager, Schlumberger Information Solutions Robert Navo, Marketing Manager, Petroleum Engineering Software Products; 2004 Schlumberger Information Solutions, Houston, Texas.

RPSEA Draft Annual Plan

109

April, 2007

## Acronyms

BCF	Billion cubic feet
BO	Barrels of oil
BOD	Board of Directors
BOE	Barrels of oil equivalent (1 BOE = 5.7 MCF gas)
BOEPD	Barrels of oil equivalent per day
BOPD	Barrels of oil per day
CBM	Coalbed methane
DOE	Department of Energy
DOI	Department of the Interior
E&P	Exploration and production
EAG	Environmental Advisory Group
EIA	Energy Information Administration
EPACT	Energy Policy Act of 2005
GOM	Gulf of Mexico
GTI	Gas technology Institute
IPAA	Independent Petroleum Association of America
MCF	Thousand cubic feet
MMCF	Million cubic feet
MMS	Minerals Management Service
NETL	National Energy Technology Laboratory
NGO	Non-Government Organization
NMT	New Mexico Institute of Mining and Technology
NPC	National Petroleum Council
PAC	Program Advisory Committee
PPM	Parts per million
R&D	Research and Development
RAG	Research Advisory Group (Small Producer)
RFP	Request for Proposal
RPSEA	Research Partnership to Secure Energy for America
SAC	Strategic Advisory Committee
SAIC	Science Applications International Incorporated
SME	Subject Matter Expert
TAC	Technical Advisory Committee
TCF	Trillion cubic feet
UDW	Ultra-deepwater

RPSEA Draft Annual Plan

110

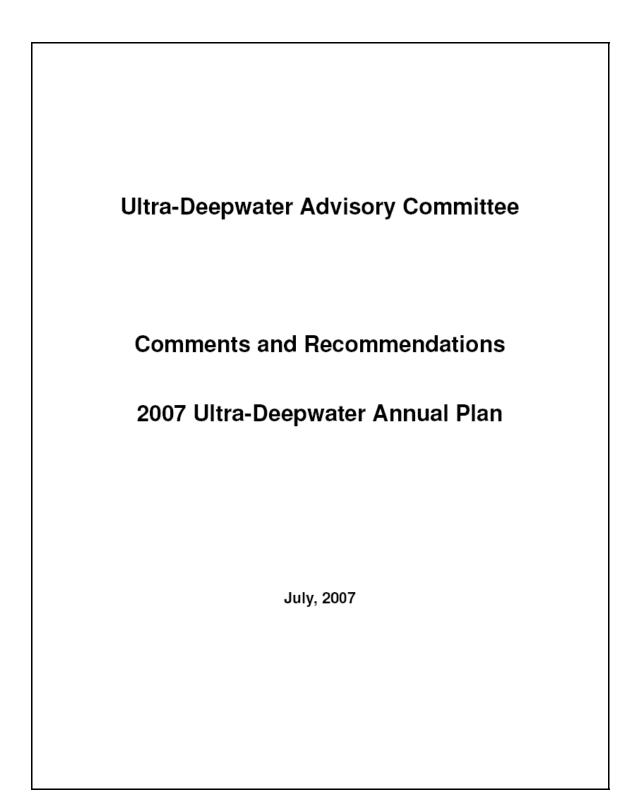
April, 2007

## **Appendix D: Federal Advisory Committee Comments**

The two EPACT 2005 Section 999 Federal Advisory Committees (one for the Ultra-Deepwater program element and one for the Unconventional Natural Gas and Other Petroleum Resources program element) reviewed the Draft Annual Plan (available online at <u>http://www.netl.doe.gov/technologies/oil-</u>

gas/EPAct2005/2007 Draft Annual Plan.pdf). The recommendations of each committee are included here in Appendix D. These recommendations were reviewed by DOE. Any revisions made to the Draft Annual Plan based on these recommendations are reflected in this Annual Plan document.

Advisory Co	mmittee to The Secretary of Energy
The Honorable Samuel W. Bodman decretary of Energy Vashington, DC 20585	July 24, 2007
Dear Mr. Secretary:	
findings and recommendations based	dvisory Committee (UDAC), I am pleased to submit our on our review of the ultra-deepwater portion of the Draft as 2007-2008 Research and Development Plan.
gas well beyond the 10 year R&D hor potential impacted by this technolog	ogram will materially contribute to U.S. supply of oil and izon. It is the consensus of this Committee that the resource y program is significant and of major importance to the a sustainable and consistent approach to the technology elopment.
with a significant infusion of industance Research Partnership to Secure Ene	in developing it were professionally done and inclusive. ry knowledge. The combined Management Team—DOE. rgy for America (RPSEA) and its extended network of lified to plan and execute this complex 10-year R&D
	A is in the final stages of completing the detailed plans for We have confidence that their planning will implement the indations.
<ul> <li>Targeting R&amp;D projects like reduction and increases in er resource development.</li> <li>Properly ranking potential pro- rated projects, because the ava projects outlined in the plan.</li> <li>Enhancing the focus on enviro Allocating sufficient effort to</li> </ul>	chieving Grand Challenge R&D breakthroughs. ly to achieve a significant increase in value through cost fficiency and technology effectiveness in ultra-deepwater ojects and limiting project awards to only the most highly ilable funding will be limited relative to the list of potential
The UDAC recommends proceeding guidelines outlined in our report.	with implementation of the R&D Plan consistent with the
Respectfully submitted, Philip J Grossweiter, Chair (713)-725-4707	$\sim$



### TABLE OF CONTENTS

1.0	INTR	ODUCTION	3
2.0	EXE	CUTIVE SUMMARY AND RECOMMENDATIONS	4
3.0	SUB	GROUP REPORTS	5
	3.1	R&D THEME CONTENT	6
	3.2	SOLICITATION PROCESS	8
	3.3	ENVIRONMENTAL	9
	3.4	ACCESS	. 10
4.0	сом	MITTEE AND SUBGROUP MEMBERS	.12

Page 2 of 13

#### 1.0 INTRODUCTION

The Ultra Deepwater Advisory Committee (UDAC) advisory committee was formed in accordance with provisions of Section 999D(a) of the 2005 Energy Policy Act (EPACT)

The Committee consists of:

- Individuals with extensive research experience or operational knowledge pertaining to the
  offshore oil and gas industry,
- Individuals broadly representative of affected interests in ultra-deepwater oil and gas, including environment and safety.

The provisions of EPACT excluded from eligibility to participate in UDAC, Federal employees and board members, officers and employees of Research Partnership to Secure Energy for America (RPSEA).

The duties of the UDAC under EPACT Section 999 are to advise the Secretary on the development and implementation of programs related to ultra-deepwater natural gas and other petroleum resources and to review the draft annual research plan.

The Committee members were appointed by letters from the Secretary on May 11, 2007. Key milestones for the Committee included:

- Committee members received the draft annual plan on June 12, 2007.
- Committee members participated in a joint meeting with DOE and RPSEA representatives on June 21 in Washington, DC. During this meeting DOE and RPSEA representatives provided an overview of the entire DOE oil and gas research effort, including both the traditional R&D program and elements specified in EPACT Section 999. Committee members provided initial comments regarding the ultra-deepwater portion of the draft annual plan at this meeting.
- During the first two weeks of July, Committee members conducted several teleconference calls to develop and consolidate recommendations regarding the draft annual plan.
- The Committee met on July 24 in Houston. Final recommendations were agreed upon by the Committee at this meeting in accordance with the deadline set by the Secretary and the Designated Federal Officer.

Page 3 of 13

#### 2.0 EXECUTIVE SUMMARY AND RECOMMENDATIONS

These findings and recommendations are at a strategic level and address the overall quality of the plan and provide general guidance regarding setting priorities and execution of the plan through the projected 10 year horizon.

#### Findings:

Successful execution of this R&D Program will materially contribute to U.S. supply of oil and gas well beyond the 10 year R&D horizon. It is the consensus of this Committee that the resource potential impacted by this technology program is significant and of major importance to the Nation. There is a critical need for a sustainable and consistent approach to the technology challenges facing ultra-deepwater development.

The Plan and the processes followed in developing it were professionally done and inclusive, with a significant infusion of industry knowledge. The combined Management Team (DOE, RPSEA and its extended network of industry resources) is uniquely qualified to plan and execute this complex 10 year R&D undertaking.

The Committee recognizes that the program consortium, Research Partnership to Secure Energy for America (RPSEA), is in the final stages of completing the detailed plans for the first two years of the R&D efforts. We have confidence that their planning will implement the program consistent with our recommendations.

#### **Recommendations:**

With regard to overall priorities the committee recommends:

- Providing more emphasis on achieving Grand Challenge R&D breakthroughs.
- Targeting R&D projects likely to achieve a significant increase in value through cost reduction and increases in efficiency and technology effectiveness in ultra-deepwater resource development.
- Properly ranking potential projects and limiting project awards to only the most highly rated projects, because the available funding will be limited relative to the list of potential projects outlined in the plan.
- Enhancing the focus on environmental issues.
- Allocating sufficient effort to assessing and demonstrating the likely benefit of these R&D efforts in capturing additional resources in areas currently not open for access.

Detailed recommendations are provided in Section 3.

Page 4 of 13

#### 3.0 SUB GROUP REPORTS

At the June 21st meeting the following Sub Groups and schedule was established for developing the Subgroup analyses and reports.

#### Four Recommendation Areas:

- Environmental
- Solicitation Process (includes: Success Measures, Technology Transfer)
- R&D Theme Content (includes: Prioritization, Timing Near/Long Term, Grand Challenges, and Drilling)
- Access

#### Schedule

- 7/6 Recommendations to leaders
- 7/11 Compilation of list sent to sub-team
- 7/13 Sub-team conference call
- 7/17 Consolidation list sent to all
- 7/24 Meeting in Houston

#### Treatment of Non-Consensus

In situations where members were divided, the following categorization was used: *Majority Agreement* – 50% or greater of Committee members were in agreement with the statement *Minority Opinion* – fewer than 50% of Committee members were in agreement with the statement

Page 5 of 13

#### 3.1 R&D THEME CONTENT

The Committee recommends the following:

- Drilling and Completions (D&C)
  - Increase emphasis on D&C.
  - Clearly define D&C as a Crosscutting and Grand Challenge technology.
  - Emphasize initiatives to reduce D&C risk and increase technology effectiveness. D&C is
    one of major costs in expanding to Ultra Deep Water.
- Grand Challenge
  - Emphasize R&D initiatives which achieve major breakthroughs vs. simply achieving incremental improvements.
  - Majority Agreement: Budget <u>at least</u> 20% of resources toward achieving Grand Challenge / Game Changing breakthroughs. A Grand Challenge is defined as a transformational technology (refer to page 108 of Draft Annual Plan).
  - Minority Opinion: Percentage not needed in second bullet above.
  - Continue to conduct Workshops with specific objectives of ensuring holistic AND highly innovative approaches are developed.
- · R&D Portfolio balance
  - Consolidate the number of themes and individual R&D projects to minimize dilution of effort.
  - Increase emphasis on long-term vs. short-term priorities. Industry is comfortable with and usually willing to fund short term needs.
  - Increase emphasis on applied science vs. product development activities. Focus should be on areas where industry is not funding.
  - Identify and Prioritize on Key Leveraging and Cross Cutting Technologies vs. field specific needs.
  - In early phases of R&D process, select and execute projects with broad industry support to increase leverage of money, people resources and public support.
- · Met-ocean Criteria (separate from environmental theme)
  - Structure and select initial R&D project(s) to achieve broad support and participation across industry and the appropriate Federal agencies. Worthy of significant effort.

Page 6 of 13

- Characterize Resource Potential
  - Develop R&D projects which build on past studies, with the specific objective of
    assessing and documenting broad potential to add new resources in areas not currently
    open for access. The results of this effort should be widely disseminated.
  - Establish more aggressive technology-enabled targets (> 1%) for resource capture within existing areas of access. Emphasize this point to any potential constituencies opposed to moving forward with the R&D Program.
  - Identify the key technology levers needed to capture additional resources. Further define leveraging technologies as applicable to either the regions currently open for access or to regions not currently open due to restrictions.

Page 7 of 13



#### 3.2 SOLICITATION PROCESS

We recommend that the solicitations and awards focus on big ideas with a wide scope of applications and the greatest impact on unlocking ultra-deepwater (UDW) resources. In other words, research must focus on science and technologies, big challenges that the UDW industry may perceive today as risky and long term.

- Target R&D projects likely to achieve a significant increase in value through cost reduction and
  increases in efficiency and technology effectiveness in UDW resource development. We would
  consider the selection of less than ten projects to be consistent with this general recommendation.
- · Develop specific metrics for monitoring the probability of success of projects.

We recommend that a prioritization be carried out to narrow the focus of the solicitation. The narrowing should take place using the following guidelines:

- The solicitation process should direct the program toward development of technologies that will have the highest impact.
- Develop weighting factors for proposal selection that include assessments of potential size of
  payout and probability of success. In essence, develop at least qualitative assessments of expected
  value of each R&D project.
- Prescreen all potential projects and issue request for proposals (RFP) for only those projects for which RPSEA intends to award a contract. Minimize/eliminate time to prepare proposals which will not likely be funded.
- Create a "projects funnel" in which active projects, as completed, are replaced by stand-by projects ready to be issued.

Although we are recommending a narrowing of the focus of the solicitation, we value the work that has been done. We recommend that R&D projects that do not make the final list for solicitations still be part of the public record, as the exploration and production industry and academia may find them useful in developing proposals to alternative funding agencies.

We recommend that more emphasis must be placed on research projects related to development of UDW discoveries to ensure that the lag between exploration and development is as small as possible. With development, we then know that UDW discoveries are economically viable and therefore a real asset to the nation. Use the cost-sharing component to the fullest extent possible to improve the funding level of R&D development technologies.

We recommend that the RFP must clearly state the intellectual property and technology rights of participating parties, as well as the conditions associated with these rights.

Page 8 of 13

#### 3.3 ENVIRONMENTAL

Our basic knowledge of biological communities that might be affected by ultra-deepwater exploration, development and production activities is limited. Expanding that knowledge base will be important in designing strategies that will minimize or avoid adverse impacts to those communities. Such activity would be a valuable compliment to this program. As the resources of the ultra-deep ocean are explored and developed we will need to expand our ability to identify potential concerns quickly and efficiently.

Ecological impact survey techniques should be developed and adopted to ensure that ultra-deepwater ecosystems that might be affected can be readily identified. Protocols for assessing those ecosystems, especially ones associated with seeps and similar phenomena, should be developed that are compatible with exploration, development and production activities.

It will also be important to address potential environmental scenarios involving natural disasters and industrial accidents, both to satisfy requirements of regulatory agencies and the concerns of the general public. The triggering events which should be considered include: blowouts, hurricanes/earthquakes, catastrophic accidents at offshore facilities, and risk of spills. These analyses are not needed initially, but the R&D program should, in subsequent years develop studies to include:

- Update any existing studies with benchmarks of progress by industry to reduce risks due to blowouts,
- Update, if currently available, or prepare a grass roots study of environmental impacts to GOM infrastructure losses due to recent hurricanes.
- Prepare a risk analysis, using best available risk assessment techniques, to demonstrate to all
  potential stakeholders that any/all future developments in ultra deep water can be managed at
  acceptable levels of risk. This study should include extensive peer review.

#### The Committee makes the following recommendations:

Any proposal funded under the Ultra-deepwater Program Element must include an assessment of the potential environmental benefits/impact of the technology or action that the proposal would create or enhance. Additionally, the environmental benefits and possible mitigation of negative impact(s), if any, should be addressed (both impacts related to the research itself and to the wider application of the technology that is developed).

Expand the industry knowledge base in the met-ocean area, especially related to ultra-deep waters. This would have significant environmental benefits, such as establishing new design criteria for exploration, drilling and production activities and platforms that would minimize potential for accidental discharges, etc. This is a cross cutting theme which is also addressed by the other Task Groups.

Page 9 of 13

#### 3.4 ACCESS

The directives of EPACT 999A and 999B are to increase the supply of natural gas and other petroleum products through "research, development, demonstration, and commercialization of ultra deep water technologies while improving safety and minimizing environmental impacts."

We recommend that each breakthrough technology project that is funded through this program should analyze the applicability to all waters of the U.S. This should include developing updates to estimates of increased reserves of oil and gas in restricted areas. The analysis should include applicability in various met-ocean conditions and geographic locations. In waters having a moratorium, the analysis of applicability should address how the breakthrough technology mitigates those historic environmental and safety issues (blowouts, spills, hurricanes potential, tides, etc.) that led to the moratorium. We recommend that the Secretary of Energy and the Secretary of Interior jointly report the applicability analysis to Congress.

Minority Opinion (start): The UDAC recommends, in addition to the base R&D efforts developed under the Plan, policy efforts which would provide broader (both geographic and geologic) access to U.S. resources to help meet America's growing energy needs. Inputs to the policy making process should consider the following points:

- Additional resource development can occur as it does across America today in an environmentally responsible manner. Energy development and environmental protection can and should continue to coexist.
- Potential for additional resource capture would have a significant impact on U.S. jobs and reductions in U.S. Current Account Deficits. Cumulatively there are likely a few "Prudhoe Bays" out there in currently restricted areas.
- The recently published National Petroleum Council Report indicates likely near term worldwide supply challenges in meeting projected demand. It appears that even with best possible scenarios for developing alternate energy sources and conservation, supply will be short. Incremental production from areas currently restricted from access can have a material impact on worldwide supply and result in downward pressure on oil and gas prices. (Minority Opinion end)

In order to carry out this mission the projects funded through the research and development phases will require flexible access to apply new breakthrough technologies. Special expedited access should be provided to qualifying experimental demonstration projects; once efficacy is proven the breakthrough technology project can continue to operate to allow further study while additional access will be granted through a normal review cycle.

It is recommended that under EPACT Sec. 999A (e) the Secretary of Energy consult with the Secretary of Interior to develop an "Experimental Memorandum of Understanding",<sup>1</sup> which provides:

- An application for an experimental demonstration project will be filed with Minerals Management Service (MMS) and approved in less than 90 days of application.
- The application will provide for a discreet demonstration period with a discreet reporting schedule, which include:
  - a. safety improvement assets
  - b. environmental impact improvements

<sup>1</sup> This concept is similar in principle to EPA approved Experimental Exemption for new technologies.

Page 10 of 13

- 3) In the event that the demonstration project is successful, the project may apply for a permit to extend the scope of the operation.4) The demonstration project may continue to operate and gather data while the greater development of the project is permitted.

In the event the demonstration is unsuccessful, the demonstration equipment would be removed or abandoned as appropriate and in accordance with all applicable rules and regulations.

Page 11 of 13

#### 4.0 COMMITTEE AND SUBGROUP MEMBERS

\* Special Government Employee

Mr. Kent F. Abadie	Manager, Development	Shell Exploration &	New Orleans, LA
	and Production	Production Company	
Mr. Ronald G. Bland	Shared Technologies Manager	Bake Hughes Drilling Fluids	Houston, TX
Mr. Raymond G. Charles	Area Exploration & Geoscience Manager	ExxonMobil Exploration Company	Houston, TX
Mr. Quenton R. Dokken	Executive Director	Gulf of Mexico Foundation	Corpus Christi, TX
Dr. Joe R. Fowler*	President	Stress Engineering Services, Inc.	Houston, TX
Mr. Phil Grossweiler*	Energy Industry Consultant	M&H Energy Services	Houston, TX
Mr. Michael Idelchik	Vice President Advanced Technologies	General Electric Company	Niskayuna, NY
Dr. Luc T. Ikelle*	Robert R. Berg Professor	Texas A&M University	College Station, TX
Mr. Amis Judzis	Vice President	Schlumberger, Inc.	Salt Lake City, UT
Dr. Larry D. McKinney	Director of Coastal Fisheries	Texas Parks & Wildlife Department	Aransas Pass, TX
Mr. Albert Modiano	Vice President	U.S. Oil & Gas Association	Washington, DC
Mr. Richard L. Morrison	Vice President Safety & Technology – GoM Deepwater	BP America Inc.	Houston, TX
Mr. Daniel T. Seamount, Jr.	Commissioner	Alaska Oil & Gas Conservation Commission	Anchorage, AK
Dr. Yoram Shoham*	Geophysicist	Society of Exploration Geophysicists	Bellaire, TX
Dr. Roger M. Slatt*	Gungoll Chair Professor of Petroleum Geology & Geophysics	University of Oklahoma Sarkeys Energy Center	Norman, OK
Mr. Thomas N. Totten	Manager – Marine Strategic Planning	J. Ray McDermott	Houston, TX
Mr. Paul H. Tranter	Vice President Performance & Operations	Transocean, Inc.	Houston, TX
Mr. Paul M. Wiencke	Director	Research Council of Norway	Oslo, Norway
Ms. Mary Jane Wilson*	President and CEO	WZI Inc.	Bakersfield, CA

Page 12 of 13

#### SUBGROUP TOPICS AND MEMBERS

Four Recommendation Areas:

R&D Theme Content (includes: Prioritization, Timing Near/Long Term, Grand Challenges, and Drilling) Lead – Slatt Members – Charles, Fowler, Bland, Judzis, Ikelle, Morrison, Grossweiler, Shoham, Tranter

Solicitation Process (includes: Success Measures, Technology Transfer) Lead – Ikelle Members – Idelchik, Abadie, Totten

Environmental Lead – Dokken Members – McKinney, Wilson, Modiano, Grossweiler, Shoham

Access Lead – Wilson Members – Charles, Seamont

Page 13 of 13

#### Unconventional Resources Technology Advisory Committee Advisory Committee to The Secretary of Energy

July 25, 2007

The Honorable Samuel W. Bodman Secretary of Energy Washington, DC 20585

Dear Mr. Secretary:

On behalf of the Unconventional Resources Technology Advisory Committee (URTAC), it is my pleasure to submit our findings and recommendations based on our review of the unconventional resources technology and small producers portion of the Draft Ultra-Deepwater & Unconventional Gas 2007-2008 Research and Development Plan.

These findings and recommendations are at a strategic level and address the overall quality of the plan and provide general guidance regarding setting priorities and execution of the plan through the projected 10 year horizon.

#### Findings:

Successful execution of this R&D Program will materially contribute to U.S. supply of oil and gas both today and beyond the 10 year R&D horizon. It is the consensus of this Committee that the resource potential impacted by this technology program is significant and of major importance to the Nation. There is a critical need for a sustainable and consistent approach to the technology challenges facing unconventional resource development.

The Committee believes the Plan and the procedures followed in its development to be profession and inclusive, with a significant infusion of industry knowledge. The combined Management Team (DOE, RPSEA and its extended network of industry resources) is highly qualified to plan and execute this complex 10 year R&D undertaking

The committee recognizes that  $\mathbb{RPSEA}$  is in the final stages of completing the detailed plans for the first two years of the  $\mathbb{R}$  of the R due confidence that their planning will implement the program consistent with our recommendations.

#### **Recommendations:**

The committee recommends:

- Technology Transfer
  - The Technology Transfer component of the program needs to be better formalized.
  - A Knowledge Management (KM) Database resource needs to be established and maintained.
  - Technology transfer funding needs to effectively leverage all aspects of the program to ensure a maximum benefit by augmenting and concentrating available funding resources.
  - Given the very limited funding resources available, the Small Producer Component of the program needs to be modified to focus on technology transfer and not on R&D.

#### Unconventional Resources Technology Advisory Committee Advisory Committee to The Secretary of Energy

- Regulatory
  - Regulatory barriers should themselves be a subject for research, as well as considerations in the R&D process.
  - Organize and bring together key individuals from academia, regulatory entities, non-governmental organizations and industry, for one-day brainstorming session(s) to identify key regulatory barriers/issues.
  - Catalogue (identify, compile, and compare) regulatory barriers/issues (federal, state, or local) relating to Unconventional Gas development
  - Identify and recommend regulatory <u>best practices</u> that can serve as flexible models for other governmental bodies to develop rules that allow Unconventional Gas resources to be produced effectively and efficiently.
- Water and Environmental Management (the Committee recommends the following Guiding Principles for RPSEA Decisions):
  - Minimize impacts to natural and cultural resources and sustaining biodiversity, and these considerations will be used in the criteria for project selection.
  - o Minimize fresh water usage and encourage use of recycled fluids.
  - $\circ$  Catalogue existing technology and solutions for treating produced waters
  - Develop new or improve on existing technologies to treat and reuse produced water in an economical and fit for purpose manner.
  - Develop fracturing and drilling fluids capable of tolerating treated produced water and recycled fracturing fluid based water.
- Production Research
  - Extend life of existing wellbores
  - Advance cementing practices & technology
  - Integrate CO2 sequestration/enhanced recovery
  - Develop plans for future activities regarding unconventional oil
  - Emphasize solicitations for comprehensive characterization of the geological, geophysical and geochemical framework of unconventional resource plays.
- Exploration Research
  - Explore effectively in emerging and/or frontier basins with an emphasis on the characterization of shale gas reservoir systems.
  - Improve strategic planning process for exploration R&D.
  - Minimize the exploration footprint.

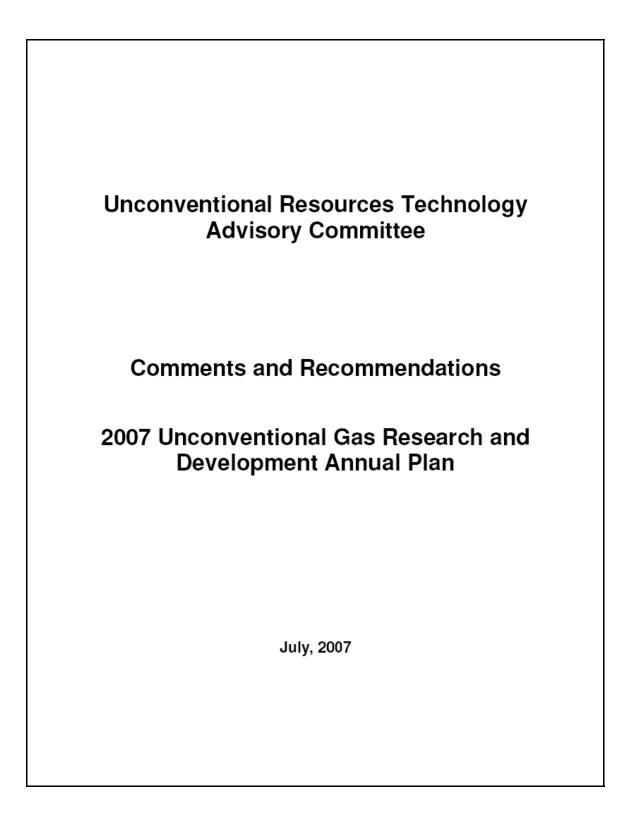
#### Unconventional Resources Technology Advisory Committee Advisory Committee to The Secretary of Energy

- Plan Metrics and Funding
  - Metrics should be established to measure the success of the program. A committee of industry and other stakeholders should be established for this purpose.
  - The program should extend to all oil and gas producing regions of the U.S.
  - The deposit of full \$50 MM of no-year, non-appropriated funds into the Ultra-Deepwater and Unconventional Resources Fund must continue.
  - o Increase future funding with attention to multiple Federal funding sources.
- Inter-Agency and Other Stakeholder Coordination
  - Coordinate with Federal and State resource entities such as the U.S. Fish & Wildlife Service, Bureau of Land Management, U.S. Forest Service. State Environmental Agencies and State Resource Agencies.

The URTAC recommends proceeding with implementation of the R&D Plan consistent with the guidelines outlined in our report.

Respectfully submitted,

Fraci 1.6.63 Sally G. Zinke, Chair (303)-645-9837



	Unconventional Resources Technology Advisory Committee Report	
	TABLE OF CONTENTS	
	TABLE OF CONTENTS	
1.0	INTRODUCTION	3
2.0	EXECUTIVE SUMMARY AND RECOMMENDATIONS	4
3.0	SUB GROUP REPORTS	
	3.1 TECHNOLOGY TRANSFER	
	3.2 REGULATION	
	3.3 WATER AND ENVIRONMENTAL MANAGEMENT	
	3.4 PRODUCTION RESEARCH	
	3.5 EXPLORATION RESEARCH	
	3.6 PLAN METRICS AND FUNDING	
	3.7 INTER-AGENCY AND OTHER STAKEHOLDER COORDINATION	
4.0		
	SUPPORTING DETAIL FOR SECTION 3.4 – PRODUCTION RESEARCH	
	COMMITTEE MEMBERS	
	SUBGROUP TOPICS AND MEMBERS	
	Page 2 of 19	
	Page 2 of 19	

#### 1.0 INTRODUCTION

The Unconventional Resources Technology Advisory Committee (URTAC) was formed in accordance with provisions of Section 999D(a) of the 2005 Energy Policy Act (EPACT)

The Committee consists of:

- A majority of members who are employees or representatives of independent producers of natural gas and other petroleum, including small producers;
- Individuals with extensive research experience or operational knowledge or unconventional natural gas and other petroleum resource exploration and production;
- Individuals broadly representative of the affected interests in unconventional natural gas and other petroleum resource exploration and production, including interests in environmental protection and safe operations;
- Individuals with expertise in the various geographic areas of potential supply of unconventional
  onshore natural gas and other petroleum in the United States.

The provisions of EPACT excluded from eligibility to participate in URTAC, Federal employees and board members, officers and employees of Research Partnership to Secure Energy for America (RPSEA).

The duties of the URTAC under EPACT Section 999 are to advise the Secretary on the development and implementation of programs related to unconventional natural gas and other petroleum resources and to review the draft annual research plan.

The Committee members were appointed by letters from the Secretary on May 11, 2007. Key milestones for the Committee included:

- Committee members received the draft annual plan on June 12, 2007.
- Committee members participated in a joint meeting with DOE and RPSEA representatives on June 22 in Washington, DC. During this meeting DOE and RPSEA representatives provided an overview of the entire DOE oil and gas research effort, including both the traditional R&D program and elements specified in EPACT Section 999. Committee members provided initial comments regarding the unconventional resources and small producers portion of the draft annual plan at this meeting.
- During the first two weeks of July, Committee members conducted several teleconference calls to develop and consolidate recommendations regarding the draft annual plan.
- The Committee met on July 25 in Houston. Final recommendations were agreed upon by the Committee at this meeting in accordance with the deadline set by the Secretary and the Designated Federal Officer.

Section 999 sets the funding for the overall program at a level of \$50-million-per-year over 10 years, provided from Federal lease royalties, rents, and bonuses paid by oil and gas companies. After allocations for program management by NETL and consortium R&D administration by RPSEA, the amounts to be distributed for R&D total \$42.56 million (\$32.06 million per year for consortium R&D and \$12.5 million per year for complementary R&D). It is anticipated that there will be \$13.89 million available for funding the Unconventional Resources program element during each fiscal year beginning with 2007.

Page 3 of 19

#### 2.0 EXECUTIVE SUMMARY AND RECOMMENDATIONS

These findings and recommendations are at a strategic level and address the overall quality of the plan and provide general guidance regarding setting priorities and execution of the plan through the projected 10 year horizon.

#### Findings:

Successful execution of this research and development (R&D) program will materially contribute to U.S. supply of oil and gas both today and beyond the 10 year R&D horizon. It is the consensus of this Committee that the resource potential impacted by this technology program is significant and of major importance to the Nation. There is a critical need for a sustainable and consistent approach to the technology challenges facing unconventional resource development.

The Committee believes the Plan and the procedures followed in its development to be profession and inclusive, with a significant infusion of industry knowledge. The combined Management Team (DOE, RPSEA and its extended network of industry resources) is highly qualified to plan and execute this complex 10 year R&D undertaking.

The Committee recognizes that the program consortium, Research Partnership to Secure Energy for America (RPSEA), is in the final stages of completing the detailed plans for the first two years of the R&D efforts. We have confidence that their planning will implement the program consistent with our recommendations.

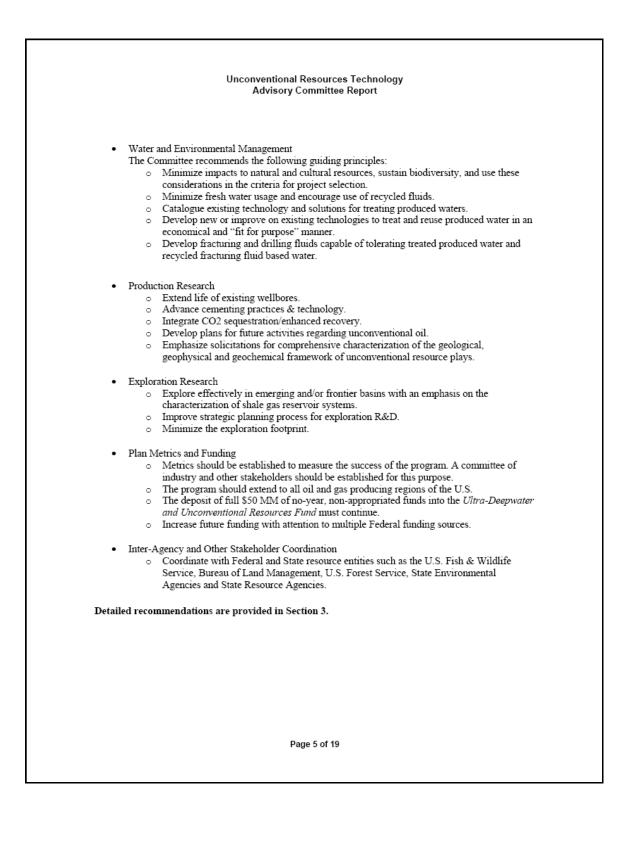
#### Recommendations:<sup>1</sup>

The committee recommends:

- Technology Transfer
  - o The Technology Transfer component of the program needs to be better formalized.
  - A Knowledge Management (KM) Database resource needs to be established and maintained.
  - Technology transfer funding needs to effectively leverage all aspects of the program to
    ensure a maximum benefit by augmenting and concentrating available funding resources.
  - Given the very limited funding resources available, the Small Producer component of the program needs to be modified to focus on technology transfer and not on R&D.
- Regulatory
  - Regulatory barriers should themselves be a subject for research, as well as considerations in the R&D process.
  - Organize and bring together key individuals from academia, regulatory entities, nongovernmental organizations and industry, for one-day brainstorming session(s) to identify key regulatory barriers/issues.
  - Catalogue (identify, compile, and compare) regulatory barriers/issues (Federal, state, or local) relating to unconventional gas development.
  - Identify and recommend regulatory <u>best practices</u> that can serve as flexible models for other governmental bodies to develop rules that allow unconventional gas resources to be produced effectively and efficiently.

<sup>1</sup> See Section 3 for detailed recommendations.

Page 4 of 19



#### 3.0 SUB GROUP REPORTS

At the June 22nd meeting the following Subgroups and schedule were established for developing the Subgroup analyses and reports.

Six Recommendation Areas:

- Technology Transfer
- Regulations
- Water and Environmental Management
- Production Research Themes
- Exploration Research Themes
- Metrics and Funding

#### Schedule

- 7/6 Recommendations to leaders
- 7/11 Compilation of list sent to sub-team
- 7/13 Sub-team conference call
- 7/17 Consolidation list sent to all
- 7/25 Meeting in Houston

#### Treatment of Non-Consensus

In situations where members were divided, the following categorization was used: *Majority Agreement* – 50% or greater of Committee members were in agreement with the statement *Minority Opinion* – fewer than 50% of Committee members were in agreement with the statement

Page 6 of 19

#### 3.1 TECHNOLOGY TRANSFER

Technology Transfer (TT) is one of the most important aspects of R&D and it needs to be carried out in a manner such that the results are disseminated to the widest possible audience. The Annual Plan provides insufficient specifics or even guidelines on how TT would be accomplished. It cannot be left for later development.

The Committee recommends the following:

#### 1) The Technology Transfer (TT) Component of the Program Needs to be Better Formalized:

The Committee believes that the following should be included in the Technology Transfer aspects of the program:

- Program should consist of both technical forums with published proceedings and web based Knowledge Management database.
- Technical forums should provide information of interest to the widest audience of producers possible for maximum dissemination (national coverage).
- All TT should be part of an on-going program, as isolated TT efforts for individual R&D projects have proven to not be as effective as those done as part of an on-going coordinated effort.
- The TT component of the program should be to satisfy the "metric of measurement of success" of
  extending the program to all petroleum producing regions of the United States.

#### 2) Knowledge Management (KM) Database Resource:

The preservation of data from the R&D projects and Technology Transfer program must be retained in a database for maximum dissemination (both near and long term) to the end users. Elements of a successful database resource should include:

- DOE should identify funding for the creation of a database or customization of an existing database as a repository for the information created.
- Project requirements should specify that a portion of the 2.5% TT funding component be used to
  create information to be input into a web-based Knowledge Management database.
- The RPSEA should be required to ensure that R&D results be put into a Knowledge Management database to serve as a resource of technology for producers.
- KM should have the following aspects: be web-based; user sign-in and password (requires
  registration but open to public); standard template format for input; subject matter review
  process; a knowledge push and/or community notification system to stimulate and maintain
  interest; and expected criteria for success.
- Existing petroleum technology transfer databases such as the one already developed by the Petroleum Technology Transfer Council (PTTC) should be used to the maximum extent possible to reduce development and maintenance costs.

Page 7 of 19

#### 3) Technology Transfer Funding To Accomplish What Needs to be Done:

Technology Transfer funding is inadequate to accomplish what needs to be done. Given the very limited funding available, the DOE needs to efficiently leverage all aspects of the program to ensure a maximum return:

- <u>Augment</u> funding from other sources such as the Ultra-Deepwater Program, NETL, other DOE funding, membership programs, and attendance receipts.
- <u>Concentrate</u> funding to serve specific purposes such as requiring grant awardees to invest their TT funding (2.5% of grant amount) in specifically structured ways, such as: (a) development of TT workshop materials; (b) development of material for web-based Knowledge Management database; (c) participation in specified workshops.
- <u>Leverage</u> funding by use of existing programs for the TT component of the DOE program whenever possible, such as PTTC. Fewer dollars would have to be spent than that required to maintain separate program. There would also be a wider dissemination of information.

#### 4) Use of Funds for the Small Producer Program for Technology Transfer:

The most beneficial use of funds for the Small Producer Program is for technology transfer. The Small Producer component of the Program provides the opportunity to extend the program to a much larger audience whose needs are vastly different than those of larger producers. However, with the limited resources available, significant changes need to be made to the proposed program:

- The funding for the Small Producer Component should concentrate on producer education, and be focused on on-going regional problem identification and technology transfer to solve existing problems with following requirements:
  - 1. Development of structured materials/proceedings for workshops.
  - 2. Input of material into web-based Knowledge Management database.
- It is best to use existing programs such as PTTC which already have the industry acceptance and structure to carry out such a program. The Annual Plan, as written, makes no mention of utilizing these valuable resources.
- Given the limited resources available, R&D shouldn't be a focus of this component of the program. R&D projects shouldn't be developed with just "small producers" in mind; R&D benefits all producers.

Additional Comment: Timely release of research results by Federal agencies (including DOE, EIA, and USGS) to the oil and gas exploration and development community, can advance understanding of unconventional resources. We recommend an examination of whether agency regulations or policies may so impede such releases as to merit a "best practices" research solicitation.

Page 8 of 19

#### 3.2 REGULATION

The Committee agrees with the Annual Plan (p. 140): *Regulatory barriers must be identified and understood early in the program development process as they have direct impact on technology solutions,* but regulatory barriers themselves should also be a subject for research.

Unconventional resource development (including gas shales, CBM, tight sands) is sometimes unnecessarily impeded / negatively impacted by governmental regulatory barriers (Federal, state, local) such as rules for well spacing/density, and field development patterns originally developed for conventional reservoir development. For example: state regulatory rules applied to traditional vertical wells may be wholly inappropriate for horizontal wells into unconventional reservoirs.

The Committee recommends the following:

- Organize and bring together key individuals from academia, regulatory entities, nongovernmental organizations and industry, for one-day brainstorming session(s) to identify key regulatory barriers/issues relating to unconventional gas (gas shales, CBM, tight sands) development and propose suggested solutions and/or research opportunities; and based on such sessions,
- 2. Solicit research from appropriate entities (such as IOGCC 2) to:
  - a. Catalogue (identify, compile, and compare) regulatory barriers/issues (Federal, state, or local) relating to unconventional gas development; and
  - b. Identify and recommend regulatory <u>best practices</u> that can serve as flexible models for other governmental bodies to develop rules that allow unconventional gas resources to be produced effectively and efficiently, while protecting correlative rights, preventing waste and the drilling of unnecessary wells, and protecting natural resources and the environment.
  - c. Suggest additional research to address key regulatory barriers, including barriers/issues relating to development of unconventional <u>petroleum</u> resources in future plan years.

<sup>2</sup> Interstate Oil and Gas Compact Commission

Page 9 of 19

#### 3.3 WATER AND ENVIRONMENTAL MANAGEMENT

Recognizing that unconventional gas development is critical to the nation and that such operations are primarily the province of independent producers and that they require fresh water, generally in water-scarce areas, the Committee endorses the Water Management portion of the Annual Plan, with the following recommendations and prioritization in the area of fresh water conservation and sustainable development:

Guiding Principles:

- The improvements to development opportunities comprising the thrust of the Plan should be with an explicit view to minimizing impacts to natural and cultural resources and sustaining biodiversity, and these considerations will be used in the criteria for project selection.
- Minimize fresh water usage and encourage use of recycled fluids

#### Tight Gas and Shale Gas

The Committee strongly endorses the RPSEA proposal to make water management a focus of the intended development. This is in recognition of the facts that these areas are going to be the major source of natural gas in the US within five years, and that independents operate heavily in this arena and that the reservoirs tend to be in water scarce areas. While the plan is well conceived, we recommend the following:

- Catalogue (identify, compile, and compare) existing technology and solutions for treating produced waters.
- Develop new or improve on existing technologies to treat and reuse produced water in an
  economical and *fit for purpose* manner. The purposes, not in order, include: petroleum
  operations (e.g., fracturing and drilling fluids and cementing), agriculture, industrial processes, or
  other potentially beneficial uses.
- Develop fracturing and drilling fluids (in that order) capable of tolerating treated produced water and recycled fracturing fluid based water.

#### Coal Bed Methane

The Committee strongly endorses the specific objectives in this area, in particular recognition of the fact that, unlike other petroleum resources, the associated water is produced <u>before</u> the gas, and so reservoir development <u>requires</u> a viable water management plan. We offer the following guiding statement:

Develop new or improve on existing technologies to treat and reuse produced water in an
economical and *fit for purpose* manner. The purposes, not in order, and recognizing the relative
purity of this water, include: petroleum operations (e.g., fracturing and drilling fluids and
cementing), agriculture, industrial processes, or other potentially beneficial uses.

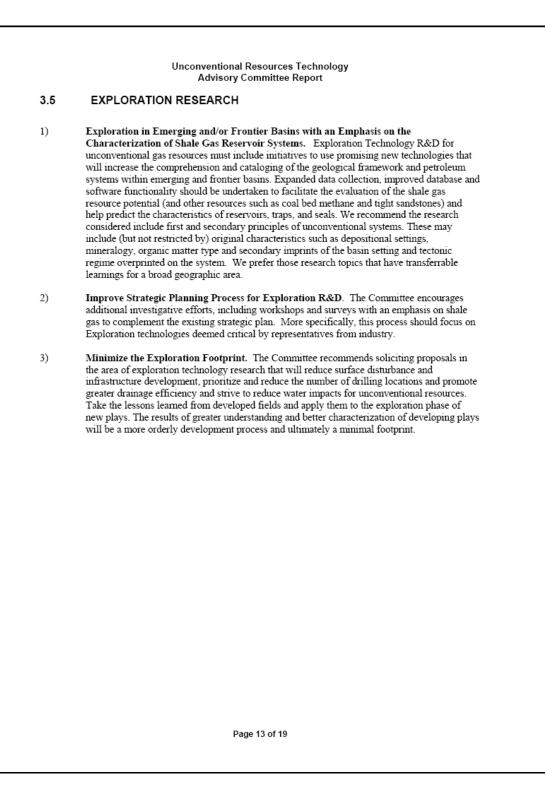
Page 10 of 19

Unconventional Resources Technology Advisory Committee Report 3.4 PRODUCTION RESEARCH The Committee recommends the following: Extending life of existing wellbores Through fluid loss additives, behind pipe pay identification etc. Advance cementing practices and technology Reduce microannulus development CO2 Sequestration/Enhanced Recovery o The program incorporate one or more elements regarding the sequestration of carbon dioxide along with enhanced recovery efforts Program managers should consult with national laboratories and other industry experts to 0 determine how best to integrate R&D activities regarding sequestration with the larger DOE program. Future plans should include both oil and gas, taking into account current reserves, potential increase in recovery, activity, and production. o Amend the first year plan to have the Consortium perform a preliminary examination of "other petroleum" opportunities, using Consortium program administration funds. Thoughtfully identify "other petroleum" R&D opportunities and consider the 0 demarcations between Consortium and Complementary programs in future years (2-10) of the EPACT 999 program in light of available funding.3 The Committee recommends the following be emphasized as a focus area in the solicitation for proposals under shale gas and tight sands Comprehensive characterization of the geological, geochemical, and geophysical 0 framework of unconventional resource plays, particularly emerging plays Supporting Comments: RPSEA's earlier, thoughtful process for identifying the three natural gas theme areas that comprise the plan's Unconventional Resources program element relied heavily on a 2003 National Petroleum Council (NPC) study that considered only natural gas.4 The NPC's new global report (approved July 18, 2007)5 adds information about onshore oil resources, data that RPSEA and its advisers have obviously not had time to digest. For example, NPC 2007 reports estimates of potential payoff from promoting enhanced oil recovery (EOR) from existing reservoirs at an additional 90 to 200 billion barrels of recoverable oil in the United States alone. (EPACT would classify part as "unconventional" because they are uneconomic resources, <sup>3</sup> NETL's complementary program element in the draft lists "enhanced and unconventional oil recovery" as a focus. <sup>4</sup> NATURAL GAS POLICY - FUELING THE DEMANDS OF A GROWING ECONOMY. (NPC 2003). 5 FACING THE HARD TRUTHS ABOUT ENERGY. (NPC 2007) 422 pages. Page 11 of 19

# Unconventional Resources Technology Advisory Committee Report even though NPC's concept might classify them as "conventional".6) These new estimates did not exist in 2003 when NPC produced its natural gas policy study. Section 999 of the Energy Policy Act (EPACT) of 2005 speaks of two Unconventional onshore resource categories: natural gas resources and "other petroleum" resources. The Executive Summary in the draft of a first Annual Plan may seem to exclude "other petroleum" resources as a topic to be addressed by the RPSEA Consortium, reserving it to be addressed to some extent by the NETL complementary Program. However, although the draft plan contemplates no R&D awards by the Consortium for "other petroleum" during the first year, the President of the RPSEA Consortium laudably advises that they will undertake program administration examination of "other petroleum" opportunities. A Minority Opinion regarding supporting detail for this section has been attached as an Appendix to this report (Appendix 4.0 on page 242).

<sup>6</sup> For example, NPC 2007 classifies all CO<sub>2</sub>-EOR R&D as "conventional" in Chapter 3: Technology (page 19 of 62) even as it describes various Existing, Emerging, and Frontier CO<sub>2</sub>-EOR technologies (pages 20-22 of 62).

Page 12 of 19



#### 3.6 PLAN METRICS AND FUNDING

#### Metrics

The Committee recommends development of metrics by which to measure the success of the program that go beyond those that are required by statute (e.g., impact on Federal royalty revenues) to include others that may be of concern to various stakeholders. Metrics of program success must serve purposes of both internal assessment and outside review, such as:

- Increased identified resource endowment in areas where they are not well quantified and reduced uncertainty of the resource volume.
- Increased resources and reserves (both technically recoverable resources and increased economic reserves due to application of new technologies and reduced operating costs).
- USA jobs retention and/or growth.
- Increased recovery factor of oil in place due to application of new technologies.
- Increased revenues to operators and royalty owners and, consequently, increased revenues to the local, state and Federal government.
- Oil and gas production contribution to Gross Domestic Product.
- Off-setting of imports of oil and gas and, consequently, on improved Balance of Payments.
- Technology exposure consisting of number of case studies developed, technology transfer events
  held and number of producers exposed to technologies that will result in production of additional
  reserves.
- Environmental: reduced footprint and reduced emissions.

The Committee strongly recommends extending the program to all oil and gas producing regions of the United States. While individual grant projects in the first year may be situated in one region, plans should be announced early in the program to place projects in other regions. The technology transfer component should extend to various regions of the country starting with the first year.

The development of suitable metrics has proven to be difficult for past R&D and technology transfer projects because different groups and oversight agencies evaluate results differently. For this reason, it is strongly recommended that a committee of industry and other stakeholders outside of RPSEA be appointed by DOE to develop, recommend and evaluate suitable metrics to be used in conjunction with the DOE R&D programs such as this.

#### Funding

The Advisory Committee regards most positively Congress's dedication of \$50 million a year out of Federal royalties for 10 years, starting in this FY2007, toward Federal contributions for domestic oil and gas R&D. This money funds the onshore unconventional resources and small producer programs, the ultra-deepwater program and the NETL complementary program.

The Committee believes that the deposit of no-year non-appropriated funds into the *Ultra-Deepwater and Unconventional Resources Fund* must continue (in addition to annual Congressional appropriations for DOE's traditional or "core" oil and gas R&D programs) and must be used solely for the purposes of this research program as provided under EPACT. This certainty of funding is required in order to implement an efficient and effective long-term R&D program, which the Committee strongly believes is in the national interest.

Page 14 of 19

Furthermore, the Committee questions the adequacy of the current EPACT Section 999 level of \$50 million per year plus appropriations at recent levels, especially regarding onshore opportunities and vital national interests. The Committee, therefore, recommends:

- Attention to multiple Federal funding sources and raised funding levels in order to assure that our
  national government makes requisite efforts to unlock and use the oil and gas endowment right
  here at home, and
- That the second and subsequent annual plans indicate the potential benefits that could be realized through increased funding, for example, by reviewing meritorious opportunities recently foregone due to spending limits.

#### Supporting Comments:

The USA is blessed with large onshore resources of natural gas and oil that are not economically accessible today but could become accessible, on meaningful timetables, if government and industry make requisite investments in R&D and technology transfer.

Proving up USA onshore resources and bringing them into production more rapidly could yield enormous public benefits – worth hundreds of billions of dollars a year – in terms of national security, reduced imports and more favorable balance of payments, less dependence on foreign nationally-owned oil companies, high-quality science and technology jobs in the U.S. and research opportunities for faculty and students at American universities, income to workers and royalty owners (private, state and local as well as Federal royalty owners), and consequently tax revenues.

Developing reserves in the USA will be environmentally more benign than development in many other countries. Also, national oil companies are committing more of their national resources to their own development plans rather than export, the U.S. needs to develop its own resources.

Industry, in the case of onshore resources, means primarily independent oil and gas firms. Independents traditionally invest their cash flow into development of onshore reserves, and will leverage government-sponsored research and technology. The dramatic growth of coalbed methane production over the past 20 years illustrates how the independents leverage good long-term R&D.

The Committee believes that if the Federal government does not sponsor research like this, it will not happen.

Page 15 of 19

#### 3.7 INTER-AGENCY AND OTHER STAKEHOLDER COORDINATION

Research and resource management efforts by other state and Federal natural resource agencies that address wildlife and wildlife habitat concerns are of potential value in planning energy research and demonstration projects. We recommend coordination with Federal and State resource entities such as the U.S. Fish & Wildlife Service, Bureau of Land Management, U.S. Forest Service, State Environmental Agencies and State Resource Agencies.

Page 16 of 19

#### 4.0 APPENDIX

#### SUPPORTING DETAIL FOR SECTION 3.4 - PRODUCTION RESEARCH

Emerging Williston Basin Bakken crude oil resources illustrate roles of independents of varying sizes and of technology transfer work of the PTTC for realizing onshore potentials in the USA (particularly since major oil companies shifted attention to prolific foreign and deep GOM resources). The current play, started by an independent in Montana (named AAPG's "Explorer of the Year") and sustained by independents<sup>7</sup> – with PTTC forums driving technology transfer – accounts for the largest onshore discovery since Prudhoe Bay (MT's Elm Coulee Field, discovered in 2000, now produces over 50,000 BOD; ND Bakken almost 10,000 BOD).

- Estimates of generated oil (mostly remaining in place) range up to 500 BBO, with a most probable range of 200-300 BBO according to the ND Geological Survey.<sup>8</sup>
- An extensive Bakken report left by petroleum geochemist Leigh C. Price when he died in 2000 is available.<sup>9</sup> Bakken hydrogen index data are available in the USGS organic geochemistry database (online at http://energy.cr.usgs.gov/prov/og/)

(Bakken, a light, sweet, liquid crude oil sourced from upper and lower Bakken shales, is produced from the source rock itself or, now more likely, from immediately adjacent rocks to which this oil was expelled without undergoing migration. Bakken oil is often deemed "unconventional" in the sense of being in a continuous-type formation. Challenges are to understand what makes for success in some oil wells and not others, and to raise recovery factors by several percentage points – issues paralleling those for continuous-type Barnett Shale gas.)

Changing unconventional oil appraisals by the Energy Information Administration (EIA) in DOE:

- New, long-term projections in EIA's Annual Energy Outlook 2007 (AEO, a February
  publication) reflect for the first time an additional 20 BBO of onshore, lower-48 crude oil as part
  of the technically recoverable crude oil resource base an increase of more than 20 percent (3.6
  BBO for Bakken crude oil of the Williston Basin and 16 BBO for additional CO<sub>2</sub>-EOR).
- That increase drives up projected onshore production, notably in the Rockies.<sup>10</sup>

Also, other articles at https://www.dmr.nd.gov/ndgs/bakken/bakken.asp

<sup>9</sup> See <u>http://www.undeerc.org/Price</u> which is linked on the PTTC Rocky Mountain web site.

<sup>10</sup> NPC 2007 summarizes: ".... The United States produced 5.2 MB/D of conventional crude oil in 2005, but its domestic production is at best rising slightly in absolute terms while declining as a share of domestic demand. Existing fields ... are generally not seen as having the potential to reverse existing declines. The EIA AEO2007 includes cases showing U.S. conventional crude oil production ranging between 5.25 MB/D and 6.04 MB/D in 2030. ...." [Chapter 2: Supply, Part III: Analysis of Energy Outlooks, Page 12 of 28; .pdf 163 of 422]

Page 17 of 19

<sup>&</sup>lt;sup>7</sup> Wildcat Producer Sparks Oil Boom on Montana Plains; Size of Find Still Unclear, Wall Street Journal, Apr. 5, 2006, page A1.

<sup>&</sup>lt;sup>8</sup> LeFever, J. and Helms, L. Bakken Formation Reserve Estimates [https://www.dmr.nd.gov/ndgs/bakken/newpostings/07272006\_BakkenReserveEstimates.pdf]; Grape, S. Technology-Based Oil and Natural Gas Plays: Shale Shock! Could There Be Billions in the Bakken? [http://tonto.eia.doe.gov/FTPROOT/features/ngshock.pdf].

#### COMMITTEE MEMBERS

Mr. Eugene L. Ames III	Petroleum Geologist and General Manager	Nordan Trust	San Antonio, TX
Dr. Fred Aminzadeh	minzadeh President-Elect		Tulsa, OK
Mr. Kenneth L. Ancell*	Petroleum Engineer	Ancell Energy Consulting, Inc.	Houston, TX
Mr. A. Scott Anderson	Energy Policy Advisor	Environmental Defense	Austin, TX
Mr. David J. Bardin*	Of Counsel	Arent Fox LLP (retired)	Washington, DC
Commissioner Victor G. Carrillo	Commissioner	Railroad Commission of Texas	Austin, TX
Ms. Jessica J. Cavens	Geologist	EnCana Oil & Gas (USA)	Denver, CO
Mr. Russell J. Conser	Manager-GameChanger	Shell International E&P Inc.	Houston, TX
Mr. William S. Daugherty	Chairman and CEO	NGAS Resources, Inc.	Lexington, KY
Mr. James P. Dwyer	Director Drilling Applications, Engineering	Baker Hughes INTEQ	Houston, TX
Ms. Juliette A. Falkner	Senior Policy Advisor	The Nature Conservancy	Arlington, VA
Mr. Joe Frantz	President and CEO	Unbridled Energy Company	Pittsburg, PA
Mr. Jeffrey D. Hall	Manager of Exploration/Exploitation	Devon Energy Corporation	Edmond, OK
Mr. J. Chris Hall	President	Drilling Production Co.	Torrance, CA
Mr. Fred C. Julander	President	Julander Energy Company	Englewood, Co
Mr. Fletcher S. Lewis	President	Fletcher Lewis Engineering, Inc/Rainmaker Oil & Gas	Oklahoma City OK
Dr. Raymond A. Levey*	Director Energy & Geoscience Institute and Research Professor	College of Engineering University of Utah	Salt Lake City, U
Dr. James A. Mosher	Executive Director	North American Grouse	Williamsport, MI
(Resigned July 11, 2007)		Partnership	
Dr. Patrick L. O'Bryan	Technical Director Wells, North America Gas	BP America, Inc.	Houston, TX
Dr. Vikram Rao	Sr. VP, Technology	Halliburton	Houston, TX
Mr. Don L. Sparks	Chairman of the Board	Discovery Operating, Inc.	Midland, TX
Dr. Berry H. Tew	State Geologist and Oil and Gas Supervisor	State Oil and Gas Board of Alabama	Tuscaloosa, AL
Ms. Sally G. Zinke	Geoscience Manger	Ultra Petroleum	Englewood, CO

Special Government Employee

Page 18 of 19

#### SUBGROUP TOPICS AND MEMBERS

#### Six Recommendation Areas:

Technology Transfer (includes: Small Producer Response to Solicitation, and Uptake) Lead – C. Hall Members – Lewis, Dwyer, Ancell, Frantz

**Regulations** Lead – Carrillo Members – Tew, Mosher, Bardin

Water Management Lead – Rao Members – Falkner, Carrillo, Ancell, O'Bryan, J. Hall

Production Research Theme Content Lead – Cavens Members – Sparks, Anderson, Conser, Bardin, Tew

Exploration Research Theme Content Lead – Julander Members – Levey, Aminzadeh, Ames

Metrics (includes: Funding) Lead – Zinke Members – Ames, C. Hall, Daugherty, Bardin, Aminzadeh

Page 19 of 19