



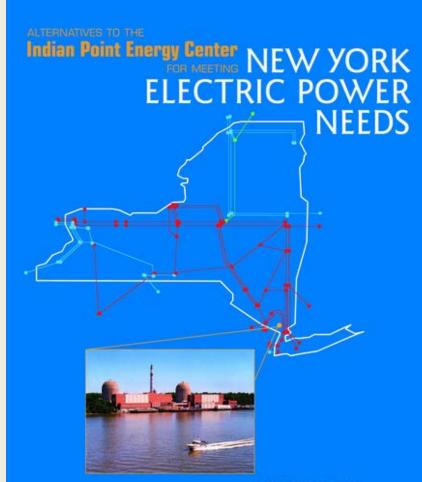




Nexus of Systems Reliability, Energy Costs, the Environment during High Energy Demand Days K. Max Zhang Sibley School of Mechanical and **Aerospace Engineering**

Acknowledgement

- Joe Eto and Pete Capper at LBNL
- Dick Schuler at Cornell
- Mike Swider, Peter Carney and Wes Hall at NYISO
- Ari Kahn and Jamil Kahn, NYC Mayor's Office
- Michael Harrington, ConED





Office of Energy Efficiency and Renewable Energy Office of Electricity Delivery and Energy Reliability

Load Participation in Ancillary Services

WORKSHOP REPORT

DECEMBER 2011

Demand Response Spinning Reserve Demonstration

Prepared for Energy Systems Integration Public Interest Energy Research Program California Energy Commission

Principal Investigator Joseph H. Eto, Lawrence Berkeley National Laboratory

Project Team Janine Nelson-Hoffman, Carlos Torres, Scott Hirth, Bob Yinger, Southern California Edison John Kueck, Brendan Kirby, Oak Ridge National Laboratory Clark Bernier, Roger Wright, RLW Analytics Arup Barat, Connected Energy David S. Watson, Lawrence Berkeley National Laboratory

Spinning Reserve From Responsive Loads

Demand Response Spinning Reserve Demonstration – Phase 2 Findings from the Summer of 2008

Prepared for Energy Systems Integration Public Interest Energy Research Program California Energy Commission

Principal Investigator Joseph H. Eto, Lawrence Berkeley National Laboratory

Project Team Janine Nelson-Hoffman, Eric Parker, Southern California Edison Clark Bernier, Paul Young, KEMA Dave Sheehan, BPL Global Leck, Brendan Kirby, Oak Ridge National Laboratory

Loads Providing Ancillary Services: Review of International Experience

Technical Appendix: Market Descriptions

Grayson Heffner, Charles Goldman, Michael Kintner-Meyer, and Brendan Kirby

March 2003

Prepared by B. J. Kirby

Oak Ridge National Laboratory

Demand Response Providing Ancillary Services

A Comparison of Opportunities and Challenges in the US Wholesale Markets

Jason MacDonald[†], Peter Cappers[†], Duncan Callaway[‡], Sila Kiliccote[†]

[†]Lawrence Berkeley National Laboratory, [‡]University of California, Berkeley 1 Cyclotron Rd, Mailstop: 90R3011, Berkeley, CA 94720

jsmacdonald@lbl.gov, pacappers@lbl.gov, dcal@berkeley.edu, skiliccote@lbl.gov

Outline

- Context: A "peak" problem
- Research statement
- Methodology
- Synergy
 - DOE's research needs
 - NYC's resiliency planning

High Electric Demand Days (HEDD): A "Peak" Problem

- Hot summer days and heat waves
- Power Systems
 - Reliability is compromised
 - **Cost** of electricity is high: expensive peaking generators
- Environment
 - High **ozone** air pollution
 - **Double threats** to public health: *heat* and *air pollution*
- A portfolio of solutions are needed
- The role of demand side resources is critical

July 19, 2013: 33,955 MW in NYCA

- A record hourly peak load for NYISO
- Demand response programs of more than 1,200 MW were deployed in the Hudson Valley and southeastern New York every day in the week of July 15-19.

Wall Street Journal, July 21, 2013: "Reward for Cutting Power at Peak Times"



Target: Peaking Units

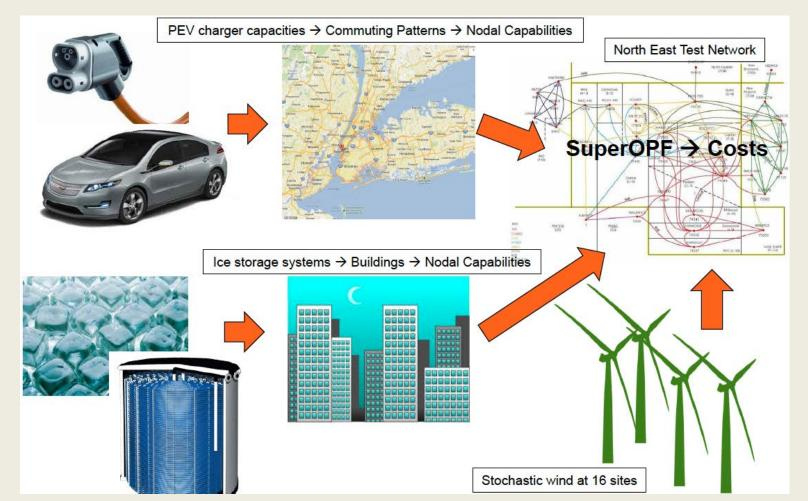
- Low capacity factor, Low efficiency
- 1 MW of clean demand side reductions is NOT necessarily a full equivalent to 1 MW of peaking supply: Location? Services?
- Serve peak demand and provide at least one type of ancillary services to the system including:
 - Black start capability
 - Load pocket support
 - Voltage support
 - Spinning and non-spinning reserves

Research Statement

- A class of costly and high-emitting generation resources provide a whole spectrum of power system reliability services during HEDDs.
- Can we identify a portfolio of alternative resources from both the supply and demand sides to not only provide same or better reliability services, but also at lower financial and environmental costs?
- New York City as a testbed.

Existing framework

• Improve the quality of economic analysis by introducing engineering constrains



Multi-scale modeling: Integrating building energy and power system simulations

Building-level (including distributed energy storage)

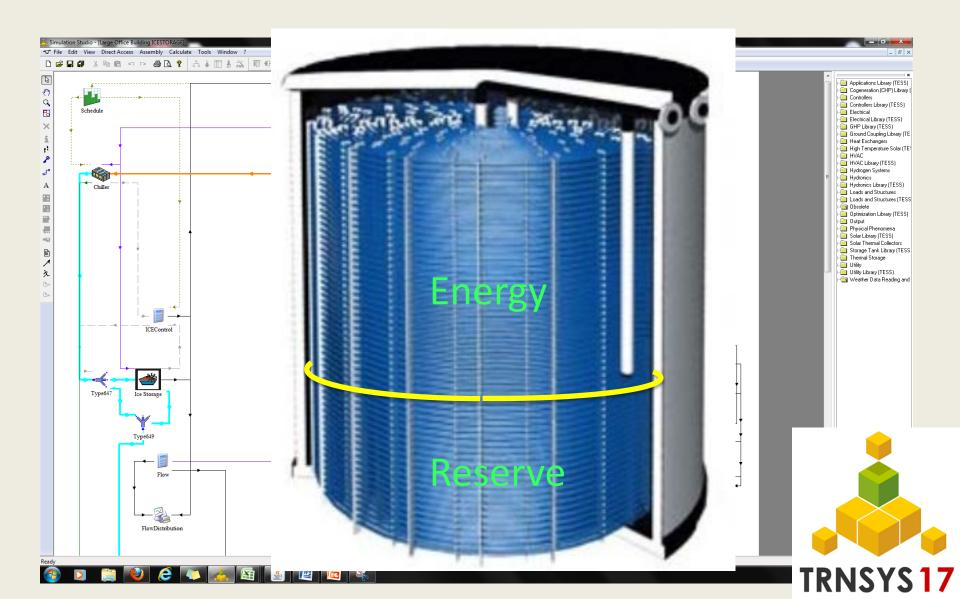
Building thermal mass Thermal storage Electro-chemical storage

Building Modeling

Emergency load curtailment Spinning reserve Voltage support

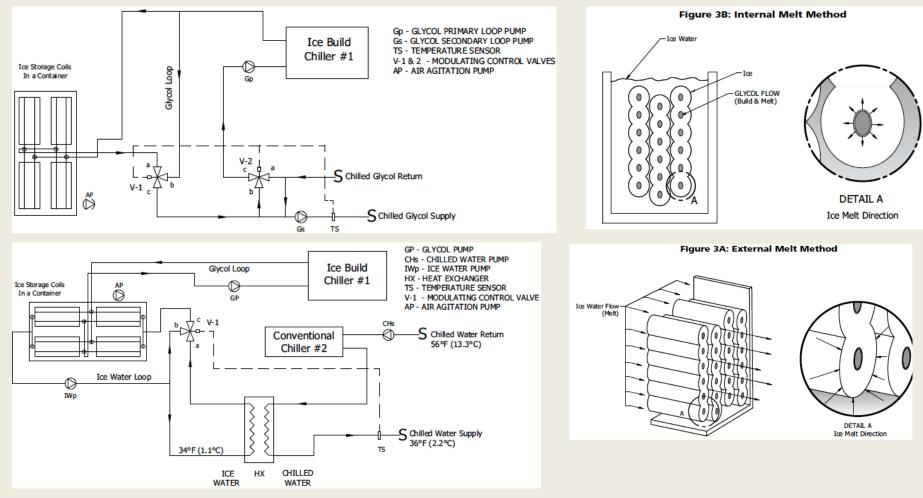
- Load Pocket-level
 - Whether a cluster of buildings can provide aggregated services equivalent to peaking units in the same load pocket
- System-level
 - Further improve the representations of demand resources in SuperOPF

Building Energy Simulations



Internal Melt and External Melt

Design devices to meet power systems' needs



Thermal storage for ancillary services (e.g., ramping and spinning reserve)

Address research needs identified in the 2011 DOE Report

- Characterize the technical potential of load participating in ancillary services (AS)
- Improve building energy management to deliver sustainable and reliable demand response (DR) for AS
- Develop decision support tools for building operators
 - Co-optimization of energy and AS for building systems with thermal or electrochemical storage
- Evaluate the impacts of DR for AS to the operational efficiency of the conventional generation fleet and quantify system-level changes in energy consumption and emissions.

planyc



 Able to bounce back after change or adversity.
Capable of preparing for, responding to, and recovering from difficult conditions.

Syn.: **TOUGH** See also: New York City



The City of New York Mayor Michael R. Bloomberg

Synergy with NYC's Resiliency Planning

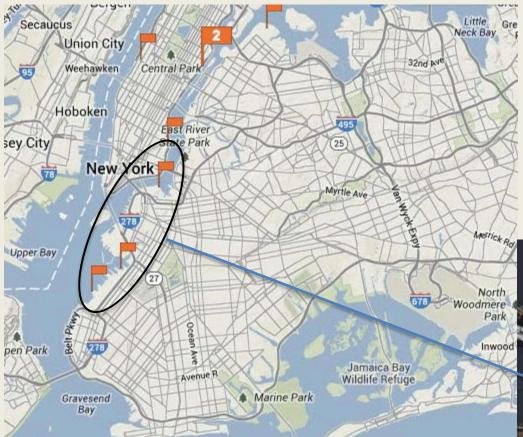
- 90 degree day: ~18 days present to ~57 by 2050.
- By 2050, heat waves could more than triple in frequency, lasting on average one and a half times longer than they do today in NYC.
- Initiatives
 - Work with utilities and regulators to expand citywide demand response programs
 - Work with government and private sector partners to expand the energy efficiency of buildings
 - Work with public and private partners to scale up distributed generation (DG) and micro-grids
 - Incorporate resiliency into the design of City electric vehicle initiatives and pilot storage technologies

planyc

Data Challenges

- Data
 - While on developing PlaNYC, the Mayor's Office have created a detailed inventory for energy use in different sectors
 - Acquired GIS tools from the Mayor's Office
 - Managing data is still a challenge
- Load pocket information is regarded as proprietary
 - Locations of load pockets can be deducted from locations of peaking units

Peaking Units -> Load Pockets



Example: Much of the generation capacity that supplies Brooklyn on a daily basis is located outside the Borough and flows through interconnections across Staten Island or directly into Brooklyn.



Thank you!