2014 WIND POWER PROGRAM PEER REVIEW



Energy Efficiency & Renewable Energy



Offshore Demos

March 24, 2014

Wind Energy Technologies

PR-5000-62152

Contents

GOWind Demonstration Project—Ian Hatton, Baryonyx Corporation

Fishermen's Atlantic City Windfarm: Birthplace of Offshore Wind in the Americas—Stanley M. White, Fishermen's Atlantic City Windfarm, LLC

Project Icebreaker—Lorry Wagner, Lake Erie Energy Development Corporation

WindFloat Pacific OSW Demo Project—Alla Weinstein, Principle Power, Inc.

Hywind Maine—Trine Ingebjørg Ulla, Statoil

New England Aqua Ventus I—Habib Dagher, University of Maine

Virginia Offshore Wind Technology Advancement Project—John Larson, Dominion





Energy Efficiency & Renewable Energy



GOWind Demonstration Project

EE0006103

Ian Hatton

Baryonyx Corporation ihatton@baryonyxcorp.com March 24th 2014



Total DOE Budget¹: \$4.00M

Total Cost-Share¹:\$0.51M

Problem Statement: Reduction of offshore wind LCOE by enabling placement of larger capacity, more efficient turbines in areas of superior wind resource with known hurricane risk.

Impact of Project: Opens more USCS to development, industry to supply chain stimulation & export potential for derived technology & 'know-how'

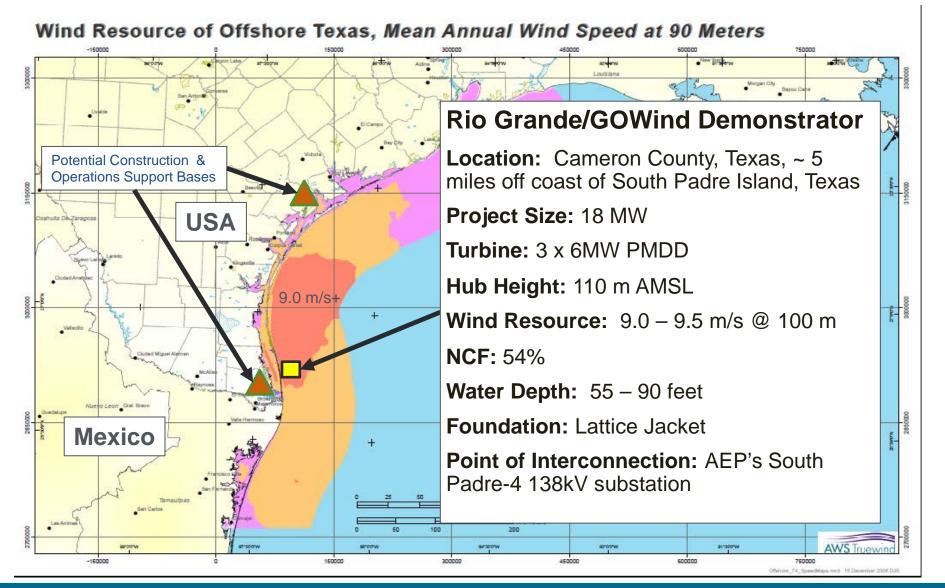
This project aligns with the following DOE Program objectives and priorities

- **Optimize Wind Plant Performance:** Reduce Wind Plant Levelized Cost of Energy (LCOE)
- Accelerate Technology Transfer: Lead the way for new high-tech U.S. industries
- Mitigate Market Barriers: Reduce market barriers to preserve or expand access to quality wind resources
- Advanced Grid Integration: Provide access to high wind resource areas, and provide cost effective dispatch of wind energy onto the grid
- **Testing Infrastructure:** Enhance and sustain the world-class wind testing facilities at Universities and national laboratories to support mission-critical activities
- **Modeling & Analysis:** Conduct wind techno-economic and life-cycle assessments to help program focus its technology development priorities and identify key drivers and hurdles for wind energy technology commercialization

¹Budget/Cost-Share for Period of Performance FY2012 – FY2013

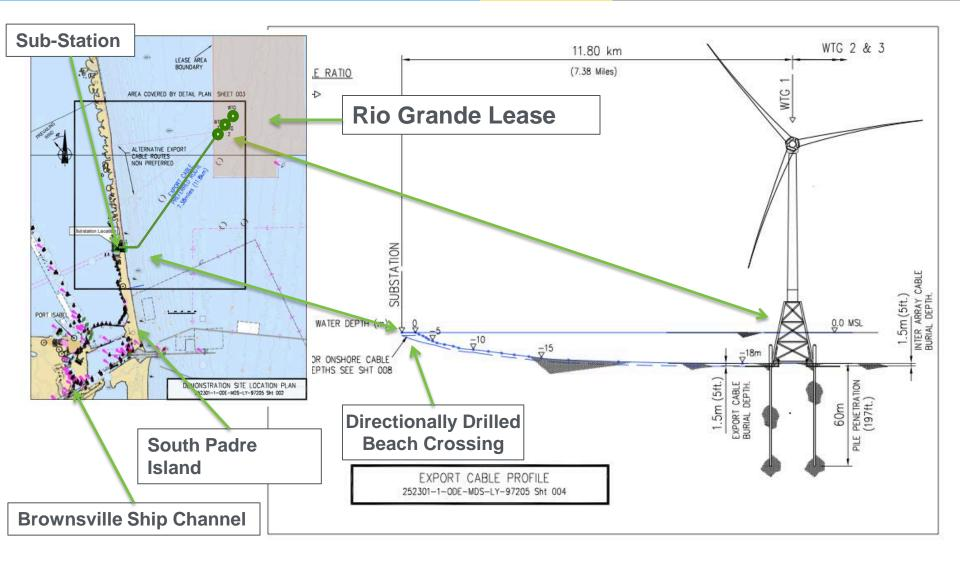
GOWind Location





GOWind General Arrangement

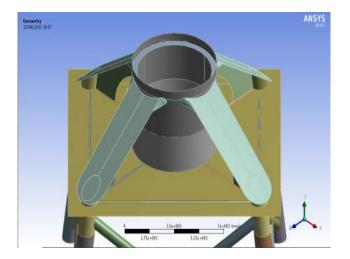
U.S. DEPARTMENT OF



Technical Approach

ENERGY Ener

- Sub-structure evaluation
 - Coupled load analysis with 6MW PMDD turbine
 - Incorporate lower cost plated transition piece – broadens fabrication market
- Addressing
 - Reconciliation of API & IEC codes and design specifications integrated turbine / foundation analysis.
 - Vessel strategy modifying approach in order to avoid costly heavy-lift, via utilization of retrofitted vessels already in the Gulf of Mexico.





Technical Approach

U.S. DEPARTMENT OF

- Wind Measurement Plan
 - Low cost options to optimize sitespecific layout.
 - Enables project to achieve increased energy yield and lower LCOE.
 - Utilized Sgurr's second generation scanning LiDAR, Galion, to capture wind measurements offshore.
 - 7 Months data acquired.
 - Combination provides:
 - More accurate wind resource measurement at discrete locations at significantly less cost than a permanent met-mast
- First offshore deployment of Tethersonde



Technical Approach-Data Acquisition

U.S. DEPARTMENT OF

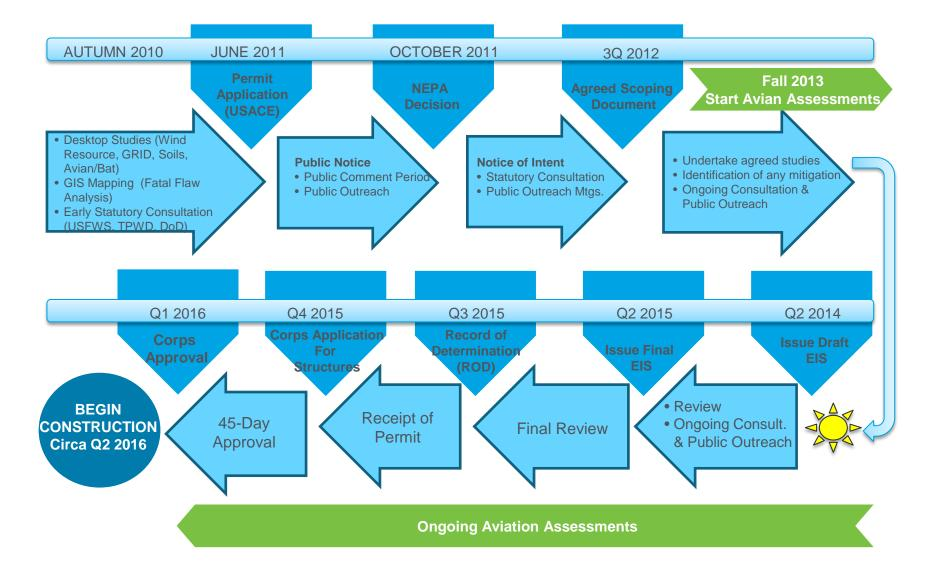
- Site Permitting Plan
 - Buoy deployment of Acoustic Thermographic Offshore Monitoring.
 - Airflown continuous highresolution imagery addressing avian and near surface aquatic species presence at the wind farm development area.
 - Produces accurate objective/verifiable avian measurements via combination of ATOM, High-Res imagery and NEXRAD analysis.
 - More accurate & eliminates human error from visual avian counts.





Technical Approach - Permitting

U.S. DEPARTMENT OF



Accomplishments and Progress

Energy Efficiency & Renewable Energy

U.S. DEPARTMENT OF

ENERGY

- Significant progress made in Budget Period 1
- Key achievements:
 - Developing the required 50% Front End Engineering Design (FEED) to support the economic and financing activity (Sub-Task 1 – Design & FEED);
 - Deploying the Acoustic Thermographic Offshore Monitoring System (ATOM), the Galion 2nd Generation Galion LiDAR, and the balloon-borne buoy-mounted measurement system, the "tethersonde" (Sub-Task 2 – Innovation)
 - Advancing the EA and EIS Permits with the U.S. Army Corps of Engineers, receiving approvals for buoy installations and geophysical, and obtaining Determinations of No Hazard for the 3 turbines from the Federal Aviation Administration (Sub-Task 3 – Permitting & Environmental);
 - Completed ERCOT screening study and executed Interconnection Study Agreement advancing the grid integration (Sub-Task 4 Grid Integration)
 - Assembly of wide-ranging expressions of interest from financial institutions and business entities for equity and structured project finance as well as offtake opportunities. (Sub-Task 5 – LCOE & Economic Analysis).

Project Plan & Schedule



Energy Efficiency & Renewable Energy

Milestone	Date Expected
Project Consent	2014 - May
USACE Permit	2014 - July
DOE FONSI	2014 - September
SGIA (Interconnect Agreement)	2014 - December
100% FEED Completer	2015 - January
Appoint Main Contractors	2015 - February
Receive Final EIS	2015 - June
Financial Close	2016 - January
Start Onshore Installation	2016 - February
Start Offshore Installation	2016 - July
Offshore Installation Complete	2017 - January
Commercial Operations Date	2017 - April

Comments

- Project Initiation February 2013.
- Planned completion December 2017
- Project on schedule



Energy Efficiency & Renewable Energy

Partners, Subcontractors, and Collaborators:

- Enterprize Energy
- ODE Ltd.
- Keppel-Amfels
- ASI / Iowa State University
- Sgurr Energy
- University of Texas, Austin & Brownsville
- Texas A&M University, College Station, Corpus Christi

Communications and Technology Transfer:

- Public EIS Scoping Meetings
- Development region presentations
- Stakeholder consultation in EIS process
- Industry presentations USA & Asia



FY14/ Next Steps :

- Design work to 100% FEED Status
- Construction of atmospheric circulation model
- Issuance of Environmental Permit by USACE
- Execution of Standard Generator Interconnection Agreement
- Secure off-take either via traditional PPA or modified market structure
- Equipment contracting
- Project Financing

Proposed future research:

- Engineering
 - Blade durability
 - Monitor tethersonde and deploy offshore LiDAR
 - Fine tune jacket/transition piece based on updated metocean & geophysical work
- Environment
 - Continue avian, bat and marine mammal migration studies and record presence/absence on site
 - Prepare alternatives report

Wind Power Peer Review



U.S. DEPARTMENT OF

Energy Efficiency & Renewable Energy



Fishermen's Atlantic City Windfarm: Birthplace of Offshore Wind in the Americas

Stanley M. White, P.E.

Fishermen's Atlantic City Windfarm, LLC Stan.White@fishermensenergy.com 609-350-7455 March 24, 2014



Total DOE Budget¹: \$4.000M

Total Cost-Share¹:\$0.917M

Problem Statement: Cost of energy from offshore wind needs to be driven down - The Project is an Advanced Technology Demonstration Project configured specifically to demonstrate technologies that promise to reduce the cost of energy when implemented at a commercial scale.

Impact of Project:

- Project identified optimal substructure
- Plans in place to build 5-turbine, 25 MW wind farm off of Atlantic City
- Plans in place to make the wind farm a virtual empirical laboratory to validate turbine performance, substructure performance, and various additional innovations
- Identified innovations that can reduce LCOE by 20%
- Wind farm location shares met-ocean characteristics with 51,000 square miles of ocean from MA to SC suitable for 450,000 MW of OSW capacity.

Project aligns with the following DOE Program objectives and priorities:


- **Optimize Wind Plant Performance:** Reduce Wind Plant Levelized Cost of Energy (LCOE)
- Mitigate Market Barriers: Reduce market barriers to preserve or expand access to quality wind resources
- **Testing Infrastructure:** Enhance and sustain the world-class wind testing facilities at Universities and national laboratories to support mission-critical activities
- Modeling & Analysis: Conduct wind techno-economic and life-cycle assessments to help program focus its technology development priorities and identify key drivers and hurdles for wind energy technology commercialization

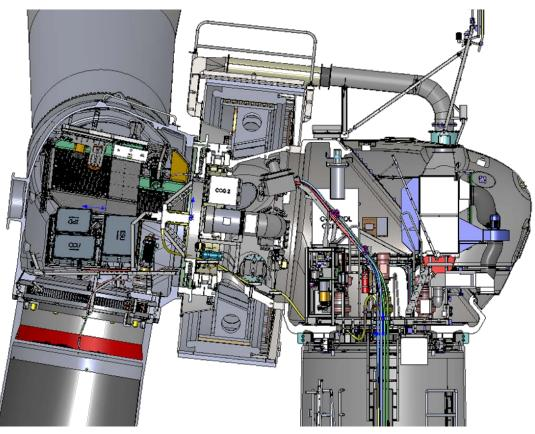
¹Budget/Cost-Share for Period of Performance FY2012 – FY2013

Technical Approach - Turbines

U.S. DEPARTMENT OF

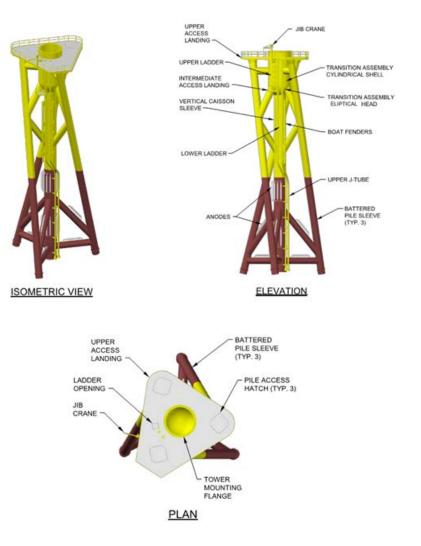
- Advanced Direct Drive
- 1st Generation of turbine purpose built for offshore duty
- XEMC Darwind XD-115-5MW turbine
- Yaw and independent blade pitch control
- Prototypes Operational 2 Years
- IEC Type Certified By DNV
- SOPO Task 1.1.7, Turbine Testing, plans complete (including using Clemson/DOE test facility in future budget periods)





Technical Approach – Support Structure

- Project investigated 2 support structure types for both Demonstration Project and utility scale Project
- Inward Battered Guide Structure (IBGS) won The Carbon Trust competition
- Design in 2012-2013 proved:
 - IBGS 27.3% lighter than monopile for Demo Project
 - IBGS 32.2% lighter than monopile for Utility Scale Project
 - Further innovations will likely further reduce weights and costs



Technical Approach – Wake Redirection





- Optimizes wind farm performance in contract to optimizing individual turbines
- Modeled multiple alignment cases (0 and 25% shown above)
- Creates 10% more energy when prevailing wind aligned with array
- On an annual basis (all directions) indicates 1.5% increase in output
- Biggest impact may be in allowing turbine spacing to be tighter than typical 9 turbine diameters, without loss of production

Technical Approach – Construction Cost Estimating

- Core element of project was to determine most cost effective substructure
 - IBGS vs Monopile (the two finalists from earlier analysis)
- Methodology included:
 - Designs completed for *both* IBGS & Monopile for Demonstration and Utility Scale Projects (4 designs)
 - Formal solicitation for fabrication and installation & full comparative analysis
- Results were Conclusive (Table 1)
- Secondary Conclusions:

- Table 1Fabrication and Installation Cost SummaryFoundationDemo. ProjectMonopile\$53 millionIBGS\$42 million
- IBGS Domestic fabrication, landward staging with traditional capacity cranes, no special ground capacity, offshore installation with locally available floating crane vessels
- Monopile Foreign fabrication, landward staging only with high capacity specialized cranes, 3000 psf ground capacity, offshore installation with specialized high capacity crane vessels

The Project successfully accomplished all but one task which has been in progress since FY2011 and it is anticipated to be completed by Q3FY2014

Task 1 Design									
1.1 Research and Development									
1.1.1 Support Structure Design Basis									
1.1.2 Wind Turbine Design Basis									
1.1.3 Electrical System Design Basis									
1.1.4 Foundation Comparative Analysis									
1.1.5 Foundation Design & Certification									
1.1.6 Metocean Characterization									
1.1.7 Testing - Turbine Test Plan									
1.1.8 Wind Plant Design Criteria Evaluation									
1.1.9 Vibrohammer Feas. Study (Conditional on Monopile)	n/a								
1.1.10 Windplant Performance and Wakes									
Task 2 Installation, Operation and Maintenance									
2.1 Foundations									
2.2 Cable									
2.3 Turbines									
2.4 Turbine Transport and Lift									
2.5 Substation									
2.6 Operations and Maintenance									
2.7 Finance, Preparation for Financial Close/Procumnt									

2.7.1 Procurement							
2.7.2 Financial Close							
ask 3 Environmental and Permitting							
3.1 Permits and Permit Modifications							
3.2 Avian Monitoring - System Development							
3.3 Marine Mammal Monitoring - System Development							
3.4 Bat Deterrent							
ask 4 Interconnection							
4.1 Interconnection Studies							
4.2 Power Offtake/NJBPU OREC Approval	90+%						
ask 5 Economic Analysis and LCOE							
5.1 Establish Baseline for LCOE Analysis							
5.2 Refine LCOE Estimate for Proposed Project							
5.3 Evaluate System Impacts of Project Innovations							
ask 6 Project Management and Reporting							
6.1 Planning (Scheduling, Budgeting, Etc.)							
6.2 Project Management (Vendor, Financ., Contract, Etc.)							
6.3 Reporting (Financ, Progress, Qtr. and DOE Meetings)							
6.4 Education and Outreach							
6.5 Financial Forecasting, Management and Coordination							

Project Plan & Schedule

U.S. DEPARTMENT OF

Summary		Legend												
Funding Opportunity Announcement (FOA) Number:DE-FOA-0000410							Work co	mpleted						
U.S. Offshore Wind: Advanced Technology Demonstration Projects							Pre-Award Work							
Award Numbere: DE-EE0005984							Current	Work						
							Milestor	nes & De	liverable	es (Origiı	nal Plan)			
							Milestor	nes & De	liverable					
		FY2	012			FY2	2013							
	ec)	Q1 (Octt-Dec)	ar)	(u	p)	Q1 (Octt-Dec)	ar)	(L	(d					
	Q1 (Octt-Dec)	(Jan-Mar)	Q3 (Apr-Jun)	Q4 (Jul-Sep)	Lt-D	Q2 (Jan-Mar)	Q3 (Apr-Jun)	Q4 (Jul-Sep)	ц-р	Q2 (Jan-Mar)	Q3 (Apr-Jun)	Q4 (Jul-Sep)		
	õ	(Jar	(Ap	lul)	Ő	(Jar	(Ap	lul)	õ	(Jar	(Ap	lul)		
Task / Event	Q1	Q2	Q 3	Q4	Q1	Q2	03 03	Q4 (Q1	Q2	0 3	Q4		
•			ΠĪΤ	ΠĪΤ	TT	TT	ΠĪΤ		TĪT			ΠĪΠ		
Project Name: Fishermen's Atlantic City Windfarm: Birthplace of Offs	shore V	Vind in t	he Ame	ericas										
1 Design Basis Support Structure, Turbine and Electrical System														
2 Foundation Comparative Analysis														
3 Foundation Design														
4 Wind Plant Design Criteria								•						
5 Wind Plant Performance and Wakes														
6 Environmental and Permitting (Study and Permits)														
7 Installation and O&M Planning (Including full solicitation budgets)														
8 Marine Mammal and Avian system development														
9 Interconnection Studies														
10 Refine LCOE														
Current work and future research														
1 BP1 Down Select Presentation and Work Plan BP2-BP5														
2 Power Offtake (Legislative submittion defense and approval)														

Comments

- Project for Budget Year 1 Complete
- Down Select to complete project to be announced in early May 2014
- Wind farm is nearly "Shovel Ready", ready to initiate final EPC contracts in Q3 2014
- Sole remaining obstacle: Offtake agreement with NJBPU needs to be completed



Partners, Subcontractors, and Collaborators:

- XEMC-Darwind: Turbine and tower supply
- Weeks Marine: Turbine, tower and support structure transport and install
- Marmon Utilities: Cable furnish and install (offshore and onshore)
- DCO Energy: Substation design and construct
- Mott MacDonald: Project Management
- Keystone Engineering: Support structure design

Communications and Technology Transfer:

- AWEA 2013 Offshore Conference (Oct. 2013)
- Greenpower 2014 Conference (Feb 2014)
- AWC Conference (domestic supply chain)(Jan 2013)
- Interim report to DOE staff (Oct. 2013)
- Obtained precedent-setting acknowledgement from New Jersey BPU that project created "net benefits" to the state of New Jersey (published results at <u>http://www.fishermensenergy.com/regulatory-process.php#docs</u>)
- BOEM Workshop (Mar 2013)
- FACW Risk Management Workshop (Jul 2013)
- Bat Deterrent Workshop (Aug 2013)
- North East Bat Working Group (Jan 2014)

- Multiple interviews with publications
- Inspired multiple letters to publications and legislators



Energy Efficiency & Renewable Energy

FY14/Current research:

- 1. Submitted Down Select and Work Plan for BP2 BP5
- 2. Obtain final power off-take approval Q3 2014 (last barrier)
- 3. Close financing, complete engineering and initiate procurement
- 4. Commence manufacturing of turbine to be tested at Clemson [formal name of facility]
- 5. Let contracts for all major packages
- 6. Finalize wake control plan, implementation plan and schedule

Proposed future research (BP2- BP5):

- 1. Empirical validation of substructure forces and performance
- 2. Empirical validation of turbine performance
- 3. Empirical validation of wake direction
- 4. Empirical validation of marine mammal acoustic net during construction
- 5. Empirical validation of avian detection during operations
- 6. Empirical validation of economic impact (costs and benefits)



FY14/Current and proposed future research: Below is the planned schedule for BP2-BP5

ID	Task Name	HALF 1, 2014						HALF 2, 2014					HALF 1, 2015						HALF 2, 2015					HALF 1, 2016					HALF 2, 2016				
U		J	F	M	AI	VI J	J	JA	\ S	0	Ν	D	J	F	М	A	М	J	J	A S	6 0	N	D	J	F	М	AN	IJ	J	A	S	0 1	ND
0	DOE Down Select																							1									
1	Secure Offtake (OREC)																																
2	Close on Financing						•				h													1									
3	Close on Major Vendor Agreements						*																										
4	Complete Final Engineering						*																						-				
5	Issue Notices to Proceed with Initial Deposits										۲	ר																					
6	Fabrication and Manufacturing																																
	a. First Turbine (including transport to Clemson)					l	•]																		
	b. Balance of Turbines						1																			1							
	c. Foundations											Ļ			ľ																		
7	Clemson Testing and Commissioning						1								Ĺ																		
8	Landward Cable and Electrical Infrastructure										Ť										•												
9	Transport Major Components to NJ						1																		-	¥							
10	Offshore Construction						-																				Ļ						
11	Commissioning and Commercial Operation						1																	1 1 1									
12	Conduct Post-Construction Monitoring and Research																														Ť		



Energy Efficiency & Renewable Energy



Project Icebreaker™

Dr. Lorry Wagner

Lake Erie Energy Development Corporation (LEEDCo) lwagner@leedco.org | (216) 965-0615 March 24, 2014



Total DOE Budget¹: \$3.946M

Total Cost-Share¹:\$1.085M

Problem Statement: In order to unlock the 700+ GW of offshore wind potential in the Great Lakes, the challenges of ice and soil conditions must be resolved.

Impact of Project: Icebreaker will catalyze a new industry that creates thousands of jobs and helps to heal the environment.

This project aligns with the following DOE Program objectives and priorities:

- **Optimize Wind Plant Performance:** Reduce Wind Plant Levelized Cost of Energy (LCOE)
- Accelerate Technology Transfer: Lead the way for new high-tech U.S. industries
- Mitigate Market Barriers: Reduce market barriers to preserve or expand access to quality wind resources
- **Testing Infrastructure:** Enhance and sustain the world-class wind testing facilities at Universities and national laboratories to support mission-critical activities
- Modeling & Analysis: Conduct wind techno-economic and life-cycle assessments to help program focus its technology development priorities and identify key drivers and hurdles for wind energy technology commercialization

¹Budget/Cost-Share for Period of Performance FY2012 – FY2013

ENERGY Energy Efficiency & Renewable Energy

Technical Approach

- Draw on European experience adapt it for Lake Erie conditions
- Thoroughly assess the site with a special focus on ice loads
- Detailed design with coupled loads analysis and scale model testing
- Collaborate with regulators on siting
- Proactively engage key stakeholders and area residents
- Market-based power sales strategy
- Solicit commitments from European & local banks

Key Issues

Engineering, permitting, public acceptance, power sales, supply chain development

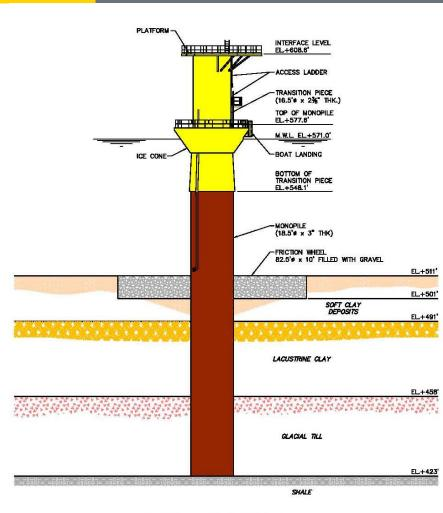
Unique Aspects

- Sell the power to the people who want to buy it
- Wind, wave, soil, and ice conditions common to the Great Lakes

Accomplishments and Progress

Engineering

- Preliminary design for an innovative monopile foundation suitable for Lake Erie's soil and ice conditions
- ✓ Six innovations that lower LCOE by \$0.0419 per kWh
- Patent application for foundation innovations

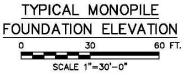


U.S. DEPARTMENT OF

ENERGY

Energy Efficiency &

Renewable Energy

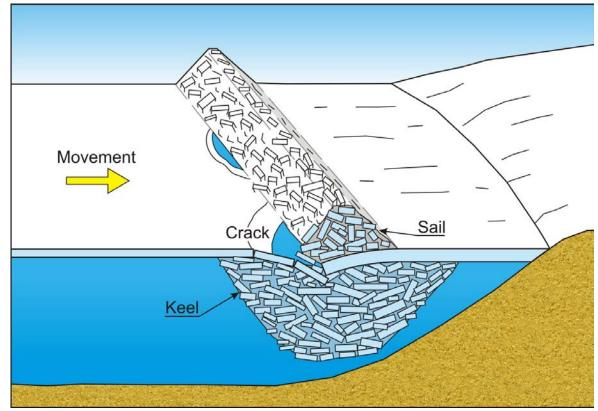




Energy Efficiency & Renewable Energy

Site Assessments

- ✓ Geotechnical analysis; soil samples & pressure tests
- \checkmark 6 years of wind data
- ✓ Metocean analysis
- ✓ Ice formation and load characterization
- ✓ Avian & bat risk assessments
- ✓ Environmental Assessment



Accomplishments and Progress

U.S. DEPARTMENT OF

Energy Efficiency & Renewable Energy

Permitting & Site Control

- Permit Applications Filed for all Federal and State approvals
- Endorsements from key stakeholder organizations
- ✓ Submerged lands lease from the State of Ohio
- Grid Interconnection Application Filed

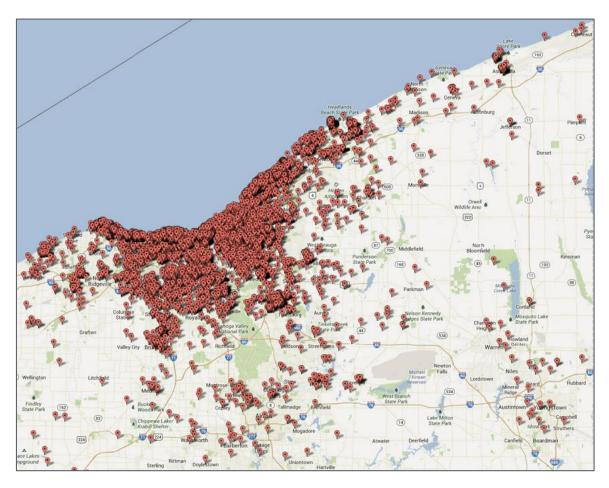
Witnesses to Director THE STATE OF OHIO, LESSOR G. Berndy Signature Kinberly A. Berridge Print Witness Name Department of Natural Resources Witness Signature STATE OF OHIO, Franklin County, ss: Before me, a notary public in and for State of Ohio, County of Franklin, personally appeared the above-named Frederick Shimp, Asst. Director , Ohio Department of Natural Resources, on behalf of LESSOR, State of Ohio, who acknowledged that he did sign the foregoing instrument and that the same was his free act and deed. In testimony whereof, I hereunto set my hand and official seal at Columbus day of February Ohio, this Th , 2014. Notary Public Signature Allene D. McCoy Notary Public, State of Ohio My Commission Expires 09-14-2016 Name (print): My Commission Expires: 9-14-2016 APPROVED AS TO FORM: APPROVED: Ohio Attorney General OHN R. KASICH, Governor Gerald E. Dailey Assistant Attorney General State of Ohio Date: 2 2 Date: This instrument was prepared by Gerald E. Dailey, Assistant Attorney General.



Energy Efficiency & Renewable Energy

Power Sales, Finance, and Public Support

- ✓ Nearly 8,000 POWER
 Pledges Collected
- ✓ Over 100 public meetings in FY12-FY13
- ✓ Off-take commitments for 105% of power
- ✓ Finance commitments from 9 banks
- ✓ Cost share commitment from the State of Ohio



Project Plan & Schedule



Summary			Legend											
WBS Number or Agreement Number		DE-EE0	005989				Work co							
Project Number							Active T	ask						
Agreement Number							Milestor	nes & De	liverable					
							Milestor	liverable	erables (Actual)					
		FY2	012			FY2	013							
Task / Event	Q1 (Octt-Dec)	Q2 (Jan-Mar)	Q3 (Apr-Jun)	Q4 (Jul-Sep)	Q1 (Octt-Dec)	Q2 (Jan-Mar)	Q3 (Apr-Jun)	Q4 (Jul-Sep)	Q1 (Octt-Dec)	Q2 (Jan-Mar)	Q3 (Apr-Jun)	Q4 (Jul-Sep)		
Project Name: Project Icebreaker									┢╋╋					
Q3 Milestone: Turbine layout and energy production														
Q3 Milestone: Geotechnical sampling										1				
Q4 Milestone: PJM Interconnection application / feasibility study agreeement										1				
Q4 Milestone: Foundation concept development, evaluation, and selection														
Q2 Milestone: Secure commitments for power off-take														
Q2 Milestone: Secure commitments for project debt														
Current work and future research														
Complete planning for Budget Period 2														

Comments

- Initiation date: February 15, 2013
- Completion date: May 14, 2014
- Go/no-go Decision Points: Foundation concept selection

U.S. DEPARTMENT OF

Energy Efficiency & Renewable Energy

Partners, Subcontractors, and Collaborators: LEEDCo leveraged the DOE funded ice work of the University of Michigan and DNV GL.

Research Partners include:



Communications and Technology Transfer:

Research results are in preparation for publication and public dissemination.




FY14/Current research: The current DOE funding program ends on May 14, 2014. LEEDCo is completing final planning for Budget Periods 2 – 5.

Proposed future research: Future research will test and validate the innovations that will lower the cost of energy for future utility scale offshore wind projects in the Great Lakes.

Wind Power Peer Review



Energy Efficiency & Renewable Energy



WindFloat Pacific OSW Demo Project

Advanced Technology Demonstrations: Offshore Wind

Alla Weinstein

Principle Power, Inc. <u>allaw@principlepowerinc.com</u> 425-430-7924 March 24, 2014



Total DOE Budget¹: \$4.00M

Total Cost-Share¹:\$2.39M

Problem Statement: Provide technical solution for installation of OSW in water depth > 40 meters that represents 2/3 of the US offshore wind resources.

Impact of Project: The WindFloat Pacific will demonstrate a cost-effective solution for deep water OSW applications. The 30 MW project will provide critical data relative to: wind resource assessment, environmental effects, permitting, engineering, manufacturing, installation, O&M and energy production.

This project aligns with the following DOE Program objectives and priorities

- **Optimize Wind Plant Performance:** Reduces Wind Plant Levelized Cost of Energy (LCOE)
- Accelerate Technology Transfer: Leads the way for new high-tech U.S. industries
- **Mitigate Market Barriers:** Demonstrates mitigation of market barriers permitting, energy prices, and public acceptance
- Advanced Grid Integration: Provides access to high wind resource areas, and provide cost effective dispatch of wind energy onto the grid
- Modeling & Analysis: Demonstrates techno-economic and LCC modeling and analysis results that identify key drivers for wind commercialization of deep-water OSW.

¹Budget/Cost-Share for Period of Performance FY2012 – FY2013

ENERGY Energy Efficiency & Renewable Energy

Task 1: 50% FEED

- Collect site-specific metocean data for design studies and numerical modeling
- Turbine and site-specific metocean data used to develop global sizing for the WindFloat design
- Use initial design with ABS to obtain an "Approval in Principle" for Class
- Initial design is ready to be completed FEED

Task 2: Installation, O&M

- Develop methodologies using WindFloat (WF1) prototype results
- Issue initial RFQs
- Obtain initial cost estimates
- Task 3: Environmental and Permitting
 - Early identification of potential issues, benefitting from WF-based case studies (PNNL: environmental protocols framework)



Task 4: Offshore Grid and Interconnection

- Load studies and economic trade-offs analysis
- PPA negotiations
- Standard interconnection procedures

Task 5: LCOE Analysis

Using NREL's expertise establish base case, WFP specific and commercial size project LCOE projections

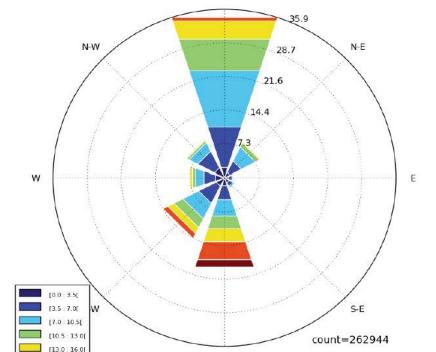
Task 6: Project Management

- Manage all sub-awardees
- Timely delivery and submittal of reporting requirements
- Assess and defined risks for the implementation phase
- Task 7: Down-select reporting
 - Submit required reports on time

ENERGY Energy Efficiency & Renewable Energy

Task 1: 50% FEED

- Metocean conditions at project site:
 - Significant wave conditions and strong winds
 - ~ 42% NCF
- Determined WF 6MW global sizing
- Received "Approval in Principle" from ABS



WRF-ARW at 90 m height, Station Principle Power, 2006-thru-2012

Years	H _s (m)	Τ _Ρ	WS	Current
		(sec)	(m/sec)	(m/sec)
1	7.95	13.34	22.56	0.98
10	10.84	13.84	25.64	1.12
100	13.55	14.30	28.04	1.24
1000	16.17	14.76	30.11	1.33

Extreme^s Values

[16.0 : 22.0]

[22.0 : inf]

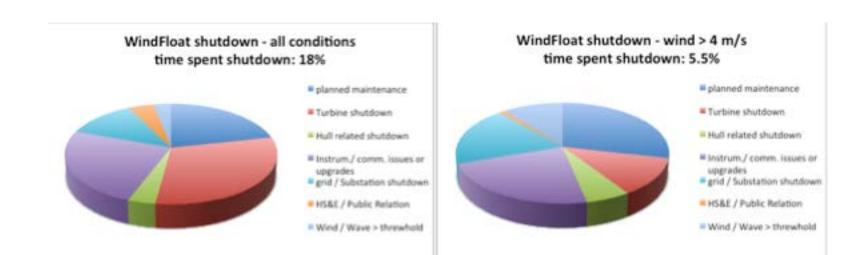
U.S. DEPARTMENT OF





Task 2: Installation, O&M

- Initial Installation and O&M plans developed using lessons learned from WF1
- Initial RFQ issued and costs identified



WF1: Jan 2014 Storm (Hs – 9m)

U.S. DEPARTMENT OF Energy Efficiency & Renewable Energy



WF1: Jan 2014 Storm (Hs – 9m)



Energy Efficiency & Renewable Energy

WF01 Camera 1 2014-01-06 16:57:57



U.S. DEPARTMENT OF

Energy Efficiency & Renewable Energy

Current means of Access



Planned means of Access

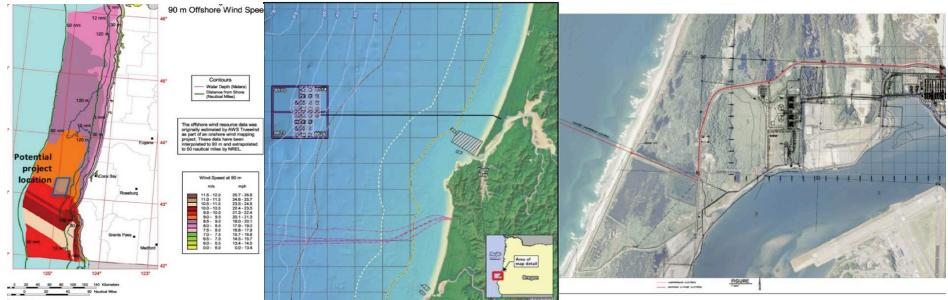




Energy Efficiency & Renewable Energy

Task 3: Environmental and Permitting

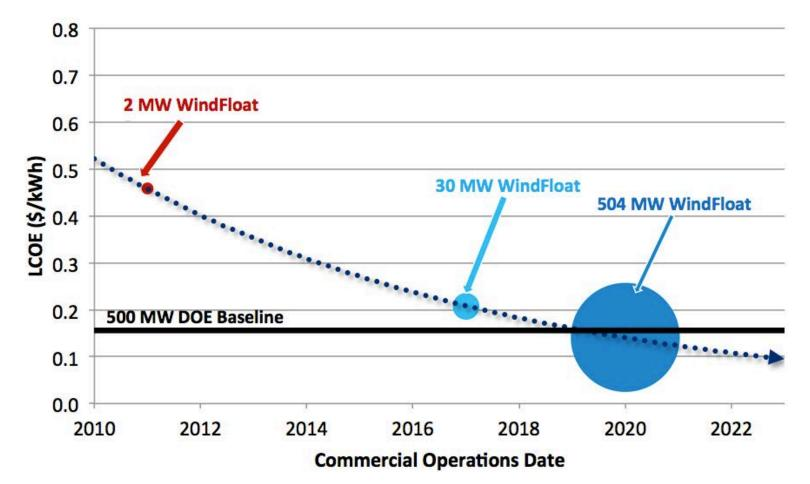
- Lease application deemed complete
- Received "Determination of No Competitive Interest" (DNCI) from BOEM for the project site
- Task 4: Offshore Grid and Interconnection
 - Developed preliminary plan and obtained initial costs
 - Beach crossing location and plan established





Task 5: LCOE Analysis

- NREL analysis project commercial WF project LCOE below DOE baseline





Task 6: Project Management

- All sub-awardees were managed successfully with timely adjustments as was necessary
- All reporting requirements were met on time
- Task 7: Down-select reporting
 - Down-select package was submitted on time

Project Plan & Schedule



Summary									Le	gend			
WBS Number or Agreement Number								Work co	ompleted				
Project Number: DE-FOA-0410-1527							1	Active Task					
Agreement Number	Milestones & Deliverables (Original Plan)												
	10),						•	Milesto	nes & Deliv	erables (A	(ctual)		
			FY20)12			F	FY2013 FY2014					
Task / Event	Q1 (Octt-Dec)		Q2 (Jan-Mar)	Q3 (Apr-Jun)	Q4 (Jul-Sep)	Q1 (Octt-Dec)	Q2 (Jan-Mar)	Q3 (Apr-Jun)	Q4 (Jul-Sep)	Q1 (Oct-Dec)	Q2 (Jan-Mar)	Q3 (Apr-Jun)	Q4 (Jul-Sep)
Project Name: WindFloat Pacific Offshore Wind Demonstration Project	10 AV 44		214-12278-44				10 24 24			10 30 30 30	a a a a a	n ac ac ac	
Q3 Milestone: Process Management Plan to enhance communication for permitting			(1		j.			•				
Q3 Milestone: Commercial Lease Request to BOEM									4				
Q4 Milestone: Report on Priority Environmental Interactions		ļ.				1							
Q1 Milestone: Site Geophysical conditions report			į,										
Q1 Milestone: Site metocean conditions report			()								5		
Q1 Milestone: Site selection report				1 1									
Q1 Milestone: Plan for high resolution resource monitoring											•		
Q2 Milestone: Design Report		i.		1 1	1	j.					•		
Q2 Milestone: Installation, Operations and Maintenance Report											•		
Q2 Milestone: Environmental and Permitting Process Report		<u> </u>		[]		1							
Q2 Milestone: Grid Interconnection Report			į,		0								
Q2 Milestone: Summary Report			0		0						•		
Current work and future research		j.								1			
Construction and Operations Plan (BOEM)]		1								
FEED													
PPA discussions/negotiations		Ĵ.	1	1	0								

Comments

Project Timeline: Budget Period 1 February 15 – May 14, 2014

- Project completion: by end of December 2017

Research Integration & Collaboration



Energy Efficiency & Renewable Energy

Partners, Subcontractors, and Collaborators:

- Houston Offshore Engineering
- RPS Evans Hamilton
- Herrera Environmental Consulting
- American Bureau of Shipbuilding (ABS)
- DNV GL
- Forristall Ocean Engineering
- Siemens Wind Power
- PNNL
- NREL

Communications and Technology Transfer:

- Project widely communicated through conferences and press-releases
- Dedicated website: <u>www.windfloatpacific.com</u>
- Filed lease data, including proposed site and environmental info, is public through BOEM
- Newly collected environmental data will be disseminated through Tethys
- Manufacturing and installation know-how will be developed through WFP



FY14/Current research:

- Complete FEED
- Develop and submit COP to BOEM
- Conclude PPA negotiations
- Begin formal interconnection process
- Drive cost effectiveness in fab/installation philosophies
- Obtain final cost estimates
- Prepare overall project package for the Final Investment Decision

Proposed future research:

- Adaptive management protocols post deployment
- In-situ wake effects studies
- Manufacturing/Fabrication gap analysis
- O & M data collection and studies
- Lessons learned analysis
- Risk analysis vs measured and demonstrated risks



Energy Efficiency & Renewable Energy



Hywind Maine

Floating Offshore Wind Project

Trine Ingebjørg Ulla

Statoil triu@statoil.com Tel: +47 95157385



Total DOE Budget¹: \$4.000M

Total Cost-Share¹:\$4.592M

Problem Statement: Demonstrate a <u>floating</u> offshore wind pilot park - the next step towards developing industrial scale floating wind parks 0

Impact of Project: 1) Demonstrate technical and commercial feasibility of floating offshore wind technology; 2) Demonstrate cost reductions

This project aligns with the following DOE Program objectives and priorities:

- **Optimize Wind Plant Performance:** Reduce Wind Plant Levelized Cost of Energy (LCOE)
- Accelerate Technology Transfer: Lead the way for new high-tech U.S. industries
- Mitigate Market Barriers: Reduce market barriers to preserve or expand access to quality wind resources
- Modeling & Analysis: Conduct wind techno-economic and life-cycle assessments to help program focus its technology development priorities and identify key drivers and hurdles for wind energy technology commercialization

¹Budget/Cost-Share for Period of Performance FY2012 – FY2013

Hywind Floating Concept

- Robust slender cylinder substructure design
- Design & dimensions optimized for mass production and installation
- Standardized mooring system with three mooring lines
- Standard offshore turbine
- Inshore assembly and precommissioning





Hywind Demo, Norway - the world's first full scale prototype

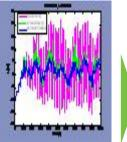


- In operation from September 2009
- Produced 36 <u>GWh</u> from start-up
- Net capacity factor 2011: 50%
- Experienced wind speed of 40 m/s and maximum wave height of 19 m
- Floater motions have no negative impact on turbine performance
- Concept verified





- The technical concept is considered proven
- Next step: Pilot park to demonstrate improvements and cost reductions
- Commercial scale parks 500-1000 MW is the final objective
- \rightarrow Goal: Cost competitive with bottom fixed in 2020's




Concept 2001



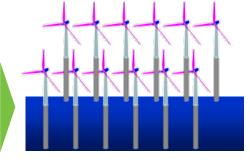
Model test 2005



Full-scale Prototype 2.3 MW **2009**



Pilot Park Up to 30 MW **2016/17**



Industrial scale 500-1000 MW **2020+**

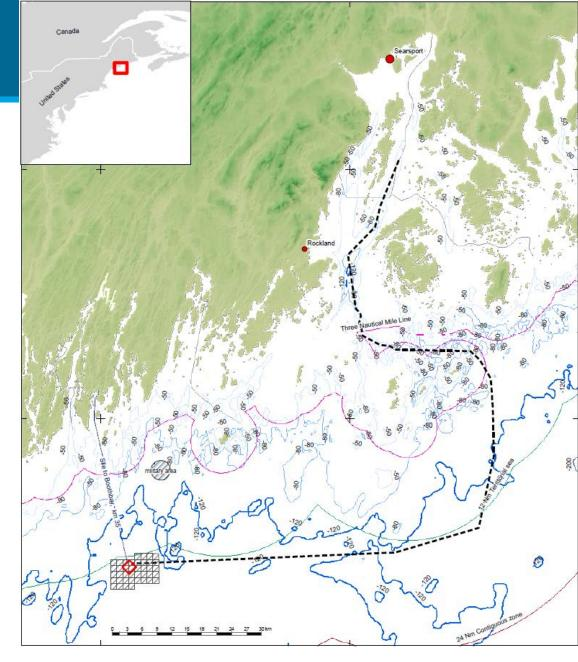
Hywind Maine project

Project description

- Four 3MW turbines park
- 12 nautical miles off the coast of Maine
- Water depth ~475 ft.
- 2-4 square miles lease area
- Submerged power cable to Boothbay

Key objectives

- Optimize design larger turbine, lighter substructure with reduced draught
- Reduce CAPEX/MW by 60 70%
- Reduce substructure weight/MW by 35%
- Test additional complexity in load due to to wake effects and redesign
- Improve fabrication and installation efficiency





2012

7

- Lease: Determination of Non-Competitive
 Interest
- Environmental surveys incl. avian & bat
- Preparations for state and federal permitting
- Design studies
- Capability studies US/Maine supply chain
- Grid application

2013

- PPA Term sheet approval by Maine PUC, detailed negotiations with CMP
- NREL collaboration: Mooring, instrumentation, design and analysis, upscaling, cost of energy, to be continued in 2014
- Geophysical and benthic survey undertaken
- Studies marine operations, installation, grid connection (substation upgrade and onshore cable)
- Grid Interconnection negotiations

Statoil will continue to develop the Hywind concept and to explore the US market

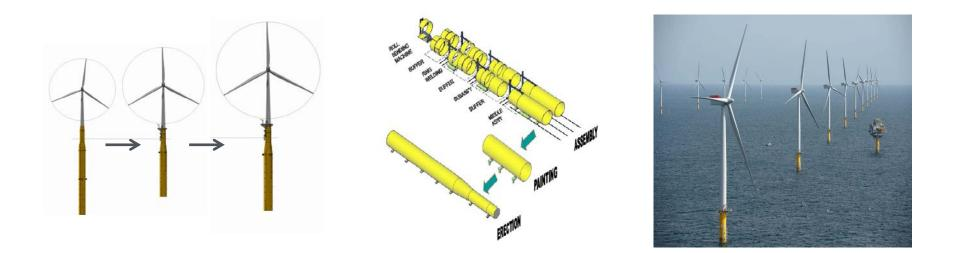
Energy Efficiency & Renewable Energy

Improved Design

Industrial Fabrication

Industrial scale deployment

U.S. DEPARTMENT OF



Proposed future research:

- NREL: Design and Analysis, Wake modelling, Concept resource assessment, Array cable study
- Cost of Energy improvements

Partners, subcontractors and collaborators

U.S. DEPARTMENT OF

Energy Efficiency & Renewable Energy



Communications and Technology Transfer:

- "Foundations and substructures". Invited Presentation Offshore Energy Exchange Workshop, DOE and DOI, Washington DC April 11-12, 2012
- "Experimental Validation of offshore wind foundations can we learn from the offshore oil and gas experience?" Invited Presentation on Expert Meeting on Computer Code Validation for Offshore Wind System Modelling, IEA Wind task 30, NREL. Boulder, Colorado, May, 15-16, 2012
- Introductory public informational sessions for the Hywind Maine pilot project, Boothbay 25 Jun, Rockland 26 Jun, Portland 27 Jun, 2012
- "Hywind floating wind", presentation AWEA, Virginia, Oct 10, 2012
- "Hywind. Deep offshore wind operational experience", Key note address, Deep Wind, Trondheim, Jan. 2013,
- Hywind Presentations, Offshore Wind Power Conference, Boston, Feb 28, 2013 and Feb 2012
- "Hywind opportunities in Maine", presentation Fishermen's Forum, Rockland Maine, Mar 1, 2013
- "Floating offshore wind Further development", NORCOWE, When Science meets Industry, Stavanger, April 2013.
- "Hywind Experience", presentation Bilbao Energy Week, Bilbao, 17 Apr, 2013
- "Hywind Pilot Park Floating Spar Buoy Structures in the Gulf of Maine", presentation AWEA, Providence RI, Oct 2013
- "Hywind Maine", National Ocean Industries Association's fall meeting, Colorado, October 2, 2013.
- "Update on the Status of the Hywind Concept". Future Offshore Foundations, Bremen, Oct 23 -25, 2013.
- "Commercialization of Hywind", ENOVA conference, Trondheim, Jan 29, 2014
- "Hywind", Deeper Offshore Wind Conference, London, Mar 5, 2014.

Project Plan & Schedule



WBS Number or Agreement Number DE-EE0005988.000 Work completed Agreement Number Active Task Agreement Number Milestones & Deliverables (Original Plan) Image: Standard St	Summary								Le	gend			
Project Number Active Task Agreement Number Milestones & Deliverables (Original Plan) Task / Event (in not plan)	WBS Number or Agreement Number		DE-EE000	5988.000)		Work completed						
Image: Second	Project Number												
FY2012 FY2013 FY2014 i	Agreement Number							Milesto	nes & De	liverable	es (Origir	nal Plan)	
Task / Event Image: Concept design of Substructure & Mooring system Image: Concept design of Substructure & Mooring design of Substructure & Mooring design design de								Milesto	nes & De	liverable	es (Actua	al)	
Task / Event $\overrightarrow{0}$ <th< th=""><th></th><th></th><th>FY2</th><th>012</th><th></th><th></th><th>FY2</th><th>2013</th><th></th><th></th><th>FY2</th><th>2014</th><th></th></th<>			FY2	012			FY2	2013			FY2	2014	
Environmental Studies Federal Permits Concept design of Substructure & Mooring system Offshore site surveys Grid application and grid feasibility study Marine operations concept study Market/Vendor Assessment/pre-qualification NREL studies BP1 Reporting to DOE for BP1 Current work and future research	Task / Event	Q1 (Octt-Dec)	Q2 (Jan-Mar)	Q3 (Apr-Jun)	Q4 (Jul-Sep)	Q1 (Octt-Dec)	Q2 (Jan-Mar)	Q3 (Apr-Jun)	Q4 (Jul-Sep)	Q1 (Octt-Dec)	Q2 (Jan-Mar)	Q3 (Apr-Jun)	Q4 (Jul-Sep)
Environmental Studies Federal Permits Concept design of Substructure & Mooring system Offshore site surveys Grid application and grid feasibility study Marine operations concept study Market/Vendor Assessment/pre-qualification NREL studies BP1 Reporting to DOE for BP1 Current work and future research	Desire (Martin Harris I Martin												┢┷┷┷┫
Federal PermitsImage: Concept design of Substructure & Mooring systemImage: Concept design of Substructure & Mooring syste													
Concept design of Substructure & Mooring systemImage: Concept design of Substructure & Concept design of											'		
Offshore site surveysImage: state structure state structure state structure state structure state structure str											'		
Grid application and grid feasibility study Marine operations concept study Market/Vendor Assessment/pre-qualification MREL studies BP1 Reporting to DOE for BP1 Current work and future research													
Marine operations concept studyMarket/Vendor Assessment/pre-qualificationImage: Concept studyImage: Concept studyMarket/Vendor Assessment/pre-qualificationImage: Concept studyImage: Concept study <td></td> <td></td> <td></td> <td></td> <td></td> <td></td> <td></td> <td></td> <td>•</td> <td></td> <td> '</td> <td></td> <td></td>									•		'		
Market/Vendor Assessment/pre-qualification Image: Constraint of the system of the													
NREL studies BP1 Image: Constraint of the second secon													
Reporting to DOE for BP1 Image: Constraint of the second seco	Market/Vendor Assessment/pre-qualification												
Current work and future research	NREL studies BP1												
	Reporting to DOE for BP1												
NREL Studies, extension BP1 (to be delivered by Q1 FY2015)	Current work and future research												
	NREL Studies, extension BP1 (to be delivered by Q1 FY2015)												

- Hywind Maine put on hold July 2013 and ended October 2013
- DOE Project and collaboration with NREL continued with extended scope

Wind Power Peer Review



Energy Efficiency & Renewable Energy



New England Aqua Ventus I

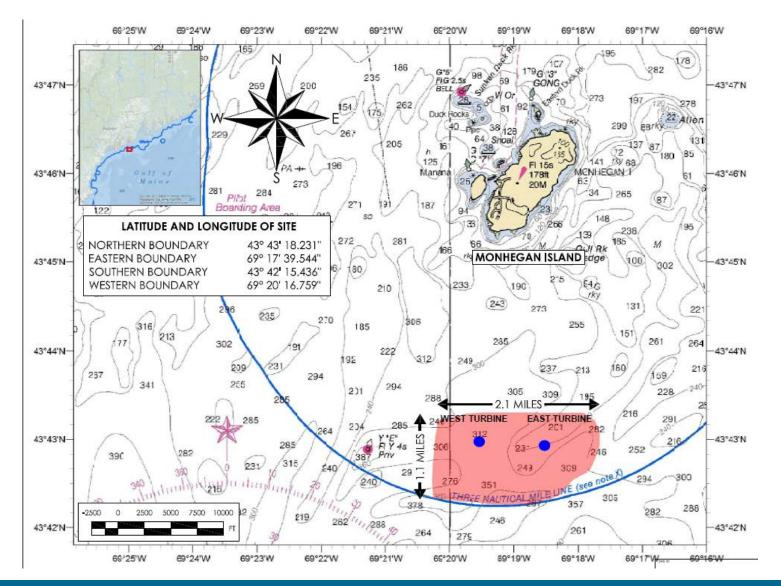
Using the University of Maine's VolturnUS Technology

Dr. Habib Dagher, P.E.

University of Maine hd@maine.edu 207-581-2138 March 24, 2014

Project Site Map





Budget, Purpose, & Objectives



Energy Efficiency & Renewable Energy

Total DOE Budget¹: \$4.00M

Total Cost-Share¹:\$2.17M

Problem Statement:

Logistics and cost issues related to construction, deployment, and permitting slowing development of U.S. offshore wind farms.

Impact of Project:

- VolturnUS drives costs down by using the principles of modular concrete construction whereby for a farm, hundreds of similar precast components are produced, leading to true "industrialization" of the hulls.
- Eliminates the need for heavy offshore construction assets.
- The VolturnUS technology can generally be installed in water depths exceeding 120 ft. This allows the VolturnUS technology to harness nearly 75% of the US offshore wind resource

This DOE Program objectives and priorities:

- Reduce the LCOE for offshore Wind
- Place innovative demonstration projects in service by 2017
- De-risk technologies so that larger commercial farms can be financed

¹Budget/Cost-Share for Period of Performance FY2012 – FY2013

New England Considerations Highly efficient modular concrete construction Limited cost-effective heavy steel fabrication capabilities.

- Limited or no access to large vessels/ floating cranes.
- Significant experience constructing concrete for heavy bridges

Access to better wind resource >50% gross Capacity Factors farther offshore

> 9 m/s wind

VolturnUS Paradigm Shift:

Civil Engineering versus Offshore Oil and Gas Costs







ENERGY Energy Renew

U.S. DEPARTMENT OF



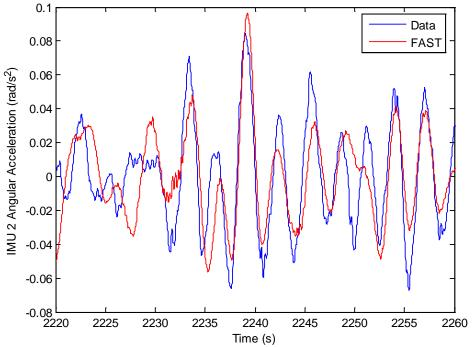
- Designed, built, deployed and tested VolturnUS 1:8.
- Successfully towed 30 miles to Castine.
- First grid-connected offshore wind turbine in the Americas.

Extreme Event on Nov. 1, 2013: Measurements vs Predictions



Wave (m)	Return Period (years)
19.0	50
19.5	100
21.5	Measured - scaled
22.3	500

Tower Base Roll Acceleration



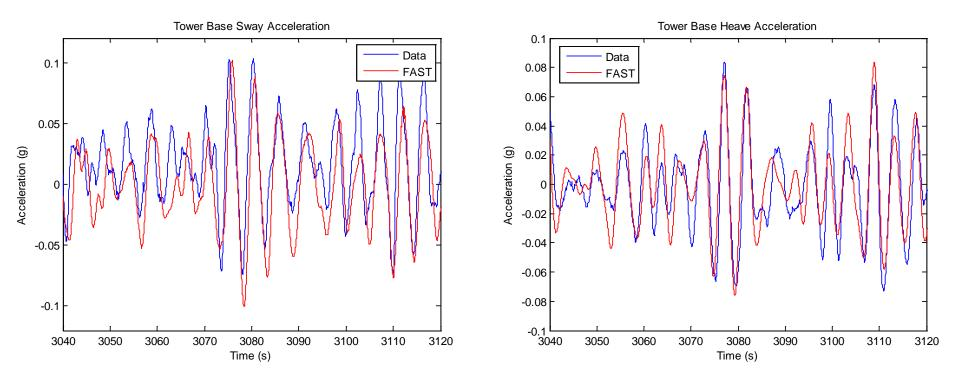


Removed Technology Risk: Close Agreement Measured vs Simulation

ENERGY Energy Efficiency & Renewable Energy

Base Sway acceleration

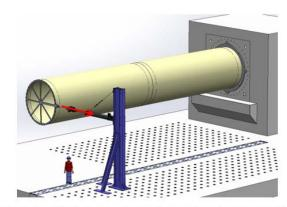
Base Heave acceleration



¹/₂ Scale Tower Testing

- Demonstrate full-scale composite tower fabrication • methods and confirm quality through structural testing
- Verify tower design numerical prediction methods through component testing following DNV-OS-C501 (2010) Sec. 6 B103 p69
 - Bending natural frequency
 - Bending stiffness
 - Connection fatigue capacity
 - Torsional and Bending resistance (buckling controlled)





U.S. DEPARTMENT OF

Figure 18: 10ft diameter tower specimen undergoing thrust loading

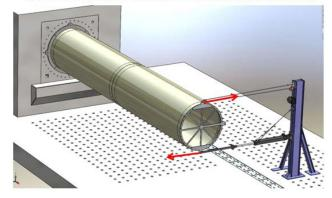


Figure 19: 10ft diameter tower specimen undergoing torsional loading

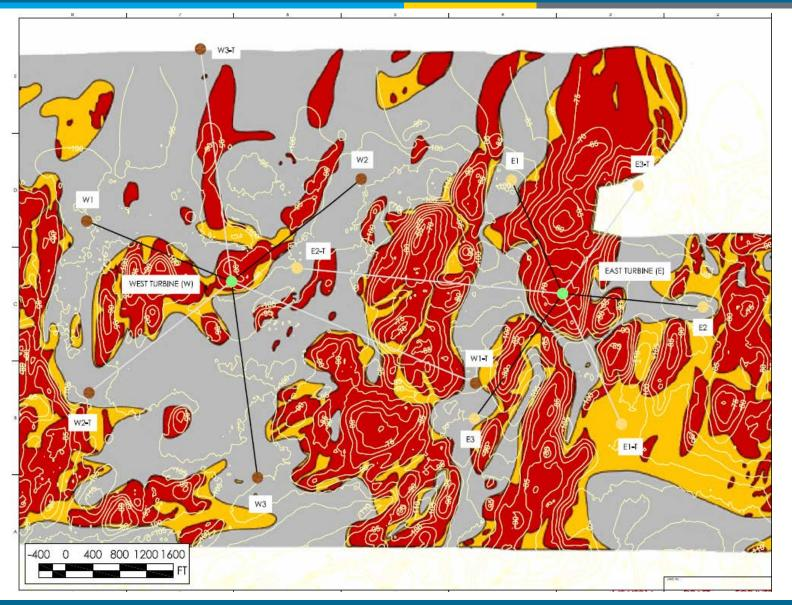
8 | Wind and Water Power Technologies Office

Energy Efficiency &

Renewable Energy


Site Characterization

U.S. DEPARTMENT OF



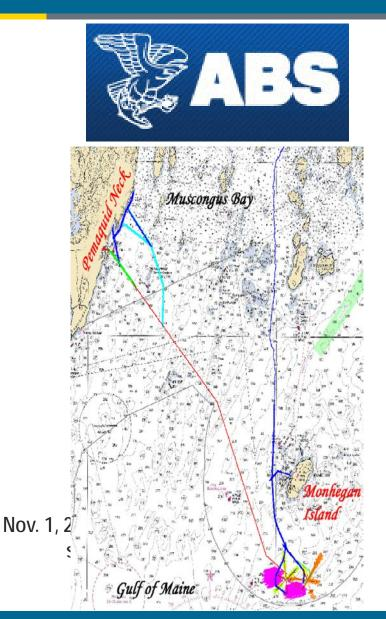


- 1:50 scale basin testing completed
- A private company "Maine Aqua Ventus I, GP, LLC" formed to oversee the financing, construction and operations of the pilot farm.
- Received a 20-year PPA from the Maine PUC.
- Plans for a 500-MW Aqua Ventus II project developed.
- Five patents pending.
- Best Paper Award by the Society of Naval Architects and Marine Engineering, 2014 Annual Symposium in Houston, Texas.



U.S. DEPARTMENT OF

- Obtained ABS "Approval in Principle"
- Lease in hand for the test site and a FONSI for a previous project.
- All permits and regulatory approvals by Spring 2015. The permitting process in Maine state waters has a 2-month turnaround.
- Surveyed undersea electrical lines and anchor locations
- Verified interconnect feasibility
- Developed a five-year comprehensive testing program.



Project Plan & Schedule

Project Has Met or Exceeded All Milestones

📾 /	Aqua Ventus I Pro	gram	313d	10-Feb-2013 A	14-May-2014
- 6	Budget Period 1		313d	10-Feb-2013 A	14-May-2014
÷	🕞 Contract & Progr	am Management	281d	15-Feb-2013 A	14-May-2014
=	🕒 Physical / Ecolog	ical / Envioronmental Monitoring & Permitting	176d	18-Mar-2013 A	03-Jan-2014 A
	= 3.0.1	Provide List of Agencies to hold Consults with	5d	27-Mar-2013 A	03-Apr-2013 A
	= 3.0.2	Hold Agency Kickoff Meetings	30d	13-May-2013 A	26-Jun-2013 A
	= 3.1.000	Monitoring Group Kickoff Meeting	2d	11-Jun-2013 A	12-Jun-2013 A
	🗄 🖶 State / Federal Pe	ermitting	176d	18-Mar-2013 A	03-Jan-2014 A
	🗄 🖶 Physical Environ	mental Modeling & Data Collection	132d	13-May-2013 A	17-Dec-2013 A
	🕀 🖶 Ecological Enviro	nmental Monitoring	111d	03-Jun-2013 A	20-Dec-2013 A
	🕞 Design		269d	10-Feb-2013 A	13-Mar-2014
	4.1.310	Iberdrola Scope SUMMARY	82d	05-Apr-2013 A	17-Jan-2014 A
	— 0.430	ABS Scope SUMMARY	77d	05-Aug-2013 A	31-Jan-2014 A
	🕀 🖶 Site Planning / La	yout	113d	22-Apr-2013 A	30-Sep-2013 A
	H Floating Platform	i De sign		25-Feb-2013 A	31-Jan-2014 A
	🕀 🖶 Mooring & Ancho	or Design	142d	22-Apr-2013 A	17-Dec-2013 A
	🗄 🖶 Composite Towe	er Design	221d	29-Apr-2013 A	13-Mar-2014
	🕀 🚹 Turbine Design 8	Controls	159d	29-Mar-2013 A	31 Jan-2014 A
	🕀 🖶 Electrical Infrastr		241d	20-Feb-2013 A	17-Jan-2014 A
	🕀 🖶 Mechanical Syste			05-Aug-2013 A	18-Nov-2013 A
		ication, Construction & Deployment Methods		16-Jul-2013 A	06-Feb-2014 A
		Controls and Monitoring AVI		10-Feb-2013 A	15-Nov-2013 A
		ations, Maintenance		22-Jul-2013 A	14-Feb-2014 A
	🛨 🖶 Total Project Cos	t Estimate		02-Aug-2013 A	24-Feb-2014
÷	🕞 LCOE Analysis		63d	28-0 ct-2013 A	13-Feb-2014 A
±	Reports for Dowr	Select & Presentation	263d	22-Apr-2013 A	05-May-2014



Schedule for BP2 – 5 & Follow-on 500 MW Farm

∎ 📾 Maine Aqua Ventus I BP2-5	2143d	14-Feb-2014 A	15-Jul-2022
🗉 🖬 Contract / General	2143d	14-Feb-2014 A	15-Jul-2022
🗉 🖪 Environmental	2128d	18-Feb-2014	15-Jul-2022
🗉 🖬 Permitting	923d	18-Feb-2014	09-0ct-2017
🗉 🖬 Design / Engineering	292d	18-Feb-2014	13-Apr-2015
🖷 🔁 Procurement	813d	18-Feb-2014	03-May-2017
🗉 🖬 Construction	769d	27-Aug-2014	11-Sep-2017
🔹 🖬 Deployment	30d	30-Jun-2017	11-Aug-2017
🖷 🖬 Commissioning / Testing	70d	02Jun-2017	11-Sep-2017
🗉 🖬 Operations & Maintenance	1255d	31-Jul-2017	15-Jul-2022
∎ 📾 Maine Aqua Ventus 500MW Project	2736d	02-Jan-2017	06-0 ct-2027
🗉 🖬 Contract / General	2476d	02-Jan-2017	07-0ct-2026
🗉 🖬 Environmental / Permitting	2496d	02-Jan-2017	04-Nov-2026
🗉 🖬 Design / Engineering	433d	19-Sep-2018	05-Jun-2020
🗉 🖬 Procurement	1583d	29-Jul-2019	28-0ct-2025
Preferred Construction (4 Graving Docks, Precast)	1825d	29-Jul-2019	07-0ct-2026
🔹 🖬 Deployment	790d	06Jun-2023	15-Jul-2026
🗉 🖬 Commissioning / Testing	60d	16Jul-2026	07-0ct-2026
🗉 🕞 Operations & Maintenance	260d	08-0ct-2026	06-0ct-2027

Research Integration & Collaboration

U.S. DEPARTMENT OF

Energy Efficiency & Renewable Energy

Collaborated with over 30 partners. Our World-leading team includes:

Iberdrola, the largest wind developer in the world;

Emera, a leading clean energy services company;

Technip, a world leader in project management, engineering and offshore construction;

American Bureau of Shipping, third-party review;

T.Y. Lin International the most experienced prestressed concrete design firm in the world;

Ershigs, the largest composite materials fabricator in the US;

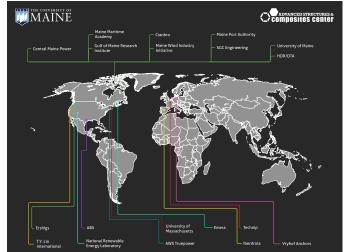
UMaine, **UMass**, and **Maine Maritime Academy**, with leading programs in advanced materials and offshore wind;

NREL, coupled analyses and type certification;

AWS Truepower, metocean data collection;

Cianbro the largest private company in Maine, GC on the project; **Senergy** who has connected over 50% of all UK wind projects to the electricity network;

HDR and Kleinschmidt Associates with expertise in permitting large energy projects;



- Over 200 tours, conferences, meetings, Presentations.
- Overwhelming (>90%) public support in Maine

۲

Research findings and event information can be found on MaineAquaVentus.com, DeepCwind.org, and on our Facebook page.



FY14/Current research:

- In the next budget period, will complete the design and permitting to 100%.
- Construction will begin in Dec 2015
- The two-turbine project will be operational in 2017.
- Monitoring will continue for five years

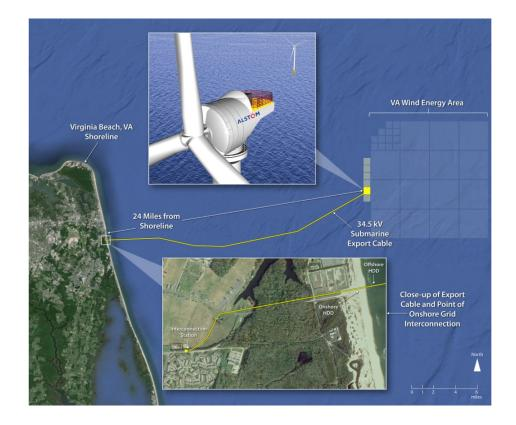
Proposed future research:

- 1) Five-year monitoring program for pilot farm
- 2) Industrialization of fabrication for a 500MW farm
- 3) Active controls
- 4) Advanced materials durability (concrete and composites)
- 5) Test methods & standards for floating offshore wind.

Wind Power Peer Review



Energy Efficiency & Renewable Energy



Virginia Offshore Wind Technology Advancement Project

John Larson

Dominion John Larson@dom.com; 804-819-2902 March 24, 2014

Budget, Purpose, & Objectives



Total DOE Budget¹: \$4.000M

Total Cost-Share¹:\$1.000M

Problem Statement:

• Offshore wind is significantly more costly than other forms of generation. The primary purpose of the Virginia Offshore Wind Technology Advancement Project (VOWTAP) is to advance the offshore wind industry in the U.S. by demonstrating innovative technologies and process solutions that will establish offshore wind as a cost-effective renewable energy resource.

Impact of Project:

- VOWTAP will reduce the cost and deployment timelines of future commercial offshore wind development through innovation and removal of market barriers.
- Because of the close proximity between the research lease site and the wind energy area, this project will directly inform commercial design, installation, and O&M.

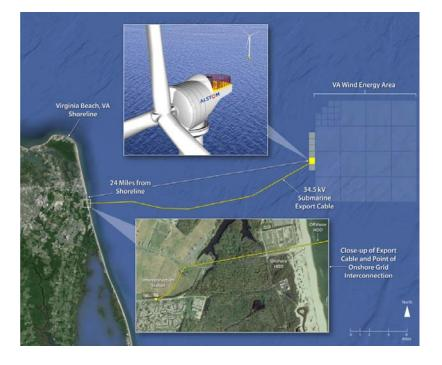
This project aligns with the following DOE Program objectives and priorities:

- o Optimize Wind Plant Performance: Reduce Wind Plant Levelized Cost of Energy (LCOE)
- Mitigate Market Barriers: Reduce market barriers to preserve or expand access to quality wind resources
- **Testing Infrastructure:** Enhance and sustain the world-class wind testing facilities at Universities and national laboratories to support mission-critical activities
- Modeling & Analysis: Conduct wind techno-economic and life-cycle assessments to help program focus its technology development priorities and identify key drivers and hurdles for wind energy technology commercialization

¹Budget/Cost-Share for Period of Performance FY2012 – FY2013

Technical Approach

- 12 MW offshore wind facility located approximately 24 nautical miles off the coast of Virginia.
- The Project will consist of two Alstom Haliade[™] 150-6 MW turbines mounted on inward battered guide structures (IBGS).
- Robust testing plan to validate VOWTAP innovations & dissemination plan to communicate the results.
- VOWTAP balances technology innovation with commercial readiness such that turbine operations can commence by 2017.



U.S. DEPARTMENT OF

ENERGY

Energy Efficiency &

Renewable Energy

Budget Period 1 Accomplishments (February 2013 through February 2014)

✓ 50% FEED completed

- Site selected
- Initial design complete
- Preliminary test plan complete
- Initial vessel strategy identified and construction plan drafted
- ✓ Preliminary O&M plans complete
- Research Lease application submitted and a Determination of No Competitive Interest issued by BOEM
- ✓ Research Activities Plan and Site Assessment Plan submitted to BOEM, NEPA review underway
- ✓ PJM queue application submitted



Summary				Le	gend			
WBS Number or Agreement Number			Work co	mpleted				
Project Number			Active Ta	ask				
Agreement Number DE-EE-0005985			Mileston	es & Deli	verables (Original P	lan)	
			Work completed Active Task Milestones & Deliverables (Original Plan) Milestones & Deliverables (Actual) FY2013 FY2014 (un					
		FY2	2013			oles (Original Plan) oles (Actual) FY2014		
Task / Event	Q1 (Octt-Dec)	Q2 (Jan-Mar)	Q3 (Apr-Jun)	Q4 (Jul-Sep)	Q1 (Octt-Dec)	Q2 (Jan-Mar)	(un[1dV) £O	Q4 (Jul-Sep)
Virginia Offshore Wind Technology Advancement Project					rerables (Actual) FY2014			
DOE Selection								
Marine Surveys Complete								
Site Selection and Characterization Complete								
PJM Queue Submitted								
Research Activities Plan Submitted to BOEM								
50% FEED Complete						♦		
DOE Down-Select Report Submitted								
Current work and future research								
DOE Down-Select Decision								
Geotechnical surveys complete								

U.S. DEPARTMENT OF

Energy Efficiency & Renewable Energy

Partners, Subcontractors, and Collaborators: Alstom; Kellogg, Brown, and Root (KBR); Keystone Engineering, Inc.; the Virginia Department of Mines, Minerals and Energy (DMME); the National Renewable Energy Laboratory (NREL); the Virginia Coastal Energy Research Consortium (VCERC) represented by Virginia Polytechnic Institute and State University (Virginia Tech); Tetra Tech, Inc. (Tetra Tech); and Newport News Shipbuilding (NNS), a division of Huntington Ingalls Industries

Communications and Technology Transfer: VOWTAP presentations at AWEA Offshore Wind Conference in October 2013 and

Offshore Wind Power USA Conference in February 2013 and February 2014. Public Open House in Virginia Beach in August 2013.



BP 2 Plans:

•Finalize 100% FEED

•Complete detailed construction and installation plan

•Prepare Request for Proposals for primary contracts

- •Complete BOEM NEPA process
- •Finalize PJM Interconnection process

Project Development Major Tasks	2013	2014	2015	2016	2017
Permitting Process	Environmental RAF	Studies 9 & NEPA Process			
Engineering, Regulatory & Construction	50% FEED		RFP/EPC	Supply Lead	Construct/ Commission